Emulating topological chiral magnetic effects in artificial Weyl semimetals

Xinsheng Tan,¹ Y. X. Zhao,¹ Qiang Liu,¹ Guangming Xue,¹ Hai-Feng Yu,^{1,2,*} Z. D. Wang,^{3,†} and Yang Yu^{1,2,‡}

¹National Laboratory of Solid State Microstructures,

School of Physics, Nanjing University, Nanjing 210093, China

²Synergetic Innovation Center of Quantum Information and Quantum Physics,

University of Science and Technology of China, Hefei, Anhui 230026, China

³Department of Physics and Center of Theoretical and Computational Physics,

The University of Hong Kong, Pokfulam Road, Hong Kong, China

We realized highly tunable Weyl semimetal-bands and subsequently emulated the topological chiral magnetic effects in superconducting quantum circuits. Driving the superconducting quantum circuits with elaborately designed microwave fields, we mapped the momentum space of a lattice to the parameter space, realizing the Hamiltonian of a Weyl semimetal. By measuring the energy spectrum, we directly imaged the Weyl points of cubic lattices, whose topological winding numbers were further determined from the Berry curvature measurement. In particular, we used an additional microwave field to produce a momentum-dependent chemical potential, from which the chiral magnetic topological current was emulated in the presence of an artificial magnetic field. This pure topological current is proportional to the magnetic field, which is in contrast to the famous Ampere's law, and may have significant impacts on topological materials and quantum devices.

Topological effects have attracted broad interests because they not only deepen our understanding of fundamental physics but also are promising for realizing robust quantum information processing. For instance, in topological Weyl semimetals (WSM) [1–3], negative magnetoresistance effects induced by a so-called chiral anomaly (CA) have recently been extensively addressed [4–8]. However, the chiral magnetic effect (CME) [9, 10], which arises purely from the topology of paired Weyl points, has not yet been detected. Here we have proposed and emulated CME in condensed matter systems. We first realized an artificial Weyl semimetal band by using superconducting quantum circuits [11, 12]. By driving the artificial system with elaborately designed microwaves, we mapped the momentum space of a cubic lattice to a controllable parameter space [13–17]. By measuring the spectroscopy, we directly imaged the Weyl points, whose winding numbers are further determined by the Berry curvature measurement. Then we applied another microwave field for continuously tuning the chemical potential to a well-designed momentum-dependent form, so that a unique topological current originated from CME under an artificial magnetic field. Moreover, we derived an elegant equation of the CME topological current in our simulated Weyl semimetals with multiple Weyl pairs and manipulated the artificial currents by tuning various parameters, ingeniously emulating CME.

A cubic lattice version of a simplified Weyl semimetal Hamiltonian may be written as

$$H(k) = \sin k_x \sigma_x + \sin k_y \sigma_y + (\lambda + \cos k_z) \sigma_z + \mu_{eff}(\mathbf{k}) \sigma_0,$$
(1)

where $\sigma_{x,y,z}$ are Pauli matrices and σ_0 is the unit matrix. **k** (k_x, k_y, k_z) is the momentum (or wave) vector, and λ $(|\lambda| \leq 1)$ is an experimentally controllable parameter that determines the k_z -coordinates of the Weyl points (band crossing points). In most cases, chemical poten-

tial $\mu_{eff}(\mathbf{k})$ is zero or a k-independent constant, which merely introduces an extra global shift of the energy. A Weyl point can be considered as a "magnetic monopole" for its associated Berry bundle. The monopole charge is defined as the Chern number of the Berry bundle on a sphere enclosing the Weyl point in the momentum space. Physically, the monopole charge is a generalization of the chirality, particularly a right (left)-handed Weyl point with a positive (negative) unit charge. According to the Nielsen-Ninomiya no-go theorem [18], for a lattice model of Weyl semimetals, Weyl points always form dipole constitutions of two oppositely charged monopoles. Thus the electromagnetic response of WSMs lies essentially in that of a dipole. Namely, a left-handed Weyl point is separated by b_{μ} ($\mu = 0, 1, 2, 3$) from a right-handed one in the energy-momentum space. Due to the topological nature of the dipole momentum b_{μ} , a unique topological term responding exclusively to the magnetic field may be expected from a minimal model of WSM consisting of only one dipole of Weyl points. The corresponding action is given by $S_{\Theta} = -\frac{1}{8\pi^2} \int d^4x \ \epsilon^{\mu\nu\lambda\sigma} b_{\mu}A_{\nu}\partial_{\lambda}A_{\sigma}$, where A_{ν} represents the corresponding component of the electricmagnetic potential, and $\epsilon^{\mu\nu\lambda\sigma}$ is the anti-symmetric tensor (here the electronic charge is set to e = 1 for simplicity). It is found that the above action leads to the anomalous current $j^{\mu} = -\frac{1}{8\pi^2} \epsilon^{\mu\nu\lambda\sigma} b_{\nu} F_{\lambda\sigma}$, where $F_{\lambda\sigma}$ is the electromagnetic field tensor. A remarkable result is that when two oppositely charged Weyl points are separated by an energy difference b_0 , a solely external magnetic field ${f B}$ (not a strong field for the sake of preserving band characteristics) is able to induce an additional pure topological current \mathbf{J}_{topo} given by [19]

$$\mathbf{J}_{topo} = \frac{b_0}{4\pi^2} \mathbf{B}.$$
 (2)

This is the equation of CME for one pair of Weyl points. The current arises purely from a topological effect, and is

directly proportional to the magnetic field, in contrast to the famous Ampere's law. Notably, this CME topological current is inherently different from the CA currents extensively addressed for WSMs over the past several years [4–8]. Here, the CA and CME currents are respectively originated from the two different topological terms in the action and described by distinct formulas [19]. The topological term in the action with the dipole momentum has the advantage of being readily generalizable to a genetic WSM containing multiple dipoles. For a generic case, we need to introduce a modified b_{μ} for multiple dipoles of monopoles: $b_{\mu} = \sum_{s} (K_{s}^{+,\mu} - K_{s}^{-,\mu})$ where s labels left/right-handed Weyl points, and $K_{s}^{\pm,\mu}$ are the positions of left/right-handed Weyl points in the energymomentum space. It follows that CME can still be described by Eq. (2) with the above-introduced modified b_0 [19].

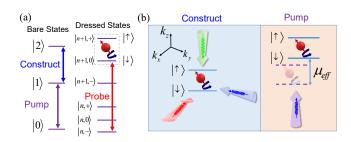


FIG. 1: Schematic of the energy level structure and Hamiltonian manipulation for realizing WSM bands and CME in a superconducting transmon. (a) The energy diagram of a transmon without (left) and with (right) microwave driving. The lowest three energy levels of a transmon are employed to construct the Hamiltonian in Eq. (1). The construct (pump) microwave field is applied to $|1\rangle$ and $|2\rangle$ ($|0\rangle$ and $|1\rangle$). The system transforms to the dressed states, as shown in the right panel. The top two states $|n+1,0\rangle$ and $|n+1,+\rangle$ form a spin-1/2 system. The lowest state $|n, -\rangle$ is selected as a reference level to detect spectrum. (b) Left panel: microwaves with various frequencies, amplitudes, and phases are applied to construct the Hamiltonian. In a rotating frame, the amplitudes and phases of two construct microwaves contribute to σ_x and σ_y , while the detuning defines σ_z . Right panel: schematic for the effect of an extra pump microwave field, which is to generate a parameter dependent energy offset. This is equivalent to shifting the eigenenergy of the spin-1/2 particle, leading to a momentum dependent chemical potential.

We used a three-dimensional (3D) superconducting transmon [17, 20] to realize WSM bands . The transmon, which is composed of a single Josephson junction and two pads (250 μ m × 500 μ m), was put in a rectangular aluminium cavity with the resonance frequency of TE101 mode 9.026 GHz. In our experiments, the main function of the cavity is to control and measure the transmon. The system is designed to work in the dispersive regime. The whole sample package was cooled in a dilution refrigerator to a base temperature of 30 mK. The dynamics of the system can be described by the circuit QED

theory which addresses the interaction of an artificial atom with microwave fields [21–24]. The quantum states of the transmon can be controlled by microwaves. IQ mixers combined with a 1 GHz arbitrary wave generator (AWG) were used to modulate the amplitude, frequency, and phase of microwave pulses. The measurement was performed with a "high power readout" scheme [17, 25]. As a strong microwave on-resonance with the cavity is sent in, the transmitted amplitude of the microwave reflects the state of the transmon due to the non-linearity of the cavity QED system.

Conventionally, the transmon (coupled with cavity) exhibits anharmonic multiple energy levels. In our experiments, we considered the lowest three bare energy levels of the transmon, as shown in the left part of Fig. 1(a). namely, $|0\rangle$, $|1\rangle$, and $|2\rangle$. The transition frequencies between different energy levels are $\omega_{10}/2\pi = 7.1755$ GHz and $\omega_{21}/2\pi = 6.8310$ GHz, respectively, which were independently calibrated by saturation spectroscopy. To map the transmon Hamiltonian to the form of Eq. (1), we applied construct (pump) microwaves to the transmon. coupling to states $|1\rangle$ and $|2\rangle$ ($|0\rangle$ and $|1\rangle$). The original bare states $|0\rangle$, $|1\rangle$, and $|2\rangle$ will then transform to microwave dressed states [16]. In the right part of Fig. 1(a), we show six relevant dressed states, which are denoted by $|n, -\rangle$, $|n,0\rangle$, $|n,+\rangle$, $|n+1,-\rangle$, $|n+1,0\rangle$, and $|n+1,+\rangle$, respectively. Here n is the average number of photons in the coherent drive. The eigenenergies of these dressed states depend on the microwave fields. In our experiments, the lowest level $|n, -\rangle$ acted as the reference level because the system was always initialized in it. The top two levels $|n+1,+\rangle$ and $|n+1,0\rangle$ were selected as two eigen-states of spin-1/2 atoms. Under microwave driving, the effective Hamiltonian of a spin-1/2 atom in the rotating frame may be written as $\hat{H} = \sum_{i=0}^{3} \Omega_i \sigma_i/2$, ($\hbar = 1$ for simplicity) where Ω_1 (Ω_2) corresponds to the frequency of Rabi oscillations around the x(y) axis on the Bloch sphere, which can be continuously adjusted by changing the amplitude and phase of the construct microwave applied to the system. $\Omega_3 = \omega_{21} - \omega_{construct}$, is determined by the detuning between the energy level spacing ω_{21} and the construct microwave frequency. Ω_0 , corresponding to μ_{eff} in the above Hamiltonian, is related to the energy spacing between $\{|n+1,+\rangle, |n+1,0\rangle\}$ and $|n,-\rangle$. Since the splitting of $|n,-\rangle$ and $|n,+\rangle$ ($|n+1,-\rangle$) and $|n+1,+\rangle$) depends on the frequency and amplitude of the pump (construct) microwave, we can accurately design Ω_0 after calibration [19]. Therefore, by elaborately designing the waveform of AWG and frequencies of microwaves, we can construct every term in the above Hamiltonian points by points. We sent the probe microwave and swept the frequency. When the frequency of the probe microwave matched the energy spacing between $|n, -\rangle$ and $|n+1, +\rangle$ (or $|n+1, 0\rangle$), a resonant peak could be observed. By collecting the resonant peaks for various \mathbf{k} parameters, we obtained the band struc-

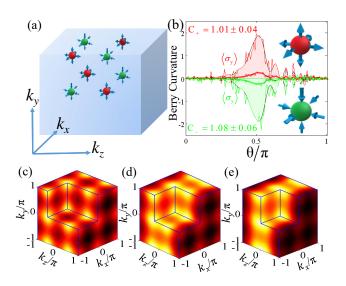


FIG. 2: **a**, Illustration of Weyl points in the first Brillouin zone. Weyl points with positive (negative) charges are denoted by red (green) color. (b) Schematic of the formation of winding numbers at a positive (negative) Weyl point. Measured winding number from $\langle \sigma_y \rangle$ are close to +1 (-1), corresponding to Weyl points with positive (negative) charges. (c), (d), (e) Measured three-dimensional energy spectra of the Weyl semimetal in the first Brillion zone for $\lambda = 0, -0.5, -1$. In order to show the topological Weyl points, we cut the front corner of the spectrum. The brightest points are Weyl points with the charges labeled. The locations of gapless Weyl points are found to shift with λ . When λ changes from 0 to -1, 8 Weyl points merge into 4 Dirac points.

We first demonstrated the realization and manipulation of Weyl semimetal bands for $\mu_{eff}(\mathbf{k}) = 0$. In this case, the pump microwave field was turned off. The corresponding waveforms were synthesized by AWG and sent to the microwave sources for constructing the Hamiltonian in Eq. (1). Here we set $\Omega_1/2 = \Omega \sin k_x$, $\Omega_2/2 = \Omega \sin k_y$, and $\Omega_3/2 = \Omega(\lambda + \cos k_z)$, with unit Ω = 10 MHz. To visualize the band structure of the Weyl semimetal, we measured the spectroscopy of the lattice Hamiltonian in the first Brillouin zone, as shown in Fig. 2. Weyl points, as the signature of Weyl semimetals, are directly observed. To the best of our knowledge, this is the first experiment that directly images Weyl points in a momentum spectrum of cubic lattices. As illustrated in Fig. 2, eight Weyl points are observed in the first Brillouin zone. There are four points with a positive (negative) charge, which are named W_{+} (W_{-}) and denoted by red (green) color. To characterize their topological properties, we also measured the winding number of each Weyl point by detecting the Berry curvature, which was determined by measuring the non-adiabatic response to the change of the external parameter [13–15]. We let the system evolve quasi-adiabatically along a designed path in the parameter space, so that the Berry curvature is

directly related to $\langle \sigma_y \rangle$ [19]. Then the winding numbers for W_{\pm} could be obtained by performing quantum state tomography. As shown in Fig. 2(b), the winding number of W_{\pm} approximates ± 1 , close to the predicted value, where \pm of the winding number corresponds to the topological charge sign of Weyl points. Moreover, we can continuously vary λ to explore various topological properties of Weyl semimetals. For instance, we observed that with the change of λ Weyl points merge and annihilate. Shown in Fig. 2 (c)-(e) are three dimensional spectra for $\lambda = 0, -0.5, \text{ and } -1, \text{ from left to right. When } \lambda = 0,$ there are eight Weyl points, locating at $(0, 0, \pm \pi/2)$, (0, -1) $\pi, \pm \pi/2$, $(\pi, 0, \pm \pi/2)$, and $(\pi, \pi, \pm \pi/2)$, respectively. With λ decreasing from 0 to -1, Weyl points move along the k_z direction. When $\lambda = -1$, the eight Weyl points merge to four Dirac points, which corresponds to a topological phase transition from the topological WSM phase to a normal Dirac metal phase.

Having realized a tunable WSM band, we can turn on the pump microwave field to generate topological currents in the system, which leads to the realization of CME. From Eq. (2), we noted that there are two factors that account for CME topological currents. The first is a non-zero b_0 , which is difficult to fulfill experimentally, and the second is the presence of a magnetic field. We firstly show how to obtain a finite b_0 , which is essential in our simulation. As shown in Eq. (1), $\mu_{eff}(\mathbf{k})$ is the prefactor of the σ_0 term, which corresponds to the chemical potential of the system. For our WSM, we have four pairs of Weyl points. In an ideal case, b_0 may be four times the chemical potential (or energy) difference between a single pair of W_+ and W_- points. We noticed that the Weyl points have different locations in momentum space. If one can produce a momentum dependent chemical potential, the energy difference of the two Weyl points will be non-vanishing. In order to realize a momentum dependent $\mu_{eff}(\mathbf{k})$, we applied an extra pump microwave field to shift the reference level for different **k**. In the dressed state picture, the absolute value of the eigenenergy is determined by the energy spacing between subspace $\{|n+1,+\rangle, |n+1,0\rangle\}$ and $|n,-\rangle$, which is $\omega_{01} + \Delta_{01}/4 + 3\sqrt{\Delta_{01}^2 + \Omega_{01}^2}/4$ [19]. Here Δ_{01} is detuning between level spacing ω_{10} and the pump microwave, while Ω_{01} is the coupling Rabi frequency, which is proportional to the amplitude of the pump microwave. In contrast to the original value ω_{01} , the magnitude of energy shift is $\Delta_{01}/4 + 3\sqrt{\Delta_{01}^2 + \Omega_{01}^2}/4$, which can be accurately controlled by adjusting the amplitude and frequency of pump microwaves. For instance, using an accurately designed waveform, we could obtain a special kind of

$$\mu_{eff}(\mathbf{k}) = f(k_z)\cos(k_x)\cos(k_y),\tag{3}$$

where $f(k_z)$ is a 2π -periodic function of k_z , which can be set as $f(k_z) = \alpha k_z/(10\pi)$ for $|k_z| \leq 7\pi/8$, while $f(k_z) = -7\alpha/10\pi[k_z - sign(k_z)]$ for $7\pi/8 \leq |k_z| \leq \pi$ in the range of $[-\pi, \pi]$, with α being a preset parameter. In our experiments, $f(k_z)$ in the range $[-7\pi/8, 7\pi/8]$ is a simple linear function of k_z , which can generate the energy difference μ_{eff} of a relevant pair of Weyl points. The function in $[-\pi, -7\pi/8)$ and $(7\pi/8, \pi]$ is chosen to have the periodical boundary condition. In Fig. 3(b) we show an example of μ_{eff} with $k_x = k_y = 0$, $\alpha = 1$. Notably, our specific choice of the $\cos(k_x)\cos(k_y)$ term in μ_{eff} is to ensure that the total current contributed from four pairs of Weyl points is four times that for a single pair.

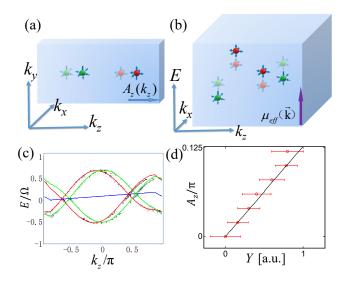


FIG. 3: Effects of an offset A_z and momentum dependent μ_{eff} are illustrated in (a) and (b). (c) Spectrum along the k_z direction for Hamiltonian in Eq. (1) for $\mu_{eff}(\mathbf{k}) = f(k_z)\cos(k_x)\cos(k_y)$ (blue line) with $k_x = k_y = 0$, where $f(k_z)$ is given in Eq. (3) with $\alpha = 1$. The vector potential A_z , which causes the shift of the spectrum, is 0 (green) and $\pi/8$ (red) respectively. By adjusting A_z , we can obtain different ΔY (from ΔE). With the maximal A_z ($\pi/8$ here), Y is set as 1. (d) Plot of A_z as a function of Y. Since $B_x \propto A_z/Y$, we extract the artificial magnetic field B_x from the slope of the best fit. Error bars are derived from the width of resonant peaks in the spectrum.

We now turn to the second factor of CME. From Eq. (2), the CME topological current will be proportional to both b_0 and the magnetic field **B**. Therefore, we can directly determine a topological current by measuring b_0 from the spectrum data for any finite **B**. Utilizing the high controllability of the superconducting circuits, we may produce an artificial magnetic field. Since $\mathbf{B} = \nabla \times$ A, we can introduce an artificial vector potential A to generate the artificial magnetic field needed. Without a loss of generality, we assumed that **B** was along the xdirection and \mathbf{A} had only the z-component, such that $B_x = \partial A_z / \partial Y$, where a set of A_z in our experiment was chosen to be proportional to a fictitious coordinate Y(with the dimensionality of length). Considering the form of the canonical momentum, we can introduce the vector potential by adding a controllable shift on the momentum

 k_z , namely, we transformed k_z to $k_z + A_z$ in the σ_z prefactor of Eq. (1), resulting in $\Omega_3/2 = \Omega(\lambda + \cos(k_z + A_z))$. In the presence of this offset, the artificial magnetic field may be introduced to act on *e*-charge single particles, and thus the CME topological current will also be generated. In order to extract B_x , we here adopted a scenario of fictitious work to evaluate $\partial A_z / \partial Y$ from our experimental data. Since we had a good linear momentum dependent shift of the energy bands near the Weyl points, a small change of A_z will cause an energy difference in ΔE , i.e., $\Delta E \propto \Delta A_z$ near the Weyl points. On the other hand, we may write $\Delta E = F_Y \Delta Y$ near one Weyl point, where F_Y could be viewed as a constant fictitious force acting on the particle which moved ΔY along the Y-direction. Therefore, $\Delta A_z \propto \Delta Y$, with the prefactor defining the magnitude of B_x . In our experiments, by choosing various small A_z near the Weyl point, we measured the corresponding ΔA_z and ΔE (i.e., ΔY if we set $F_Y = 1$ force unit). By plotting A_z as a function of Y, we indeed observed a good linear relation, whose slope may approximately give the artificial field B_x . Since a key objective of our simulation is to demonstrate CME, obtaining the accurate absolute value of B_x is not essential. For various fixed B_x , we measured b_0 , from which we were able to determine the CME topological current \mathbf{J}_{topo} based on our derived Eq. (2).

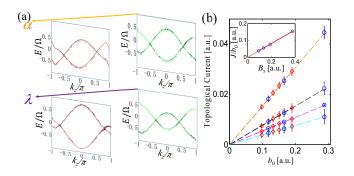


FIG. 4: Probe of CME topological currents using two different methods. (a) Energy spectrum with various b_0 obtained by changing λ and μ_{eff} . The upper panel shows the spectrum for different α of μ_{eff} with $\lambda = 0$: $\alpha = 1$ (green) and $\alpha = 3$ (red). The lower panel shows the spectrum for $\lambda = 0.5$ (red) and -0.5 (green) with $\alpha = 1$. Solid dots and lines are experimental data and theoretical calculations respectively. (b) The total topological current, which is contributed to by all four pairs of Weyl points, is plotted as a function of b_0 for various B_x . From bottom to top, B_x is 0.09, 0.13, 0.19, and 0.38, respectively. Blue and red circles are experimental data obtained from the shifts of λ and α , respectively, while dashed lines are theoretical results. The inset of (b) shows the normalized topological current J/b_0 as a function of B_x for the two methods.

One advantage for simulating topological band structures by using superconducting transmon is the full controllability of the parameters space. We can manipulate the Hamiltonian in Eq. (1) by continuously tuning parameters λ , A_z , and $\mu_{eff}(\mathbf{k})$. For instance, there are two ways we can vary the CME topological current. One is to change λ to increase the distance between the two Weyl points with the slope of $\mu_{eff}(\mathbf{k})$ fixed. The other is to tune the slope of $\mu_{eff}(\mathbf{k})$ while keeping a constant λ . From Eq. (3), we know that the slope can be tuned by changing α . As indicated in Fig. 4(a), with λ varying from 0.5 to -0.5 for $\alpha = 1$, the positions of Weyl points shift, causing the energy difference to change from 0.0813 GHz (green) to 0.1512 GHz (red). On the other hand, when k_z is in the range of $(-7\pi/8, 7\pi/8)$, to changing the slope of $f(k_z)$ (i.e., α) in $\mu_{eff}(\mathbf{k})$ also modifies the energy difference of two Weyl points for a fixed $\lambda = 0$: the energy difference is 0.151 GHz for $\alpha = 1$ (green), while it is 0.430 GHz for $\alpha = 3$ (red). Both methods effectively changed b_0 , and hence the topological current. This current varied with the magnetic field, indicating that we have successfully introduced an artificial magnetic field and generated the topological current. For various B_x , we plotted the topological currents as a function of b_0 for both methods. The currents extracted from the two approaches fall on one straight line for the same B_x , as shown in the main panel of Fig. 4(b). Moreover, the normalized topological current J/b_0 for two different methods depends solely on B_x , as seen from the inset of Fig. 4(b).

Our work presents the first experimental report on quantum emulation of CME, paving the way for further exploration and simulation of topological physics. Our work also modified the conventional Ampere's law with regard to WSM-like real materials with multiple Weyl pairs, which may have an important impact on fundamental physics and material science.

Acknowledgments This work was partly supported by the the NKRDP of China (Grant No. 2016YFA0301802), NSFC (Grant No. 91321310, No. 11274156, No. 11504165, No. 11474152, No. 61521001), the GRF of Hong Kong (Grants No. HKU173055/15P and No. HKU173309/16P).

- * Electronic address: hfyu@nju.edu.cn
- [†] Electronic address: zwang@hku.hk
- [‡] Electronic address: yuyang@nju.edu.cn
- S. Y. Xu, I. Belopolski, N. Alidoust, M. Neupane, G. Bian, C. Zhang, R. Sankar, G. Chang, Z. Yuan, C. C. Lee, S. M. Huang, H. Zheng, J. Ma, D. S. Sanchez, B. Wang, A. Bansil, F. Chou, P. P. Shibayev, H. Lin, S. Jia, and M. Z. Hasan, Discovery of a Weyl fermion semimetal and topological Fermi arcs, Science 349, 613 (2015).
- [2] B. Q. Lv, H. M. Weng, B. B. Fu, X. P. Wang, H. Miao, J. Ma, P. Richard, X. C. Huang, L. X. Zhao, G. F. Chen, Z. Fang, X. Dai, T. Qian, and H. Ding, Experimental discovery of Weyl semimetal TaAs, Phys. Rev. X 5, 031013 (2015).

- [3] Y. X. Zhao and Z. D. Wang, Disordered Weyl semimetals and their topological family, Phys. Rev. Lett. 114, 206602 (2015).
- [4] D. T. Son and B. Z. Spivak, Chiral anomaly and classical negative magnetoresistance of Weyl metals, Phys. Rev. B 88, 104412 (2013).
- [5] H.-J. Kim, K.-S. Kim, J.-F. Wang, M. Sasaki, N. Satoh, A. Ohnishi, M. Kitaura, M. Yang, and L. Li, Dirac versus Weyl fermions in topological insulators: Adler-Bell-Jackiw anomaly in transport phenomena, Phys. Rev. Lett. **111**, 246603 (2013).
- [6] X. Huang, L. X. Zhao, Y. J. Long, P. P. Wang, D. Chen, Z. H. Yang, H. Liang, M. Q. Xue, H. M Weng, Z. Fang, X. Dai, and G. F. Chen, Observation of the chiralanomaly-induced negative magnetoresistance in 3D Weyl semimetal TaAs, Phys. Rev. X 5, 031023 (2015).
- [7] J. Xiong, S. K. Kushwaha, T. Liang, J. W. Krizan, M. Hirschberger, W. D. Wang, R. J. Cava, N. P. Ong, Evidence for the chiral anomaly in the Dirac semimetal Na₃Bi, Science **350**, 413-416 (2015).
- [8] C.-Z. Li, L. X. Wang, H. W. Liu, J. Wang, Z. M. Liao, D. P. Yu, Giant negative magnetoresistance induced by the chiral anomaly in individual Cd₃As₂ nanowires, Nat. commun. 6, 10137 (2015).
- [9] K. Fukushima, D. E. Kharzeev, and H. J. Warringa, Chiral magnetic effect, Phys. Rev. D 78, 074033 (2008).
- [10] D. E. Kharzeev, The chiral magnetic effect and anomalyinduced transport, Prog. Partcl. Nucl. Phys. 75, 133-151 (2014).
- [11] J. Q. You and F. Nori, Atomic physics and quantum optics using superconducting circuits, Nature (London) 474, 589 (2011).
- [12] J. Clarke and F. K. Wilhelm, Superconducting quantum bits, Nature (London) 453, 1031 (2008).
- [13] M. D. Schroer, M. H. Kolodrubetz, W. F. Kindel, M. Sandberg, J. Gao, M. R. Vissers, D. P. Pappas, A. Polkovnikov, and K. W. Lehnert, Measuring a topological transition in an artificial spin-1/2 system, Phys. Rev. Lett. **113**, 050402 (2014).
- [14] P. Roushan, C. Neill, Y. Chen, M. Kolodrubetz, C. Quintana, N. Leung, M. Fang, R. Barends, B. Campbell, Z. Chen, B. Chiaro, A. Dunsworth, E. Jeffrey, J. Kelly, A. Megrant, J. Mutus, P. J. J O'Malley, D. Sank, A. Vainsencher, J. Wenner, T. White, A. Polkovnikov, A. N. Cleland, J. M. Martinis, Observation of topological transitions in interacting quantum circuits, Nature (London) 515, 241 (2014).
- [15] V. Gritsev and A. Polkovnikov, Dynamical quantum Hall effect in the parameter space, Proc. Natl. Acad. Sci. USA 109, 6457 (2012).
- [16] X. S. Tan, Y. X. Zhao, Q. Liu, G. M. Xue, H. F. Yu, Z. D. Wang, Y. Yu, Realizing and manipulating space-time inversion symmetric topological semimetal bands with superconducting quantum circuits, npj Quant. Mats. 2, 60 (2017).
- [17] X. S. Tan, Dan-Wei Zhang, Q. Liu, G. M. Xue, Hai-Feng Yu, Yan-Qing Zhu, H. Yan, Shi-Liang Zhu, Y. Yu Topological Maxwell Metal Bands in a Superconducting Qutrit, arXiv: 1709.05765.
- [18] H. B. Nielsen and M. Ninomiya, A no-go theorem for regularizing chiral fermions, Phys. Lett. B 105, 219 (1981).
- [19] Please see the Supplementary Material for the equation derivation, experimental setup, and measurement of Winding Number.

- [20] H. Paik, D. I. Schuster, L. Bishop, G. Kirchmair, G. Catelani, A. Sears, B. R. Johnson, M. Reagor, L. Frunzio, and L. I. Glazman, Observation of high coherence in Josephson junction qubits measured in a three-dimensional circuit QED architecture. Phys. Rev. Lett. **107**, 240501 (2011).
- [21] J. Q. You and F. Nori, Quantum information processing with superconducting qubits in a microwave field, Phys. Rev. B 68, 064509 (2003).
- [22] X. Gu, A. F. Kockum, A. Miranowicz, Y. X. Liu, F. Nori, Microwave photonics with superconducting quantum circuits. *Physics Reports* **718-719**, 1-102 (2017).
- [23] A. Blais, R. S. Huang, A. Wallraff, S. M. Girvin, and

R. J. Schoelkopf, Cavity quantum electrodynamics for superconducting electrical circuits: An architecture for quantum computation, Phys. Rev. A **69**, 062320 (2004).

- [24] A. Wallraff *et al.*, Strong coupling of a single photon to a superconducting qubit using circuit quantum electrodynamics, Nature (London) **431**, 162 (2004).
- [25] M. D. Reed, L. DiCarlo, B. R. Johnson, L. Sun, D. I. Schuster, L. Frunzio, and R. J. Schoelkopf, High-fidelity readout in circuit quantum electrodynamics using the Jaynes-Cummings nonlinearity, Phys. Rev. Lett. 105, 173601 (2010).