# DESCRIPTIVE CELLULAR HOMOLOGY

M.Z. AHMAD $^{\alpha}$  AND J.F. PETERS $^{\beta}$ 

Dedicated to J.H.C. Whitehead and Som Naimpally

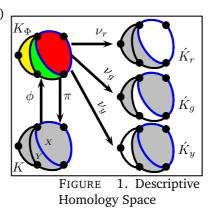
ABSTRACT. This article introduces descriptive cellular homology on cell complexes, which is an extension of J.H.C. Whitehead's CW topology. A main result is that a descriptive cellular complex is a topology on fibres in a fibre bundle. An application of two forms of cellular homology is given in terms of the persistence of shapes in CW spaces

### **CONTENTS**

1. Introduction	1
2. Preliminaries	2
3. Main Results	3
4. Application: Persistence in CW Spaces	5
References	6

### 1. INTRODUCTION

Homology separates cycles (connected paths) from boundaries of holes in shapes in topological spaces. Descriptive cellular homology provides a means of characterizing and comparing cycles and boundaries in terms of descriptions of cell complexes. A *cell complex K* on a space X is a finite collection of subsets of X called cells such as 0-cells (vertices) and 1-cells (open arcs). A descriptive cellular homology is an extension of Whitehead Closure-finite Weak (CW) topology [5], which is a form of descriptive topology introduced in [3]. A straightforward application of these two forms of homology is the study persistence of shapes in CW spaces.



<sup>2010</sup> Mathematics Subject Classification. Primary 54E05 (Proximity); Secondary 68U05 (Computational Geometry).

Key words and phrases. CW topology, Descriptive, Fibre bundle, Homology.

The research has been supported by the Natural Sciences & Engineering Research Council of Canada (NSERC) discovery grant 185986 and Instituto Nazionale di Alta Matematica (INdAM) Francesco Severi, Gruppo Nazionale per le Strutture Algebriche, Geometriche e Loro Applicazioni grant 9 920160 000362, n.prot U 2016/000036.

### M.Z. AHMAD AND J.F. PETERS

## 2. PRELIMINARIES

A Hausdorff space is a nonempty set K in which every pair of distinct elements in K is contained in disjoint open set. A decomposition of K is a partition of K into subsets called *cells*. Let clA, bdyA denote the closure and boundary of a cell A, respectively. The interior of a cell A (denoted by intA) is defined by intA = clA - bdyA. A complex with n cells in K is denoted by  $\sigma^n$ . The closure of  $\sigma^n$  (denoted by  $cl\sigma^n$ ) is the image of an n-simplex  $\sigma^n$  in a continuous homomorphic map  $f : \sigma^n \longrightarrow cl\sigma^n$ . A Hausdorff space K with a cell decomposition is called a *CW complex* [5] (briefly, *complex*) in which the following conditions hold.

- (1) For each cell  $\sigma \in K$ , clA intersects a finite number of other cells (*Closure finite-ness*).
- (2) A cell  $A \in K$  is closed, provided  $A \cap cl\sigma^n \neq \emptyset$  is also closed (*Weak topology*).

The *n*-skeleton  $K^n$  is the union of all  $\sigma^j \in K$ , such that  $j \leq n$ . A fibre bundle  $(E, B, \pi, F)$  is a structure, where E is the total space, B is the base space,  $\pi : E \to B$  is a continuous surjection on E onto B and  $F \subset E$  is called the fibre. A region based probe function  $\phi : 2^K \to \mathbb{R}^n$  attaches description to sets. A descriptive cell complex  $K_{\Phi}$  is a fibre bundle,  $(K_{\Phi}, K, \pi, \phi(U))$  on a complex  $\sigma^n \in K$ , and  $U \subset K$ .

# **Example 1.** Sample Descriptive Cell Complex.

In Fig. 1, K is a CW complex. A region-based probe function  $\phi : 2^K \to \mathbb{R}$  is used to attach description to each of the cells in K (denoted by  $K_{\Phi}$ ). Probes define a signature for a cell complex [4]. In  $K_{\Phi}$ , every cell has a description defined by an appropriate function, as opposed to K, where the description is assumed to be constant. The map  $\pi : K_{\Phi} \to$ K, is a continuous surjective projection map. Thus, the descriptive CW complex is a fibre bundle  $(K_{\Phi}, K, \pi, \phi(U))$ , where  $U \in K$ . The region-based probe is the section of the bundle. Moreover, we illustrate a family of maps  $\{\nu_{\alpha} \ s.t. \ \alpha \in img \phi(K)\}$ , each of which maps from  $K_{\Phi}$  to a CW complex  $\hat{K}_{\alpha}$ . A cycle of  $\sigma^1$  is illustrated in blue color. The idea is that p-cycle is a chain or a formal sum of  $\sigma^p$  which starts and ends at the same point. Each region of constant description in  $K_{\Phi}$  is a descriptive hole and the family of maps  $\{\nu_{\alpha}\}_{\alpha}$  maps  $K_{\Phi}$  in such a way that a particular descriptive hole is projected to a hole (a void) in a abstract CW complex  $\hat{K}_{\alpha}$ .

A descriptive cellular complex is represented as  $F \to E \xrightarrow{\pi} B$ . The fibre bundle must satisfy the local trivialization condition, *i.e.*, *in a small neighborhood*  $U \subset B$ , *such that*  $\pi^{-1}(U)$  *is homeomorphic to*  $U \times F$ . *This means that the diagram in Fig. 2, commutes, i.e. each directed path with same endpoints lead to same result. Also from this diagram, the function*  $\phi$  *is the* section, *i.e. a continuous map from the base space to the total space, of the descriptive cellular complex*  $(X_{\Phi}, X, pi, \phi(U))$ .

$$E \supset \pi^{-1}(U) \xrightarrow{\gamma} U \times F$$

$$\phi \uparrow \pi \qquad proj_1$$

$$E \ni x \xrightarrow{\pi} U \subset B$$

FIGURE 2. Local Trivialization Condition Algebraic structures are defined over CW approximations of topological spaces. A p-chain is a formal sum of p-cells( $\sigma^p$ ) in X,  $c_p = \sum a_i \sigma^p$ . For computational simplicity,  $a_i \in \{0, 1\}$ . Under componentwise addition, the set of p-chains would form an abelian group ( $C_p^{\sigma}$ , +). These are to be distinguished from the simplicial and singular chain complexes ( $C_p$ , +). Boundary map is defined as,  $\partial^{\sigma} : \sigma_{\alpha}^p \mapsto \sum_{\beta} d_{\alpha\beta} \sigma_{\beta}^{p-1}$ . Here  $\sigma_{\alpha}^p \in \{\sigma_{\alpha}^p\}_{\alpha}$  is the set of all  $\sigma^p \in K$ , and  $\sigma_{\beta}^p \in \{\sigma_{\beta}^p\}_{\beta}$ , is the set of all  $\sigma^p \in K$ .  $d_{\alpha\beta}$  is the degree of the map  $f: S_{\alpha}^{p-1} \to K^{p-1} \to S_{\beta}^{p-1}$ . Observe that  $S_{\alpha}^{p-1} \to K^{n-1}$  is the attachment map of  $\sigma_{\alpha}^{p}$  and  $K^{p-1} \to S_{\beta}^{p-1}$  is the quotient map that collapses  $\{K^{p-1} - \sigma_{\beta}\}$  to a point. The map  $f: S_{\alpha}^{p-1} \to S_{\beta}^{p-1}$  induces a homomorphism between infinite cyclic groups as  $f_{\star}: H_{n}(S_{\alpha}^{p-1}) \to H_{n}(S_{\beta}^{p-1})$  and hence should be of the form  $f_{\star}(\alpha) = d\alpha$ . The constant d is called the degree of the map  $f[2, \S 2.2]$ . The boundary map is a homomorphism between chain groups,  $\partial^{\sigma}: C_{p+1}^{\sigma} \to C_{p}^{\sigma}$ . The group of p-cycles is defined as the kernel of boundary homomorphism,  $Z_{p}^{\sigma} = \ker \partial^{\sigma}$ . The group of p-boundaries are the defined as,  $B_{p}^{\sigma} = img \partial^{\sigma}$ . The  $p^{th}$  homology group is the quotient group,  $H_{p}^{\sigma} = Z_{p}^{\sigma}/B_{p}^{\sigma}$ . The rank of  $H_{p}^{\sigma}$  is the  $p^{th}$  Betti number,  $\beta_{p} = \operatorname{rank} H_{p}^{\sigma}$ .

Next, we establish the connection between singular homology and cellular homology. The chain complexes in cellular homology,  $(C_p^{\sigma}, +)$  are the relative homology groups  $H_n(K^n, K^{n-1}) \equiv H_n(K^n/K^{n-1})$ . The underlying chain groups are  $(C_p(K^n)/C_p(K^{n-1}), +)$ . The elements in  $H_n(K^n, K^{n-1})$  are represented by relative chains,  $c_r \in C_n(K^n)$  such that  $\partial c_r \in$  $C_n(K^{n-1})$ . The relative boundaries are defined as,  $c_r = \partial \hat{c}_r + \gamma$  such that  $\partial c_r \in C_n(K^n)$ .

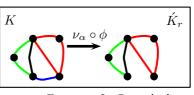


FIGURE 3. Descriptive relative cycles

as,  $c_r = \partial \hat{c}_r + \gamma$  such that  $\partial c_r \in C_n(K^n)$ ,  $\hat{c}_r \in C_{n+1}(K^{n+1})$  and  $\gamma \in C_{n-1}K^{n-1}$ . The relative boundaries are trivial elements in  $H_n(K^n, K^{n-1})$ . Thus,  $H_n(K^n, K^{n-1})$  has  $\sigma^n \in K$  as its basis. For the details, see A. Hatcher [2].

### 3. MAIN RESULTS

This section introduces the main results for a descriptive cellular homology. Let  $\nu_{\alpha} : K_{\Phi} \rightarrow K_{\alpha}$  be a mapping on a descriptive cellular complex $(K_{\Phi})$  into abstract cellular complex $(K_{\alpha})$ . Here,  $K_{\alpha} = \{K \setminus \sigma^2 s.t. \sigma^2 \in K \text{ and } |\phi(\sigma^2) - \alpha| \leq \delta\}$ , and  $\delta$  is an arbitrary constant. From this definition,  $K_{\alpha} \subset K_{\Phi}$ , where  $\alpha \in img \phi$ , and  $X_{\phi} = \bigcup_{\alpha} K_{\alpha}$ . We define homology groups,  $H_0^{\alpha}, H_1^{\alpha}$  on each of these complexes  $K_{\alpha}$ . These groups require cellular chain groups,  $H_0^{\alpha}, K_{\alpha}^{n-1}$ ) and boundary homomorphisms,  $\partial^{\sigma}$ .

**Lemma 1.** Let  $(K, K_{\Phi}, \pi)$  be a descriptive cellular complex,  $\{\nu_{\alpha i} : K_{\Phi} \to \acute{K}_{\alpha i} s.t. \alpha i \in img \phi\}$  be a class of maps. Then,  $H_n(\acute{K}^n_{\alpha}, \acute{K}^{n-1}_{\alpha})$  is a subgroup of  $H_n(K^n, K^{n-1})$ .

Proof. As  $\dot{K}_{\alpha i} \subseteq K$ , all  $\dot{\sigma}^p \in \dot{K}_{\alpha i}$  are included in K. Hence,  $H_n(\dot{K}^n_{\alpha}, \dot{K}^{n-1}_{\alpha})$ , with basis  $\sigma^p \in \dot{K}_{\alpha i}$  is a subset of  $H_n(K^n, K^{n-1})$ , a basis  $\sigma^p \in K$ . Equipped with a chain addition, we can identify the identity element. The identity element in  $H_n(\dot{K}^n_{\alpha}, \dot{K}^{n-1}_{\alpha})$  can be constructed by setting the weight of each  $\dot{\sigma}^p \in \dot{K}_{\alpha i}$  equal to 0. This identity can be seen as the result of restriction of the identity of  $H_n(K^n, K^{n-1})$  to only those  $\sigma \in K$  which are also  $\dot{\sigma}^n \in \dot{K}_{\alpha i}$ . The inverse of each element  $c = \sum_i a_i \dot{\sigma}^n_i \in H_n(\dot{K}^n_{\alpha}, \dot{K}^{n-1}_{\alpha})$  is  $\dot{c} = \sum_i -a_i \dot{\sigma}^n_i$ . The inverse of each element is by definition in  $H_n(\dot{K}^n_{\alpha}, \dot{K}^{n-1}_{\alpha})$  as it is a formal sum of  $\dot{\sigma}^n$ . Assume two chains  $c = \sum_j a_j \dot{\sigma}^n$  and  $\dot{c} = \sum_j b_j \dot{\sigma}^n$ , then  $c + \dot{c} = \sum_j (a_j + b_j) \dot{\sigma}^n$ , By definition  $c + \dot{c} \in H_n(\dot{K}^n_{\alpha}, \dot{K}^{n-1}_{\alpha})$  as it is a formal sum of  $\dot{\sigma}^n \in \dot{K}_{\alpha i}$ . Thus,  $H_n(\dot{K}^n_{\alpha}, \dot{K}^{n-1}_{\alpha})$  is closed under chain addition. It can be seen from the definition of the cellular boundary map that coefficients of  $\dot{\sigma}^n$  are integers. Thus associativity of chain addition in  $H_n(\dot{K}^n_{\alpha}, \dot{K}^{n-1}_{\alpha})$  follows from the associativity of integers,

 $\mathbb{Z}$ . As  $H_n(\check{K}^n_{\alpha}, \check{K}^{n-1}_{\alpha}) \subseteq H_n(K^n, K^{n-1})$  and  $H_n(\check{K}^n_{\alpha}, \check{K}^{n-1}_{\alpha})$  is it self a group. Hence,  $H_n(\check{K}^n_{\alpha}, \check{K}^{n-1}_{\alpha})$  is a subgroup of  $H_n(K^n, K^{n-1})$ .  $\Box$ 

**Example 2.** Let us look at an illustration in Fig. 3 to clarify Lemma 1. The cellular complex K is a union of  $\sigma^1$ . The probe function is chosen as the curvature. Thus, using the function  $\nu_{\alpha} \circ \phi$  we can construct  $\check{K}_{\alpha}$ , by removing the blue arc from K. We can see that the cycle in red,  $cyc\dot{A} \in \check{K}_{\alpha}$  is also a cycle in  $cycA \in K$ . The same is true for the arc in black i.e.  $arc\dot{B} \in \check{K}_{\alpha} \simeq arcB \in K$ , and for the arc in green i.e.  $arc\dot{C} \in \check{K}_{\alpha} \simeq arcC \in K$ . Thus all the arcs and the cycles in  $\check{K}_{\alpha}$  are in K, as all the  $\sigma^1 \in \check{K}_{\alpha} \simeq \sigma^1 \in K$ . Since  $H_1(\check{K}^1_{\alpha}, \check{K}^0_{\alpha})$  is a formal sum of  $\sigma^1 \in \check{K}_{\alpha}$  and  $H_1(K^1, K^0)$  is a formal sum of  $\sigma^1 \in K$ ,  $H_1(\check{K}^1_{\alpha}, \check{K}^0_{\alpha}) \subseteq H_1(K^1, K^0)$ . We just have to proof that  $H_1(\check{K}^1_{\alpha}, \check{K}^0_{\alpha})$  is itself a group as in the proof of Lemma 1. Moreover, we can extend the argument to  $H_n(\check{K}^1_{\alpha}, \check{K}^0_{\alpha})$ .

Using Lemma 1, we show that the Fundamental lemma of homology is satisfied for the chain groups  $H_n(\hat{K}^n_\alpha, \hat{K}^{n-1}_\alpha)$ .

**Lemma 2.** Let us consider  $H_n(\hat{K}^n_{\alpha}, \hat{K}^{n-1}_{\alpha})$  to be chain groups with boundary homomorphisms associated as follows:

$$\cdots \xrightarrow{\partial_{n+2}^{\sigma}} H_{n+1}(\hat{K}_{\alpha}^{n+1}, \hat{K}_{\alpha}^{n}) \xrightarrow{\partial_{n+1}^{\sigma}} H_n(\hat{K}_{\alpha}^{n}, \hat{K}_{\alpha}^{n-1}) \xrightarrow{\partial_n} H_{n-1}(\hat{K}_{\alpha}^{n-1}, \hat{K}_{\alpha}^{n-2}) \cdots$$

Then  $\partial_{n+1}^{\sigma} \circ \partial_n^{\sigma} = 0.$ 

*Proof.* The composition  $\partial_{n+1}^{\sigma} \circ \partial_n^{\sigma} = 0$  holds for  $H_n(K^n, K^{n-1})$  as a result of Lemma 2.34 [2]. The proof via diagram chasing, is detailed in [2, § 2.2, p.139].

Using this proof as the basis and the Lemma 1 stating that  $H_n(\hat{K}^n_\alpha, \hat{K}^{n-1}_\alpha)$  is a subgroup of  $H_n(K^n, K^{n-1})$ , it can be concluded that  $\partial_{n+1}^{\sigma} \circ \partial_n^{\sigma} = 0$  holds for  $H_n(\hat{K}^n_\alpha, \hat{K}^{n-1}_\alpha)$ .

Theorem 1.  $img\partial_{n+1}^{\sigma} \subset ker\partial_n^{\sigma}$ .

Proof. From Lemma 2, we can conclude that  $img\partial_{n+1}^{\sigma} \subset ker\partial_n^{\sigma}$ . Thus, the sequence  $\cdots \xrightarrow{\partial_{n+2}^{\sigma}} H_{n+1}(\hat{K}_{\alpha}^{n+1}, \hat{K}_{\alpha}^n) \xrightarrow{\partial_{n+1}^{\sigma}} H_n(\hat{K}_{\alpha}^n, \hat{K}_{\alpha}^{n-1}) \xrightarrow{\partial_n} H_{n-1}(\hat{K}_{\alpha}^{n-1}, \hat{K}_{\alpha}^{n-2}) \cdots$  is an exact sequence.

**Theorem 2.** The condition  $|\phi(\sigma^2) - \alpha| \leq \delta$  is equivalent to  $\phi(\sigma^2) \in \tau_{std}^{\phi}$ .

Proof. For a space X, we define a topology  $(img\phi(X), \tau_{std}^{\phi})$ . Any set  $U \in \tau_{std}^{\phi}$  is defined as: for all  $p \in X$ , there exists an arbitrary positive real number  $\delta$  such that  $B_{\phi(p)}^{\delta} \subseteq U$ . Here  $B_x^r$  is a ball of radius r and centered on a point x. Hence from this definition, we can see that  $|\phi(\sigma^2) - \alpha| \leq \delta \Rightarrow \phi(\sigma^2) \in \tau_{std}^{\phi}$ . Moreover, the statement  $\phi(\sigma^2) \in \tau_{std}^{\phi} \Rightarrow$  $|\phi(\sigma^2) - \alpha| \leq \delta$ , also follows from the definition of  $\tau_{std}^{\phi}$ . From this argument it follows that,  $|\phi(\sigma^2) - \alpha| \leq \delta$  is equivalent to  $\phi(\sigma^2) \in \tau_{std}^{\phi}$ .

Descriptive homology gives a local view of a space, since it is associated with subgroups  $H_n(\hat{K}^n_{\alpha}, \hat{K}^{n-1}_{\alpha})$  of  $H_n(K^n, K^{n-1})$ . Next, we establish a relationship between  $H_p(K)$  and  $H^o_p(K)$ . To do this, we assume a standard topology  $(img \phi(X), \tau^{\phi}_{std})$ , and define  $K_{\alpha} = \{K \setminus \sigma^2 s.t. \sigma^2 \in K \text{ and } |\phi(\sigma^2) - \alpha| \leq \delta\}$ . The the  $p^{th}$  homology group is denoted by  $H^V_p$ , where  $V \in \tau^{\phi}_{std}$ .

**Theorem 3.** Let  $(X_phi, X, \pi, \phi(U))$  be a descriptive cellular complex where  $U \in X$ .  $(img\phi(X), \tau_{std}^{\phi})$  is the topology defined on the fibres. Then,

$$H_p^V \equiv H_p(X) \ when \ V = \bigcup \tau_{stat}^{\phi}$$

DESCRIPTIVE CELLULAR HOMOLOGY

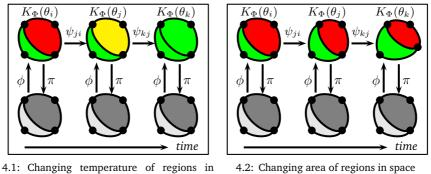


FIGURE 4. Persistence over time in CW complexes.

space

*Proof.*  $H_p^V$  is defined as the cellular homology group associated with  $\dot{K}_{\alpha} = \{X \setminus \sigma^p \ s.t. \ \sigma^p \in K \ and \ |\phi(\sigma^p) - \alpha| \le \delta\}$ . If  $V = \bigcup \tau_{std}^{\phi} = img \ \phi(K)$  Then,  $\dot{K}_{\alpha} = X$  as all the two simplices regardless of their description would be included. Thus, by definition it would equal the classical cellular homology group  $H_p$  of space K.  $\Box$ 

**Remark 1.** Each fibre bundle has a local trivialization as illustrated in Fig. 2, and the base K in the case of a cellular complex has intersecting subsets. This raises the question of how the fibre  $\phi(U)$  transitions between such intersecting sets. This can be done by associating with  $(K_{\phi}, K, \pi, \phi(U))$  a topological group G, which acts continuously on the fiber,  $\phi(U)$  from the left. That is, for  $e \in G$ , the identity element, ex = x, where  $x \in \phi(U)$ . The notion of continuity requires the group G to be a topological group. Let us formalize the action of group G on the fibre.

**Theorem 4.** Let  $(E, B, \pi, F)$  be the fibre bundle, where E is the total space, B is the base space,  $\pi$  is a continuous surjection and F is the fibre. Let  $(U_i, \phi_i)$  and  $(U_j, \phi_j)$  be two intersecting sets,  $U_i \cap U_j \neq \emptyset$ , in B with their sections  $\phi_i, \phi_j$ . Then the following holds:

$$\phi_i \circ \phi_j^{-1} : (U_i \cap U_j) \times F \to (U_i \cap U_j) \times F$$
  
$$\phi_i \circ \phi_j^{-1}(x, f) \longmapsto (x, t_{ij}(x)f) \ s.t. \ t_{ij} : U_i \cap U_j \to G$$

*Proof.* The fibre bundle satisfies local trivialization condition. Consequently,  $\phi_i : U_i \rightarrow U_i \times F$  and  $\phi_j : U_j \rightarrow U_j \times F$ . Since, we assume  $U_j \cap U_i \neq \emptyset$ , there are two different trivializations for the region  $U_i \cap U_j$ . The map  $\phi_j^{-1} : U_j \times F \rightarrow U_j$ . Since a region  $U_i \cap U_j$  has two trivializations in the fibre bundle, we can shift between the two. Thus, we can define a composition map,  $\phi_i \circ \phi_j^{-1} : (U_i \cap U_j) \times F \rightarrow (U_i \cap U_j) \times F$ . Such a map can be defined as  $\phi_i \circ \phi_j^{-1}(x, f) \longmapsto (x, t_{ij}(x)f)$ . In this case  $t_{ij} \in G$  and G is the structure group or the gauge group defined in [1].

In Theorem 4,  $t_{ij}$  is the transition function and G is the structure group or the gauge group. Since G is a group of transition functions  $t_{ij} \in G$ ,  $t_{ij}$  must satisfy certain conditions. That is,  $t_{ii} = 1$  is the identity element and  $t_{ij}t_{ji} = 1$  gives the inverse of each element. Moreover, there is a group operation such that  $t_{ik} = t_{ij}t_{jk}$ . If there is no other  $g \in G$  except the identity, such that gx = x for all  $f \in F$ , then G is a group of homeomorphisms on F.

4. Application: Persistence in CW Spaces

We illustrate Theorem 4 and its implications, using an expansion of Fig.1 shown in Fig. 4.

### M.Z. AHMAD AND J.F. PETERS

The probe function  $\phi : 2^K \to \mathbb{R}^2$ , maps each region to a feature vector, [temperature, area]. Consider, for example, two subsets  $U_i, U_j \in 2^K$  such that  $U_i \cap U_j \neq \emptyset$ .  $U_i, U_j$  are represented by two planar regions in Fig. 4, namely,  $U_i$  in gray and  $U_j$  in light gray are two regions in the base space K, which have been colored for the sake of distinction. The intersection in this case is the shared  $\sigma^1$ . We assume that the functions  $\phi$  and  $\pi$  change with respect to the value of a parameter,  $\{\theta_i\}_i$ .

The parameter  $\{\theta_i\}_i$  can be thought of as time or spatial location. In this example, we consider  $\{\theta_i\}_i$  to be time. We will consider the changes in each of the components of the feature vector, namely temperature (Fig. 4.1) and area (Fig. 4.2) separately. Using the local trivialization condition for  $\theta_i$ , the fibre for the region  $U_i$ ,  $\phi(U_i) = [green, 0.25]$  and the fibre for region  $U_j$  is  $\phi(U_j) = [red, 0.75]$ . The temperature is represented by color, where temperature red > yellow > green. Thus, Theorem 4 states that the transition of the description from the region  $U_i$  to  $U_j$  across the common intersection is governed by transition functions that form a group G. Next, consider  $U_i, U_j$  for different values of the parameters, namely,  $\theta_i, \theta_k$ .

Let us first look at Fig. 4.1, in which the areas remain unchanged while the temperature of  $U_i$  decreases as it changes from red to yellow and then to green. In keeping with changing temperature, the transition functions that describe the changes across  $U_i \cap U_j$  also change. This leads to a change in the group G with the value of the temperature parameter. Thus, a change in G is an indicator of transitions in the description of the topological space with respect to the value of the parameters. Again, for example, consider Fig. 4.2 in which the area of the  $U_i$  reduces with time while the area of  $U_j$  remains the the same. This also results in a change in the transition function values and hence in the group G.

We can combine these observations in the study of persistence with a shape signature introduced in [4, §2.5], to develop shape signatures for topological spaces based on the description. Persistence in CW spaces focuses on the stability of topological signatures with respect to one or more parameters.

### REFERENCES

- 1. Y. Félix and J. Oprea, *Rational homotopy of gauge groups*, Proc. Amer. Math. Soc. **137** (2009), no. 4, 1519–1527, MR2465678.
- A. Hatcher, Algebraic topology, Cambridge University Press, Cambridge, UK, 2002, xii+544 pp. ISBN: 0-521-79160-X, MR1867354.
- 3. S.A. Naimpally and J.F. Peters, *Topology with applications. Topological spaces via near and far*, World Scientific, Singapore, 2013, xv + 277 pp, Amer. Math. Soc. MR3075111.
- 4. J.F. Peters, *Proximal planar shape signatures. Homology nerves and descriptive proximity*, Advances in Math: Sci. J. **6** (2017), no. 2, 71–85, *Cf*. arXiv: 1711.07338v6, 2017.
- 5. J.H.C. Whitehead, *Combinatorial homotopy. I.*, Bulletin of the American Mathematical Society **55** (1949), no. 3, 213–245, Part 1, MR0030759.

E-mail address: ahmadmz@myumanitoba.ca

 $^{lpha}$  Computational Intelligence Laboratory, University of Manitoba, WPG, MB, R3T 5V6, Canada

E-mail address: James.Peters30umanitoba.ca

 $^\beta\,$  Computational Intelligence Laboratory, University of Manitoba, WPG, MB, R3T 5V6, Canada and Department of Mathematics, Faculty of Arts and Sciences, Adiyaman University, 02040 Adiyaman, Turkey

6