An Improved Feedback Coding Scheme for the Wire-tap Channel

Bin Dai and Yuan Luo

Abstract

The model of wiretap channel (WTC) is important as it constitutes the essence of physical layer security (PLS). Wiretap channel with noiseless feedback (WTC-NF) is especially interesting as it shows what can be done when a private feedback is available. The already existing secret key based feedback coding scheme focuses on generating key from the feedback and using this key to protect part of the transmitted message. It has been shown that this secret key based feedback coding scheme is only optimal for the degraded WTC-NF, and finding an optimal feedback scheme for the general WTC-NF motivates us to exploit other uses of the feedback. In this paper, a new feedback coding scheme for the general WTC-NF is proposed, where the feedback is not only used to generate key, but also used to generate help information which helps the legitimate parties to improve the communication between them. We show that the proposed new feedback scheme performs better than the already existing one, and a binary example is given to further explain the results of this paper.

Index Terms

Feedback, secrecy capacity, wiretap channel, Wyner-Ziv coding.

I. INTRODUCTION

Introducing both reliability and security constraints into a physically degraded broadcast channel, the transmission over noisy communication channels was first studied by Wyner [1].

B. Dai is with the School of Information Science and Technology, Southwest JiaoTong University, Chengdu 610031, China, and with the State Key Laboratory of Integrated Services Networks, Xidian University, Xi'an, Shaanxi 710071, China, e-mail: daibin@home.swjtu.edu.cn.

Y. Luo is with the computer science and engineering department, Shanghai Jiao Tong University, Shanghai 200240, China, Email: luoyuan@cs.sjtu.edu.cn.

The model investigated in [1] is known as the physically degraded WTC, and its secrecy capacity equals

$$C_s^d = \max_{P(x)} [I(Y_1; X) - I(Y_2; X)],$$
(1.1)

where X, Y_1 and Y_2 are the random variables (RVs) representing the channel input, the legal receiver's received signal, and the wiretapper's received signal, respectively. Moreover, in [1], "physically degraded" indicates the existence of a Markov condition $X \to Y_1 \to Y_2$.

Wyner's physically degraded model [1] was further studied by Csiszár and Körner [2], where the WTC without the degradedness assumption $X \to Y_1 \to Y_2$ was investigated. In [2], the authors indicated that the secrecy capacity of this general WTC equaled

$$C_s = \max_{P(x|u), P(u)} [I(Y_1; U) - I(Y_2; U)]^+,$$
(1.2)

where the function $[x]^+ = \max\{x, 0\}$, U is the message random variable (RV), and $U \to X \to (Y_1, Y_2)$. Similar to the classical channel coding theorem proposed by Shannon, the channels studied in [1] and [2] are assumed to be discrete memoryless. For the WTC with Gaussian channel noise, the secrecy capacities of degraded and general cases are determined in [3] and [4], respectively.

Later, the WTC has been re-considered by assuming the legal receiver's received signal Y_1 is accessible to the transmitter, and this model is known as the wiretap channel with noiseless feedback (WTC-NF). In [5], Ahlswede and Cai pointed out that to enhance the secrecy capacity of the WTC, the best use of the legal receiver's feedback channel output is to generate random bits from it and use these bits as a key by the transmitter protecting part of the transmitted message. Using this feedback coding scheme, Ahlswede and Cai [5] provided a lower bound R_s on the secrecy capacity C_s^f of the general WTC-NF, and it is given by

$$R_s = \max_{P(x|u), P(u)} \min\{[I(Y_1; U) - I(Y_2; U)]^+ + H(Y_1|Y_2, U), I(Y_1; U)\},$$
(1.3)

where U is the message RV defined the same as that in (1.2). Comparing (1.3) with (1.2), it is obvious that the feedback coding scheme in [5] enlarges the secrecy capacity of the WTC. Here note that the secrecy capacity C_s^f of the general WTC-NF is still unknown. However, for the physically degraded case $(X \to Y_1 \to Y_2)$, Ahlswede and Cai [5] determined the secrecy capacity, and it equals

$$C_s^{df} = \max_{P(x)} \min\{I(Y_1; X) - I(Y_2; X) + H(Y_1|Y_2, X), I(Y_1; X)\}.$$
(1.4)

The comparison of (1.4) and (1.1) also indicates that the feedback strategy in [5] enlarges the secrecy capacity of the physically degraded WTC.

Based on the work of [5], Ardestanizadeh et al. [6] investigated the wiretap channel with rate limited feedback, where the legal receiver is free to use the noiseless feedback channel to send anything as he wishes (up to a rate R_f). For the degraded case ($X \to Y \to Z$), they showed that the best choice of the legal receiver is sending a key through the feedback channel, and if the legal receiver's channel output Y_1 is sent, the best use of it is to extract a key. Later, Cohen er al. [7] generalized Ardestanizadeh et al.'s work [6] by considering the WTC with noiseless feedback, and with causal channel state information (CSI) at both the transmitter and the legitimate receiver. Cohen er al. [7] showed that the transmitted message can be protected by two keys, where one is generated from the noiseless feedback, and the other is generated by the causal CSI. They further showed that these two keys help to enhance the achievable secrecy rate of the WTC with rate limited feedback investigated in [6]. Besides the work of [7], other related works in the WTC-NF with CSI are investigated in [8]-[9]. Here note that for the WTC-NF, the current literature ([5]-[9]) shows that the secrecy capacity is achieved only for the degraded case (Y_2 is a degraded version of Y_1), i.e., Ahlswede and Cai's secret key based feedback coding scheme [5] is only optimal for the degraded WTC-NF. Finding the optimal feedback coding scheme for the general WTC-NF needs us to exploit other uses of the feedback.

In this paper, we show that for the WTC-NF, the feedback can not only be used to generate key protecting the transmitted message, but also be used to generate help information which helps the legitimate parties to improve the communication between them. Using this feedback coding scheme, we obtain a new lower bound R_s^* on C_s^f , and it is given by

$$R_s^* = \max_{P(v|y_1,u), P(x|u), P(u)} \min\{[I(Y_1, V; U) - I(Y_2; U)]^+ + H(Y_1|Y_2, U), I(Y_1; U)\}, (1.5)$$

where U is the message RV defined the same as those in (1.2) and (1.3), and the auxiliary RV V denotes an estimation of U and Y_1 . Comparing (1.5) with (1.3), we can conclude that Ahlswede and Cai's lower bound R_s is no larger than our new lower bound R_s^* since

$$I(Y_1; U) \le I(Y_1, V; U).$$
 (1.6)

Moreover, it is easy to see that our new lower bound R_s^* generalizes Ahlswede and Cai's lower bound R_s by considering an additional random variable V. Letting V be a constant, R_s^* reduces to R_s .

Here note that the new feedback scheme achieving R_s^* combines the Wyner-Ziv coding scheme [10] used in the source coding with side information (SC-SI) problem with the Ahlswede and Cai's coding scheme [5] for the WTC-NF, and the motivation of this combined new scheme is explained below. First, we notice that the achievability proof of the Ahlswede and Cai's achievable secrecy rate R_s [5] for the WTC-NF indicates that R_s relies heavily on the number of the transmission codewords. Next, we apply the Wyner-Ziv coding scheme to the model of the discrete memoryless channel (DMC) with feedback, and propose a new feedback coding scheme for the DMC with feedback (formally introduced in Section II), which combines the Wyner-Ziv coding scheme [10] used in the SC-SI problem with the block Markov coding scheme for the feedback systems. We show that this new feedback coding scheme also achieves the capacity of the DMC with feedback, and find that though this new scheme can not increase the capacity of the DMC, the total number of the transmission codewords increases. Then it is natural to ask whether the Wyner-Ziv coding scheme helps to increase the total number of the transmission codewords in the Ahlswede and Cai's coding scheme [5] for the WTC-NF, and whether the Wyner-Ziv coding scheme helps to enhance the already existing achievable secrecy rate R_s for the WTC-NF. To answer these two questions motivates us to propose the new feedback scheme of this paper.

Now the rest of this paper is arranged as below. The necessary mathematical background, the Wyner-Ziv coding scheme and its application to the DMC with feedback are provided in Section II. The model formulation and the main result (a new achievable secrecy rate for the WTC-NF) are given in Section III. The proof of the main result is given in Section IV. A special case of the WTC-NF, which is called the non-degraded WTC-NF, is investigated in Section V. Numerical results on the binary non-degraded WTC-NF are shown in Section VI, and a summary of this work is given in Section VII.

II. PRELIMINARIES

A. Notations and Basic Lemmas

Notations: In the remainder of this paper, we use uppercase letters throughout to represent random variables (RVs), lowercase letters for scalars or observed values of RVs, and calligraphic letters for alphabets. A similar convention is applied to the random vectors and their sample values. For example, Y_1 denotes a RV, and y_1 is a specific value in \mathcal{Y}_1 . Similarly, Y_1^N denotes a random N-vector $(Y_{1,1}, ..., Y_{1,N})$, and $y_1^N = (y_{1,1}, ..., y_{1,N})$ is a specific vector value in \mathcal{Y}_1^N

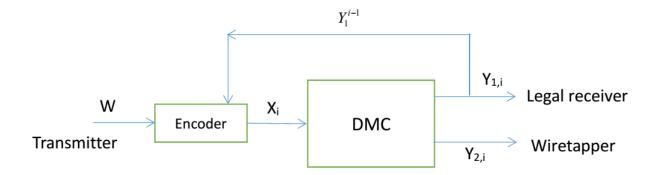


Fig. 1: The general WTC-NF

that is the N-th Cartesian power of \mathcal{Y}_1 . Moreover, we use P(x) as an abbreviation of the event probability $Pr\{X = x\}$, and notice that the log function takes base 2.

An independent identically distributed (i.i.d.) produced vector x^N with respect to (w.r.t.) the probability P(x) is ϵ -typical if for all $x \in \mathcal{X}$,

$$\left|\frac{\pi_{x^N}(x)}{N} - P(x)\right| \le \epsilon,$$

where $\pi_{x^N}(x)$ denotes the number of x showing up in x^N . The strong typical set $T^N_{\epsilon}(P(x))$ consists of all typical vectors x^N . The following lemmas with respect to $T^N_{\epsilon}(P(x))$ will be used in the remainder of this paper.

Lemma 1: (Covering Lemma [15]): Let U^N and $V^N(i)$ $(i \in \mathcal{I} \text{ and } |\mathcal{I}| \ge 2^{NR})$ be i.i.d. produced random sequences respectively related to the probabilities P(u) and P(v). The random vector U^N is independent of $V^N(i)$. Then there exists $\eta > 0$ such that

$$\lim_{N \to \infty} P(\forall i \in \mathcal{I}, \ (U^N, V^N(i)) \notin T^N_\eta(P(u, v))) = 0$$

 $\text{if }R>I(U;V)+\varphi(\eta)\text{, where }\varphi(\eta)\rightarrow 0 \text{ as }\eta\rightarrow 0.$

Lemma 2: (Packing Lemma [15]): Let U^N and $V^N(i)$ $(i \in \mathcal{I} \text{ and } |\mathcal{I}| \leq 2^{NR})$ be i.i.d. produced random sequences respectively with respect to the probabilities P(u) and P(v). The random vector $V^N(i)$ is independent of U^N . Then there exists $\eta > 0$ such that

$$\lim_{N \to \infty} P(\exists i \in \mathcal{I} \ s.t. \ (U^N, V^N(i)) \in T^N_\eta(P(u, v))) = 0$$

if $R < I(U; V) - \varphi(\eta)$, where $\varphi(\eta) \to 0$ as $\eta \to 0$.

Lemma 3: (Balanced coloring lemma [5, p. 260]): For any $\epsilon, \delta > 0$ and sufficiently large N, let U^N , Y_1^N and Y_2^N be i.i.d. produced random sequences respectively with respect to the

probabilities P(u), $P(y_1)$ and $P(y_2)$. Given y_2^N and u^N , let $T_{P(y_1|y_2,u)}^N(y_2^N, u^N)$ be the conditional strong typical set composed of all y_1^N satisfying the fact that (y_1^N, y_2^N, u^N) are jointly typical. In addition, for $\gamma < |T_{P(y_1|y_2,u)}^N(y_2^N, u^N)|$, let ϕ be a γ -coloring

$$\phi: T^N_{\epsilon}(P(y_1)) \to \{1, 2, .., \gamma\},\$$

and $\phi^{-1}(k)$ $(k \in \{1, 2, ..., \gamma\})$ be a set composed of all y_1^N such that $\phi(y_1^N) = k$ and $y_1^N \in T^N_{P(y_1|y_2,u)}(y_2^N, u^N)$. Then we have

$$|\phi^{-1}(k)| \le \frac{|T_{P(y_1|y_2,u)}^N(y_2^N, u^N)|(1+\delta)}{\gamma},\tag{2.1}$$

where $k \in \{1, 2, .., \gamma\}$.

Applying Lemma 3, we can conclude that there are at least

$$\frac{|T_{P(y_1|y_2,u)}^N(y_2^N, u^N)|}{\frac{|T_{P(y_1|y_2,u)}^N(y_2^N, u^N)|(1+\delta)}{\gamma}} = \frac{\gamma}{1+\delta}$$
(2.2)

colors and at most γ colors mapped by the conditional strong typical set $T_{P(y_1|y_2,u)}^N(y_2^N, u^N)$. Letting $\gamma = |T_{P(y_1|y_2,u)}^N(y_2^N, u^N)|$ and using the properties of the conditional strong typical set [15], we have

$$\gamma = |T_{P(y_1|y_2,u)}^N(y_2^N, u^N)| \ge (1 - \epsilon_1) 2^{N(1 - \epsilon_2)H(Y_1|U, Y_2)},$$
(2.3)

where ϵ_1 and ϵ_2 tend to zero while $N \to \infty$.

B. Wyner-Ziv Coding Scheme for the Lossless SC-SI

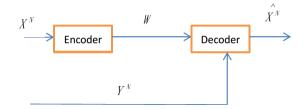


Fig. 2: The lossless source coding with side information

In this subsection, we review the Wyner-Ziv coding scheme. For the lossless SC-SI shown in Figure 2, the source X^N is correlated with a side information Y^N , and they are i.i.d. generated according to the probability P(x, y). Using an encoding function $\phi : \mathcal{X}^N \to \{1, 2, ..., 2^{NR}\}$, the transmitter compresses X^N into an index W taking values in $\{1, 2, ..., 2^{NR}\}$, and this

index W together with the side information Y^N are available at the receiver. The receiver generates a reconstruction sequence $\hat{U}^N = \varphi(W, Y^N)$ by applying a reconstruction function $\varphi : \{1, 2, ..., 2^{NR}\} \times \mathcal{Y}^N \to \mathcal{U}^N$ to the index W and the side information Y^N . The goal of the communication is that the reconstruction sequence \hat{U}^N is jointly typical with the source X^N according to the probability $P(u|x) \times P(x)$.

A rate R is said to be achievable if for any $\epsilon > 0$, there exists a sequence of encoding and reconstruction functions (ϕ, φ) such that

$$Pr\{(X^N, \hat{U}^N) \notin T^N_{\epsilon}(P(x, u))\} \to 0$$
(2.4)

as $N \to \infty$. The following Wyner-Ziv Theorem given in [10] characterizes the minimum achievable rate R of this lossless SC-SI problem.

Theorem 1: (Wyner-Ziv Theorem): For the SC-SI, the achievable rate R satisfies

$$R \ge \min_{P(u|x)} (I(X;U) - I(Y;U)) = \min_{P(u|x)} I(X;U|Y),$$
(2.5)

where $U \to X \to Y$ and the alphabet of U is bounded by $|\mathcal{U}| \le |\mathcal{X}| + 1$.

Achievable coding scheme for Theorem 1:

- Code-book generation: Generate 2^{N(R+R*)} i.i.d. sequences u^N according to the probability P(u), and index them as u^N(l), where 1 ≤ l ≤ 2^{N(R+R*)}. Partition all of the sequences u^N into 2^{NR} bins, and each bin contains 2^{NR*} sequences.
- Encoding: Given a source x^N , the encoder finds an index l^* such that $(x^N, u^N(l^*))$ are jointly typical. If there is no such index, declare an encoding error. If there is more than one such index, randomly choose one. Based on the covering lemma (see Lemma 1), the encoding error approaches to zero when

$$R + R^* \ge I(X; U). \tag{2.6}$$

Once the sequence $u^N(l^*)$ is chosen, the encoder sends the bin index $w \in \{1, 2, ..., 2^{NR}\}$ that $u^N(l^*)$ belongs to.

• **Decoding**: Upon receiving the bin index w, the decoder finds the unique index \hat{l}^* belonging to bin w such that $(y^N, u^N(\hat{l}^*))$ are jointly typical. If there is no or more than one such index, declare an decoding error. Based on the packing lemma (see Lemma 2), the decoding error approaches to zero when

$$R^* \le I(Y; U). \tag{2.7}$$

• Combining (2.6) with (2.7), and minimizing the bound $R \ge I(X;U) - I(Y;U)$, Theorem 1 is proved.

C. Application of Wyner-Ziv Coding Scheme to the Discrete Memoryless Channel with Feedback

It is well known that the feedback does not increase the capacity of a DMC, and hence the classical channel coding method is enough to achieve the capacity of the DMC with feedback. In this subsection, we apply the Wyner-Ziv coding scheme introduced in the last subsection to the DMC with noiseless feedback, and propose a new feedback scheme for the DMC. We show that this new feedback scheme also achieves the capacity of the DMC with feedback, and compare this new scheme with the classical channel coding method.

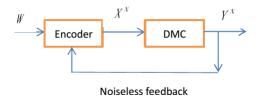


Fig. 3: The DMC with noiseless feedback

New coding scheme for the channel with feedback:

For the feedback channels, the block Markov coding scheme has been shown to be a useful tool to improve the receiver's decoding performance. Now we propose a new coding scheme for the DMC with feedback combining the Wyner-Ziv coding scheme with the block Markov coding scheme for the feedback systems.

In the block Markov coding scheme, the messages are transmitted through n blocks, and the codeword length in each block is N. Define the overall message w transmitted through n blocks as $w = (w_1, ..., w_n)$, where w_i $(1 \le i \le n)$ is the message for the *i*-th block, and $w_i \in \{1, 2, ..., 2^{NR}\}$. Similar to the construction of u^N in Wyner-Ziv coding scheme, in block i $(1 \le i \le n)$, let w_i^* and w_i^{**} be two indexes respectively taking values in $\{1, 2, ..., 2^{NR^*}\}$ and $\{1, 2, ..., 2^{NR^{**}}\}$. In addition, for convenience, denote the random vectors X^N , Y^N and V^N of block i by \bar{X}_i , \bar{Y}_i and \bar{V}_i , respectively. The vector value is written in lower case letter.

Code-book generation: In block *i*, generate 2^{N(R+R*)} i.i.d. sequences x
_i according to the probability P(x), and index them as x
_i(w_i, w^{*}_i), where 1 ≤ w_i ≤ 2^{NR} and 1 ≤ w^{*}_i ≤ 2^{NR*}. Generate 2^{N(R*+R**)} i.i.d. sequences v
_i according to the probability P(v|x, y), and index

them as $\bar{v}_i(w_i^*, w_i^{**})$, where $1 \le w_i^{**} \le 2^{NR^{**}}$. Here note that $\bar{v}_i(w_i^*, w_i^{**})$ is similar to the codeword u^N described in the above Wyner-Ziv coding scheme, and w_i^* is somewhat like the bin index w of u^N .

• Encoding: In block 1, the transmitter chooses $\bar{x}_1(w_1, 1)$ to transmit. In block i ($2 \le i \le n$), after receiving the feedback \bar{y}_{i-1} , the transmitter tries to choose a \bar{v}_{i-1} such that $(\bar{v}_{i-1}, \bar{x}_{i-1}, \bar{y}_{i-1})$ are jointly typical. If there is no such \bar{v}_{i-1} , declare an encoding error. If there is more than one such \bar{v}_{i-1} , randomly choose one. Based on the covering lemma (see Lemma 1), the encoding error approaches to zero when

$$R^* + R^{**} \ge I(V; X, Y). \tag{2.8}$$

Once the transmitter selects such a $\bar{v}_{i-1}(w_{i-1}^*, w_{i-1}^{**})$, he chooses $\bar{x}_i(w_i, w_{i-1}^*)$ for transmission. In block n, after receiving the feedback \bar{y}_{n-1} , the transmitter tries to choose a \bar{v}_{n-1} such that $(\bar{v}_{n-1}(w_{n-1}^*, w_{n-1}^{**}), \bar{x}_{n-1}, \bar{y}_{n-1})$ are jointly typical. When successfully decoding such $\bar{v}_{n-1}(w_{n-1}^*, w_{n-1}^{**})$, the transmitter picks out $\bar{x}_n(1, w_{n-1}^*)$ for transmission. The following Figure 4 illustrates this encoding procedure.

• **Decoding**: The decoding procedure starts from the last block. At block n, the receiver chooses a \bar{x}_n which is jointly typical with \bar{y}_n . For the case that more than one or no such \bar{x}_n exists, proclaim an decoding error. Based on the packing lemma (see Lemma 2), this decoding error approaches to zero when

$$R^* \le I(Y;X). \tag{2.9}$$

After decoding \bar{x}_n , the receiver picks out w_{n-1}^* from it. Then he attempts to select only one \bar{v}_{n-1} such that given w_{n-1}^* , \bar{v}_{n-1} is jointly typical with \bar{y}_{n-1} (this is similar to that in the Wyner-Ziv coding scheme [10], where \bar{y}_{n-1} serves as the side information). For the case that more than one or no such \bar{v}_{n-1} exists, proclaim an decoding error. On the basis of Lemma 2, this decoding error approaches to zero when

$$R^{**} \le I(Y;V).$$
 (2.10)

After obtaining such unique \bar{v}_{n-1} , the receiver tries to pick only one \bar{x}_{n-1} which is jointly typical with $(\bar{y}_{n-1}, \bar{v}_{n-1})$. According to Lemma 2, this decoding error approaches to zero when

$$R + R^* \le I(Y, V; X).$$
 (2.11)

After decoding \bar{x}_{n-1} , the receiver picks out w_{n-1} and w_{n-2}^* from it. Analogously, the receiver decodes the messages $w_{n-2}, w_{n-3}, ..., w_1$, and the decoding procedure is completed. The following Figure 5 illustrates the decoding procedure.

• Now, substituting (2.10) into (2.8), we have

$$R^* \ge I(V; X|Y). \tag{2.12}$$

Then substituting (2.12) into (2.11), we get

$$R \le I(Y, V; X) - I(V; X|Y)$$

= $H(X) - H(X|Y, V) - H(X|Y) + H(X|Y, V) = I(X;Y).$ (2.13)

From (2.13), it is easy to see that our new feedback scheme also achieves the capacity of the DMC with feedback.

Comparison of this new scheme with the classical channel coding method:

From the above description of our new scheme, it is easy to see that the total number of the codeword x^N is $2^{N(R+R^*)}$, which is upper bounded by $2^{NI(X;V,Y)}$. Since feedback does not increase the capacity of a DMC, Shannon's channel coding method [15] is enough to achieve the capacity of the DMC with feedback. In the classical channel coding method, there exists a one-to-one mapping between the transmitted message w and the codeword x^N , hence the total number of X^N is 2^{NR} , and it is upper bounded by $2^{NI(X;Y)}$. Since $I(X;V,Y) \ge I(X;Y)$, our new scheme generates more codewords x^N than the classical channel coding method does. In Section IV, we will show that the number of x^N has great influence on the achievable secrecy rate of the WTC-NF. Due to the reason that our new scheme generates more x^N than the classical channel coding method does, we guess that combining this new feedback scheme for the DMC with Ahlswede and Cai's secret key based feedback coding scheme [5] may achieve a larger secrecy rate for the WTC-NF.

III. MODEL FORMULATION AND THE MAIN RESULT

The discrete memoryless WTC-NF consists of one input x^N , two outputs y_1^N , y_2^N , and satisfies

$$P(y_1^N, y_2^N | x^N) = \prod_{i=1}^N P(y_{1,i}, y_{2,i} | x_i),$$
(3.1)

where $x_i \in \mathcal{X}$, $y_{1,i} \in \mathcal{Y}_1$ and $y_{2,i} \in \mathcal{Y}_2$.

Block 1	Encode: $\overline{x}_1(w_1, 1)$
Block 2	Decode: $\bar{v}_1(w_1^*, w_1^{**})$; Re-encode: $\bar{x}_2(w_2, w_1^*)$
Block n-1	Decode: $\bar{v}_{n-2}(w_{n-2}^*, w_{n-2}^{**})$; Re-encode: $\bar{x}_{n-1}(w_{n-1}, w_{n-2}^*)$
Block n	Decode: $\bar{v}_{n-1}(w_{n-1}^*, w_{n-1}^{**})$; Re-encode: $\bar{x}_n(1, w_{n-1}^*)$

Fig. 4: Encoding procedure of our new scheme for the DMC with feedback

Block n	Decode: $\bar{x}_n(1, w_{n-1}^*)$; Extract: w_{n-1}^* ; Decode: $\bar{v}_{n-1}(w_{n-1}^*, w_{n-1}^{**})$
Block n-1	Decode: $\bar{x}_{n-1}(w_{n-1}, w_{n-2}^*)$; Extract: w_{n-2}^* ; Decode: $\bar{v}_{n-2}(w_{n-2}^*, w_{n-2}^{**})$
Block 2	Decode: $\bar{x}_2(w_2, w_1^*)$; Extract: w_1^* ; Decode: $\bar{v}_1(w_1^*, w_1^{**})$
Block 1	Decode: $\overline{x}_1(w_1, 1)$

Fig. 5: Decoding procedure of our new scheme for the DMC with feedback

Let W be the transmission message, its value belongs to the alphabet $\mathcal{W} = \{1, 2, ..., M\}$, and $Pr\{W = i\} = \frac{1}{M}$ for $i \in \mathcal{W}$. Owing to feedback, the transmitter generates the time-t channel input X_t as a function of the message W and the previously obtained channel outputs $Y_{1,1},...,Y_{1,t-1}$, i.e.,

$$X_t = f_t(W, Y_1^{t-1}) (3.2)$$

for some stochastic encoding function f_t $(1 \le t \le N)$.

After N channel uses, the legal receiver decodes W. Namely, the legal receiver generates the guess

$$\hat{W} = \psi(Y_1^N),$$

where ψ is the legal receiver's decoding function. The average probability of the legal receiver's decoding error of the WTC-NF is denoted as

$$P_e = \frac{1}{M} \sum_{w \in \mathcal{W}} \Pr\{\psi(y_1^N) \neq w | w \text{ sent}\}.$$
(3.3)

The equivocation rate of the WTC-NF is defined by

$$\Delta = \frac{1}{N} H(W|Y_2^N). \tag{3.4}$$

For the WTC-NF, we define an achievable secrecy rate R as follows. Given a positive number R, if for arbitrarily small ϵ , there exists a pair of channel encoder and decoder with parameters M, N and P_e satisfying

$$\frac{\log M}{N} \ge R - \epsilon, \tag{3.5}$$

$$\Delta \ge R - \epsilon, \tag{3.6}$$

$$P_e \le \epsilon, \tag{3.7}$$

R is called an achievable secrecy rate. The secrecy capacity C_s^f is the supremum of achievable secrecy rates for the WTC-NF, and a new lower bound on C_s^f is shown in Theorem 2.

Theorem 2: $C_s^f \ge R_s^*$, where

$$R_s^* = \max_{P(v|u,y_1), P(x|u), P(u)} \min\{[I(Y_1, V; U) - I(Y_2; U)]^+ + H(Y_1|Y_2, U), I(Y_1; U)\}, (3.8)$$

the joint distribution is denoted by

$$P(u, v, x, y_1, y_2) = P(v|u, y_1)P(y_1, y_2|x)P(u, x),$$
(3.9)

and the alphabets of U and V are upper bounded by $|\mathcal{U}| \leq |\mathcal{X}| + 1$ and $|\mathcal{V}| \leq |\mathcal{X}| + 2$, respectively.

Proof: The bounds on the alphabets of U and V are due to the well known support lemma [15, pp. 631-633], and we omit the proof here. The coding scheme in the proof of Theorem 2 combines the new coding scheme for the DMC with feedback shown in Section II with the already existing scheme [5] for the WTC-NF, and it can be briefly illustrated as follows. First, in each block, we split the transmitted message into two sub-messages: one is encoded exactly the same as that in Wyner's wiretap channel [1], and the other is encrypted by a key generated from the feedback. Then, viewing the two processed sub-messages as a new message W, the coding scheme in the proof of Theorem 2 is along the lines of the encoding and decoding procedures described in the new coding scheme for the DMC with feedback (see Section II). Here note that as we have shown in Section II, the total rate R does not exceed the main channel capacity, i.e., $R \leq I(Y_1; U)$. On the other hand, in each block, since the first sub-message is encoded along the lines of the coding scheme for Wyner's wiretap channel [1], following the equivocation analysis of [1] and noticing that the total number of the codewords

can be bounded by (2.11) (replacing X by U, and Y by Y_1), the rate of the first sub-message is upper bounded by $[I(Y_1, V; U) - I(Y_2; U)]^+$. For the second sub-message, its rate equals to the rate of the key, and according to the secret key based feedback coding scheme [5], the rate of the key is upper bounded by $H(Y_1|Y_2, U)$. Hence the total rate R can be upper bounded by $R \leq [I(Y_1, V; U) - I(Y_2; U)]^+ + H(Y_1|Y_2, U)$. Combining $R \leq I(Y_1; U)$ with $R \leq [I(Y_1, V; U) - I(Y_2; U)]^+ + H(Y_1|Y_2, U)$, and maximizing these two bounds, R_s^* is obtained. The detail of the proof is in Section IV.

Remark 1:

Several notes are given below.

 In [5], Ahlswede and Cai also provide an upper bound C^{f-out} on C^f_s, and it is characterized by

$$C_s^{f-out} = \max_{P(x,u)} \min\{H(Y_1|Y_2), I(Y_1;U)\},$$
(3.10)

where the joint distribution is denoted by

$$P(u, x, y_1, y_2) = P(y_1, y_2 | x) P(u, x).$$
(3.11)

- For the degraded case $X \to Y_1 \to Y_2$, the upper bound C_s^{f-out} reduces to

$$C_s^{f-out} = \max_{P(x)} \min\{H(Y_1|Y_2), I(Y_1; X)\},$$
(3.12)

which is consistent with Ahlswede and Cai's secret key based lower bound R_s (see (1.4)), and this is because

$$I(Y_1; X) - I(Y_2; X) + H(Y_1|Y_2, X) = H(X|Y_2) - H(X|Y_1) + H(Y_1|Y_2, X)$$

$$\stackrel{(1)}{=} H(X|Y_2) - H(X|Y_1, Y_2) + H(Y_1|Y_2, X)$$

$$= I(X; Y_1|Y_2) + H(Y_1|Y_2, X) = H(Y_1|Y_2), \qquad (3.13)$$

where (1) follows from $X \to Y_1 \to Y_2$. Since R_s meets the upper bound, Ahlswede and Cai's secret key based feedback coding scheme is optimal for this degraded WTC-NF, and hence there is no need to further use V (an estimation of U and Y_1) to enhance the lower bound R_s , i.e., for this degraded case, our new lower bound R_s^* reduces to the secret key based lower bound R_s .

IV. PROOF OF THEOREM 2

Ahlswede and Cai's secret key based feedback coding scheme [5] has been combined with the new coding scheme for the DMC with feedback provided in Section II to show the achievability of Theorem 2. Now the remainder of this section is organized as follows. The coding strategy is introduced in Subsection IV-A, and the equivocation analysis is given in Subsection IV-B.

A. Coding Strategy

Definitions and notations:

- Similar to the new coding scheme for the DMC with feedback (see Section II), assume that the transmission is through n blocks, and the codeword length in each block is N.
- The overall message W consists of n components (W = (W₁, ..., W_n)), and each component W_j (j ∈ {1, 2, ..., n}) is the message transmitted in block j. The value of W_j belongs to the set {1, ..., 2^{NR}}. Then further split W_j into two parts W_j = (W_{1,j}, W_{2,j}), and the values of W_{1,j} and W_{2,j} respectively belong to the sets {1, ..., 2^{NR}} and {1, ..., 2^{NR2}}. Here notice that R₁ + R₂ = R.
- Analogously, the randomly produced W', which is used to confuse the wiretapper ¹, also consists of n components (W' = (W'_1, ..., W'_n)), and the component W'_j (j ∈ {1, 2, ..., n}) is transmitted in block j. Here note that W'_j is uniformly drawn from the set {1, ..., 2^{NR'}}, i.e., Pr{W'_j = i} = 2^{-NR'}, where i ∈ {1, ..., 2^{NR'}}.
- The help information W^* , which is used to ameliorate the legal receiver's decoding performance, consists of n components ($W^* = (W_1^*, ..., W_n^*)$), and the value of W_j^* ($j \in \{1, 2, ..., n\}$) belongs to the set $\{1, ..., 2^{NR^*}\}$.
- In block i $(1 \le i \le n)$, the random vectors X^N , Y_1^N , Y_2^N , U^N and V^N are denoted by \bar{X}_i , $\bar{Y}_{1,i}$, $\bar{Y}_{2,i}$, \bar{U}_i and \bar{V}_i , respectively. In addition, let $X^n = (\bar{X}_1, ..., \bar{X}_n)$ be a collection of the random vectors X^N for all blocks. Analogously, we have $Y_1^n = (\bar{Y}_{1,1}, ..., \bar{Y}_{1,n})$, $Y_2^n = (\bar{Y}_{2,1}, ..., \bar{Y}_{2,n})$, $U^n = (\bar{U}_1, ..., \bar{U}_n)$ and $V^n = (\bar{V}_1, ..., \bar{V}_n)$. The vector value is written in lower case letter.

Code-book generation:

¹The idea of using random messages to confuse the wiretapper is exactly the same as the random binning technique used in Wyner's wiretap channel [1], where this randomly produced message is analogous to the randomly chosen bin index used in the random binning scheme.

- In block $i \ (1 \le i \le n)$, randomly produce $2^{N(R_1+R_2+R'+R^*)}$ i.i.d. codewords \bar{u}_i on the basis of P(u), and label them as $\bar{u}_i(w_{1,i}, w_{2,i}, w'_i, w^*_{i-1})$ ², where $w_{1,i} \in \{1, 2, ..., 2^{NR_1}\}$, $w_{2,i} \in \{1, 2, ..., 2^{NR_2}\}$, $w'_i \in \{1, 2, ..., 2^{NR'}\}$ and $w^*_{i-1} \in \{1, 2, ..., 2^{NR^*}\}$.
- For each possible value of u
 i(w{1,i}, w_{2,i}, w'_i, w^{*}_{i-1}) and y
 _{1,i}, randomly produce 2^{NR̄} i.i.d. codewords v
 _i on the basis of P(v|u, y₁). Then label these v
 _i as v
 _i(w^{*}_i, w^{**}_i), where w^{*}_i ∈ {1, 2, ..., 2^{N(R̃-R^{*})}}.
- For a given \bar{u}_i , the transmitted sequence \bar{x}_i is i.i.d. produced on the basis of the probability P(x|u).

Encoding strategy:

- For block 1, the transmitter chooses $\bar{u}_1(w_{1,1}, w_{2,1} = 1, w'_1, w^*_0 = 1)$ for transmission.
- For block i (i ∈ {2,3,...,n − 1}), before choosing ū_i, produce a mapping g_i : ÿ_{1,i-1} → {1,2,...,2^{NR₂}} (here note that this mapping is generated exactly the same as that in [5]). Based on this mapping, generate a RV K_i = g_i(Ÿ_{1,i-1}) taking values in {1,2,...,2^{NR₂}}, and Pr{K_i = j} = 2^{-NR₂} for j ∈ {1,2,...,2^{NR₂}}. The RV K_i is used as a secret key and it is not known to the wiretapper, and K_i is independent of the real transmitted messages W_{1,i} and W_{2,i} for block i. Notice that k_i = g_i(ÿ_{1,i-1}) ∈ {1,2,...,2^{NR₂}} is a real value of K_i. The mapping g_i is known to all parties. Once the transmitter receives ÿ_{1,i-1}, he tries to choose a v̄_{i-1} such that (v̄_{i-1}, ū_{i-1}, ÿ_{1,i-1}) are jointly typical. For the case that more than one v̄_{i-1} exist, pick one at random; if no such v̄_{i-1} exists, proclaim an encoding error. On the basis of Lemma 1, the encoding error approaches to zero when

$$\tilde{R} \ge I(U, Y_1; V). \tag{4.1}$$

Once the transmitter selects such a $\bar{v}_{i-1}(w_{i-1}^*, w_{i-1}^{**})$, he picks out $\bar{u}_i(w_{1,i}, w_{2,i} \oplus k_i, w_i', w_{i-1}^*)$ for transmission.

At block n, after receiving the feedback \$\overline{y}_{1,n-1}\$, the transmitter tries to select a \$\overline{v}_{n-1}(w^*_{n-1},w^{**}_{n-1})\$ such that \$(\overline{v}_{n-1}(w^*_{n-1},w^{**}_{n-1}), \overline{u}_{n-1}, \overline{y}_{1,n-1}\$)\$ are jointly typical. When successfully decoding such \$\overline{v}_{n-1}(w^*_{n-1},w^{**}_{n-1})\$, the transmitter picks out \$\overline{u}_n(1,1,1,w^*_{n-1})\$ for transmission.

Decoding strategy:

The decoding procedure starts from the last block, i.e., block n. At block n, the legal receiver chooses a \bar{u}_n which is jointly typical with $\bar{y}_{1,n}$. For the case that more than one or no such

²Here we can also say \bar{u}_i is a function of $w_{1,i}, w_{2,i}, w_i^{'}$ and w_{i-1}^{*}

 \bar{u}_n exists, proclaim a decoding error. On the basis of Lemma 2, this kind of decoding error approaches to zero when

$$R^* \le I(Y_1; U). \tag{4.2}$$

After decoding \bar{u}_n , the legal receiver picks out w_{n-1}^* from it. Then he attempts to select only one \bar{v}_{n-1} such that given w_{n-1}^* , \bar{v}_{n-1} is jointly typical with $\bar{y}_{1,n-1}$. For the case that more than one or no such \bar{v}_{n-1} exists, proclaim a decoding error. On the basis of Lemma 2, this kind of decoding error approaches to zero when

$$\tilde{R} - R^* \le I(Y_1; V). \tag{4.3}$$

After obtaining such unique \bar{v}_{n-1} , the legal receiver attempts to pick only one \bar{u}_{n-1} which is jointly typical with $(\bar{y}_{1,n-1}, \bar{v}_{n-1})$. According to Lemma 2, this kind of decoding error approaches to zero when

$$R_1 + R_2 + R' + R^* \le I(Y_1, V; U). \tag{4.4}$$

After decoding \bar{u}_{n-1} , the legal receiver picks out $w_{1,n-1}$, $w_{2,n-1} \oplus k_{n-1}$, w_{n-2}^* from it. Notice that the legal receiver has full knowledge of $k_{n-1} = g_{n-1}(\bar{y}_{1,n-2})$, and hence he gets the message $w_{n-1} = (w_{1,n-1}, w_{2,n-1})$. Analogously, the legal receiver decodes the messages $w_{n-2}, w_{n-3}, ..., w_1$, and the decoding procedure is completed. For convenience, the encoding and decoding strategies are illustrated by the following Figure 6 and Figure 7, respectively.

Block 1	Encode: $\overline{u_1}(w_{11}, w_{21} = 1, w_1, 1)$
Block 2	Decode: $\bar{v}_1(w_1^*, w_1^{**})$; Re-encode: $\bar{u}_2(w_{12}, w_{22} \oplus k_2, w_2, w_1^*)$
Block n-1	Decode: $v_{n-2}(w_{n-2}^*, w_{n-2}^{**})$; Re-encode: $u_{n-1}(w_{1,n-1}, w_{2,n-1} \oplus k_{n-1}, w_{n-1}, w_{n-2})$
Block n	Decode: $\overline{v}_{n-1}(w_{n-1}^*, w_{n-1}^{**})$; Re-encode: $\overline{u}_n(1, 1, 1, w_{n-1}^*)$

Fig. 6: The encoding strategy for all blocks

B. Equivocation Analysis

The overall equivocation Δ , which is denoted by $\Delta = \frac{1}{nN}H(W|Y_2^n)$, equals

$$\Delta \stackrel{(a)}{=} \frac{1}{nN} (H(\tilde{W}_1 | Y_2^n) + H(\tilde{W}_2 | Y_2^n, \tilde{W}_1)), \tag{4.5}$$

Block n	Decode: $\bar{u}_n(1,1,1,w_{n-1}^*)$; Extract: w_{n-1}^* ; Decode: $\bar{v}_{n-1}(w_{n-1}^*,w_{n-1}^{**})$
	Decode: $\bar{u}_{n-1}(w_{1,n-1}, w_{2,n-1} \oplus k_{n-1}, w_{n-1}, w_{n-2}^{*});$
Block n-1	Extract: w_{n-2}^{*} ; Decode: $v_{n-2}(w_{n-2}^{*}, w_{n-2}^{**})$
Block 2	Decode: $\bar{u}_2(w_{12}, w_{22} \oplus k_2, w_2, w_1^*)$; Extract: w_1^* ; Decode: $\bar{v}_1(w_1^*, w_1^{**})$
Block 1	Decode: $\overline{u}_1(w_{11}, w_{21} = 1, w_1, 1)$

Fig. 7: The decoding strategy for all blocks

where (a) is due to the definitions $\tilde{W}_1 = (W_{1,1}, ..., W_{1,n})$ and $\tilde{W}_2 = (W_{2,1}, ..., W_{2,n})$. The first term $H(\tilde{W}_1|Y_2^n)$ of (4.5) follows that

$$\begin{aligned} H(\tilde{W}_{1}|Y_{2}^{n}) &= H(\tilde{W}_{1},Y_{2}^{n}) - H(Y_{2}^{n}) \\ &= H(\tilde{W}_{1},Y_{2}^{n},U^{n}) - H(U^{n}|\tilde{W}_{1},Y_{2}^{n}) - H(Y_{2}^{n}) \\ \stackrel{(b)}{=} H(U^{n}) - H(U^{n}|\tilde{W}_{1},Y_{2}^{n}) - I(U^{n};Y_{2}^{n}) \\ \stackrel{(c)}{=} (n-1)NR_{1} + (n-2)NR_{2} + (n-1)NR' + (n-1)NR^{*} - nNI(U;Y_{2}) - H(U^{n}|\tilde{W}_{1},Y_{2}^{n}) \\ \stackrel{(d)}{\geq} (n-1)NR_{1} + (n-2)NR_{2} + (n-1)NR' + (n-1)NR^{*} - nNI(U;Y_{2}) - nN\epsilon_{3}, \end{aligned}$$
(4.6)

where (b) is implied by $H(\tilde{W}_1|U^n) = 0$, (c) is due to the construction of U^n and the channel is memoryless, and (d) is due to that given \tilde{w}_1 and y_2^n , the wiretapper attempts to select only one u^n that is jointly typical with his own received signals y_2^n , and implied by Lemma 2, we can conclude that the wiretapper's decoding error approaches to zero if

$$R_2 + R' + R^* \le I(Y_2; U), \tag{4.7}$$

then applying Fano's lemma, $\frac{1}{nN}H(U^n|\tilde{W}_1,Y_2^n) \leq \epsilon_3$ is obtained, where $\epsilon_3 \to 0$ while $n, N \to \infty$.

Moreover, the second term $H(\tilde{W}_2|Y_2^n, \tilde{W}_1)$ of (4.5) follows that

$$H(\tilde{W}_2|Y_2^n, \tilde{W}_1) \ge \sum_{i=2}^{n-1} H(W_{2,i}|Y_2^n, \tilde{W}_1, W_{2,1} = 1, ..., W_{2,i-1}, W_{2,i} \oplus K_i)$$

$$\stackrel{(e)}{=} \sum_{i=2}^{n-1} H(W_{2,i} | \bar{Y}_{2,i-1}, W_{2,i} \oplus K_i)$$

$$\geq \sum_{i=2}^{n-1} H(W_{2,i} | \bar{Y}_{2,i-1}, \bar{U}_{i-1}, W_{2,i} \oplus K_i)$$

$$= \sum_{i=2}^{n-1} H(K_i | \bar{Y}_{2,i-1}, \bar{U}_{i-1}, W_{2,i} \oplus K_i)$$

$$\stackrel{(f)}{=} \sum_{i=2}^{n-1} H(K_i | \bar{Y}_{2,i-1}, \bar{U}_{i-1})$$

$$\stackrel{(g)}{\geq} (n-2) (\log \frac{1-\epsilon_1}{1+\delta} + N(1-\epsilon_2)H(Y_1 | U, Y_2)),$$

$$(4.8)$$

where (e) is due to the Markov chain $W_{2,i} \rightarrow (\bar{Y}_{2,i-1}, W_{2,i} \oplus K_i) \rightarrow (\tilde{W}_1, W_{2,1}, ..., W_{2,i-1}, \bar{Y}_{2,1}, ..., \bar{Y}_{2,i-2}, \bar{Y}_{2,i}, ..., \bar{Y}_{2,n})$, (f) is implied by $K_i \rightarrow (\bar{Y}_{2,i-1}, \bar{U}_{i-1}) \rightarrow W_{2,i} \oplus K_i$, and (g) is implied by Lemma 3 that given $\bar{y}_{2,i-1}$ and \bar{u}_{i-1} , there are at least $\frac{\gamma}{1+\delta}$ colors (see (2.2)), which indicates that

$$H(K_i | \bar{Y}_{2,i-1}, \bar{U}_{i-1}) \ge \log \frac{\gamma}{1+\delta},$$
(4.9)

then substituting (2.3) into (4.9), we get

$$H(K_i|\bar{Y}_{2,i-1},\bar{U}_{i-1}) \ge \log \frac{1-\epsilon_1}{1+\delta} + N(1-\epsilon_2)H(Y_1|U,Y_2),$$
(4.10)

where ϵ_1 , ϵ_2 and δ approach to 0 as N goes to infinity.

Substituting (4.6) and (4.8) into (4.5), we have

$$\Delta \ge \frac{n-1}{n} (R_1 + R' + R^*) + \frac{n-2}{n} R_2 - I(Y_2; U) - \epsilon_3 + \frac{n-2}{nN} \log \frac{1-\epsilon_1}{1+\delta} + \frac{n-2}{n} (1-\epsilon_2) H(Y_1|Y_2, U).$$
(4.11)

The bound (4.11) indicates that if

$$R' + R^* \ge I(Y_2; U) - H(Y_1 | Y_2, U), \tag{4.12}$$

 $\Delta \ge R_1 + R_2 - \epsilon$ can be proved by selecting sufficiently large n and N.

Now combining (4.1) with (4.3), we get

$$R^* \ge I(U, Y_1; V) - I(Y_1; V) = I(V; U|Y_1).$$
(4.13)

Then implied by (4.13) and (4.4), we can conclude that

$$R_1 + R_2 + R' \le I(Y_1, V; U) - I(V; U|Y_1) = I(U; Y_1).$$
(4.14)

Next, implied by (4.12) and (4.4), we have

$$R_1 + R_2 \le I(Y_1, V; U) - I(Y_2; U) + H(Y_1 | Y_2, U).$$
(4.15)

Finally applying Fourier-Motzkin elimination to remove R_1 , R_2 ($R = R_1 + R_2$), R' and R^* from (4.13), (4.14), (4.15), (4.2), (4.4), (4.7) and (4.12), Theorem 2 is proved.

Remarks: From the above proof, we see that the number of U^n (see (4.6)) affects the secrecy rate. Then it is easy to explain why our new feedback scheme gains an advantage over Ahlswede and Cai's secret key based scheme [5], and this is because our new scheme generates more U^n (see (4.4), the number of U^n is about $2^{nNI(Y_1,V;U)}$) than Ahlswede and Cai's scheme does (the number of U^n in Ahlswede and Cai's scheme is about $2^{nNI(Y_1;U)}$).

V. THE NON-DEGRADED WTC-NF

The non-degraded WTC is the original basis for what now forms the compound WTC, which has been extensively investigated in [11]-[14]. In order to study whether our new feedback scheme helps to increase the secrecy capacity of the non-degraded WTC, and whether our new scheme takes advantage over the previous feedback scheme [5], in this section, we study the non-degraded WTC-NF, see Figure 8.

From Figure 8, we know that for the non-degraded WTC-NF, given the channel input X, the channel output Y_1 for the legal receiver is independent of the channel output Y_2 for the wiretapper, i.e., the Markov condition $Y_1 \to X \to Y_2$ holds for the non-degraded WTC-NF. Hence we see that the non-degraded WTC-NF is a special case of the WTC-NF described in Figure 1. For the non-degraded WTC-NF, its secrecy capacity is denoted as C_s^{f*} , and lower and upper bounds on C_s^{f*} are given as below.

Theorem 3: $C_s^{f*} \ge R_s^{**}$, where

$$R_s^{**} = \max_{P(v|x,y_1)P(x)} \min\{[I(X;Y_1,V) - I(X;Y_2)]^+ + H(Y_1|X), I(X;Y_1)\},$$
(5.1)

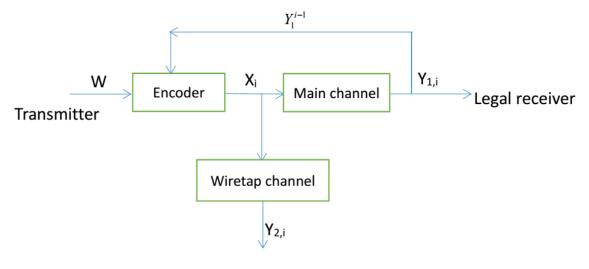
the joint distribution is denoted by

$$P(v, x, y_1, y_2) = P(v|x, y_1)P(y_1|x)P(y_2|x)P(x),$$
(5.2)

and V is bounded in cardinality by $|\mathcal{V}| \leq |\mathcal{X}| + 2$.

Proof: Replacing U by X, and along the lines of the proof of Theorem 2, the rate

$$\max_{P(v|x,y_1)P(x)} \min\{[I(X;Y_1,V) - I(X;Y_2)]^+ + H(Y_1|X,Y_2), I(X;Y_1)\}$$



Wiretapper

Fig. 8: The non-degraded WTC-NF

is shown to be achievable. Then applying the Markov condition $Y_1 \to X \to Y_2$ to eliminate Y_2 in $H(Y_1|X, Y_2)$, the secrecy rate R_s^{**} is obtained.

Theorem 4: $C_s^{f*} \leq C_s^{f*-out}$, where

$$C_s^{f*-out} = \max_{P(x)} \min\{H(Y_1|Y_2), I(X;Y_1)\},$$
(5.3)

and the joint distribution is denoted by

$$P(x, y_1, y_2) = P(y_1|x)P(y_2|x)P(x).$$
(5.4)

Proof: See Appendix A.

Finally, replacing U by X, along the proof of (1.3) (see [5]), and using the Markov condition $Y_1 \rightarrow X \rightarrow Y_2$ to eliminate Y_2 in $H(Y_1|X, Y_2)$, an achievable secrecy rate R_s^{non} of the nondegraded WTC-NF, which is constructed by Ahlswede and Cai's feedback coding scheme [5], is given by

$$R_s^{non} = \max_{P(x)} \min\{[I(X;Y_1) - I(X;Y_2)]^+ + H(Y_1|X), I(X;Y_1)\}.$$
(5.5)

The comparison of R_s^{non} and our new achievable secrecy rate R_s^{**} will be given in the next section.

VI. BINARY EXAMPLE

We consider a binary example. In this example, the channel consists of binary input and outputs satisfying

$$Y_1 = X \oplus Z_1, \quad Y_2 = X \oplus Z_2, \tag{6.1}$$

where \oplus is the modulo addition over $\{0, 1\}$, the noise Z_1 is $Bern(p_1)$ ($p_1 < 0.5$), and the noise Z_2 is $Bern(p_2)$ ($p_2 < 0.5$). The noises Z_1 and Z_2 are independent of X, and they are mutually independent. From (6.1) and the properties of Z_1 and Z_2 , we can conclude that the Markov condition $Y_1 \to X \to Y_2$ holds for this binary example, and hence this binary model is a kind of the non-degraded WTC.

First, from [15, Example 22.1], the secrecy capacity C_s^b of the binary non-degraded WTC is characterized by

$$C_s^b = [h(p_2) - h(p_1)]^+, (6.2)$$

where $h(u) = -u \log(u) - (1-u) \log(1-u)$ and $[u]^+ = \max\{0, u\}$.

Second, define $P(x=0) = \alpha$ and $P(x=1) = 1 - \alpha$ ($0 \le \alpha \le 1$), then from (6.1) we have

$$P(Y_1 = 0) = \alpha \star p_1, \ P(Y_1 = 1) = \alpha \star (1 - p_1), \tag{6.3}$$

$$P(Y_2 = 0) = \alpha \star p_2, \ P(Y_2 = 1) = \alpha \star (1 - p_2), \tag{6.4}$$

where $u \star v = u(1-v) + (1-u)v$. Now substituting (6.3), (6.4) and (6.1) into (5.5), an achievable rate C_{sf}^{b-in} of the binary non-degraded WTC-NF, which is constructed according to [5], is given by

$$C_{sf}^{b-in} = \max_{P(x)} \min\{[I(X;Y_1) - I(X;Y_2)]^+ + H(Y_1|X), I(X;Y_1)\}$$

= $\max_{\alpha} \min\{[h(\alpha \star p_1) - h(p_1) - h(\alpha \star p_2) + h(p_2)]^+ + h(p_1), h(\alpha \star p_1) - h(p_1)\}$
$$\stackrel{(1)}{=} \min\{[h(p_2) - h(p_1)]^+ + h(p_1), 1 - h(p_1)\},$$
 (6.5)

where (1) is achieved when $\alpha = \frac{1}{2}$.

Third, to calculate our new achievable rate $C_{sf}^{b-in-new}$ for the binary non-degraded WTC-NF, define $P(x = 0) = \alpha$ and $P(x = 1) = 1 - \alpha$ ($0 \le \alpha \le 1$), and further define $P(v = 0|x = 0, y_1 = 0) = \gamma_1$, $P(v = 1|x = 0, y_1 = 0) = 1 - \gamma_1$, $P(v = 0|x = 0, y_1 = 1) = \gamma_2$, $P(v = 1|x = 0, y_1 = 1) = 1 - \gamma_2$, $P(v = 0|x = 1, y_1 = 0) = \gamma_3$, $P(v = 1|x = 1, y_1 = 0) = 1 - \gamma_3$,

 $P(v = 0|x = 1, y_1 = 1) = \gamma_4$, $P(v = 1|x = 1, y_1 = 1) = 1 - \gamma_4$. Then substituting (6.1) into Theorem 3, our new rate $C_{sf}^{b-in-new}$ is calculated by

$$C_{sf}^{b-in-new} = \max_{\alpha,\gamma_1,\gamma_2,\gamma_3,\gamma_4} \min\{[A - h(\alpha \star p_2) + h(p_2)]^+ + h(p_1), h(\alpha \star p_1) - h(p_1)\}$$
(6.6)

where

$$\begin{split} A &= \gamma_1 \alpha (1-p_1) \log \frac{\gamma_1 (1-p_1)}{\gamma_1 \alpha (1-p_1) + \gamma_3 p_1 (1-\alpha)} \\ &+ (1-\gamma_1) \alpha (1-p_1) \log \frac{(1-\gamma_1) (1-p_1)}{(1-\gamma_1) \alpha (1-p_1) + (1-\gamma_3) p_1 (1-\alpha)} \\ &+ \gamma_2 p_1 \alpha \log \frac{\gamma_2 p_1}{\gamma_2 p_1 \alpha + \gamma_4 (1-p_1) (1-\alpha)} \\ &+ (1-\gamma_2) p_1 \alpha \log \frac{(1-\gamma_2) p_1}{(1-\gamma_2) p_1 \alpha + (1-\gamma_4) (1-p_1) (1-\alpha)} \\ &+ \gamma_3 p_1 (1-\alpha) \log \frac{\gamma_3 p_1}{\gamma_3 p_1 (1-\alpha) + \gamma_1 (1-p_1) \alpha} \\ &+ (1-\gamma_3) p_1 (1-\alpha) \log \frac{(1-\gamma_3) p_1}{(1-\gamma_3) p_1 (1-\alpha) + (1-\gamma_1) (1-p_1) \alpha} \\ &+ \gamma_4 (1-p_1) (1-\alpha) \log \frac{\gamma_4 (1-p_1)}{\gamma_4 (1-p_1) (1-\alpha) + \gamma_2 p_1 \alpha} \\ &+ (1-\gamma_4) (1-p_1) (1-\alpha) \log \frac{(1-\gamma_4) (1-p_1)}{(1-\gamma_4) (1-p_1) (1-\alpha) + (1-\gamma_2) p_1 \alpha} \end{split}$$

Finally, to show the gap between the lower and upper bounds, we calculate the upper bound C_{sf}^{b-out} on the secrecy capacity of the binary non-degraded WTC-NF. Let $P(x = 0) = \alpha$ and $P(x = 1) = 1 - \alpha \ (0 \le \alpha \le 1)$, then from (6.1), we have

$$P(Y_1 = 0, Y_2 = 0) = \alpha (1 - p_1)(1 - p_2) + (1 - \alpha)pq,$$

$$P(Y_1 = 0, Y_2 = 1) = \alpha (1 - p_1)p_2 + (1 - \alpha)p_1(1 - p_2),$$

$$P(Y_1 = 1, Y_2 = 0) = \alpha p_1(1 - p_2) + (1 - \alpha)(1 - p_1)p_2,$$

$$P(Y_1 = 1, Y_2 = 1) = \alpha pq + (1 - \alpha)(1 - p_1)(1 - p_2).$$

(6.7)

Substituting (6.7), (6.3), (6.4) and (6.1) into Theorem 4, the upper bound C_{sf}^{b-out} for this binary case is given by

$$C_{sf}^{b-out} = \max_{\alpha} \min\{B, h(\alpha \star p_1) - h(p_1)\},$$
(6.8)

where

$$B = (\alpha(1-p_1)(1-p_2) + (1-\alpha)pq) \log \frac{\alpha(1-p_2) + (1-\alpha)p_2}{\alpha(1-p_1)(1-p_2) + (1-\alpha)pq} + (\alpha(1-p_1)p_2 + (1-\alpha)p_1(1-p_2)) \log \frac{\alpha p_2 + (1-\alpha)(1-p_2)}{\alpha(1-p_1)p_2 + (1-\alpha)p_1(1-p_2)} + (\alpha p_1(1-p_2) + (1-\alpha)(1-p_1)p_2) \log \frac{\alpha(1-p_2) + (1-\alpha)p_2}{\alpha p_1(1-p_2) + (1-\alpha)(1-p_1)p_2} + (\alpha pq + (1-\alpha)(1-p_1)(1-p_2)) \log \frac{\alpha p_2 + (1-\alpha)(1-p_2)}{\alpha pq + (1-\alpha)(1-p_1)(1-p_2)},$$

and $\alpha \star p_1 = \alpha (1 - p_1) + (1 - \alpha) p_1$.

Numerical results for our new achievable rate $C_{sf}^{b-in-new}$, Ahlswede and Cai's rate C_{sf}^{b-in} , the upper bound C_{sf}^{b-out} on the secrecy capacity of the binary non-degraded WTC-NF, and the secrecy capacity C_s^b of the binary non-degraded WTC are given in the following Figs. 9-12. From these figures, we see that our new scheme dominates the previous scheme [5] when p_2 is sufficiently small, and the achievable rates of both schemes equal to the legal receiver's channel capacity $1-h(p_1)$ when p_2 is increasing, while this is impossible for the WTC without feedback. Furthermore, as we see in these figures, the gap between our new achievable rate and Ahlswede and Cai's rate [5] is decreasing while p_1 is increasing, which indicates that our new scheme gains more advantage over the previous scheme [5] when the channel noise of the legitimate parties is small. Moreover, these figures show that the gap between the upper and lower bounds is decreasing while p_1 is increasing. In Figure 11, it is shown that for $p_1 = 0.1$, our new scheme achieves the secrecy capacity of the binary non-degraded WTC-NF ($C_{sf}^{b-in-new} = C_{sf}^{b-out}$ for all p_2), and it performs better than the previous scheme [5]. In Figure 12, it is shown that when p_1 goes up to 0.2, both our new scheme and the previous scheme [5] achieve the secrecy capacity of the binary non-degraded WTC-NF ($C_{sf}^{b-in-new} = C_{sf}^{b-in} = C_{sf}^{b-out}$ for all p_2), which equals to the main channel capacity $1 - h(p_1)$.

VII. CONCLUSION

A new feedback strategy of the WTC-NF is proposed, and it is shown to be better than the already existing feedback strategy for the WTC-NF. The result of this paper is further illustrated by a binary symmetric case, and it is shown that the advantage of this new feedback strategy is highlighted when the channel noises are small.

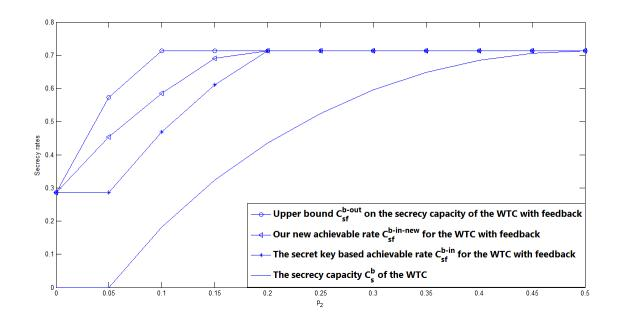


Fig. 9: Comparison of the bounds in (6.2), (6.5), (6.6) and (6.8) for $p_1 = 0.05$ and several values of p_2

ACKNOWLEDGMENT

The authors are very grateful to Prof. Yingbin Liang and the anonymous reviewers for the helpful comments on improving this paper.

APPENDIX A

PROOF OF THEOREM 4

First, define

$$X \triangleq X_J, \ Y_1 \triangleq Y_{1,J}, \ Y_2 \triangleq Y_{2,J},\tag{A1}$$

where J is a time sharing RV uniformly distributed in $\{1, 2, ..., N\}$ and it is independent of the random vectors X^N , Y_1^N and Y_2^N .

Then, notice that

$$R - \epsilon \stackrel{(1)}{\leq} \frac{1}{N} H(W)$$

= $\frac{1}{N} (I(W; Y_1^N) + H(W|Y_1^N))$
 $\stackrel{(2)}{\leq} \frac{1}{N} (I(W; Y_1^N) + \delta(P_e))$

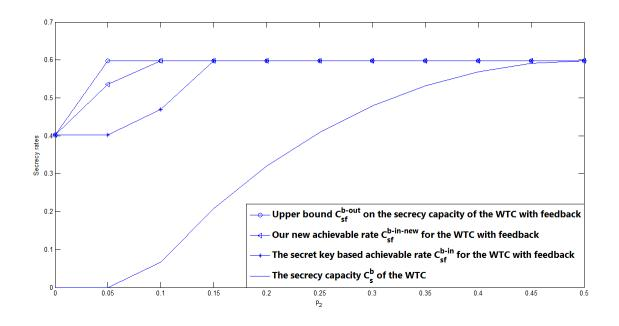


Fig. 10: Comparison of the bounds in (6.2), (6.5), (6.6) and (6.8) for $p_1 = 0.08$ and several values of p_2

$$= \frac{1}{N} \sum_{i=1}^{N} (H(Y_{1,i}|Y_{1}^{i-1}) - H(Y_{1,i}|W,Y_{1}^{i-1})) + \frac{\delta(P_{e})}{N}$$

$$\leq \frac{1}{N} \sum_{i=1}^{N} (H(Y_{1,i}) - H(Y_{1,i}|W,Y_{1}^{i-1},X_{i})) + \frac{\delta(P_{e})}{N}$$

$$\stackrel{(3)}{=} \frac{1}{N} \sum_{i=1}^{N} (H(Y_{1,i}) - H(Y_{1,i}|X_{i})) + \frac{\delta(P_{e})}{N}$$

$$\stackrel{(4)}{=} \frac{1}{N} \sum_{i=1}^{N} (H(Y_{1,i}|J = i) - H(Y_{1,i}|X_{i},J = i)) + \frac{\delta(P_{e})}{N}$$

$$\stackrel{(5)}{=} H(Y_{1,J}|J) - H(Y_{1,J}|X_{J},J) + \frac{\delta(P_{e})}{N}$$

$$\stackrel{(6)}{\leq} H(Y_{1,J}) - H(Y_{1,J}|X_{J}) + \frac{\delta(\epsilon)}{N}$$

$$\stackrel{(7)}{=} I(X;Y_{1}) + \frac{\delta(\epsilon)}{N},$$
(A2)

where (1) is due to (3.5), (2) is implied by Fano's lemma, (3) is due to the main channel is discrete memoryless, i.e., the Markov condition $(W, Y_1^{i-1}) \to X_i \to Y_{1,i}$ holds, (4) is due to J is independent of the random vectors X^N , Y_1^N and Y_2^N , (5) is due to $Pr\{J=i\} = \frac{1}{N}$ for

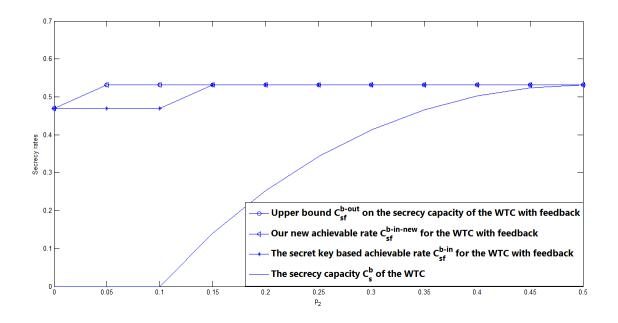


Fig. 11: Comparison of the bounds in (6.2), (6.5), (6.6) and (6.8) for $p_1 = 0.1$ and several values of p_2

 $1 \leq i \leq N$, (6) is implied by the Markov chain $J \to X_J \to Y_{1,J}$, $P_e \leq \epsilon$ and $\delta(P_e)$ is a monotonic increasing function of P_e , and (7) is implied by (A1). Letting $\epsilon \to 0$ (here note that $\delta(\epsilon) \to 0$ as $\epsilon \to 0$), we get $R \leq I(X; Y_1)$.

Moreover, also notice that

$$\begin{split} &R - \epsilon \stackrel{(a)}{\leq} \frac{1}{N} H(W|Y_2^N) \\ &= \frac{1}{N} (H(W|Y_2^N) + H(W|Y_2^N, Y_1^N) - H(W|Y_2^N, Y_1^N)) \\ \stackrel{(b)}{\leq} \frac{1}{N} (H(W|Y_2^N) + \delta(P_e) - H(W|Y_2^N, Y_1^N)) \\ &= \frac{1}{N} (I(W;Y_1^N|Y_2^N) + \delta(P_e)) \\ &\leq \frac{1}{N} \sum_{i=1}^N H(Y_{1,i}|Y_{2,i}) + \frac{\delta(P_e)}{N} \\ \stackrel{(c)}{=} \frac{1}{N} \sum_{i=1}^N H(Y_{1,i}|Y_{2,i}, J = i) + \frac{\delta(P_e)}{N} \\ \stackrel{(d)}{=} H(Y_{1,J}|Y_{2,J}, J) + \frac{\delta(P_e)}{N} \end{split}$$

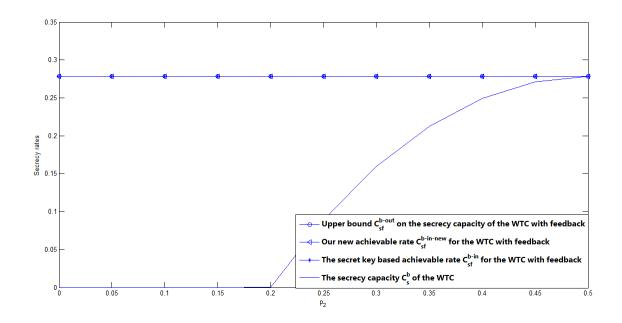


Fig. 12: Comparison of the bounds in (6.2), (6.5), (6.6) and (6.8) for $p_1 = 0.2$ and several values of p_2

$$\stackrel{(e)}{\leq} H(Y_{1,J}|Y_{2,J}) + \frac{\delta(\epsilon)}{N}$$

$$\stackrel{(f)}{=} H(Y_1|Y_2) + \frac{\delta(\epsilon)}{N},$$
(A3)

where (a) is implied by (3.6), (b) is implied by Fano's lemma, (c) is implied by J is independent of the random vectors X^N , Y_1^N and Y_2^N , (d) is implied by $Pr\{J=i\} = \frac{1}{N}$ for $1 \le i \le N$, (e) is implied by $P_e \le \epsilon$ and $\delta(P_e)$ is a monotonic increasing function of P_e , and (f) is implied by (A1). Letting $\epsilon \to 0$, we get $R \le H(Y_1|Y_2)$.

Combining (A2) and (A3), we have $R \leq \min\{I(X; Y_1), H(Y_1|Y_2)\}$. Here note that both the characters $I(X; Y_1)$ and $H(Y_1|Y_2)$ are functions of P(x), then choosing a P(x) to maximize $\min\{I(X; Y_1), H(Y_1|Y_2)\}$, we get $R \leq \max\min\{I(X; Y_1), H(Y_1|Y_2)\}$. The proof of Theorem 4 is completed.

REFERENCES

- [1] A. D. Wyner, "The wire-tap channel," The Bell System Technical Journal, vol. 54, no. 8, pp. 1355-1387, 1975.
- [2] I. Csiszár and J. Körner, "Broadcast channels with confidential messages," *IEEE Trans. Inf. Theory*, vol. IT-24, no. 3, pp. 339-348, May 1978.

- [3] S. K. Leung-Yan-Cheong, M. E. Hellman, "The Gaussian wire-tap channel," *IEEE Trans. Inf. Theory*, vol. IT-24, no. 4, pp. 451-456, July 1978.
- [4] Y. Liang, H. V. Poor and S. Shamai, "Secure communication over fading channels," *IEEE Trans. Inf. Theory*, vol. IT-54, pp. 2470-2492, 2008.
- [5] R. Ahlswede and N. Cai, "Transmission, Identification and Common Randomness Capacities for Wire-Tap Channels with Secure Feedback from the Decoder," book chapter in *General Theory of Information Transfer and Combinatorics*, LNCS 4123, pp. 258-275, Berlin: Springer-Verlag, 2006.
- [6] E. Ardestanizadeh, M. Franceschetti, T.Javidi and Y.Kim, "Wiretap channel with secure rate-limited feedback," *IEEE Trans. Inf. Theory*, vol. IT-55, no. 12, pp. 5353-5361, December 2009.
- [7] A. Cohen, A. Cohen, "Wiretap channel with causal state information and secure rate-limited feedback," IEEE Trans. Communications, vol. 64, no. 3, pp. 1192-1203, 2016.
- [8] B. Dai, Z. Ma and X. Fang, "Feedback enhances the security of state-dependent degraded broadcast channels with confidential messages," *IEEE Trans. Inf. Forensics and Security*, Vol. 10, No. 7, pp. 1529-1542, 2015.
- [9] B. Dai, Z. Ma and Y. Luo, "Finite state Markov wiretap channel with delayed feedback," IEEE Trans. Inf. Forensics and Security, Vol. 12, No. 3, pp. 746-760, 2017.
- [10] A. Wyner and J. Ziv, "The rate-distortion function for source coding with side information at the decoder," *IEEE Trans. Inf. Theory*, vol. IT-22, no. 1, pp. 1-10, 1976.
- [11] Y. Liang, G. Kramer, H. V. Poor, S. Shamai, "Compound wiretap channels," EURASIP Journal on Wireless Communications and Networking, vol. 2009, Article ID 142374, 2009.
- [12] A. Khisti, "Interference alignment for the multiantenna compound wiretap channel," *IEEE Trans. Inf. Theory*, vol. IT-57, no. 5, pp. 2976-2993, 2011.
- [13] I. Bjelakovic, H. Boche, J. Sommerfeld, "Secrecy results for compound wiretap channels," Problems of Information Transmission, vol. 49, no. 1, pp. 73-98, 2013.
- [14] E. Ekrem, S. Ulukus, "Degraded compound multi-receiver wiretap channels," *IEEE Trans. Inf. Theory*, vol. IT-58, no. 9, pp. 5681-5698, 2012.
- [15] A. El Gamal and Y. Kim, Network information theory. Cambridge University Press, 2011.