NON-PERTURBATIVE STUDY OF SPECTRAL FUNCTION AND ITS APPLICATION IN QUARK GLUON PLASMA

By

ARITRA BANDYOPADHYAY PHYS05201204004

Saha Institute of Nuclear Physics, Kolkata

A thesis submitted to the

Board of Studies in Physical Sciences

In partial fulfillment of requirements For the Degree of

DOCTOR OF PHILOSOPHY

of

HOMI BHABHA NATIONAL INSTITUTE



July, 2017

Homi Bhabha National Institute

Recommendations of the Viva Voce Committee

As members of the Viva Voce Committee, we certify that we have read the dissertation prepared by **Aritra Bandyopadhyay** entitled **"Non-perturbative study of spectral function and its application in Quark Gluon Plasma"** and recommend that it maybe accepted as fulfilling the thesis requirement for the award of Degree of Doctor of Philosophy.

	Date:
Chairman - Professor Asit K De	
	Date:
Guide / Convener - Professor Munshi G Mustafa	
	Date:
Member 1 - Professor Pradip K Roy	
	Date:
Member 2 - Professor Debades Bandyopadhyay	
	Date:
Member 3 - Professor Sourav Sarkar	
	Date:
Examiner - Professor Hiranmaya Mishra	

Final approval and acceptance of this thesis is contingent upon the candidate's submission of the final copies of the thesis to HBNI.

I/We hereby certify that I/we have read this thesis prepared under my/our direction and recommend that it may be accepted as fulfilling the thesis requirement.

Date:

Guide:_____

Place:

STATEMENT BY AUTHOR

This dissertation has been submitted in partial fulfillment of requirements for an advanced degree at Homi Bhabha National Institute (HBNI) and is deposited in the Library to be made available to borrowers under rules of the HBNI.

Brief quotations from this dissertation are allowable without special permission, provided that accurate acknowledgement of source is made. Requests for permission for extended quotation from or reproduction of this manuscript in whole or in part may be granted by the Competent Authority of HBNI when in his or her judgment the proposed use of the material is in the interests of scholarship. In all other instances, however, permission must be obtained from the author.

Aritra Bandyopadhyay

DECLARATION

I, hereby declare that the investigation presented in the thesis has been carried out by me. The work is original and has not been submitted earlier as a whole or in part for a degree / diploma at this or any other Institution / University.

Aritra Bandyopadhyay

LIST OF PUBLICATIONS ARISING FROM THE THESIS

Journal:

- "Three-loop HTLpt thermodynamics at finite temperature and chemical potential" Najmul Haque, Aritra Bandyopadhyay, Jens O. Andersen, Munshi G. Mustafa, Michael Strickland and Nan Su JHEP 1405 (2014) 027, [arXiv:1402.6907 [hep-ph]].
- "Dilepton rate and quark number susceptibility with the Gribov action" Aritra Bandyopadhyay, Najmul Haque, Munshi G. Mustafa and Michael Strickland Phys. Rev. D 93 (2016) 065004, [arXiv:1508.06249 [hep-ph]].
- "Electromagnetic spectral properties and Debye screening of a strongly magnetized hot medium" Aritra Bandyopadhyay, Chowdhury Aminul Islam and Munshi G. Mustafa Phys. Rev. D 94 (2016) 114034, [arXiv:1602.06769 [hep-ph]].

- 4. "Power corrections to the electromagnetic spectral function and the dilepton rate in QCD plasma within operator product expansion in D=4"
 Aritra Bandyopadhyay and Munshi G. Mustafa
 JHEP 1611 (2016) 183, [arXiv:1609.06969 [hep-ph]].
- "Effect of magnetic field on dilepton production in a hot plasma" Aritra Bandyopadhyay and S. Mallik Phys. Rev. D 95 (2017) 074019, [arXiv:1704.01364 [hep-ph]].
- 6. "The pressure of a weakly magnetized deconfined QCD matter within one-loop Hard-Thermal-Loop perturbation theory" Aritra Bandyopadhyay, Najmul Haque and Munshi G. Mustafa Communicated [arXiv:1702.02875 [hep-ph]].

Chapters in Books and Lecture Notes: None

Conferences:

- "Three loop HTL perturbation theory at finite temperature and chemical potential" Michael Strickland, Jens O. Andersen, Aritra Bandyopadhyay, Najmul Haque, Munshi G. Mustafa, Nan Su XXIV Quark Matter, 2014 Nucl.Phys. A931 (2014) 841-845 [arXiv:1407.3671 [hep-ph]].
- 2. "Three-Loop HTLpt Thermodynamics at Finite Temperature and Chemical Potential"

Aritra Bandyopadhyay, N. Haque, M. G. Mustafa, M. Strickland, N. Su

XXI DAE-BRNS HEP Symposium, IIT Guwahati, December 2014

Springer Proc. Phys. 174 (2016) 17-21, [arXiv:1508.04291 [hep-ph]].

Others:

- "Rho meson decay in presence of magnetic field " Aritra Bandyopadhyay and S. Mallik Communicated, [arXiv:1610.07887 [hep-ph]].
- "General structure of fermion two-point function and its spectral representation in a hot magnetised medium " Aritra Das, Aritra Bandyopadhyay, Pradip K Roy and Munshi G Mustafa Communicated, [arXiv:1709.08365 [hep-ph]].

Aritra Bandyopadhyay

DEDICATION

To my parents

without whom none of my achievements were possible

ACKNOWLEDGEMENTS

My journey in physics started ten years ago with a panicky heart and an inquisitive mind, when I joined St. Xavier's College, Kolkata as a Physics Hons student. Today after ten years, here I am, writing my thesis acknowledgement. Within or beyond these ten years many people have been involved directly or indirectly to make this thesis a reality. I am deeply indebted to all of them for their support, be it continuous or transitory. I feel I should talk about some of them, who are close to my heart.

First and foremost I would like to convey my earnest gratitude to my supervisor Munshi Golam Mustafa for his continuous support throughout my PhD tenure. I can proudly say that if there exists an ideal scholar-guide relationship, my relationship with my guide would perfectly fit into that. He would never overdo anything except caring for his students. I consider myself really lucky to have a cool and caring supervisor like him who never intervened into my freedom and helped me whenever I reached out to him. Besides my supervisor I am also grateful to my Doctoral committee members Pradip Kumar Roy, Debades Bandyopadhyay, Sourav Sarkar and Asit Kumar De for their constant push regarding giving my thesis a good shape.

After Munshi da, the first name that comes to my mind is of Najmul Haque, my academic senior who has been not a bit less than a guide to me throughout these five years. Whenever I faced the slightest of problems while doing any kind of calculation, Najmulda would grace me with his superhuman calculation skills and resolve the problem in no time. Taking this opportunity I would also like to thank all my other collaborators, specially Michael Strickland and Samir Mallik for their valuable discussions and suggestions.

Being a part of Munshi da's vibrant group has immensely helped me to develop my

research mentality during these five years. I already talked about Najmulda. Apart from him, I feel blessed to have seniors like Raktim Abir, Sarbani Majumder and Chowdhury Aminul Islam. I have learned a great deal about life from them, specially from Aminul da, who has gradually become a friend from a perfectionist senior over the course of our PhD lives. We have played football, watched movies, visited so many places during national conferences and most importantly shared our opinion about different academic and nonacademic issues. Our group also consists of humble juniors like Aritra Das and Bithika Karmakar, both exciting prospects of near future.

I feel privileged to be a part of the Theory division of Saha Institute of Nuclear Physics. Direct or indirect contributions from all the faculties, staffs and students of this division are gratefully acknowledged. Senior faculties like Palash Baran Pal, Asit Kumar De and Avaroth Harindranath were always available for any kind of healthy discussion, be it academic or nonacademic. Divisional staffs Dola di, Pradyut da and Sangita di stood by my side whenever needed. I will definitely miss the spirited atmosphere of the Theory division's scholar room, first 363 and then 3319 which has been an inseparable part of my PhD life. I will also miss the lunch time's, tea time's and any other time's tittle-tattle in the institute canteen which provided me the all too necessary breaks from monotonous academic work. Mentioning this I would also like to thank the cooks of the institute canteen who have served me good food for the past five years. Among my seniors in the institute I am very much thankful to have Manindra da, Prasanta da, Goutam da, Arijit da, Avijit da, Sourav da, Dipankar da, Souvik da, Atanu da, Suvankar da, Avirup da, Anirban da, Mainak da, Ravindra da, Arindam da, Manas da, Somdeb da and Lab da because of all the lively discussions we had during our overlapping years. Similarly I am also lucky to have some amazing juniors like Rome, Sukannya, Shramana, Sudeshna, Rohit, Biswajit, Mugdha, Abhishek, Maireyee, Arghya, Bankim, Avik, Augnivo, Samrat, Aranya, Supriyo,

Dipak, Anisa and Kajari.

During my five years of PhD I stayed in the institute housing MSA-II where I have so many memorable experiences to cherish about. I want to thank the institute for providing me the accommodation and other necessary commodities which made my life easier in many ways. I am also grateful to our hostel cooks Shyamal da, Haran da and Biswajit for aptly satisfying my appetite. Contributions from helpful seniors like Niladri da, Rajani da and Sudip da are also appreciated.

Friends have always occupied a large part of my life starting from the school days. Arup has been one friend who is singlehandedly carrying our friendship for the past 10 years starting from our graduation days. So, after the completion of my masters degree when I came to SINP, it is quite an anticipative fact that I became friends with my classmates within a very short period of time. Achyut has been a very dear friend of mine since then. Together we organized or tried to organize many tours during these five years which has always been great fun. Tapas, the most flamboyant person I know is one such friend with whom I can share the deepest of my secrets without having second thoughts in my mind. He has this ability to create a relaxed ambiance around him that has always pleased me. Naosad has been an indivisible part of my PhD life. Somehow I became really attached with his quiet and carefree presence. We have spent so many silent moments together within the institute during which I found the required mental peace. Anshu and Kumar have also been very close to my heart with their amiable presence. I will miss all the trips we have organized, all the get togethers we have arranged. I will miss Gouranga's jokes, Pankaj's humor, Suvankar and Ashim's coordination, Kuntal Mondal's leadership, Satyajit and Kamalendu's simplicity, Sabuj's intellectuality, Debajyoti's immaturity, Sayanee's panic, Sukanta's informality, Sanjib's experiment, Arpan's sincerity and Mily's Sudip. I apologize to all of my other friends whose name has not been taken here. You will always be in my heart.

Coming back to our hostel lives, I feel charmed enough to be a part of an elite group of friends. We would just talk through all those sleepless birthday nights together. This group consists of Amrita, Binita, Barnamala, Kuntal, Tirthankar, Chiranjib and Sanjukta. Tirthankar or Tirtha being my old friend from B.Sc, we were like comrades from the very first day of our PhD. Sometimes our wavelength matched so accurately, it left me almost speechless! One of us would seldom say no in case of a movie proposal from the other and hence we have watched uncountable movies together. Along with Tirtha, Chiranjib or Chiru, me and Sanjukta, we four formed another exclusive subgroup within the hostel. We would share all our happiness and sorrows with each other. Every time something noteworthy happened in any of our lives, we would sit together and announce it. Like Tirtha, Chiru is also in many ways similar to me. Apart from being close friends we were also joint secretaries of our Research Fellows' Association for one and a half years. It is not very common when you have friends like Chiru or Tirtha who would spontaneously agree for a costly trip to Goa, according to my wish. Last but not the least I would like to thank Sanjukta, my best friend or more than a friend, who would care for me like I am a part of her own family. We have had our differences in many occasions, but that did strengthen our friendship day by day, year by year. Her straightforwardness and inherent simplicity have taught me many subtle things and gradually made me a better person. She has even made valuable remarks about some parts of this manuscript.

I would like to thank my parents, my teachers and my family for their valuable lessons throughout my life. Dadu and Nawdadu, I hope I can see life at least in part as you have seen it and inspired me to live it. Dinda dida has been an epitome of incessant affection and love since I was a day old and I hope I always get her by my side. I have never felt inhibited while traversing through my chosen path, and all the credit goes to my parents for sure. My father always understood and respected my opinion. Only once did he oppose it and as a result I joined IIT Kanpur for masters instead of IIT Bombay, my primary choice, which eventually turned out to be a great decision as I would have missed some of my lifetime friends Abhi, Satadru, Arif, Kamalika, Suchita, Rini and Santanu otherwise. My mother has always been this invisible source of energy for me which has helped me concentrate in my work alone. Without their support and goodwill I would never be pursuing my dreams! Subhro, my younger brother, will always be that toddler for me I poured all my love and care on. I would also like to mention about my cousins Dimpudada, Rahul and Om who are an integral part of my life. One of my favorite cousin brother Akash, who passed away few years ago only at the age of 21 has left a big void in my life since then. I hope, wherever he is, may his soul rest in peace.

Finally I would like to thank the DST, INSPIRE for funding me through my graduation and master's days; Department of Atomic Energy, Govt of India for funding me throughout my PhD days and all others, whose names could not be taken here.

Aritra Bandyopadhyay

Al	Abbreviation			
Sy	Synopsis			
Li	List of Figures x			
1	Intr	oduction	1	
	1.1	What is QGP?	2	
	1.2	Mimicking early universe; what happens in HIC?	5	
	1.3	Non-central HIC; Generation of magnetic fields	9	
	1.4	Methods of studying QGP	11	
		1.4.1 Perturbative methods	12	
		1.4.2 Nonperturbative methods	14	
	1.5	Different signatures of QGP	15	
	1.6	Scope of the thesis	19	
2	Prei	requisites	21	
	2.1	Quantum Chromo Dynamics	22	

3

2.2	Imaginary time formalism	23
2.3	Real time formalism	27
2.4	HTL perturbation theory	29
2.5	Gribov-Zwanziger action and its consequences	32
2.6	Operator Product Expansion	34
2.7	Fermions in presence of constant magnetic fields	36
2.8	Correlation function and Spectral function	38
2.9	Importance of DPR	43
2.10	Formulation of DPR	44
2.11	Dilepton rate in presence of strong external constant magnetic field	49
	2.11.1 Quarks move in a magnetized medium but not the final lepton pairs	49
	2.11.2 Both quark and lepton move in magnetized medium	50
	2.11.3 Only the final lepton pairs move in the magnetic field	53
2.12	Evaluation of DPR	54
2.13	QNS - some generalities	57
Dile	pton Production Rate from QGP within Operator Product Expansion	
in D		59
	Introduction	
3.2	Some generalities about composite operators	62
3.3	Composite Quark Operators	66
3.4	Composite Gluonic Operators	68
3.5	Electromagnetic spectral function	75

4	Dile	pton Production Rate with the Gribov-Zwanziger action	84
	4.1	Introduction	. 84
	4.2	Quark spectrum in GZ action	. 86
	4.3	One-loop DPR with the GZ action	. 92
	4.4	Conclusions and outlook	. 100
5	Dile	pton Production Rate in a magnetized hot medium	102
	5.1	Introduction	. 103
	5.2	Schwinger proper-time Formalism	. 104
	5.3	Strong field approximation	. 109
		5.3.1 Fermion propagator within strong magnetic field	. 110
		5.3.2 Photon polarization tensor in vacuum $(T = 0)$. 111
		5.3.3 Photon polarization tensor in medium $(T \neq 0)$. 117
		5.3.4 Dilepton production rate	. 123
	5.4	Weak field approximation	. 126
		5.4.1 Correlation function in real time formalism	. 127
		5.4.2 Fermion propagator within weak magnetic field	. 129
		5.4.3 Spectral properties and DPR	. 130
	5.5	Conclusion and Outlook	. 136
6	Deb	oye Screening in a magnetized hot medium	140
	6.1	Introduction	. 141
	6.2	Debye screening in a strongly magnetized medium	. 142
	6.3	Debye mass in a weakly magnetized medium	. 146
	6.4	Conclusion	. 149

7	Qua	rk Number Susceptibilities with the Gribov-Zwanziger action	151
	7.1	One-loop QNS - Computation	151
	7.2	One-loop QNS - Results and discussion	155
	7.3	Conclusions	157
8	Sum	amary and prospect	159
A	Eva	luation of phase space integral $I_{\mu u}$	164
	A.1	Massive case	164
	A.2	Massless case	166
B	Eva	luation of phase space integral $I^m_{\mu u}$	167
С	Mas	sless Feynman Integrals	170
D	For	bidden processes in LLL with $(r = 1, l = -1)$ and $(r = -1, l = 1)$	172
Bi	bliog	raphy	175

ABBREVIATIONS

AGS	Alternating Gradient Synchrotron
BNL	Brookhaven National Laboratory
BPY	Braaten-Pisarski-Yuan
BW	Breit-Wigner
СВМ	Compressed Baryonic Matter
CERN	Conseil Européen pour la Recherche Nucléaire
CF	Correlation Function
СОМ	Center Of Mass
DPR	Dilepton Production Rate
EoS	Equation of State
FAIR	Facility for Antiproton and Ion Research
GSI	Gesellschaft für Schwerionenforschung
GZ	Gribov-Zwanziger
HIC	Heavy Ion Collisions
HTLpt	Hard Thermal Loop perturbation theory
IM	Intermediate Mass

IR	InfraRed
(I/R)TF	(Imaginary/Real) Time Formalism
JINR	Joint Institute for Nuclear Research
LHC	Large Hadron Collider
(L)LL	(Lowest) Landau Level
(L/P)QCD	(Lattice/Perturbative) QCD
LT	Lowest Threshold
MEM	Maximum Entropy Method
NICA	Nuclotron-based Ion Collider fAcility
NJL	Nambu-Jona-Lasinio
NS	Neutron Star
OPE	Operator Product Expansion
PL	Polyakov Loop
PNJL	Polykov-Nambu-Jona-Lasinio
(P)(N) LO	(Perturbative) (Next-to) Leading Order
QED	Quantum Electro Dynamics
QCD	Quantum Chromo Dynamics
QGP	Quark Gluon Plasma
QNS	Quark Number Susceptibilities
RGE	Renormalization Group Equations
RHIC	Relativistic Heavy Ion Collider
SF	Spectral Function
SPS	Super Proton Synchrotron
ST	Slavnov-Taylor
SVZ	Shifman-Vainshtein-Zakharov

Synopsis

It is a well known fact that there are four kinds of fundamental interactions in the universe: Electromagnetic, Weak, Strong and Gravity. Barring the attempts that are going on to unify these interactions using a Grand Unified Theory (first three) and String Theory (all four), individually each of these scintillating and rich interaction has been studied vividly over the ages using fundamental theories. Quantum Chromo Dynamics is one such theory which governs the dynamics of the strong interaction. Plenty of remarkable properties of strong interaction have been already explored using QCD. One such property is the asymptotic freedom, i.e. the decrease in the effective coupling constant of the strong interaction at large energies, making the quarks and gluons asymptotically free. Discovery of asymptotic freedom subsequently led to the search for a new phase, which resides in the domain of high temperature and/or density and in which quarks and gluons, normally confined within hadrons, are expected to form a deconfined state of matter. Physicists call this state as Quark Gluon Plasma [1], a plasma by its virtue, made by weakly interacting quarks and gluons.

Direct motivations for studying this phase comes from Cosmology and Astrophysics. In standard theory of Big Bang, it is theoretically established that the younger the universe was, the hotter it was. After the period of inflation, when the age of universe was less than fractions of a microsecond, then the temperature was higher than 200 MeV. This very fact frames high temperature QGP as an essential phase in the evolution of the universe. In modern universe also, after undergoing various supernova explosion regular stars eventually form heavy and superdense objects, known as Neutron Stars. The density in the core of a NS, which is expected to be several orders higher than the normal nuclear matter density, drives the hadrons to be so closely packed that quarks and gluons no more remain confined within the hadrons, leading to a high density QGP phase.

Theoretical modeling and experimental observations complement each other fascinatingly well while studying the diverse properties of QGP. To assess the theoretical modeling based on QGP phenomenology and QCD, one needs to have experimental observations via relativistic heavy ion collisions, which are taking place in different parts of the world now a days. In relativistic HIC, highly accelerated spherical nuclei get Lorentz contracted and its constituent hadrons lose their identity after the collisions. Due to asymptotic freedom these effectively become quark-quark interactions and most of the energetic quarks pass through each other creating secondary partons in the middle in the form of a fireball. The fireball then thermalizes and cools as it expands. The fireball in its initial condition is expected to attain a high temperature QGP phase, once it is thermalized. Excluding technicality, this mimics the early universe. So investigating this system helps us to know more about early universe. RHIC [2–4] at BNL and LHC [5,6] at CERN are exploring this type of QGP phase within their limits. On the other hand to mimic the core of the NS, slightly different kinds of experiments, i.e. fixed target experiments are being built in FAIR at GSI and NICA at JINR, Dubna [7-10]. In these type of experiments, colliding nuclei tend to stay with each other after collision making the baryon densities higher in the center. There, the high density and relatively low temperature part of the QCD phase diagram will be

explored.

Returning back to the theoretical modeling, there are broadly two ways to probe the characteristics of QGP, i.e. perturbative and nonperturbative. Perturbative QCD are analytical methods which works well in the domain of relatively higher temperature (where the running coupling q, in strong interaction is small) by taking the higher order radiative corrections into account. Naively, the asymptotic freedom of QCD leads us to expect that perturbation theory should be a reliable guide at high temperature and/or high density. In fact, it has been recognized early on that this is not so. Technically, infrared divergences plague the calculation of observables at finite temperature, preventing the determination of higher order corrections. In order to cope with this difficulty, whose origin is the presence of massless particles, it has been suggested to reorganize perturbation theory, by performing the expansion around of a system of massive quasiparticles, because thermal fluctuations can generate a mass. The Hard Thermal Loop perturbation theory is one of these techniques [11, 12]. It amounts to a resummation of a class of loop diagrams, where the loop momenta are of the order of the temperature. Such diagrams are those which contribute to give the excitations a thermal mass. In QCD, there is an infinity of such diagrams, whose sum can be elegantly represented by a non-local effective action. The main idea of HTLpt is to use this effective action as the zeroth order of a systematic expansion. It seems to work well at a temperature of approximately $2 T_c$ (T_c is the pseudocritical transition temperature ≈ 160 MeV) and above to calculate various physical quantities associated with QGP. But the time-averaged temperature generated at RHIC and LHC energies is quite close to T_c , where the running coupling q is large and QGP could be completely non-perturbative in nature in the vicinity of phase transition. Thus it is necessary to consider the nonperturbative physics associated with QCD in this regime. There are various nonperturbative methods which are distinctly useful in this situation. Among them Lattice QCD, a numerical technique based on first principle QCD leads the way [13, 14]. There also exist many effective QCD models eg, Colorsinglet model [15], Nambu-Jona-Lasinio model [16], its Polyakov loop extended version [17] and so on which try to imitate the actual situation. By and large, in this dissertation an effort has been made to exploit nonperturbative methods and use them to study different observables which characterizes QGP. However, some of the works presented in this thesis bridges between perturbative and nonperturbative methods.

Different signals of the transient stages of QGP are needed to characterize this locally equilibrated state of the plasma. These are dilepton and photon emission from QGP, J/ψ suppression because of Debye screening, strangeness enhancement, jet quenching and anisotropic flow. Most of the signals can be obtained via the spectral properties of the finally detected particles or the *n*-point correlation function, which eventually is related to various physical quantities associated with the deconfined state of matter. In this thesis we mainly focus on one such signal, the dilepton production rate in the nonperturbative domain of the QGP. The spectral function or the spectral discontinuity of the electromagnetic correlator is directly related to the production rate of dileptons (virtual photon) and real photons [18]. When a quark interacts with its antiparticle to form a virtual photon which subsequently decays into a lepton-antilepton pair, it is termed as dilepton. The dileptons created in the QGP phase, being colorless, do not suffer from any final state interaction and carry least contaminated information of the locally equilibrated QGP. This very fact makes DPR a desirable candidate for studying QGP. We also scrutinize some other important quantities, e.g the quark number susceptibilities, which is directly associated with the conserved number fluctuation of QGP and can be computed easily from the temporal part of the correlation function.

The dilepton spectra is a space-time integrated observable which has contributions coming from various stages of the collisions and it is quite difficult to disentangle the contribution from different stages. Dileptons with higher (invariant) mass are less informative about QGP because of the dominance of Drell-Yan processes [19] and charmonium decays [20] in that regime. But the low and intermediate mass dilepton production has optimized contribution from the QGP phase, in which the nonperturbative contributions could be important and substantial.

As mentioned earlier, while talking about nonperturbative methods, one first turns to LQCD. Unfortunately the lattice techniques, which are solely applicable in the Euclidean spacetime, face some complications while computing the spectral function, an inherently Minkowskian object. Recently LQCD studies have provided critically needed information about the thermal dilepton rate using a probabilistic method known as Maximum Entropy method [21,22]. But nevertheless, given the uncertainty associated with lattice computation of dynamical quantities, e.g. spectral functions, dilepton rate, and transport coefficients, it is always desirable to have alternative approaches to include nonperturbative effects in DPR.

A few such approaches are available in the literature. One approach is to use the well known fact, that the non-perturbative fluctuations of the QCD vacuum can be traced via phenomenological quantities, known as vacuum condensates. In standard perturbation theory values of such condensates vanish by definition. But in reality they are non-vanishing [23] and thus the idea of the nonperturbative dynamics of QCD is signaled by the emergence of power corrections in physical observables through the inclusion of non-vanishing quark and gluon condensates in combination with the Green functions in momentum space. In this thesis IM DPR using this nonperturbative power corrections will be presented [24].

There can also be other sources of nonperturbative contributions in the aforementioned observable, like the magnetic scale g^2T . Unlike electric scale magnetic scale is still a chal-

lenge for the theoreticians because the physics associated with the magnetic scale remains completely non-perturbative, being related to the confining properties of the theory. In another recent approach quark propagation in a deconfined medium has also been studied by taking into account this non-perturbative magnetic screening scale using the Gribov-Zwanziger action [25]. The gluon propagator with the GZ action is IR regulated and mimics confinement. Interestingly, the resulting HTL-GZ quark collective modes consist of a new massless spacelike excitation along with the standard HTL dispersions. This new quark collective excitation may have important consequences for various physical quantities relevant for the study of QGP. In light of this, the DPR and the QNS using the non-perturbative GZ action [26] will also be presented.

A recently revealed captivating nature of non-central HIC is discussed in this thesis. In such collisions, a very strong anisotropic magnetic field is generated in the direction perpendicular to the reaction plane, due to the relative motion of the ions themselves [27– 29]. The initial magnitude of this magnetic field can be very high ($eB \approx m_{\pi}^2$ at RHIC and $eB \approx 10m_{\pi}^2$ at LHC; *e* is the electric charge of fermion, *B* is the magnitude of the magnetic field and m_{π} is the pion mass) at the time of the collision and then it decreases very fast, being inversely proportional to the square of time [30, 31]. The presence of magnetic field introduces another scale in the system in addition to temperature (*T*). These two separate scales, i.e., *T* and *B* present us to pursue two types of situations. Initially when the value of the magnetic field is large ($T^2 \ll eB$), one works with the strong field approximation. In later stages, by the time the quarks and gluons thermalize in a QGP medium, the value of the magnetic field decreases rapidly and one can work in the regime of weak field approximation ($T^2 \gg eB$).

This thesis also includes the effect of the magnetic field in the QGP state produced in HIC. Using Schwinger formalism, we obtain the spectral representation of the electromagnetic correlation function vis-a-vis the DPR completely analytically in presence of both strong [32] and weak [33] background magnetic fields at finite temperature. In addition, we also discuss another interesting topic, namely the Debye screening, which reveals some of the intriguing properties of the medium in presence of strong and weak magnetic field [32, 34].

LIST OF FIGURES

1.1	Conjected timeline of the universe	2
1.2	Creation of high temperature QGP	3
1.3	Creation of high density QGP	4
1.4	Different stages of HIC	5
1.5	Light cone diagram of a typical HIC	8
1.6	Non-central HIC - schematic diagram	9
1.7	Crosssectional view of a non-central HIC along the beam axis	0
2.1	Wick rotation of real time to imaginary time in complex time plane	24
2.1	Contours for bosonic and fermionic frequency sums	
2.2		
2.3	Path of the time contour in the Real time formalism	28
2.4	3-loop HTLpt Thermodynamic results in one frame	51
2.5	Orientation of Landau levels in presence of a magnetic field	57
2.6	One loop photon self energy diagram	0
2.7	Discontinuity of one loop photon self energy diagram	1
2.8	Schematic diagram of dilepton production	6

2.9	Dilepton production when quarks move in a magnetized medium but lepton	
	pairs remain unmagnetized	50
2.10	Dilepton production when both quarks and the final lepton pair move in a mag-	
	netized medium	51
2.11	Dilepton production when quarks remain unmagnetized but the final lepton	
	pair move in a magnetized medium	54
3.1	Effective quark propagator in the background gluon field	64
3.2	Topologies corresponding to $D = 4$ composite quark operators $\ldots \ldots \ldots$	66
3.3	D = 4 gluonic operators, Topology-I	70
3.4	$D = 4$ gluonic operators, Topology-II $\ldots \ldots \ldots \ldots \ldots \ldots \ldots \ldots \ldots \ldots \ldots$	70
3.5	Comparison of the electromagnetic spectral function betwen the perturbative	
	leading order (PLO) and power corrections from $D = 4$.	77
3.6	Comparison between ρ^{PLO} in Eq. (3.42) and $\rho^{PLO} + \rho^{pc}$ in the <i>left panel</i> and	
	their ratio in the <i>right panel</i>	78
3.7	Comparison between $\rho^{\rm PLO}$ in Eq. (3.42) and simplified one $\rho^{\rm PLO}_{\rm sim}$ in Eq. (3.43).	79
3.8	Comparison between different dilepton rates as a function of ω/T	81
4.1	Plot of the dispersion relations for different values of γ_G	88
4.2	Plot of the group velocity for different values of γ_G	90
4.3	The self-energy (left) and tadpole (right) diagrams in one loop order	93
4.4	Various dilepton processes which originate from the in-medium dispersion	
	with the Gribov term.	96
4.5	The dilepton production rates corresponding to quasiparticle processes in Fig. 4.4.	97
4.6	Comparison of dilepton production rates involving various quasiparticle modes	
	with and without inclusion of γ_G	98

4.7	Comparison of various dilepton production rates from the deconfined matter 99
5.1	Thresholds corresponding to a few Landau Levels
5.2	Photon polarization tensor in the limit of strong field approximation
5.3	Plot of real and imaginary parts of $\Pi(P^2)$ in presence and absence of strong
	magnetic field
5.4	Variation of spectral function with photon energy for different values of T and $B122$
5.5	Variation of spectral function with photon energy for different values of P_{\perp} 122
5.6	Same as Fig. 5.4 but for zero external three momentum (p) of photon 123
5.7	Plot of ratio of the Dilepton rate in the strong magnetic field
5.8	Current correlation function to one-loop
5.9	Variation of \mathcal{M} as a function of invariant mass and temperature
5.10	Plot of ratio of the Dilepton rate in the weak magnetic field
6.1	Gluon self-energy diagrams in weak magnetic field approximation
6.2	Variation of the Debye screening mass with temperature at fixed values of
	strong magnetic field
6.3	Comparison of the scaled one-loop Debye masses in Eqs. (6.11) and (6.12)
	varying with scaled magnetic field for $N_f = 2147$
6.4	Comparison of the scaled one-loop Debye masses varying with the scaled tem-
	perature for $N_f = 2148$
7.1	QNS scaled with free values are compared with and without the inclusion of γ_G 156

CHAPTER 1

INTRODUCTION

Simply by looking at the chronicles of particle physics one cannot help but notice the reverse routes of knowledge and reality. This is as if, we are gradually traversing back in spacetime resolving all the enigmatic obstacles strewn across the path. The timeline of Avogadro's molecular theory (in 1815) to Rutherford-Bohr model (in 1913) and then the completion of the standard model through the discoveries of other elementary particles, e.g. leptons, hadrons and quarks is a pretty well known fact among the physicists. On the other hand in Fig. 1.1 one can look at the conjectured timeline of our expanding universe since the so called big bang to see that it is in correspondence with the aforementioned statement.

In Fig. 1.1 one can see that the timeline of our universe is allocated into different eras which can be characterized by their different distinct features. But there are four fundamental interactions which spanned throughout this conjectured timeline as the four pillars of strength, governing whole of the universe since the very beginning. These are namely Gravitational, Weak, Strong and Electromagnetic interactions. In this dissertation our focus

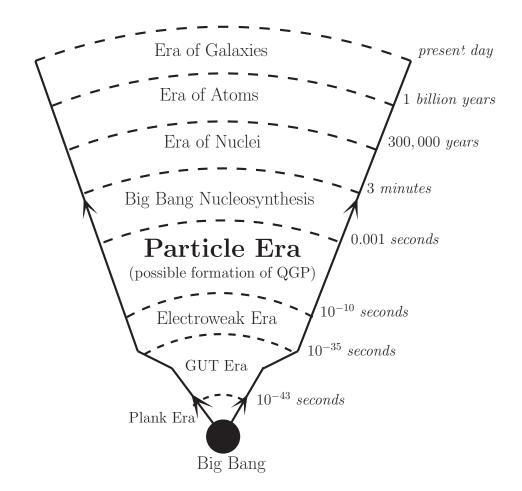


Figure 1.1: Conjected timeline of the universe

solely reside on the properties of *Strong interactions* in the particle era. More specifically, we will study a unique deconfined phase appearing in this condition, namely Quark Gluon Plasma.

1.1 What is QGP?

QGP is a thermalized state of matter in which quasi-free quarks and gluons are deconfined from hadrons, so that the color degrees of freedom are manifested over a larger volume, as compared to the mere hadronic volume. To understand QGP, first one has to comprehend the asymptotic freedom. We know that QCD is the guiding theory for physicists to explore the strong interaction. The asymptotic freedom is a unique aspect of this non-Abelian gauge theory involving color charges. Usually the participants of strong interactions, i.e. quarks and gluons are confined within the hadrons. But it was investigated that as the typical length scale associated with the system decreases, or the energy scale increases, the effective coupling strength of the strong interaction decreases, making the constituent quarks and gluons asymptotically free with respect to each other. This particular feature is known as asymptotic freedom, happening due to the anti-screening of color charges. It is just the opposite case of QED which deals with the screening of electric charges. Now, theoretically speaking, if one extrapolates this asymptotic freedom and keeps on increasing the energy of the system, at one point the quarks and gluons will no more remain confined within the hadrons and they will form the deconfined state of matter, QGP.

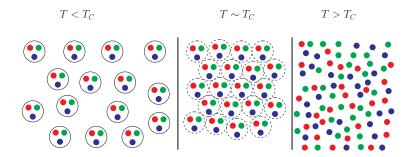


Figure 1.2: Creation of high temperature QGP

Asymptotic freedom readily suggests two possibilities for the creation of QGP, i.e. at high temperature and/or at high density. If temperature of the QCD vacuum is increased grad-ually, after attaining a certain critical temperature hadrons of roughly similar size start to overlap with each other. Surpassing the critical temperature eventually causes the hadronic

system to dissolve into QGP, a system of quarks and gluons (see Fig. 1.2). Similar deconfined state also develops when the nuclear matter density of the QCD vacuum is increased above a certain critical baryon density via compression (see Fig. 1.3).

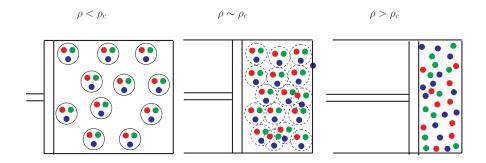


Figure 1.3: Creation of high density QGP

Reading up to this point, one can now expect to find QGP in the regimes of sufficiently high temperature and/or density. Proposed timeline of our universe suggests that in the early stages (a few microseconds) after the big bang, the temperature was well above the critical temperature. So, prior to hadronization there is a significant likelihood of finding QGP phase in the Particle Era (see Fig1.1). Again the center of some compact stars like neutron star are known to be more dense than the critical baryon density invoking the scope of finding a high density QGP phase there. Apart from these two conjectural prospects one can also create QGP in the laboratory by colliding highly energetic heavy ions. In the next section we shall discuss more about this heavy ion collisions, it being the main experimental motivation behind the study of QGP.

1.2 Mimicking early universe; what happens in HIC?

In the previous section we observed that there are mainly two kinds of situation which can provide us the QGP state, i.e. very high temperature or very high density. Both of these situations can be achieved in heavy ion collisions. The main aim of the HIC experiments is to accelerate heavy and stable ions with as much energy as required for making them travel at a relativistic speed and then collide them. The basic intention of these experiments is not to focus on energy but to focus on energy density created and on the collective physics instead of the precision physics.

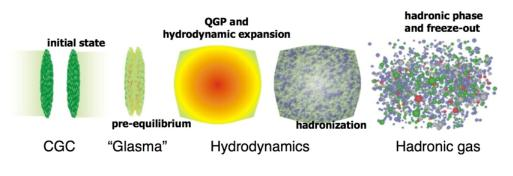


Figure 1.4: Different stages of HIC

Different stages of a typical HIC experiment is shown in Fig. 1.4, which will now be discussed in some details. Generally in high energy heavy ion collisions highly energetic spherical nuclei get Lorentz contracted. They lose their identity and the interaction between nuclei becomes effectively quark-quark interactions producing numerous secondary particles in the process. When the energy of the colliding ions are upto O(10) GeV per nucleon, the incoming nucleons lose all their kinetic energies in the collisions and the colliding ions effectively stop each other. Also the quark-quark interaction is stronger at lower energies. So, in this case higher baryon densities can be achieved at the center, motivating us to look for the existence of high density QGP phase. The following experiments were/are/will be done in these kind of relatively lower energies.

- AGS (1986-1996) @ BNL, USA : Colliding ions Si, Au ; √s = 2.5 5.5 GeV/A ; First generation experiment in which the energy density barely reached that required for QGP formation.
- SPS @ CERN : Colliding ions O, Si, Pb ; $\sqrt{s} = 158 200$ GeV ; Also a first generation experiment which provided the indication of a possible deconfined state of QCD matter.
- FAIR @ GSI, Germany : This future CBM experiment is designed to explore at lower bombarding energy of (10 − 45) GeV/A, leading to √s = 2.7 − 8.3 GeV/A. It is expected to be operational soon and designed to create QCD matter at lower temperature and sufficiently high baryon density [7,8].
- NICA @ JINR, Dubna, Russia : Also a future experiment to study the properties of dense baryonic matter [9, 10].

The produced matter in these future experiments is expected to be similar to that of the core of a neutron star, which could help us in understanding the low temperature and high baryon density domain of QCD. Precise theoretical knowledge of various quantities like equation of state, in-medium mass modification and decay of light vector mesons, transport coefficients, collective flow of charmonium and multistrange hyperons at this domain has important significance for the analysis of these kind of HIC experiments.

At much larger energies, in the so-called ultra relativistic heavy ion collisions, due to asymptotic freedom the strong interaction becomes feeble. As a result most of the quarks and hence the Lorentz contracted nuclei pass through each other and the central region becomes less dense and very hot, forming a fireball. Eventually the system thermalizes as secondary partons are created in the fireball. The density of those secondary partons grows due to multiple scatterings and the central thermalized system gradually cools as it expands. If the initial temperature of the thermalized fireball is above the critical temperature T_c (according to LQCD ~ 160 MeV), one can expect that it should be in an equilibrated high temperature QGP state. Subsequently it will form hadronic matter via phase transition. This second system mimics the early universe (apart from technical differences). Thus investigating this lab-made system allows us to probe a part of the particle era in the timeline of our universe (Fig. 1.1). These type of ultra relativistic heavy ion collisions are being carried out in the following experiments:

- RHIC (2000-ongoing) @ BNL, USA : Colliding ions/nuclei d, 3He, Cu, Au, U;
 √s = 7.7 200 GeV/A ; Some evidences of deconfinement and partonic degrees of freedom were found [2–4].
- LHC (2010-ongoing) @ CERN : Pb-Pb and p-Pb Collisions ; $\sqrt{s} = 2.76 5.5$ TeV/A; There are some clear evidences of the formation of the QGP phase [5,6].

In Fig. 1.5 the timeline of an ultra relativistic heavy ion (AA) collision is shown through a light cone diagram. Just like the conjectured big bang timeline, here also we can split the timeline up into three separate stages depending on two characteristic timescale.

- 1. $0 < \tau < \tau_0$ is called the pre-equilibrium stage with τ_0 representing the characteristic proper time of local thermalization in the system. Several models like Color Glass Condensate tries to explore this stage of the HIC.
- 2. $\tau_0 < \tau < \tau_f$ is the stage in which locally equilibrated QGP is formed. Then subsequently hydrodynamical evolution takes place leading to hadronization and eventu-

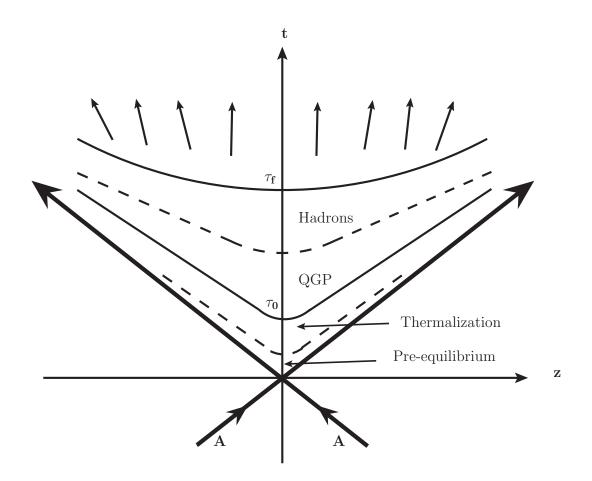


Figure 1.5: Light cone diagram of a typical HIC

ally the system prepares for the freeze-out with τ_f being the freezeout time. All the theoretical methods to probe this particular stage of HIC will be discussed later in section 1.4.

3. Lastly $\tau > \tau_f$ stage constitutes the freezeout and post equilibrium. The freezeout happens in two phases. First the chemical freezeout where the number of each species is frozen and then the kinetic freezeout after which the kinetic equilibrium is no longer maintained. Post-equilibrium the hadronic interaction can be described by the Boltzmann equation. In the next section we will discuss briefly about non-central HIC, which has the fascinating prospect of having a large anisotropic magnetic field in the colliding system.

1.3 Non-central HIC; Generation of magnetic fields

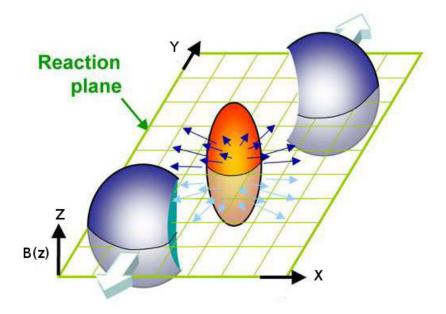


Figure 1.6: Non-central HIC - schematic diagram

As mentioned in the last section, in HIC, the positively charged heavy ions move at relativistic speed. In this section we will discuss about the non-central HIC. A schematic diagram of a typical non-central HIC is shown in Fig. 1.6. The distance between the centers of the two colliding nuclei is called the impact parameter (distance between -b/2 and b/2 in Fig. 1.7). Larger the impact parameter is, greater are the chances that the collision becomes more non-central. In Fig. 1.7, a cross-sectional view of a non-central HIC along the beam axis (Y axis in Fig. 1.7) is shown. The Z = 0 plane is the reaction plane. The region where the two nuclei overlap contains the participant particles which form the

fireball. Rest of the particles are called spectators, which do not scatter at all and travel almost with the same rapidity as the beam rapidity. Because of this relative motion between the colliding participants and the collision unaffected spectators, in non-central HIC a huge anisotropic magnetic field can be generated in the direction perpendicular to the reaction plane.

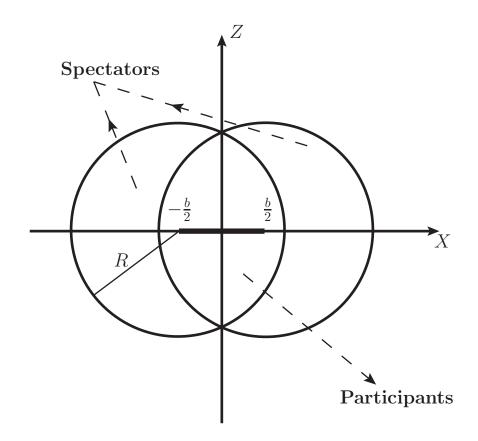


Figure 1.7: Crosssectional view of a non-central HIC along the beam axis.

The initial magnitude of the produced anisotropic magnetic field is estimated to be of the order of $eB_z \approx 10^{-1}m_{\pi}^2$ ($m_{\pi}^2 = 10^{18}$ Gauss) at the SPS energies, $eB_z \approx m_{\pi}^2$ at RHIC and $eB_z \approx 15m_{\pi}^2$ at LHC. Such scales are relevant to QCD and that is why non-central HIC is gaining more and more attention from the heavy ion community. Recently various studies of the magnetized medium revealed several novel effects like the chiral magnetic effect, magnetic catalysis and inverse magnetic catalysis, thereby nourishing the demand of theoretical embodiment of non-central HIC. In chapter 5 and chapter 6 of this thesis we will study some of the required modifications of the present theoretical tools to appropriately investigate QGP in presence of an external magnetic field in the medium.

Presently in the next section we will briefly review the present theoretical tools that are used in the literature for studying various properties of QGP.

1.4 Methods of studying QGP

The discovery and characterization of the properties of QGP remains one of the best orchestrated international efforts in modern nuclear physics. This subject is presently actively studied at particle accelerators, where one collides heavy nuclei, moving at nearly the speed of light, in order to produce the hot and dense deconfined state of matter in the laboratory, as discussed in the previous sections. The RHIC and LHC studying the collisions of heavy nuclei at relativistic energies continue to generate a wealth of data which is being analyzed to provide valuable information about the nature of the ephemeral matter thus created. This calls for a better theoretical understanding of particle properties of hot and dense deconfined matter, which reflect both the static and the dynamical properties of QGP. The hot and dense matter produced in high energy heavy-ion collisions is a many particle system whose study seeks theoretical tools from an interface of particle physics and high energy nuclear physics. This requires the systematic use of QCD (both perturbative and nonperturbative methods) with a strong overlap from (i) Finite temperature and density field theory, (ii) Relativistic fluid dynamics, (iii) Kinetic or transport theory, (iv) Quantum collision theory, (v) String theory and (vi) Statistical mechanics and thermodynamics.

In the following part of this section we will discuss two methods, i.e. perturbative and nonperturbative methods of QCD, mainly used to study the characteristics of QGP.

1.4.1 Perturbative methods

PQCD are analytical methods which take into account the radiative corrections as higher order perturbations. Because higher order radiative corrections depend on higher and higher powers of the running coupling *g*, in strong interaction, PQCD works well in the domain of relatively higher temperature (where the running coupling *g* is small). Naively, because of the asymptotic freedom in QCD one naturally expects that bare perturbation theory should be a reliable guide at high temperature and/or high density. But eventually it has been realized that this is not the case. Infact, bare PQCD is accompanied by the infrared divergences which plague the calculation of observables at finite temperature, thereby preventing the determination of higher order corrections. It was recognized early on that the origin of this difficulty is the presence of massless particles in the system. Another major problem that hindered the progress of bare PQCD was the apparent gauge dependence of the gluon damping rate. Braaten and Pisarski [35] resolved this problem of gluon damping rate, hence concluding that one-loop bare perturbative calculations are incomplete and in order to get the correct result one must resum an infinite subset of diagrams. To cope with this, different reorganized perturbation techniques have been proposed.

Before going into the reorganized perturbative techniques, let us discuss the separation of scales when the temperature is higher than any intrinsic mass scale and the running coupling q is lower than 1. There are mainly three kind of scales as listed below :

• Hard Scale (length scale $\lambda_{hard} = 1/2\pi T$): Due to the thermal fluctuations the typi-

cal momenta in the hard scale is of the order of T. In this regime, purely perturbative contribution to the QCD thermodynamics $(g^{2n}, n \text{ is the loop order})$ comes out to be $n_B(E)g^2 \approx g^2T/E \sim g^2$. Here $n_B(E)$ is the Bose Einstein distribution function.

- Soft or electric scale (λ_{soft} ~ 1/gT) : Due to the chromoelectric fluctuations the typical momenta in the soft scale is of the order of gT. This is called the electric scale because of the electric (Debye) screening mass, which is also of the same order. In this regime resummation of an infinite subset of diagrams is possible for a given order in g. In this case, the perturbative contribution to the QCD thermodynamics will be n_B(E)g² ≈ g²T/E ~ g, resulting odd powers of g and ln g to creep into the theory.
- Ultra-soft or magnetic scale (λ_{mag} ~ 1/g²T) : Due to the chromomagnetic fluctuations, the typical ultra-soft momenta is of the order of g²T. Because the magnetic screening mass is of the similar order, this is called the magnetic scale. Within this scale n_B(E)g² ≈ g²T/E ~ g⁰, which shows that the magnetic scale is non-perturbative in nature. The physics associated with this scale is largely unexplored and related to the confining properties of the theory.

HTLpt is one of the reorganized perturbative techniques [11, 12] which separates the hard $(\sim T)$ and soft $(\sim gT, g < 1)$ scales, and amounts to a resummation of a class of loop diagrams. Such diagrams are those which contribute to give the excitations a thermal mass, thus remedying the infrared problem due to massless particles. The sum of such infinite diagrams can be elegantly represented by a non-local effective action in QCD. Main idea of HTLpt is to use this effective action as the zeroth order of a systematic expansion. Various HTLpt calculations and their agreement with other available sources suggest that

it works well at a temperature of approximately 2 T_c and above to calculate various physical quantities associated with QGP.

There also exist efficient alternatives to HTLpt which are based on dimensional reduction [36–40] technique within effective field theory approaches. In dimensional reduction three of the aforementioned scales are well separated. The main idea of this technique is to integrate out the non-static massive modes, thus eventually becoming an effective theory of static electric modes. Dimensional reduction have been successfully used to evaluate the thermodynamic quantities. In this thesis, among effective/resummed perturbative methods, only HTLpt will be used.

1.4.2 Nonperturbative methods

As mentioned in the previous subsection, perturbative methods work well in the regime of relatively higher temperature. But the time-averaged temperatures generated at RHIC and LHC energies are quite close to T_c , where the running coupling g is quite large. So the lab-made QGP is expected to be completely non-perturbative in nature in the vicinity of phase transition. Thus nonperturbative methods play a really strong role in this regime.

There are several nonperturbative methods which are distinctly useful in this situation. Among them LQCD, a numerical technique based on first principle QCD leads the way [13, 14]. LQCD has been used to probe the behavior of QCD in the vicinity of T_c , where matter undergoes a phase transition from the hadronic phase to the deconfined QGP phase. At this point, the QCD thermodynamic functions and some other relevant quantities associated with the fluctuations of conserved charges at finite temperature and zero chemical potential have been very reliably computed using LQCD (see e.g. [41–48]). In addition, quenched LQCD has also been used to study the structure of vector meson correlation functions. Such studies have provided critically needed information about the thermal dilepton rate and various transport coefficients at zero momentum [49–52] and finite momentum [53]. But LQCD has its own difficulties while dealing with the finite chemical potential due to the infamous sign problem and uncertainties while evaluating dynamical quantities like spectral functions. This does not change the fact that it is always desirable to have alternative approaches to include non-perturbative effects in the system.

Among the other non-perturbative methods, there are non-perturbative effective QCD models which are constructed with inputs from QCD symmetry and the first principle LQCD data. There exist many such models e.g., Colorsinglet model [15], NJL model [16, 54], its Polyakov loop extended version PNJL [17,55,56], functional methods like Dyson-Schwinger Equation, chiral perturbation theory [57], quasi-particle model [58] and so on. There are other analytical nonperturbative methods also, like Operator Product Expansion which include non-perturbative effects that can be handled in a similar way as in perturbation theory. Some of these methods will gradually unfold with the progression of this dissertation.

In the next section we will briefly discuss how some of the observables produced in high energy HIC, can be used to characterize QGP.

1.5 Different signatures of QGP

In section 1.2 the evolution of the matter produced in the high or ultra high energetic HIC is discussed. The energy scale of the system suggests that during this evolution the produced matter first leave the hadronic phase to make a short trip to the deconfined QGP phase and then return back to the hadronic phase via subsequent expansion and cooling. This expansion dynamics is generally studied by ideal/viscous hydrodynamics with suitable initial

conditions. Particles interacting during this short time when the matter is in the QGP phase should provide information about this locally equilibrated state of the plasma.

Because of the collective behavior of the plasma, there is no unique signal which can identify QGP. Rather, accumulation of various signals of the transient stages of QGP are needed to characterize this deconfined state of matter. Broadly there are two classes of quantities which can characterize this QGP phase. One is the static quantities or the snap shot properties of QGP, generally evaluated for a given value of temperature and chemical potential. Another is the dynamic quantities obtained through the spacetime evolution of hot and dense fireball which are heavily linked with various experimental observations. However, phenomenology of HIC and their microscopic description is too large a subject to be discussed here. We list below some of the snap shot properties and the corresponding experimentally observed dynamic quantities:

Snap shot properties (statics)	Experimental observation (dynamics)
Thermodynamic quantities (Pressure, EoS)	Inputs to Hydrodynamics
Transport coefficients	Inputs to non-ideal Hydrodynamics
Various susceptibilities	Fluctuations, Critical point
Screening of Plasma	Quarkonia $(J/\psi, \Upsilon)$ suppression
Collisional and radiative energy loss	Jet quenching, Anisotropic flow
Dilepton/ Photon production rate	Dilepton/ Photon spectra

The observables combining these static inputs and their corresponding dynamic quantities are known as the signatures for the QGP. Different signatures for the QGP phase, extensively used by the heavy-ion-community are briefly discussed below:

• Quarkonia suppression due to Debye screening : In QGP, the color charge becomes screened because of the presence of quarks and gluons in the plasma. This phenomenon is known as the Debye screening. Quarkonia is a bound state of a heavy quark and antiqaurk in the plasma. At high temperature Debye screening weakens the interaction between them and also because of the deconfined nature of the plasma, quarkonia gradually dissociates leading to the suppression of its production. Though the quarkonia suppression is out of the scope of this thesis, Debye screening is discussed as a by product of our calculation of correlation function, which subsequently reveals some of the interesting properties of the magnetized medium.

- Strangeness enhancement : In normal nuclear matter, the valance quarks are made up of mainly up and down quarks. So, the amount of the strangeness is relatively small in hadronic phase. But during the HIC experiments $s\bar{s}$ pairs are formed which subsequently becomes quasi-free and interacts with the neighboring quarks and antiquarks to form other strange particles. This way, in the transient deconfined phase, the value of the strangeness is enhanced. This is known as the strangeness enhancement which acts as a probe to identify the QGP phase.
- Jet quenching : In HIC experiments, the collision between particles with relativistic speed can produce jets of elementary particles which emerge from these collisions. The jets consist of partonic degrees of freedom which gradually form the hadronic state of matter through hadronization. The high energetic partons produced initially in the form of jets undergo multiple interactions inside the fireball during which the energy of the partons is reduced through collisional and radiative energy loss. Jets are also detected by experimentally observed peaks in angular correlation with trigger jets. As a result of that, the P_T spectra of hadronic AA collision is degraded with respect to that in a p - p collision and hence the jet is quenched.
- Anisotropic flow : In HIC, anisotropic flow is a measure of the non-uniformity of

the energy, momentum or the number density with respect to the beam direction which affects the different secondary particles differently. It generally occurs in noncentral collisions because of the nonzero value of impact parameter and the fireball gets deformed into an almond like shape. Thus its expansion in the transverse plane leads to the elliptic flow.

• Dilepton and Photon spectra from QGP : A quark interacts with its antiparticle forming a real or virtual photon in the process, out of which the latter subsequently decays into a lepton-antilepton pair. This pair is termed as dilepton. The dileptons created in the QGP phase are colorless and interacts only through the electromagnetic interaction. Consequently, their mean free path is expected to be large enough such that they are very less likely to suffer from any final state interaction. Carrying least contaminated information of the locally equilibrated QGP makes dilepton/photon spectra a desirable candidate for studying QGP.

This thesis will mainly focus on the dilepton production rate from the QGP phase which acts as an input to the dilepton spectra. The production rate of dileptons [18] is directly related to the spectral function or the spectral discontinuity of the electromagnetic correlator. Chapter 2 will contain a more detailed discussion about the spectral functions and DPR.

In this dissertation, we shall also throw light on another important quantity to characterize QGP. The quark number susceptibilities are directly associated with the conserved number fluctuation and hence the charge fluctuation, a quantity which can distinctly differentiate between QGP and hadronic phase. Also QNS can be computed easily from the temporal part of the correlation function.

We will finish the introduction by mentioning the scope of the present thesis in the next section.

1.6 Scope of the thesis

In chapter 2 we discuss about the basic ingredients required for the thesis i.e. basics of QCD, Imaginary and Real Time Formalism, HTLpt, GZ action, the Correlation Function along with the Spectral Function and OPE. We will also discuss the scope of DPR both in absence and in presence of an external anisotropic magnetic field, it being the primary area of interest throughout this dissertation. We conclude the chapter by discussing some generalities about QNS.

In chapter 3 we use the well known fact, that the non-perturbative fluctuations of the QCD vacuum can be traced via phenomenological quantities, known as vacuum condensates to evaluate the intermediate mass DPR in a QCD plasma [24]. OPE is used to incorporate the nonperturbative dynamics of QCD in physical observables through the inclusion of non-vanishing quark and gluon condensates in combination with the Green functions in momentum space.

In chapter 4 we discuss another important source of non-perturbative contribution in DPR, namely the magnetic scale g^2T in the HTL perturbation theory, which is related to the confining properties of the theory. This non-perturbative magnetic screening scale can be taken into account using the GZ action [25]. Interestingly a new spacelike mode was obtained while studying the resulting HTL-GZ quark collective modes. In view of probable important consequences of this new exciting mode, we evaluate the DPR using the non-perturbative GZ action [26] in this chapter.

Electromagnetic spectral properties and DPR in presence of a magnetized medium is studied in chapter 5. The presence of magnetic field (B) introduces another scale in the system in addition to temperature. As the initial magnitude of the magnetic field produced in non-central HIC can be very high at the time of the collision and then decreases very fast,

we pursue two types of situations in this chapter. In initial stages, for $T^2 \ll eB$ one works with the strong field approximation. In later stages, by the time the quarks and gluons thermalize in a QGP medium, we work in the regime of weak field approximation ($T^2 \gg eB$). Using Schwinger formalism, we obtain the electromagnetic correlation function and hence the DPR completely analytically in presence of both strong [32] and weak [33] background magnetic fields at finite temperature. For the weak field case we use real time formalism unlike the rest of the thesis, which is based on imaginary time formalism.

In chapter 6 we discuss the Debye screening in a hot and magnetized medium, which reveals some of the intriguing properties of the medium in presence of both strong and weak magnetic field [32, 34].

In chapter 7 we explore the GZ action within HTL once more to discuss another important observable which characterizes QGP, namely QNS, which is directly related with the number fluctuation and hence charge fluctuation. We compare our findings with that of our previous perturbative results and lattice data before concluding in chapter 8 where we have also discussed some future directions.

CHAPTER 2

PREREQUISITES

As mentioned in section 1.5, this thesis will mainly focus on computation of different quantities, such as DPR, QNS and Debye Screening from the QGP phase. So, in this chapter we mainly discuss some preliminaries about the main ingredients used in this dissertation while computing the aforementioned observables. In section 2.1 we discuss basic formulation of QCD. Section 2.2 and 2.3 contains imaginary and real time formalism respectively as part of the formulation of finite temperature field theory. Basic formulations of HTLpt and GZ action are recalled in section 2.4 and 2.5. As a bridging between perturbative and non-perturbative methods, the basic structure of OPE is discussed in section 2.6. Section 2.7 provides a prelude to the magnetized medium. As an inseparable part of every computation in this dissertation, the formulation of correlation function and spectral function is studied in section 2.8. Following sections 2.9, 2.10 and 2.11 contain a detailed discussion about the importance and the formulation of DPR both in presence and in absence of an external magnetic field. This discussion will act as the foundation for the next three chapters (3, 4 and 5). We have also discussed different techniques of evaluation of DPR and their scope in section 2.12. We conclude the chapter by briefly mentioning some generalities about QNS in section 2.13, which will act as the starting point of chapter 7.

2.1 Quantum Chromo Dynamics

As already mentioned in section 1.1, QCD is the governing theory of the strong interaction. QCD is a non-Abelian gauge theory which ideally belongs to the group $SU(3)_c$ when we consider that quark of a particular flavor can have three kinds of color associated with it $(N_c = 3)$ and as mediator of strong interaction there are eight $(d_A = N_c^2 - 1 = 8)$ types of non-Abelian gauge fields or gluons.

The QCD Lagrangian is given by

$$\mathcal{L}_{\text{QCD}} = \sum_{f} \bar{\psi}_{f} \left(i \not\!\!D - m_{f} \right) \psi_{f} - \frac{1}{4} F_{c}^{\mu\nu} F_{\mu\nu}^{c}$$
(2.1)

where $F_c^{\mu\nu}$ is the field strength tensor for the non-Abelian case

$$F^c_{\mu\nu} = \partial_\mu A^c_\nu - \partial_\nu A^c_\mu + g f_{abc} A^a_\mu A^b_\nu, \qquad (2.2)$$

 A^c_{μ} is the non-Abelian gauge field with color index c and $D_{\mu} = \partial_{\mu} - ig T_c A_{\mu c}$ is the covariant derivative. T_c 's are the generators of the non-Abelian $SU(3)_c$ group which satisfies the Lie algebra

$$[T_a, T_b] = i f_{abc} T_c, \tag{2.3}$$

with f_{abc} as the antisymmetric structure constants of the group. Also, f is the flavor index for quarks and in the 3-dimensional fundamental representation of $SU(3)_c$, ψ_f can be represented as

$$\psi_f = \begin{pmatrix} \psi^{red} \\ \psi^{blue} \\ \psi^{green} \end{pmatrix}_f$$
(2.4)

where red, blue and green are the three typical colors associated with a quark of mass m_f .

Appearance of the third term in Eq. (2.2) suggests that $F_c^{\mu\nu}F_{\mu\nu}^c$ term in the Lagrangian has terms like $g \partial_{\nu} A^a_{\mu} f^{abc} A^{\mu b} A^{\nu c}$ and $g^2 f^{abc} f^{ajk} A^b_{\mu} A^c_{\nu} A^{\mu j} A^{\nu k}$ which correspond to three and four point gluonic vertices in Feynman diagrams, respectively. This shows that QCD is a self-interacting theory in contrast with QED, where photons have no self interaction. To study different aspects of QCD in medium one needs to use finite temperature field theory. In the next two sections, we will briefly discuss two such ways to incorporate the medium effects within the regime of strong interaction.

2.2 Imaginary time formalism

The imaginary time formalism was first proposed by Matsubara [59] which is achieved by the substitution $t = i\tau$ with t being the Minkowski or real time and τ being the Euclidean or imaginary one. Physically it is realized by the Wick rotation in the complex time plane as shown in Fig. 2.1. Below we list some of the important points of ITF:

• The inverse temperature $\beta = 1/T$ is related with τ because the evolution operator $e^{\beta \mathcal{H}}$ has the form of a time evolution operator $(e^{-i\mathcal{H}t})$ which implies $\beta = -it = \tau$ through analytic continuation.

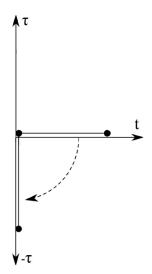


Figure 2.1: Wick rotation of real time to imaginary time in complex time plane.

- Because of the compactness of β, τ becomes finite : 0 ≤ τ ≤ β. It amounts to the decoupling of space and time and the theory no longer remains Lorentz invariant.
- The thermal Green's function for $\tau > \tau'$ satisfies the following condition

$$G_{\beta}(\vec{x}, \vec{x}'; \tau, \tau')) = \pm G_{\beta}(\vec{x}, \vec{x}'; \tau, \tau' + \beta), \qquad (2.5)$$

which shows that within ITF the Dirac fields are anti-periodic in nature whereas the bosonic fields are periodic.

The Feynman rules in finite temperature field theory are exactly the same as in zerotemperature except that the imaginary time τ is now compact with an extent 1/T. To go from τ to frequency space, one has to perform a Fourier series decomposition rather than a Fourier transform. That accounts for the only difference with zero-temperature Feynman rules as loop frequency integrals are now replaced by loop frequency sums

$$\int \frac{d^4 P}{(2\pi)^4} \to iT \sum_{p_0} \int \frac{d^3 p}{(2\pi)^3} \equiv T \sum_{\omega_n} \int \frac{d^3 p}{(2\pi)^3},$$
(2.6)

over the discrete imaginary-time frequencies known as Matsubara frequencies

$$p_0 = i\omega_n = 2ni\pi T$$
 for bosons, (2.7)

$$p_0 = i\omega_n = (2n+1)i\pi T + \mu$$
 for fermions, (2.8)

which in turn implement the periodic and anti-periodic boundary conditions respectively.

Next we define the dimensionally regularized bosonic and fermionic sum-integrals, which will be extensively used later in chapter 4, as

$$\sum_{P} \equiv \left(\frac{e^{\gamma_E} \Lambda^2}{4\pi}\right)^{\epsilon} iT \sum_{p_0=2ni\pi T} \int \frac{d^{3-2\epsilon}p}{(2\pi)^{3-2\epsilon}} , \qquad (2.9)$$

$$\sum_{\{P\}} \equiv \left(\frac{e^{\gamma_E} \Lambda^2}{4\pi}\right)^{\epsilon} iT \sum_{p_0 = (2n+1)i\pi T + \mu} \int \frac{d^{3-2\epsilon} p}{(2\pi)^{3-2\epsilon}}, \qquad (2.10)$$

where $3 - 2\epsilon$ is the dimension of space, $\gamma_E \approx 0.577216$ the Euler-Mascheroni constant, Λ is an arbitrary momentum scale, $P = (p_0, p)$ is the bosonic loop momentum, and $\{P\}$ is the fermionic loop momentum. Because of the factor $(e^{\gamma_E}/4\pi)^{\epsilon}$, after minimal subtraction of the poles in ϵ due to ultraviolet divergences, Λ coincides with the $\overline{\text{MS}}$ renormalization scheme.

Now the frequency sum in Eq. (2.6) for bosonic case is given by

$$T\sum_{p_0} f(p_0 = i\omega_n = 2n\pi iT) = \frac{T}{2\pi i} \oint_C dp_0 \frac{\beta}{2} f(p_0) \coth \frac{\beta p_0}{2} , \qquad (2.11)$$

where the contour C can be deformed as $C \equiv C_1 \cup C_2$, as shown in Fig. (2.2a): The

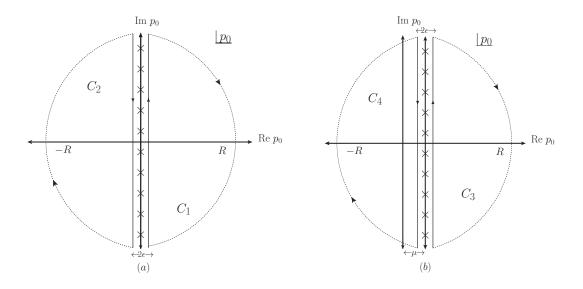


Figure 2.2: Contours for (a) bosonic and (b) fermionic frequency sums.

function $\frac{\beta}{2} \coth \frac{\beta p_0}{2}$ has poles at $p_0 = 2\pi n i T$ as shown by the crosses and is everywhere else bounded and analytic. So with the deformed contour, the frequency sum in Eq. (2.11) can be rewritten as

$$T\sum_{p_{0}} f(p_{0} = i\omega_{n} = 2n\pi iT)$$

$$= \frac{1}{2\pi i} \oint_{C_{1}} dp_{0}f(p_{0})\frac{1}{2} \coth\frac{\beta p_{0}}{2} + \frac{1}{2\pi i} \oint_{C_{2}} dp_{0}f(p_{0})\frac{1}{2} \coth\frac{\beta p_{0}}{2}$$

$$= \frac{1}{2\pi i} \int_{-i\infty+\epsilon}^{i\infty+\epsilon} dp_{0}f(p_{0}) \left[\frac{1}{2} + n_{B}(p_{0})\right] - \frac{1}{2\pi i} \int_{-i\infty-\epsilon}^{i\infty-\epsilon} dp_{0}f(p_{0}) \left[\frac{1}{2} + n_{B}(p_{0})\right] \quad (2.12)$$

where $n_B(p) = 1/(\exp(\beta p) - 1)$ is Bose-Einstein distribution function, consisting of the medium effects.

One can also evaluate the frequency sum (2.6) for fermionic case in the similar manner

$$T\sum_{p_0} f(p_0 = i\omega_n = (2n+1)\pi iT + \mu) = \frac{T}{2\pi i} \oint_{C'} dp_0 \frac{\beta}{2} f(p_0) \tanh \frac{\beta(p_0 - \mu)}{2} \quad (2.13)$$

where the contour C' can be deformed in the similar manner as $C' \equiv C_3 \cup C_4$, as shown in the Fig. (2.2b).

The function $\frac{\beta}{2} \tanh \frac{\beta(p_0-\mu)}{2}$ has poles at $p_0 = (2n+1)\pi iT + \mu$, as shown by the crosses and is everywhere else bounded and analytic. With the deformed contour, the frequency sum in Eq. (2.13) can be rewritten as

$$T\sum_{p_{0}} f(p_{0} = i\omega_{n} = (2n+1)\pi iT + \mu)$$

$$= \frac{1}{2\pi i} \oint_{C_{3}} dp_{0}f(p_{0})\frac{1}{2} \tanh \frac{\beta(p_{0}-\mu)}{2} + \frac{1}{2\pi i} \oint_{C_{4}} dp_{0}f(p_{0})\frac{1}{2} \tanh \frac{\beta(p_{0}-\mu)}{2}$$

$$= \frac{1}{2\pi i} \int_{-i\infty+\mu+\epsilon}^{i\infty+\mu+\epsilon} dp_{0}f(p_{0}) \left[\frac{1}{2} - n_{F}(p_{0}-\mu)\right] + \frac{1}{2\pi i} \int_{-i\infty+\mu-\epsilon}^{i\infty+\mu-\epsilon} dp_{0}f(p_{0}) \left[\frac{1}{2} - n_{F}(\mu-p_{0})\right] \quad (2.14)$$

where $n_F(p) = 1/(\exp(\beta p) + 1)$ is Fermi-Dirac distribution function that takes into account the finite temperature effects.

2.3 Real time formalism

Real time formalism was introduced after ITF, first by Schwinger and Keldysh [60,61] and then reformulated by Umezawa [62,63]. Similarly as in ITF, in RTF also, the Boltzmann weight is compared with the time evolution operator. One can write $e^{-\beta H} = e^{-iH(\tau - i\beta - \tau)}$, which can be thought to help the system evolve from time τ to $\tau - i\beta$, where τ may take complex values.

as

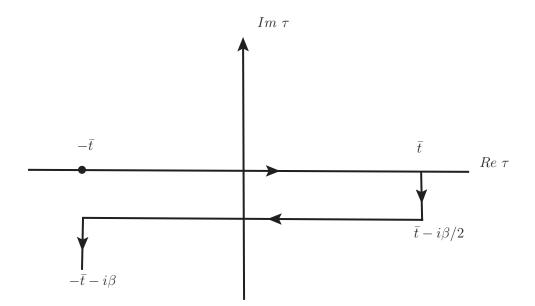


Figure 2.3: Path of the time contour in the Real time formalism

The properties of thermal propagator imposes certain conditions which become restricted by the domain

$$-\beta \le \operatorname{Im}(\tau - \tau') \le 0. \tag{2.15}$$

Out of the various contour choices which satisfy this condition, ITF originates when time runs from 0 to $-i\beta$. However, RTF would require one segment of the contour to run over the whole of real axis, with the two infinite intervals of time giving rise to a 2 × 2 matrix as the propagator. In Fig. 2.3 a suitable time path is shown as it traverses the real axis from $-\bar{t}$ to $+\bar{t}$, then continues parallel to the imaginary axis up to $\bar{t} - i\beta/2$, going parallel to the real axis again up to $-\bar{t} - i\beta/2$ and finally again vertically to $-\bar{t} - i\beta$. This choice, shown in Fig. 2.3, gives rise to a symmetric propagator for the case of scalar fields as :

$$\begin{pmatrix} D(\vec{x}, \vec{x}'; t, t') & D(\vec{x}, \vec{x}'; t, t' - i\beta/2) \\ D(\vec{x}, \vec{x}'; t - i\beta/2, t') & D(\vec{x}, \vec{x}'; t', t) \end{pmatrix} = \int \frac{d^4P}{(2\pi)^4} e^{-iP \cdot (X - X')} D(\vec{p}, p_0) \quad (2.16)$$

where the momentum space scalar propagator is given by

$$D(\vec{p}, p_0) = \begin{pmatrix} \Delta_F + 2\pi i n_B \,\delta(P^2 - m^2) & 2\pi i \sqrt{n_B(1 + n_B)} \,\delta(P^2 - m^2) \\ 2\pi i \sqrt{n_B(1 + n_B)} \,\delta(P^2 - m^2) & -\Delta_F^* + 2\pi i n_B \,\delta(P^2 - m^2) \end{pmatrix}$$
(2.17)

with $n_B = n_B(\omega)$ is the Bose-Einstein distribution function and Δ_F is the free scalar propagator. The fermionic propagator in RTF, will be used later in chapter 5. In the next section we will briefly discuss about one of the leading perturbative methods to study QCD at finite temperature and finite chemical potential, namely HTLpt.

2.4 HTL perturbation theory

The basic idea and the importance of HTLpt is already discussed in subsection 1.4.1. In this section we will briefly discuss the mathematical formulation of HTLpt as a foundation for chapters 4 and 7. After the idea of Hard Thermal Loop given by Braaten and Pisarski [64], HTLpt was gradually developed by Andersen, Braaten and Strickland [11,65]. The HTLpt Lagrangian density can be written as a rearrangement of the in-medium perturbation theory for QCD. It reads as

$$\mathcal{L} = \left(\mathcal{L}_{\text{QCD}} + \mathcal{L}_{\text{HTL}} \right) \big|_{g \to \sqrt{\delta}g} + \Delta \mathcal{L}_{\text{HTL}} \,, \tag{2.18}$$

where $\Delta \mathcal{L}_{HTL}$ is the HTL counterterm, \mathcal{L}_{QCD} is given in Eq. (2.1) and the added HTL term is [66]

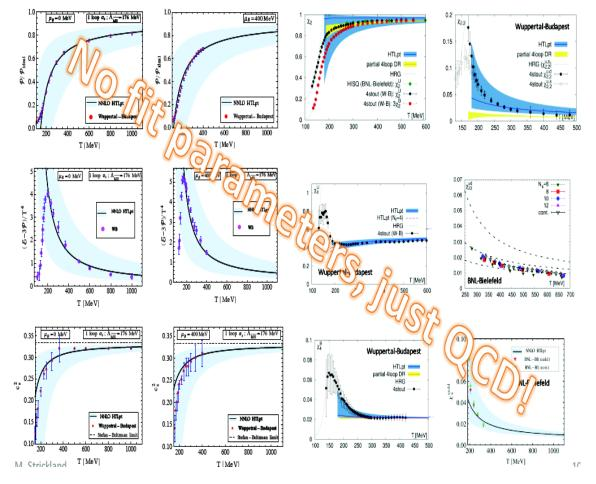
$$\mathcal{L}_{\rm HTL} = (1-\delta)im_q^2 \bar{\psi}\gamma^\mu \left\langle \frac{x_\mu}{x \cdot D} \right\rangle_x \psi - \frac{1}{2}(1-\delta)m_D^2 \operatorname{Tr}\left(G_{\mu\alpha} \left\langle \frac{x^\alpha x_\beta}{(x \cdot D)^2} \right\rangle_x G^{\mu\beta}\right), \quad (2.19)$$

where $x^{\mu} = (1, \hat{\mathbf{x}})$ is a light-like four-vector. The angular bracket indicates an average over the direction of the three dimensional unit vector $\hat{\mathbf{x}}$. m_D and m_q can be recognized as the Debye screening mass and the thermal quark mass, respectively. They account for the screening effects, which we shall discuss in chapter 6 also. The one-loop running strong coupling, $g^2 = 4\pi\alpha_s$, is

$$g^{2}(T) = \frac{48\pi^{2}}{(33 - 2N_{f})\ln\left(\frac{Q_{0}^{2}}{\Lambda_{0}^{2}}\right)},$$
(2.20)

where N_f is the number of quark flavors and Q_0 is the renormalization scale, which is usually chosen to be $2\pi T$ unless specified. We fix the scale Λ_0 by requiring that $\alpha_s(1.5 \text{ GeV}) = 0.326$, as obtained from lattice measurements [67]. For one-loop running, this procedure gives $\Lambda_0 = 176 \text{ MeV}$.

A HTLpt is formulated by treating δ as a formal expansion parameter. As we can see from Eq. (2.19) and Eq. (2.18), the HTLpt Lagrangian reduces to the QCD Lagrangian if we set $\delta = 1$. In HTLpt physical observables are calculated first by expanding in powers of δ , then truncating at some specified order, and finally setting $\delta = 1$. For example, to obtain the one-loop or the leading order (LO) results, one has to expand the corresponding observable up to order δ^0 . Here we also note that HTLpt is gauge invariant order-by-order in the δ expansion. So, eventually, the results obtained are independent of the gauge-fixing parameter.



The NNLO HTLpt resummed result at finite T and chemical potential(s) is a renormalized and completely analytic expression that reproduces a host of lattice data for T > 250 MeV!

Figure 2.4: All thermodynamic results using 3-loop HTLpt compared with the lattice data. Results are quoted from [12] and most of them are used in the thesis of Najmul Haque [68].

In recent years, several novel results have been obtained using HTLpt, the most widespread result being the one-loop, two-loop and three-loop QCD equation of state and corresponding thermodynamic quantities [11, 12, 36, 65, 66, 69–85]. In addition, HTLPt has also been used to calculate several physical quantities which are relevant to the deconfined state of matter. These include the DPR [18, 86], QNS [87, 88], photon production rate [89], single quark and quark anti-quark potentials [90–96], fermion [97], photon [98] and gluon [35,99] damping rate, jet energy loss [100–104], plasma instabilities [105, 106], and lepton asymmetry during leptogenesis [107, 108]. In Fig. 2.4 from one of our recent publication we demonstrate a set of thermodynamic quantities obtained in three-loop HTLpt, which agree remarkably well with the available LQCD data. In view of this we will use HTLpt along with the non-perturbative Gribov-Zwanziger action to evaluate the DPR in chapter 4 and the QNS in chapter 7. We will briefly introduce the GZ action and its consequences in the next section.

2.5 Gribov-Zwanziger action and its consequences

Gribov showed in 1978 [109] that in a non-Abelian gauge theory, fixing the divergence of the potential does not commute with the gauge fixing. Unfortunately, the solutions of the differential equations, which specify the gauge fixing with vanishing divergence, can have several copies (Gribov copies) or none at all. This is known as Gribov ambiguity. To resolve this ambiguity, the domain of the functional integral has to be restricted within a fundamental modular region, bounded by Gribov horizon. Following this, in 1989 Zwanziger [110] derived a local, renormalizable action for non-Abelian gauge theories which fulfills the idea of restriction. He also showed that by introducing this GZ action the divergences may be absorbed by suitable field and coupling constant renormalization. The GZ action is given by [111]

$$S_{GZ} = S_0 + S_{\gamma_G};$$
 (2.21)

$$S_0 = S_{YM} + S_{gf} + \int d^D x \left(\bar{\phi}^{ac}_{\mu} \partial_{\nu} D^{ab}_{\nu} \phi^{bc}_{\mu} - \bar{\omega}^{ac}_{\mu} \partial_{\nu} D^{ab}_{\nu} \omega^{bc}_{\mu} \right) + \Delta S_0; \quad (2.22)$$

$$S_{\gamma_G} = \gamma_G^2 \int d^D x \ g \ f^{abc} A^a_\mu \left(\phi^{bc}_\mu + \bar{\phi}^{bc}_\mu \right) + \Delta S_\gamma; \tag{2.23}$$

where $(\phi_{\mu}^{bc}, \bar{\phi}_{\mu}^{bc})$ and $(\omega_{\mu}^{bc}, \bar{\omega}_{\mu}^{bc})$ are a pair of complex conjugate bosonic and Grassmann fields respectively, introduced due to localization of the GZ action. S_{YM} and S_{gf} are the normal Yang-Mills and the gauge fixing terms of the action and D is the dimension of the theory. ΔS_0 and ΔS_{γ_G} are the corresponding counterterms of the γ_G independent and dependent parts of the GZ action. γ_G is called the Gribov parameter. In practice, γ_G can be self-consistently determined using a one-loop gap equation and at asymptotically high temperatures it takes the following form¹ [25, 113, 114]

$$\gamma_G = \frac{D-1}{D} \frac{N_c}{4\sqrt{2}\pi} g^2 T.$$
 (2.24)

We know that gluons play an important role in confinement. Using the GZ action [109, 110] the issue of confinement is usually tackled kinematically with the gluon propagator in covariant gauge taking the form [109, 110]

$$D^{\mu\nu}(P) = \left[\delta^{\mu\nu} - (1-\xi)\frac{P^{\mu}P^{\nu}}{P^2}\right]\frac{P^2}{P^4 + \gamma_G^4},$$
(2.25)

where ξ is the gauge parameter. Inclusion of the term involving γ_G in the denominator moves the poles of the gluon propagator off the energy axis so that there are no asymptotic gluon modes. Naturally, to maintain the consistency of the theory, these unphysical poles should not be considered in the exact correlation functions of gauge-invariant quantities. This suggests that the gluons are not physical excitations. In practice, this means that the inclusion of the Gribov parameter results in the effective confinement of gluons.

Though the Gribov ambiguity renders perturbative QCD calculations ambiguous, but the dimensionful Gribov parameter appearing above can acquire a well-defined meaning

¹Equation (2.24) is a one-loop result. In the vacuum, the two-loop result has been determined [112] and the Gribov propagator form (2.25) is unmodified. Only γ_G itself is modified to take into account the two-loop correction. To the best of our knowledge, this would hold also at finite temperature.

if the topological structure of the SU(3) gauge group is made to be consistent with the theory. Very recently, this has been argued and demonstrated by Kharzeev and Levin [115] by taking into account the periodicity of the θ -vacuum [116] of the theory due to the compactness of the SU(3) gauge group. The recent work of Kharzeev and Levin indicates that the Gribov term can be physically interpreted as the topological susceptibility of pure Yang-Mills theory and that confinement is built into the gluon propagator in Eq. (2.25), indicating non-propagation and screening of color charges at long distances in the running coupling. This also reconciles with the original view Zwanziger had regarding γ_G being a statistical parameter [110].

2.6 Operator Product Expansion

In 1969, while dealing with the short distance behavior within strong interactions, Wilson proposed [117] that an ordinary product of two local fields A(X) and B(Y) can be expanded in the following form when the four vector Y is near X, as

$$A(X)B(Y) = \sum_{n} W_{n}(X - Y) O_{n}(X), \qquad (2.26)$$

where $O_n(X)$ are a set of local fields at X. The coefficient functions $W_n(X - Y)$, later termed as Wilson coefficients, involve powers of (X - Y). Though the complete expansion of Eq. (2.26) would require an infinite number of local fields, but upon restricting upto a finite order in (X - Y), the number of fields will be finite. This multipurpose proposal later became famous by the name of Operator Product Expansion.

Shifman-Vainshtein-Zakharov first argued [118, 119] that OPE is valid in presence of the non-perturbative effects [120]. By using OPE judiciously one can exploit both pertur-

bative and non-perturbative domains separately [121–123]. Unlike QED a favorable situation occurs particularly in QCD that allows us to do the power counting [124, 125]. OPE basically assumes a separation of large and short distance effects via condensates and Wilson coefficients. Also according to SVZ, the less effective nature of ordinary perturbation theory at relatively low invariant mass is a manifestation of the fact that nonperturbative vacuum condensates are appearing as power corrections in the OPE of a Green's function. So in view of OPE, in the large-momentum (short-distance) limit, a two point currentcurrent correlation function [118, 119, 126] can be expanded in terms of local composite operators and c-numbered Wilson coefficients as

$$C_{\mu\nu}(P) \stackrel{=}{_{z\to0}} i \int e^{iP\cdot Z} d^4 Z \langle \mathcal{T} \{ J_{\mu}(Z) J_{\nu}(0) \} \rangle$$
$$= \left(\frac{P_{\mu}P_{\nu}}{P^2} - g_{\mu\nu} \right) W(P^2, \nu^2) \langle O \rangle_D, \qquad (2.27)$$

provided $P^2 \gg \Lambda^2$, where Λ is the QCD scale and \mathcal{T} is the time ordered product. D is the dimension of the composite operators (condensates) $\langle O \rangle$ and those may have non-zero expectation values which are absent to all orders in perturbation theory. ν is a scale that separates long and short distance dynamics. The power corrections appear through the Wilson coefficients W that contain all information about large momentum (short distance) physics above the scale ν , implying that those are free from any infrared and nonperturbative long distance effects. We note that for computing a correlator in vacuum(medium) one should first calculate it in a background of quark and gluonic fields and then average it with respect to these fields in the vacuum(medium) to incorporate the power corrections through relevant condensates. This is precisely the procedure we will follow in chapter 3.

2.7 Fermions in presence of constant magnetic fields

The Dirac Lagrangian density for fermions in a constant magnetic field B, anisotropic along the z direction, has the following form,

$$\mathcal{L}_{\text{Dirac}} = \sum_{f} \bar{\psi}_{f} \left(i \tilde{D} - m_{f} \right) \psi_{f}, \qquad (2.28)$$

where²

$$\tilde{D}_{\mu} = \partial_{\mu} + iq_f A_{\mu}^{\text{ext}}, \qquad (2.29)$$

where q_f is the absolute charge of the fermion. The external gauge field A is given by

$$A_{\mu}^{\text{ext}} = \frac{B}{2} (0, -y, x, 0) \qquad \text{Symmetric gauge,}$$
$$= B (0, -y, 0, 0) \qquad \text{Landau gauge.} \qquad (2.30)$$

The equation of motion for ψ can be deduced from Eq. (2.28), using

$$\frac{\partial \mathcal{L}}{\partial \bar{\psi}} - \partial_{\mu} \left(\frac{\partial \mathcal{L}}{\partial \left(\partial_{\mu} \bar{\psi} \right)} \right) = 0, \qquad (2.31)$$

as

$$\left(i\partial - q_f A^{\text{ext}} - m_f\right)\psi_f = 0.$$
(2.32)

Now, choosing stationary state solution for the wave function ψ_f and putting the value

 $^{{}^{2}\}tilde{D}_{\mu}$ is not to be confused with the D_{μ} used in Eq. (2.1).

of $A_{\mu}^{\rm ext}$ from Eq. (2.30), one can get the energy spectrum as

$$E_n(p_z) = \pm \sqrt{p_z^2 + m_f^2 + 2nq_f B}$$
(2.33)

where n = 0, 1, 2, ... are known as the degenerate Landau levels. As seen from Eq. (2.33), the transverse momenta p_x and p_y become quantized, in presence of an anisotropic magnetic field along the z direction. The situation is pictorially depicted in Fig. 2.5. So, a fermion in the lowest Landau level will be quantized along the transverse direction, represented by the circle with the lowest radius among the concentric circles depicting the other Landau levels. These Landau levels can affect the quantum fluctuations of the charged fermions in the Dirac sea at T = 0 and thermal fluctuations at $T \neq 0$. We shall discuss more about Landau levels in chapter 5.

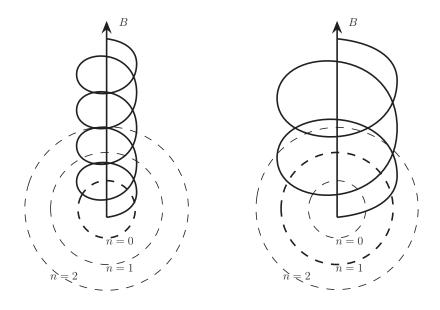


Figure 2.5: Orientation of Landau levels in presence of a magnetic field.

2.8 Correlation function and Spectral function

Correlation generally means a mutual relationship between multiple things. For our purpose, correlation functions are such kind of Green's functions which describe how microscopic variables co-vary with response to one another. A CF in coordinate space $(X \equiv (t, \vec{x}))$ can be represented as

$$C_{AB}(X) = \langle \mathcal{T}\hat{A}(X)\hat{B}(0)\rangle = \int \frac{d^4Q}{(2\pi)^4} e^{iQ\cdot X} C_{AB}(Q), \qquad (2.34)$$

where \mathcal{T} is the time ordering between the operators \hat{A} and \hat{B} .

The vacuum properties of any particle changes while propagating through medium. Be it hot and dense medium or magnetized medium or both, its dispersion properties get modified via new attributes due to the presence of the medium. CF are extensively used in several branches of physics because all the modifications arising due to the presence of a medium are reflected in the CF of that particle. There are various kinds of CF in the literature. But we will extensively use the current-current CF which is directly related to most of the observables that will be computed in this thesis to characterize QGP. As we know, a many particle system can be characterized by studying both its static and dynamic properties. Static properties like the thermodynamic functions can be computed from the QCD equation of state itself. But to study the dynamical properties of such systems one typically provides an external perturbation to disturb the system slightly from equilibrium and correspondingly studies both the quantum fluctuations at T = 0 and thermal fluctuations at $T \neq 0$. Both of these fluctuations are related to various current-current CF. At finite temperature the current-current CF is given by

$$C(t,\vec{x}) = \langle \mathcal{T}J(t,\vec{x})J^{\dagger}(0,\vec{0}) \rangle_{\beta} = iT \sum_{q_0} \int \frac{d^3q}{(2\pi)^3} e^{iq_0t - i\vec{q}\cdot\vec{x}} C(q_0,\vec{q}),$$
(2.35)

where $J(t, \vec{x}) = \bar{\psi}(t, \vec{x})\Gamma\psi(t, \vec{x})$ with $\Gamma = 1, \gamma_5, \gamma_\mu$ and $\gamma_\mu\gamma_5$ for scalar, pseudoscalar, vector and pseudovector channels respectively. $\langle \rangle_\beta$ represents the thermal average. In Euclidean space putting $t = i\tau$ and $q_0 = i\omega_n$ we obtain

$$C(\tau, \vec{x}) = T \sum_{\omega_n} \int \frac{d^3 q}{(2\pi)^3} e^{-i(\omega_n \tau + \vec{q} \cdot \vec{x})} C(i\omega_n, \vec{q}),$$
(2.36)

Fourier transform of which yields

$$C(i\omega_n, \vec{q}) = \int_0^\beta d\tau \int d^3 \vec{x} \, e^{i(\omega_n \tau + \vec{q} \cdot \vec{x})} \langle \mathcal{T} J(\tau, \vec{x}) J^{\dagger}(0, \vec{0}) \rangle_\beta.$$
(2.37)

Using the Kramers-Kronig relation, one can relate the real and imaginary parts of a complex function. Thus, following Eq. (2.37) we can write down the momentum space currentcurrent CF as

$$\operatorname{Re} C(i\omega_n, \vec{q}) = \frac{1}{\pi} P\left(\int_{-\infty}^{\infty} d\omega \frac{\operatorname{Im} C(i\omega_n = \omega + i\epsilon, \vec{q})}{\omega - i\omega_n}\right), \qquad (2.38)$$

where P represents the Cauchy principle value. Now, with the help of Eq. (2.38) and writing $C(i\omega_n, \vec{q})$ instead of Re $C(i\omega_n, \vec{q})$, we get the spectral representation of the momentum space current-current CF as

$$C(i\omega_n, \vec{q}) = -\int_{-\infty}^{\infty} d\omega \frac{\rho(\omega, \vec{q})}{i\omega_n - \omega}.$$
(2.39)

Here $\rho(\omega, \vec{q})$ is called the spectral function, which is extracted from the momentum space correlator by analytic continuation and can be defined as the following

$$\rho(\omega, \vec{q}) = \frac{1}{\pi} \operatorname{Im} C(i\omega_n = \omega + i\epsilon, \vec{q}), \qquad (2.40)$$

identifying spectral function as the discontinuity or the imaginary part of a CF. As we know that in zero temperature imaginary parts play a crucial role in evaluating the decay rates. Likewise in medium by evaluating the discontinuities of a particular current-current CF, a SF generally carries all the information about the hadronic spectrum, coupled to the aforementioned current. This is the reason why SF is related with various physical quantities in hot and dense medium, like DPR, photon production, various susceptibilities, transport coefficients and damping rates. Importance of SF will be more and more lucid with the advancement of this dissertation.

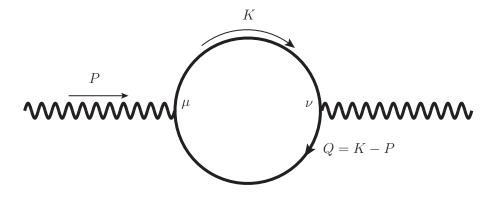


Figure 2.6: One loop photon self energy diagram. The wavy line corresponds to photon.

The computation of SF is easily handled in the perturbative QCD using the Feynman diagrams. As a demonstration, in Fig 2.6 the electromagnetic polarization tensor or the one loop self energy diagram for photon is shown. In one loop level in QED it can be expressed

as

$$\Pi_{\mu\nu}(P) = -i\sum_{f} q_f^2 \int \frac{d^4K}{(2\pi)^4} \operatorname{Tr}_c\left[\gamma_{\mu}S(K)\gamma_{\nu}S(Q)\right], \qquad (2.41)$$

where P is the external momentum, K and Q = K - P are the loop momenta. Tr_c represents both color and Dirac traces whereas the \sum_{f} is over flavor.

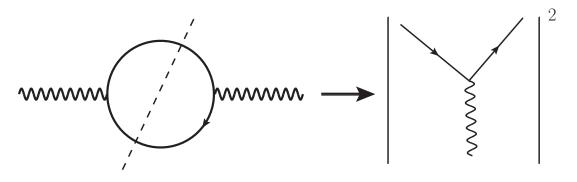


Figure 2.7: Discontinuity of one loop photon self energy diagram, from which the information about hadronic spectrum can be extracted.

The two point current-current CF $C_{\mu\nu}(P)$ is related to photon self-energy as

$$q_f^2 C_{\mu\nu}(P) = \Pi_{\mu\nu}(P),$$
 (2.42)

with q_f is the electric charge of a given quark flavor f. The electromagnetic spectral function for a given flavor f, $\rho_f(P)$, is extracted from the timelike discontinuity of the two point correlation function $C^{\mu}_{\mu}(P)$ as

$$\rho_f(P) = \frac{1}{\pi} \operatorname{Im} \left(C^{\mu}_{\mu}(P) \right)_f = \frac{1}{\pi} \operatorname{Im} \left(\Pi^{\mu}_{\mu}(P) \right)_f / q_f^2,$$
(2.43)

which is shown in Fig 2.7. It is also very clear from Fig. 2.7, how the spectral function can be used as an information carrier of the hadronic sector of any process.

However in LQCD the situation is quite different. Unfortunately the lattice techniques are solely applicable in Euclidean spacetime, while the spectral function is an inherently Minkowskian object. Though it can be obtained from the Euclidean correlator in principle, but the process of analytic continuation in the regime of lattice is ill-defined due to limited set of data. Because of this complication, in LQCD the spectral function is not defined by Eq. (2.40). Instead they proceed by the evaluation of Euclidean CF in the following way :

$$C(i\omega_n, \vec{q}) = \int_{-\infty}^{\infty} d\omega \frac{\rho(\omega, \vec{q})}{\omega - i\omega_n} = \int_{-\infty}^{\infty} d\omega \ \rho(\omega, \vec{q}) \ (1 + n_B(\omega)) \frac{e^{-\beta\omega} - 1}{i\omega_n - \omega}.$$
 (2.44)

For bosons $\omega_n = 2n\pi T$ and one can further write

$$C(i\omega_{n},\vec{q}) = \int_{-\infty}^{\infty} d\omega \ \rho(\omega,\vec{q}) \ (1+n_{B}(\omega)) \frac{e^{\beta(i\omega_{n}-\omega)}-1}{i\omega_{n}-\omega}$$
$$= \int_{0}^{\beta} d\tau' e^{i\omega_{n}\tau'} \int_{-\infty}^{\infty} d\omega \ \rho(\omega,\vec{q}) \ (1+n_{B}(\omega)) e^{-\omega\tau'}.$$
(2.45)

Now, Fourier transform of the temporal part yields

$$C(\tau, \vec{q}) = T \sum_{n=-\infty}^{\infty} C(i\omega_n, \vec{q}) e^{-i\omega_n \tau}$$

=
$$\int_{-\infty}^{\infty} d\omega \ \rho(\omega, \vec{q}) \ (1 + n_B(\omega)) \int_{0}^{\beta} d\tau' \delta(\tau' - \tau) e^{-\omega\tau'}$$

=
$$\int_{-\infty}^{\infty} d\omega \ \rho(\omega, \vec{q}) \ (1 + n_B(\omega)) e^{-\omega\tau}.$$
 (2.46)

After breaking the limits in Eq. (2.46) and some straightforward mathematical manipulation one can get

$$C(\tau, \vec{q}) = \int_{-\infty}^{\infty} d\omega \ \rho(\omega, \vec{q}) \ \frac{\cosh\left(\omega(\tau - \beta/2)\right)}{\sinh\left(\omega\beta/2\right)}.$$
(2.47)

Eq. (2.47) is then inverted to extract the SF vis-a-vis the spectral properties using a probabilistic Maximum Entropy method [21,22], which is also to some extent error prone [127]. MEM requires an ansatz for the spectral function and hence lower energy part of the spectral function becomes Ansatz dependent. More discussion about the LQCD calculations of spectral properties will be discussed in section 2.12.

2.9 Importance of DPR

As we know from the HIC timeline shown in Fig. 1.5, that the locally equilibrated plasma is short-lived in the collision. However, there are always some initial or final state interactions that may contaminate an observable one is interested in. In this respect the electromagnetic emissivity of the plasma in the form of real or virtual photon is particularly important. After a quark interacts with its antiparticle, real or virtual photos are created in the plasma. Real photon escapes unperturbed and virtual photon decays into a dilepton in the process. The momentum distribution of the dilepton depends on the momentum distribution of the quark and the antiquark which is eventually governed by the thermodynamic condition of the plasma. So the dilepton carries information about the transient plasma state at the moment of their production. Again, since the produced dilepton are colorless and interact only through the electromagnetic interaction their mean free path become quite large. So, it is very less probable that they would suffer further collisions after they are produced. The very fact that they do not suffer from final state interactions and carry least contaminated information of the local equilibrium makes real or virtual photon production a desirable candidate for studying QGP. This is why, the DPR from QGP phase has been studied vividly in the last three decades [18, 26, 32, 49, 52, 56, 86, 128–151].

Even though the lepton pairs behave as free particles after production, they are produced in every stage of the collisions. So, disentangling the particular set of dileptons which originate from the QGP phase is quite tricky. To avoid this hindrance one usually talks about the total DPR all through the collision time. Thus ideally the observable to characterize QGP is the Dilepton spectrum which hydrodynamically takes care of the spacetime evolution of the DPR through the whole range of collision. But discussion of the dilepton spectrum is out of the scope of this dissertation and hence we will focus solely on the DPR in QGP phase in this thesis.

2.10 Formulation of DPR

Previously in section 1.5 we made a statement that the DPR [18] is directly related to the spectral function of the electromagnetic CF. In this section we will frame that relation.

In Fig. 2.8 a dilepton production process is shown. During the collision of two heavy nuclei, a quark (q) and an antiquark (\bar{q}) interact to produce a virtual photon γ^* , which in turn produces a $l\bar{l}$ pair as dilepton. The transition amplitude (Fig. 2.8) from an initial state I, composed of quarks and gluons to a final state F of similar composition, along with the emission of a dilepton $l(P_1)$ and $\bar{l}(P_2)$ is given as

$$\langle F, l(P_1), \overline{l}(P_2)|S|I\rangle,$$
(2.48)

where the scattering matrix operator S is given by the interaction Lagrangian

$$\mathcal{L}_{\text{int}} = \left(J_l^{\mu}(X) + J_q^{\mu}(X)\right) A_{\mu}(X), \qquad (2.49)$$

of lepton and quark currents coupled to the electromagnetic field $A_{\mu}(X)$. This eventually yields

$$\langle F, l(P_1), \bar{l}(P_2) | S | I \rangle = \frac{e_0 \bar{u}(P_2) \gamma_\mu v(P_1)}{V \sqrt{4E_1 E_2}} \int d^4 X e^{iQ \cdot X} \langle F | A^\mu(X) | I \rangle,$$
 (2.50)

where e_0 is the unrenormalized charge and $\bar{u}(P_2)(v(P_1))$ represents the incoming (outgoing) antilepton (leptons) in Fig. 2.8.

In ultra relativistic HIC the process of dilepton production rapidly thermalizes within a very short period of time. Thermalization discards the possibility of a single specific initial state and proposes an ensemble average over all possible initial states, each weighted by a Boltzmann factor. For high energetic dileptons produced by a single virtual photon with energy $q_0 = E_1 + E_2$ and spatial momentum $q = p_1 + p_2$, the thermally averaged dilepton multiplicity in the local rest frame of the plasma is given by

$$N = \sum_{I} \sum_{F} |\langle F, l(P_1), \bar{l}(P_2) | S | I \rangle|^2 \frac{e^{-\beta q_0}}{Z} \frac{V d^3 p_1}{(2\pi)^3} \frac{V d^3 p_2}{(2\pi)^3},$$
(2.51)

where, $Z = \text{Tr} \left[e^{-\beta H} \right]$ is the canonical partition function. Now, after some straightforward mathematical steps following Eq. (2.50) and Eq. (2.51), the dilepton multiplicity per unit space-time volume can be obtained as [129]

$$\frac{dN}{d^4X} = 2\pi e^2 e^{-\beta q_0} L_{\mu\nu} \rho^{\mu\nu} \frac{d^3 p_1}{(2\pi)^3 E_1} \frac{d^3 p_2}{(2\pi)^3 E_2}.$$
(2.52)

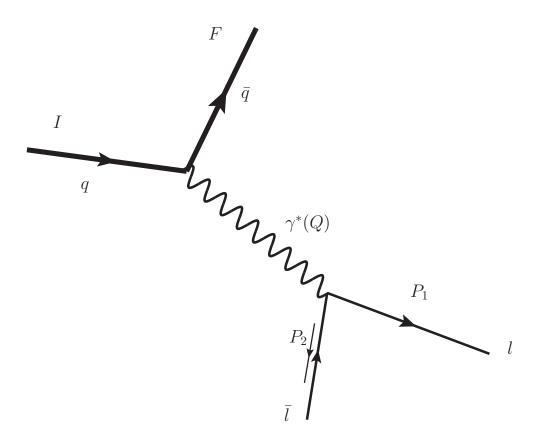


Figure 2.8: Dilepton production amplitude in QGP phase. The states I and F consist of quarks, while $l\bar{l}$ is a dilepton. The wavy line corresponds to photon.

As expected from Fig. 2.8, the multiplicity consists of a hadronic part $\rho^{\mu\nu}$, a leptonic part $L_{\mu\nu}$ and a phase space part. The hadronic part is given by,

$$\rho^{\mu\nu}(q_0, \mathbf{q}) = -\frac{1}{\pi} \frac{e^{\beta q_0}}{e^{\beta q_0} - 1} \operatorname{Im} \left[D_R^{\mu\nu}(q_0, \mathbf{q}) \right] \\
\equiv -\frac{1}{\pi} \frac{e^{\beta q_0}}{e^{\beta q_0} - 1} \frac{e_e^2}{Q^4} \operatorname{Im} \left[C^{\mu\nu}(q_0, \mathbf{q}) \right],$$
(2.53)

where $C^{\mu\nu}$ is the photonic two point current-current CF, whereas $D_R^{\mu\nu}$ represents the photon propagator and they are related by the well known Dyson-Schwinger equation. [129, 130]. Also the notation e_e^2 represents the effective charge of the system. Again, the leptonic part is given by the spin sum over the Dirac spinors as

$$L_{\mu\nu} = \frac{1}{4} \operatorname{Tr} \left[\bar{u}(P_2) \gamma_{\mu} v(P_1) \bar{v}(P_1) \gamma_{\nu} u(P_2) \right]$$

= $P_{1\mu} P_{2\nu} + P_{1\nu} P_{2\mu} - (P_1 \cdot P_2 + m_l^2) g_{\mu\nu}.$ (2.54)

So, putting together the hadronic and the leptonic part, the expression for the dilepton multiplicity comes out to be

$$\frac{dN}{d^4X} = 2\pi e^2 e^{-\beta q_0} L_{\mu\nu} \rho^{\mu\nu} \frac{d^3 p_1}{(2\pi)^3 E_1} \frac{d^3 p_2}{(2\pi)^3 E_2}
= 2\pi e^2 e^{-\beta q_0} \int d^4 Q \delta^4 (P_1 + P_2 - Q) L_{\mu\nu} \rho^{\mu\nu} \frac{d^3 p_1}{(2\pi)^3 E_1} \frac{d^3 p_2}{(2\pi)^3 E_2}.$$
(2.55)

After getting the expression of dilepton multiplicity, now the differential DPR can be obtained by differentiating the multiplicity by the four momentum Q of the virtual photon γ^* and is expressed as

$$\frac{dN}{d^4 X d^4 Q} = 2\pi e^2 e^{-\beta q_0} \rho^{\mu\nu} \int \frac{d^3 p_1}{(2\pi)^3 E_1} \frac{d^3 p_2}{(2\pi)^3 E_2} \delta^4 (P_1 + P_2 - Q) L_{\mu\nu},
= \frac{\alpha_{\rm em}}{8\pi^4} e^{-\beta q_0} \rho^{\mu\nu} I_{\mu\nu},$$
(2.56)

where,

$$I_{\mu\nu}(Q) = \int \frac{d^3p_1}{E1} \int \frac{d^3p_2}{E2} \,\delta^4(P_1 + P_2 - Q)L_{\mu\nu}, \qquad (2.57)$$

and $\alpha_{\mathrm em}$ is the electromagnetic fine structure constant.

The evaluation of the integral $I_{\mu\nu}$ for nonzero leptonic mass is done in the Appendix A. As throughout this dissertation we will work with massless leptons, here we present the

expression of $I_{\mu\nu}$ for $m_l = 0$ as

$$I_{\mu\nu}(Q)\Big|_{m_l=0} = \frac{2\pi}{3} \left(Q_{\mu}Q_{\nu} - Q^2 g_{\mu\nu} \right)$$
(2.58)

Now, putting the expression of 2.56, we obtain the finite temperature differential DPR as

$$\frac{dN}{d^{4}Xd^{4}Q} = \frac{\alpha_{\rm em}}{8\pi^{4}}e^{-\beta q_{0}}\rho^{\mu\nu}\frac{2\pi}{3}\left(Q_{\mu}Q_{\nu}-Q^{2}g_{\mu\nu}\right)
= \frac{\alpha_{\rm em}}{12\pi^{3}}e^{-\beta q_{0}}\rho^{\mu\nu}\left(Q_{\mu}Q_{\nu}-Q^{2}g_{\mu\nu}\right)
= \frac{\alpha_{\rm em}}{12\pi^{3}}\frac{e_{e}^{2}}{e^{\beta q_{0}}-1}\frac{\left(Q^{2}g_{\mu\nu}-Q_{\mu}Q_{\nu}\right)}{Q^{4}}\left(\frac{1}{\pi}\mathrm{Im}\left[C^{\mu\nu}(q_{0},\mathbf{q})\right]\right)
= \frac{\alpha_{\rm em}e_{e}^{2}}{12\pi^{3}}\frac{n_{B}(q_{0})}{Q^{2}}\left(\frac{1}{\pi}\mathrm{Im}\left[C_{\mu}^{\mu}(q_{0},\mathbf{q})\right]\right)$$
(2.59)

The invariant mass of the lepton pair is $M^2 = Q^2 = q_0^2 - q^2$. The dilepton rate in Eq. (2.59) is valid only at leading order in α_{em} but to all orders in strong coupling constant α_s . The lepton masses are neglected in Eq. (2.59).

Now if we consider a two-flavor case, $N_f = 2$,

$$e_{e}^{2} = \frac{1}{N_{f}} \sum_{f} e_{f}^{2} = \frac{5}{18} e^{2} = \frac{5 \times 4\pi \alpha_{\rm em}}{18}.$$

$$\therefore \frac{dN}{d^{4}X d^{4}Q} = \frac{5\alpha_{\rm em}^{2}}{54\pi^{2}} \frac{n_{B}(q_{0})}{M^{2}} \left(\frac{1}{\pi} {\rm Im} \left[C_{\mu}^{\mu}(q_{0}, \mathbf{q})\right]\right).$$
(2.60)

2.11 Dilepton rate in presence of strong external constant magnetic field

As mentioned in chapter 1, in non-central HIC an anisotropic magnetic field is expected to be generated in the direction perpendicular to the reaction plane, due to the relative motion of the heavy-ions themselves (participants and spectators). In chapter 5 of this thesis the electromagnetic spectral properties of a hot magnetized medium will be explicitly discussed. As a stepping stone to that computation, the modification in DPR in the presence of an external magnetic field will be discussed in this section. The dilepton production from a magnetized hot and dense matter can generally be dealt with three different scenarios [144, 145]:

- Only the quarks move in a magnetized medium but not the final lepton pairs,
- Both quarks and leptons move in a magnetized medium,
- Only the final lepton pairs move in the magnetic field.

Based on our recent effort Ref [32], we discuss below all three cases one by one.

2.11.1 Quarks move in a magnetized medium but not the final lepton pairs

The first case is shown in Fig. 2.9. We hereby emphasize that this scenario is interesting and extremely relevant to noncentral heavy-ion collisions, especially for the scenario of fast decaying magnetic field [30, 31] and also for lepton pairs produced late or at the edges of

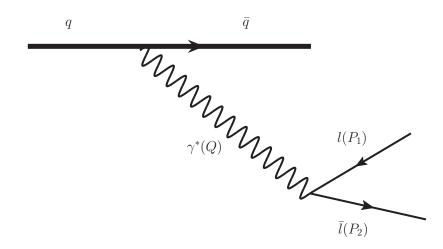


Figure 2.9: Dilepton production when quarks move in a magnetized medium but lepton pairs remain unmagnetized. Bold fermionic line represents magnetized quarks.

hot and dense magnetized medium so that they are unaffected by the magnetic field. In this scenario only the hadronic part $\rho^{\mu\nu}$ in Eq. (2.52) will be modified by the background constant magnetic field whereas the leptonic tensor $L_{\mu\nu}$ and the phase space factors will remain unaffected. So, the dilepton rate for massless ($m_l = 0$) leptons can then be written from Eq. (2.59) as [32]

$$\frac{dN^m}{d^4 X d^4 Q} = \frac{\alpha_{\rm em} e_e^2}{12\pi^3} \frac{n_B(q_0)}{Q^2} \left(\frac{1}{\pi} {\rm Im} \left[\tilde{C}^{\mu}_{\mu}(Q_{\scriptscriptstyle \parallel}, Q_{\perp}) \right] \right),$$
(2.61)

where $\tilde{C}(Q_{\parallel}, Q_{\perp})$ represent the modified CF in presence of external anisotropic magnetic field. Detailed computations of the modification in CF for the case of both strongly and weakly magnetized hot medium are discussed in chapter 5.

2.11.2 Both quark and lepton move in magnetized medium

This scenario, shown in Fig. 2.10, is expected to be the most general one. To consider

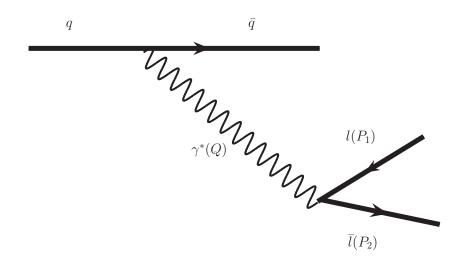


Figure 2.10: Dilepton production when both quarks and the final lepton pair move in a magnetized medium. Bold fermionic line represents magnetized quarks and lepton pair.

such a scenario the usual DPR given in Eq. (2.59) has to be supplemented with the appropriate modification of the hadronic and leptonic tensor along with the phase space factors in a magnetized medium. Later in chapter 5 this scenario will be dealt with sufficiently strong magnetic field, which focuses only on the lowest landau level. So, in this subsection though we will briefly outline the modifications in the DPR for any landau level, but for simplicity the explicit calculation will be done only for LLL. We list below all the required modifications

• The phase space factor in presence of magnetized medium gets modified as

$$\frac{d^3p}{(2\pi)^3E} \rightarrow \frac{|eB|}{(2\pi)^2} \sum_{n=0}^{\infty} \frac{dp_z}{E}.$$
(2.62)

where $d^2 P_{\perp} = 2\pi |eB|$, *e* is the electric charge of the lepton and $\sum_{n=0}^{\infty}$ is over all the landau levels. For strong magnetic field one is confined within LLL and n = 0 only. The factor $|eB|/(2\pi)^2$ is the density of states in the transverse direction and true for

LLL [152].

- In presence of constant magnetic field the spin of fermions is aligned along the field direction and the usual Dirac spinors u(P) and v(P) in Eq. (2.54) get modified [152, 153] by \$\mathcal{P}_n u(\tilde{P})\$ and \$\mathcal{P}_n v(\tilde{P})\$ with \$\tilde{P}^{\mu} = (p^0, 0, 0, p^3)\$. \$\mathcal{P}_n\$ is the projection operator at the nth LL. For LLL it takes a simple form

$$\mathcal{P}_0 = \frac{1 - i\gamma_1\gamma_2}{2}.$$
 (2.63)

Now, the modification in the leptonic part in presence of a strong magnetic field can be carried out as

$$\begin{split} L^m_{\mu\nu} &= \frac{1}{4} \sum_{\text{spins}} \text{Tr} \left[\bar{u}(\tilde{P}_2) \mathcal{P}_0 \gamma_{\mu} \mathcal{P}_0 v(\tilde{P}_1) \bar{v}(\tilde{P}_1) \mathcal{P}_0 \gamma_{\nu} \mathcal{P}_0 u(\tilde{P}_2) \right] \\ &= \frac{1}{4} \text{Tr} \Big[(\vec{P}_1 + m_l) \left(\frac{1 - i \gamma_1 \gamma_2}{2} \right) \gamma_{\mu} \left(\frac{1 - i \gamma_1 \gamma_2}{2} \right) \times \\ & (\vec{P}_2 - m_l) \left(\frac{1 - i \gamma_1 \gamma_2}{2} \right) \gamma_{\nu} \left(\frac{1 - i \gamma_1 \gamma_2}{2} \right) \Big] \\ &= \frac{1}{2} \Big[P^{\shortparallel}_{1\mu} P^{\shortparallel}_{2\nu} + P^{\shortparallel}_{1\nu} P^{\shortparallel}_{2\mu} - ((P_1 \cdot P_2)_{\shortparallel} + m_l^2) (g^{\shortparallel}_{\mu\nu} - g^{\perp}_{\mu\nu} - g_{1\mu} g_{1\nu} - g_{2\mu} g_{2\nu}) \Big] \,. \end{split}$$

• Similarly as in the previous section here also we define an integral as

$$I_{\mu\nu}^{m}(Q) = \int \frac{d^{3}p_{1}}{2E1} \int \frac{d^{3}p_{2}}{E2} \,\delta^{4}(P_{1}+P_{2}-Q) \times \left[P_{1\mu}^{\mu}P_{2\nu}^{\mu}+P_{1\nu}^{\mu}P_{2\mu}^{\mu}-((P_{1}\cdot P_{2})_{\mu}+m_{l}^{2})(g_{\mu\nu}^{\mu}-g_{\mu\nu}^{\perp}-g_{1\mu}g_{1\nu}-g_{2\mu}g_{2\nu})\right].$$
(2.64)

The evaluation of this integral is done in Appendix B yielding

$$I_{\mu\nu}^{m}(Q) = \frac{4\pi}{(Q_{\parallel}^{2})^{2}} F_{2}(m_{l}, Q_{\parallel}^{2}) \left(Q_{\mu}^{\parallel} Q_{\nu}^{\parallel} - Q_{\parallel}^{2} g_{\mu\nu}^{\parallel} \right), \qquad (2.65)$$

where from Appendix **B** we know that

$$F_2(m_l, Q_{\scriptscriptstyle \parallel}^2) = |eB|m_l^2 \left(1 - \frac{4m_l^2}{Q_{\scriptscriptstyle \parallel}^2}\right)^{-\frac{1}{2}}.$$
(2.66)

Putting all these together, we finally obtain the dilepton production rate from Eq. (2.59) for LLL as [32]

$$\frac{dN^m}{d^4 X d^4 Q} = \frac{\alpha_{\rm em} e_e^2}{2\pi^3} \frac{n_B(q_0)}{Q_{\scriptscriptstyle \parallel}^2 Q^4} F_2(m_l, Q_{\scriptscriptstyle \parallel}^2) \left(\frac{1}{\pi} {\rm Im}\left[\tilde{C}^{\mu}_{\mu}(Q_{\scriptscriptstyle \parallel}, Q_{\perp})\right]\right).$$
(2.67)

2.11.3 Only the final lepton pairs move in the magnetic field

Fig. 2.11 represents the final scenario. The production rate for this relatively rare case requires modification of the leptonic tensor in a magnetized medium but the hadronic part vis-a-vis the CF remains unmagnetized. Since we have already discussed the most general case, now it can easily be obtained as

$$\frac{dN^m}{d^4 X d^4 Q} = \frac{\alpha_{\rm em} e_e^2}{2\pi^3} \frac{n_B(q_0)}{Q_{\scriptscriptstyle \parallel}^2 Q^4} F_2(m_l, Q_{\scriptscriptstyle \parallel}^2) \left(\frac{1}{\pi} {\rm Im} \left[C_{\mu}^{\mu}(Q)\right]\right).$$
(2.68)

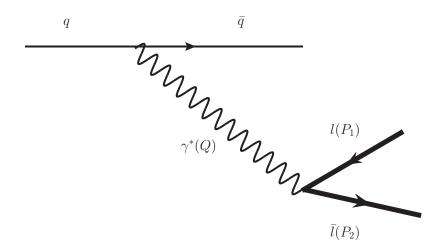


Figure 2.11: Dilepton production when quarks remain unmagnetized but the final lepton pair move in a magnetized medium. Bold fermionic line represents magnetized lepton pair.

2.12 Evaluation of DPR

After providing a basic introduction to DPR in the three previous sections (2.9, 2.10 and 2.11), in this section, different ways of evaluating DPR will be discussed. Here we would also like to mention that the next three chapters (chapter 3, 4 and 5) of this thesis will be devoted to detailed computation of DPR via three different methods under three different circumstances.

As explicitly stated in section 2.9, dileptons are produced in every stage of HIC. One of the ways to differentiate between them from the final yield is to classify them with respect to their invariant mass M. The high mass dileptons are mostly produced due to collision between hard partons and they are not particularly very informative about QGP. This is because the Drell-Yan processes [19] and charmonium decays [20, 154] are the major processes in that regime. On the other hand the low mass dilepton production is enhanced [155] compared to all known sources of electromagnetic decay of the hadronic

particles and the contribution of a radiating QGP. So, the low mass dileptons ($\leq 1 \text{ GeV}$) possibly indicate, some nonhadronic sources and the intricacies are discussed in the literature in a more phenomenological way [56, 86, 142]. There also exists dilepton production [156] in the intermediate range of invariant mass (say 1 – 3 GeV) with optimized contribution from the QGP phase, which is not dominated by hadronic processes, but still can be treated via perturbative methods. We emphasize that the higher order perturbative calculations [139, 149–151] of the dilepton rate do not converge in a small strong coupling (g) limit. This is because the temperatures attained in recent heavy-ion collisions are not so high to make perturbative calculations applicable. However, the leading order perturbative duark-antiquark annihilation is the only dilepton rate from the QGP phase that has been used extensively in the literature. Nevertheless, this contribution is very appropriate at large invariant mass but not in low and intermediate invariant mass. In this mass regime one expects that the nonperturbative contributions could be important and substantial.

The non-perturbative effects of QCD are taken care of by the LQCD computations. As mentioned in chapter 1, LQCD has very reliably computed the nonperturbative effects associated with the bulk properties (thermodynamics and conserved density fluctuations) of the deconfined phase, around and above the pseudocritical transition temperature. Efforts have also been made in lattice within the quenched approximation of QCD [49–53, 141] and in full QCD [157, 158] for studying the structure of vector correlation functions and their spectral representations as discussed in section 2.8. Nevertheless, such studies have provided *only* critically needed information about various transport coefficients both at zero [50, 51] and finite [53] momentum, and the thermal dilepton rate [49, 52, 141]. Employing a free-field spectral function as an ansatz, the spectral function in the quenched approximation of QCD was obtained earlier and found to approach zero in the low-energy limit [52]. In the same work, the authors found that the lattice dilepton rate approached

zero at low invariant masses [52]. In a more recent LQCD calculation with larger lattice size, the authors used a Breit-Wigner form for low-energies plus a free-field form for highenergies as their ansatz for the spectral function [49]. The low-energy BW form of their ansatz gave a finite low-energy spectral function and low-mass dilepton rate. Nevertheless, the above discussion indicates that because of its limitations the computation of low and intermediate mass dilepton rate in LQCD is indeed a difficult task and it is also not very clear if there are structures in the low-mass dilepton rate similar to those found in the HTLpt calculation [18].

Given the uncertainty associated with lattice computation of dynamical quantities, e.g. spectral functions, dilepton rate, and transport coefficients, it is desirable to have some alternative approaches to evaluate the DPR as well as include the non-perturbative effects that can be handled analytically in a similar way as in resummed perturbation theory. A few such approaches are available in the literature: one approach is a semi-empirical way to incorporate non-perturbative aspects by introducing a gluon condensate in combination with the Green's functions in momentum space, which has been proposed in e.g. Refs. [159–164]. An important aspect of the phase structure of QCD is to understand the effects of different condensates, which serve as order parameters of the broken symmetry phase. These condensates are non-perturbative in nature and their connection with bulk properties of QCD matter is provided by LQCD. The gluon condensate has a potentially substantial impact on the bulk properties, e.g., on the equation of state of QCD matter, compared to the quark condensate. In this approach, the effective *n*-point functions are related by Slavnov-Taylor identities which contain gluon condensates in the deconfined phase as hinted from lattice measurements in pure-glue QCD [165]. The dispersion relations with dimension-four gluon condensates in medium exhibit two massive modes [159] (a normal quark mode and a plasmino mode) similar to HTL quark dispersion relations. This feature

leads to sharp structures (van Hove singularities, energy gap, etc.) in the dilepton production rates [140, 161] at zero momentum, qualitatively similar to the HTLpt rate [18]. In chapter 3 a similar approach will be applied to incorporate the non-perturbative effects via dimension-four gluon and quark condensates within OPE to compute the intermediate mass DPR.

Using quenched LQCD, Refs. [166,167] calculated the Landau-gauge quark propagator and its corresponding spectral function by employing a two pole ansatz corresponding to a normal quark and a plasmino mode following the HTL dispersion relations [18]. In a very recent approach [168], a Schwinger-Dyson equation has been constructed with the aforementioned Landau-gauge propagator obtained using quenched LQCD [166, 167] and a vertex function related through ST identity. Using this setup the authors computed the dilepton rate from the deconfined phase and found that it has the characteristic van-Hove singularities but does not have an energy gap. In chapter 4 DPR will be evaluated following another such recent observation using the Gribov-Zwanzigor action to include the confining and nonperturbative effects in the gluon propagator.

2.13 QNS - some generalities

Apart from DPR or photon production, screening and fluctuations of conserved quantities have been considered as an important probe for the transient QGP Phase. In contrast with the hadronic phase, where charges are in integer units, in the deconfined QGP phase charges are associated with individual quarks in fractional units. This leads to the difference in charge fluctuations between the two phases, which are related to the corresponding susceptibilities. The QNS is of direct experimental relevance because it is related with the charge fluctuation of a system through the number fluctuation. It can be interpreted as the response of the conserved quark number density n, with infinitesimal variation in the quark chemical potentials $\mu + \delta \mu$. In QCD thermodynamics it is defined as the second order derivative of pressure \mathcal{P} with respect to quark chemical potential μ . But again, using the fluctuation-dissipation (FD) theorem, the QNS for a given quark flavor can also be defined from the time-time component of the current-current correlator in the vector channel [87, 88, 169–173].

The preceding discussion suggests the formulation of QNS in the following way. QNS can be generally expressed as

$$\chi_{q}(T) = \frac{\partial n}{\partial \mu} \bigg|_{\mu \to 0} = \frac{\partial^{2} \mathcal{P}}{\partial^{2} \mu} \bigg|_{\mu \to 0} = \int d^{4} X \langle J_{0}(0, \vec{x}) J_{0}(0, \vec{0}) \rangle$$
$$= \beta \int_{-\infty}^{\infty} \frac{d\omega}{2\pi} \frac{-2}{1 - e^{-\beta\omega}} \operatorname{Im} \Pi_{00}(\omega, \vec{0}), \qquad (2.69)$$

where J_0 is the temporal component of the vector current and Π_{00} is the time-time component of the vector correlator or self-energy with external four-momenta $Q \equiv (\omega, \vec{q})$. The above relation in Eq. (2.69) is known as the thermodynamic sum rule [172, 173] where the thermodynamic derivative with respect to the external source μ , is related to the time-time component of static correlation function in the vector channel. We will discuss more about QNS in chapter 7 where we will calculate it within HTLpt using the non-perturbative GZ action. CHAPTER 3

DILEPTON PRODUCTION RATE FROM QGP WITHIN OPERATOR PRODUCT EXPANSION IN D = 4

The main aim of the present chapter is to obtain the in-medium electromagnetic SF incorporating the power corrections within OPE in D = 4 dimension and analyze its effect on the thermal DPR from QGP. To obtain the in-medium electromagnetic SF one needs to calculate the two-point CF via OPE corresponding to the D = 4 gluonic and quark operators (condensates) in hot QCD medium. The power corrections appear in the spectral function through the nonanalytic behavior of the correlation function in powers of $P^{-D/2}$ (P is the external four momentum) or logarithms in the Wilson coefficients within OPE in D dimension. This chapter is based on *Power corrections to the electromagnetic spectral function and the dilepton rate in QCD plasma within operator product expansion in D=4* by Aritra Bandyopadhyay and Munshi G. Mustafa, **JHEP 1611 (2016) 183**.

3.1 Introduction

Over the last couple of decades, with the international efforts from the relativistic HIC experiments in SPS to LHC, we already have some profound signatures of the high temperature QGP. As we already know from chapter 1 and 2, DPR is one of them. The importance of having an alternative approach to include nonperturbative effects in DPR is explained earlier in section 2.12. It is well known that the QCD vacuum has a nontrivial structure consisting of non-perturbative fluctuations of the quark and gluonic fields. These fluctuations can be traced by a few phenomenological quantities, known as vacuum condensates [174]. In standard perturbation theory for simplicity one works with an apparent vacuum and the theory becomes less effective with relatively lower invariant mass. The vacuum expectation values of such condensates vanishes in the perturbation theory by definition. But in reality they are non-vanishing [23, 175] and thus the idea of the nonperturbative dynamics of QCD is signaled by the emergence of power corrections in physical observables through the inclusion of nonvanishing vacuum expectation values of local quark and gluonic operators such as the quark and gluon condensates. In present calculation we intend to compute the IM dilepton production using non-perturbative power corrections within the regime of OPE, the basics of which has already been discussed in section 2.6.

Before going into our calculation we would like to note the following points in OPE: The general and important issue in OPE is the separation of various scales. At finite temperature the heatbath introduces a scale T, and then OPE has three scales: Λ , T and Pbeside the factorization scale¹ ν . Based on this one can have² either (i) Λ and T soft but P

¹ One chooses the factorization scale ν as $\Lambda \sim T \lesssim \nu \ll P$ above which the state dependent fluctuations reside in the expectation values of the operators [176].

²We also note that there can be another one: Λ soft, P hard and T super-hard ($\Lambda < P << T$). In this case there is a double scale separation and one does not need it for OPE.

hard ($\Lambda \sim T < P$) or (ii) Λ soft but P and T hard ($\Lambda < P \sim T$).

- The general belief [177,178] is that the Wilson coefficients W(P², ν²) are c-numbered and remain same irrespective of the states considered. This means if one takes vacuum average ⟨····⟩₀ or thermal average ⟨····⟩_β of Eq.(2.27), the Wilson coefficient functions, W(P², ν²), remain temperature independent whereas the temperature dependence resides only in ⟨O⟩_β. In other words, OPE is an expansion in 1/P where P is the typical momentum scale. But thermal effects are essentially down by thermal factors exp(-P/T). For Λ ~ T < P, this does not contribute to any order in 1/P in OPE. It is like exp(-1/x) for which all coefficients in the Taylor expansion in x(= T/P) vanish.
- 2. There are also efforts to extend the OPE to a system with finite temperature [178–182]. At nonzero T the heatbath introduces perturbative contributions to the matrix element in OPE, ⟨O⟩_β in addition to the nonperturbative contributions of finite dimension composite operator. One needs to determine a temperature T ~ P above which the perturbative calculation of thermal corrections is reliable. Usually these perturbative thermal corrections are incorporated by making the Wilson coefficients temperature dependent through systematically resummed infinite order in the expansion that comes out to be ~ T (but not ~ gT). This means if one takes the thermal average of Eq.(2.27), then one requires contributions to infinite order in the expansion to get W's temperature dependent, and it becomes an expansion of Λ/P whereas the expansion in 1/(P/T) is already resummed [179]. Nevertheless, this resummation is appropriate when T ≥ P, but QCD sum rule approach may break down and lose its predictive power [180].

However, for low temperature ($\Lambda ~\sim~ T~<~P$) such resummation does not make

much sense. Thus for low T the temperature acts as an infrared effect and cannot change the Wilson coefficients. Since our calculation is intended for low temperature $(\pi T < P < \omega)$, the temperature dependence is only considered in the condensates based on the above point 1 vis-a-vis scale separation as in case (i).

The plan of the rest of this chapter is as follows. In section 3.2 we outline some generalities needed for the purpose. In sections 3.3 and 3.4 we discuss how in-medium quark and gluonic composite operators in D = 4, respectively, can be included in electromagnetic polarization diagram. We then obtain the two point correlators in terms of Wilson coefficients and those composite operators for the case of light quarks. We also demonstrate how the mass singularity appearing in the correlator is absorbed by using minimal subtraction via operator mixing. In section 3.5 we discuss about the thermal spectral function and its modification due to incorporation of leading order power correction, particularly in the range of intermediate invariant mass. As a spectral property the dilepton production is discussed in section 3.6 and we compare our results with some other known perturbative and nonperturbative results. Then we conclude in section 3.7.

3.2 Some generalities about composite operators

In this section some essential ingredients of the following calculation is briefly outlined. In usual notation the nonabelian field tensor in SU(3) is defined as

$$G^{a}_{\mu\nu} = \partial_{\mu}A^{a}_{\nu} - \partial_{\nu}A^{a}_{\mu} + gf^{abc}A^{b}_{\mu}A^{c}_{\nu},$$

$$G_{\mu\nu} = G^{a}_{\mu\nu}t^{a},$$

$$D_{\alpha} = \partial_{\alpha} - igt^{a}A^{a}_{\mu},$$
(3.1)

where a, b, c are color indices, t^a are the generators and $g_{\mu\nu} = \text{diag}(1, -1, -1, -1)$. Consequently in vacuum it satisfies the projection relation for composite operator

$$\left\langle G^a_{\mu\nu}(0)G^b_{\alpha\beta}(0)\right\rangle = \frac{1}{96}\delta^{ab}(g_{\mu\alpha}g_{\nu\beta} - g_{\mu\beta}g_{\nu\alpha})\left\langle G^c_{\rho\sigma}G^{c\ \rho\sigma}\right\rangle.$$
(3.2)

Choosing the Fock-Schwinger aka the fixed point gauge $(X^{\mu}A^{a}_{\mu}(X) = 0)$ for convenience, the gauge field $A^{a}_{\mu}(X)$ can be expressed easily in terms of gauge covariant quantities [124, 125, 183, 184] as

$$A_{\mu}(X) = \int_{0}^{1} \sigma \, d\sigma \, G_{\nu\mu}(\sigma X) X^{\nu} = \frac{1}{2} X^{\nu} G_{\nu\mu}(0) + \frac{1}{3} X^{\alpha} X^{\nu} D_{\alpha} G_{\nu\mu}(0) + \cdots ,$$

where first the gauge field G(y) has been Taylor expanded in the small σ limit and then the integration over σ has been performed. Now in momentum space it reads

$$A_{\mu}(K) = \int A_{\mu}(X)e^{iK\cdot X}d^{4}X$$

= $\frac{-i(2\pi)^{4}}{2}G_{\nu\mu}(0)\frac{\partial}{\partial K_{\nu}}\delta^{4}(K) + \frac{(-i)^{2}(2\pi)^{4}}{2}(D_{\alpha}G_{\nu\mu}(0))\frac{\partial^{2}}{\partial K_{\nu}\partial K_{\alpha}}\delta^{4}(K) + \cdots, (3.3)$

where each background gluon line will be associated with a momentum integration as we will see below. Using this one can now evaluate the effective quark propagator in presence of background gluon lines [124, 125] by expanding the number of gluon legs attached to the bare quark line as in Fig. 3.1. So, it can be written as

$$S_{\rm eff} = S_0 + S_1 + S_2 + \cdots, \qquad (3.4)$$

where the bare propagator for a quark with mass m reads as

$$S_0 = \frac{i}{\not{k} - m}.$$
(3.5)

With one gluon leg attached to the bare quark (Fig. 3.1) the expression reads as

$$S_{1} = \frac{-i}{\not{k} - m} \int \frac{d^{4}l_{1}}{(2\pi)^{4}} \frac{\not{A}(l_{1})}{\not{k} - l_{1} - m}$$

$$= -\frac{i}{4}gt^{a}G^{a}_{\mu\nu}(0)\frac{1}{(K^{2} - m^{2})^{2}} \{\sigma^{\mu\nu}(\not{k} + m) + (\not{k} + m)\sigma^{\mu\nu}\}, \qquad (3.6)$$

where

$$\sigma^{\mu\nu} = \frac{i}{2} [\gamma^{\mu}, \gamma^{\nu}],$$

and the background gauge field $A(l_1)$ is replaced by the first term of the gauge field as given in Eq. (3.3).

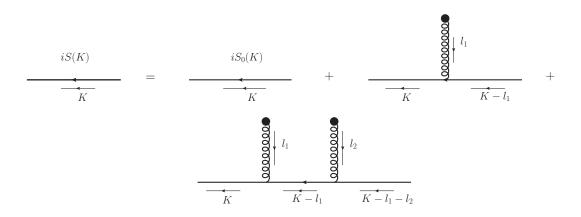


Figure 3.1: Effective quark propagator in the background gluon field.

Similarly for the diagram where two gluon legs are attached to the bare quark, we get

$$S_{2} = \frac{i}{\not{k} - m} \int \frac{d^{4}l_{1}}{(2\pi)^{4}} \frac{\not{A}(l_{1})}{\not{k} - \not{l}_{1} - m} \int \frac{d^{4}l_{2}}{(2\pi)^{4}} \frac{\not{A}(l_{2})}{\not{k} - \not{l}_{1} - \not{l}_{2} - m}$$
$$= -\frac{i}{4}g^{2}t^{a}t^{b}G^{a}_{\alpha\beta}(0)G^{b}_{\mu\nu}(0)\frac{(\not{k} + m)}{(K^{2} - m^{2})^{5}}(f^{\alpha\beta\mu\nu} + f^{\alpha\mu\beta\nu} + f^{\alpha\mu\nu\beta}), \quad (3.7)$$

where

$$f^{\alpha\beta\mu\nu} = \gamma^{\alpha}(\mathbf{k} + m)\gamma^{\beta}(\mathbf{k} + m)\gamma^{\mu}(\mathbf{k} + m)\gamma^{\nu}(\mathbf{k} + m)$$

In presence of a medium, however, a four-vector $u_{\mu} = (1, 0, 0, 0)$ is usually introduced to restore Lorentz invariance in the rest frame of the heat bath. So, at finite temperature additional scalar operators can be constructed so that the vacuum operators are generalized to in-medium ones. The projection relation of composite operator in (3.2) gets modified in finite temperature [122, 185–187] as

$$\left\langle G^{a}_{\mu\nu}(0)G^{b}_{\alpha\beta}(0)\right\rangle_{T} = \left[g_{\mu\alpha}g_{\nu\beta} - g_{\mu\beta}g_{\nu\alpha}\right]A - \left[\left(u_{\mu}u_{\alpha}g_{\nu\beta} - u_{\mu}u_{\beta}g_{\nu\alpha} - u_{\nu}u_{\alpha}g_{\mu\beta}\right. \\ \left. \left. + u_{\nu}u_{\beta}g_{\mu\alpha}\right) - \frac{1}{2}\left(g_{\mu\alpha}g_{\nu\beta} - g_{\mu\beta}g_{\nu\alpha}\right)\right]B + i\epsilon_{\mu\nu\alpha\beta}C,$$

$$(3.8)$$

where A, B and C are, respectively, given as

$$A = \frac{\delta^{ab}}{96} \langle G^2 \rangle_T, \ B = \frac{\delta^{ab}}{12} \langle u \Theta^g u \rangle_T, \ C = \frac{\delta^{ab}}{96} \langle \mathcal{E} \cdot \mathcal{B} \rangle_T$$

with \mathcal{E} and \mathcal{B} are, respectively, the electric and magnetic fileds. The traceless gluonic stress tensor, $\Theta_{\mu\nu}^{g}$, is given by

$$\Theta^{g}_{\mu\nu} = -G^{a}_{\mu\rho}G^{a\rho}_{\nu} + \frac{1}{4}g_{\mu\nu}G^{a}_{\rho\sigma}G^{\rho\sigma\ a}.$$
(3.9)

QCD vacuum consists of both quark and gluonic fields. We note that the composite operators involving quark fields will be defined below whenever necessary.

3.3 Composite Quark Operators

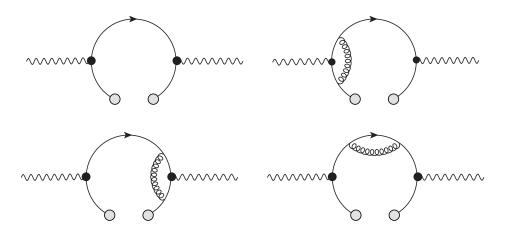


Figure 3.2: Topologies corresponding to D = 4 composite quark operator that can contribute to the power correction in the one-loop electromagnetic polarization. The composite quark operator is denoted by two gray blobs separated by a gap in the internal quark line. Top left one contributes to the leading order (LO: e^2) whereas the remaining three are due to gluonic corrections contribute to non-leading order (NLO: e^2g^2).

In this section we would like to discuss the power corrections using composite quark operators (condensates) in OPE. In presence of quark condensate the leading order contribution comes from the top left panel in Fig. 3.2 where one of the internal quark line is soft in the polarization diagram represented by two gray blobs with a gap. The corresponding contributions can be obtained as

$$\begin{bmatrix} C_{\mu\nu}^{\text{LO}}(P) \end{bmatrix}_{q} = i \int e^{iP \cdot Z} d^{4}Z \langle \mathcal{T}\{j_{\mu}(Z)j_{\mu}(0)\} \rangle$$
$$= -N_{c}N_{f} \int e^{iP \cdot Z} d^{4}Z \operatorname{Tr}\left[\bar{\psi}(Z)\gamma_{\mu}S(Z,0)\gamma_{\nu}\psi(0) + \bar{\psi}(0)\gamma_{\nu}S(0,Z)\gamma_{\mu}\psi(Z)\right]$$
(3.10)

where N_f is the number of quark flavor and N_c is the number of color for a given flavor. We also note that the soft quark lines are represented by Heisenberg operators $\psi(Z)$ and $\psi(0)$. In the large P limit, $\psi(Z)$ can be expanded as

$$\psi(Z) = \psi(0) + Z^{\mu} D_{\mu} \psi(0).$$
(3.11)

Now considering only the first term in the expansion of (3.11) in (3.10), one gets

$$\left[C_{\mu\nu}^{\rm LO}(P)\right]_q^1 = -N_c N_f \frac{1}{12} \langle \bar{\psi}\psi \rangle \operatorname{Tr} \left[\gamma_{\mu} S(P)\gamma_{\nu} + \gamma_{\nu} S(P)\gamma_{\mu}\right], \qquad (3.12)$$

which, as expected, vanishes in the chiral limit. This is because of the appearance of the chiral condensate, $\langle \bar{\psi}\psi \rangle$ which is proportional to the quark mass m. On the other hand, choosing the second term in the expansion of (3.11) we get

$$\begin{bmatrix} C_{\mu\nu}^{\text{LO}}(P) \end{bmatrix}_{q}^{2} = -N_{c}N_{f} \int e^{iP \cdot Z} d^{4}Z \times \text{Tr} \left[\bar{\psi}(0) Z^{\rho} \overleftarrow{D}_{\rho} \gamma_{\mu} S(Z,0) \gamma_{\nu} \psi(0) + \bar{\psi}(0) \gamma_{\nu} S(0,Z) \gamma_{\mu} Z^{\rho} \overrightarrow{D}_{\rho} \psi(0) \right].$$
(3.13)

Now the most general decomposition of $\langle \bar{\psi}iD_{\rho}\psi \rangle$ for the massless case at finite temperature [185] is given as

$$\langle \bar{\psi}iD_{\rho}\psi\rangle_{T} = \left(-\frac{1}{12}\gamma_{\rho} + \frac{1}{3}u_{\rho}\psi\right)\langle u\Theta^{f}u\rangle_{T}, \qquad (3.14)$$

where $\Theta^f_{\mu\nu}$ is traceless fermionic stress tensor and in the massless limit it is given by

$$\Theta^f_{\mu\nu} = \bar{\psi}\gamma_\mu i D_\nu \psi. \tag{3.15}$$

Using (3.14) in (3.13), and performing Z-integration one gets

Now treating the Wilson coefficients to be temperature independent, the LO contribution is obtained as

$$\left[C^{\mu \, \text{LO}}_{\mu}(P)\right]_{q,T} = \left[C^{\mu \, \text{LO}}_{\mu}(P)\right]^{2}_{q,T} = \frac{8N_{c}N_{f}}{3P^{2}} \left(1 - 4\frac{\omega^{2}}{P^{2}}\right) \left\langle u\Theta^{f}u\right\rangle_{T}.$$
 (3.16)

We note that the contributions from NLO order gluonic corrections (Fig. 3.2) to quark vacuum condensates are already evaluated in [188]. Following the same prescription as LO the total NLO in-medium contributions from remaining three diagrams in Fig. 3.2 in the massless limit is obtained as

$$\left[C^{\mu\,\mathrm{NLO}}_{\mu}(P)\right]_{q,T} = \frac{8N_c N_f}{3P^2} \left\langle u\Theta^f u \right\rangle_T \left(1 - 4\frac{\omega^2}{P^2}\right) \frac{2g^2}{9\pi^2} \left(1 - \ln\left(\frac{-P^2}{\Lambda^2}\right)\right). (3.17)$$

Combining (3.16) and (3.17) one obtains power correction upto NLO due to quark operator in the electromagnetic correlation function at finite temperature as

$$\left[C^{\mu}_{\mu}(P)\right]_{q,T} = \frac{8N_c N_f}{3P^2} \left\langle u\Theta^f u \right\rangle_T \left(1 - 4\frac{\omega^2}{P^2}\right) \left[1 + \frac{2g^2}{9\pi^2} \left(1 - \ln\left(\frac{-P^2}{\Lambda^2}\right)\right)\right]. \tag{3.18}$$

3.4 Composite Gluonic Operators

In this section we compute the power correction to the electromagnetic correlation function from the D = 4 composite gluonic operator by considering the soft gluon lines attached to the internal quark lines in the electromagnetic polarization diagram. There are two such topologies, as shown in Figs. 3.3 and 3.4, depending upon how the soft gluon line is attached to the internal quark lines in electromagnetic polarization diagram.

Using Eqs. (3.5)-(3.7), the contribution of the vertex correction diagram (Fig. 3.3) in vacuum can be written as

$$\begin{bmatrix} C^{\mu}_{\mu}(P) \end{bmatrix}_{g}^{I} = iN_{c}N_{f} \int \frac{d^{4}K}{(2\pi)^{4}} \operatorname{Tr} \left[\gamma_{\mu}S_{1}(K)\gamma^{\mu}S_{1}(Q) \right] \\ = -\frac{iN_{c}N_{f}}{16}g^{2}t^{a}t^{b} \left\langle G^{a}_{\rho\sigma}(0)G^{b}_{\alpha\beta}(0) \right\rangle \\ \times \int \frac{d^{4}K}{(2\pi)^{4}} \frac{\operatorname{Tr} \left[\gamma_{\mu} \left(\sigma^{\rho\sigma}(\not{K}+m) + (\not{K}+m)\sigma^{\rho\sigma} \right)\gamma^{\mu} \left(\sigma^{\alpha\beta}(\not{Q}+m) + (\not{Q}+m)\sigma^{\alpha\beta} \right) \right]}{(K^{2}-m^{2})^{2}(Q^{2}-m^{2})^{2}} \\ = -iN_{c}N_{f} \left\langle g^{2}G^{2} \right\rangle \int \frac{d^{4}K}{(2\pi)^{4}} \frac{K \cdot Q}{(K^{2}-m^{2})^{2}(Q^{2}-m^{2})^{2}}, \tag{3.19}$$

where Q = K - P and we have also used Eq. (3.2) in the last step after evaluating the trace.

Similarly, the contribution from the topology-II (including the one where two gluon lines are attached to the other quark propagator in Fig. 3.4) in vacuum can be written as

$$\begin{bmatrix} C^{\mu}_{\mu}(P) \end{bmatrix}_{g}^{\Pi} = 2iN_{c}N_{f} \int \frac{d^{4}K}{(2\pi)^{4}} \operatorname{Tr} \Big[\gamma_{\mu}S_{2}(K)\gamma^{\mu}S_{0}(Q) \Big] \\ = \frac{iN_{c}N_{f}}{4}g^{2}t^{a}t^{b} \Big\langle G^{a}_{\rho\sigma}(0)G^{b}_{\alpha\beta}(0) \Big\rangle \\ \times \int \frac{d^{4}K}{(2\pi)^{4}} \frac{\operatorname{Tr} \Big[\gamma_{\mu}(K+m)(f^{\alpha\beta\mu\nu}+f^{\alpha\mu\beta\nu}+f^{\alpha\mu\nu\beta})\gamma^{\mu}(Q+m) \Big]}{(K^{2}-m^{2})^{5}(Q^{2}-m^{2})} \\ = -iN_{c}N_{f} \Big\langle g^{2}G^{2} \Big\rangle \int \frac{d^{4}K}{(2\pi)^{4}} \frac{4m^{2}(K\cdot Q-2K^{2})}{(K^{2}-m^{2})^{4}(Q^{2}-m^{2})}.$$
(3.20)

Now, we would like to compute both topologies in presence of D = 4 composite gluonic operators at finite T. For the purpose, unlike vacuum case one requires to use in-

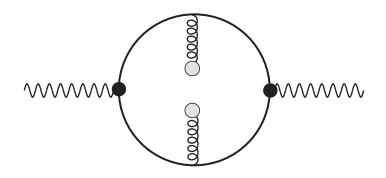


Figure 3.3: (Topology-I) Vertex correction where one soft gluon line is attached to each internal quark line in the electromagnetic polarization diagram.

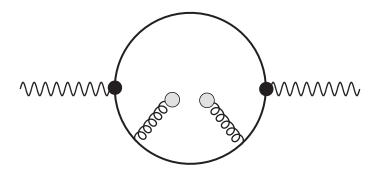


Figure 3.4: (Topology-II) Self-energy correction where two soft gluon lines are attached to one internal quark line in the electromagnetic polarization diagram. A similar topology will also arise when two soft gluon lines are attached to the other quark line.

medium gluon condensates as given in Eq. (3.8). The vacuum contributions in Eqs. (3.19) and (3.20) are, respectively, modified at finite *T* as

$$\begin{split} \left[C^{\mu}_{\mu}(P)\right]^{I}_{g,T} &= -\frac{iN_{c}N_{f}}{16}g^{2}t^{a}t^{b}\left\langle G^{a}_{\rho\sigma}(0)G^{b}_{\alpha\beta}(0)\right\rangle_{T} \\ &\times \int \frac{d^{4}K}{(2\pi)^{4}} \frac{\mathrm{Tr}\left[\gamma_{\mu}\left(\sigma^{\rho\sigma}(\not{k}+m) + (\not{k}+m)\sigma^{\rho\sigma}\right)\gamma^{\mu}\left(\sigma^{\alpha\beta}(\not{Q}+m) + (\not{Q}+m)\sigma^{\alpha\beta}\right)\right]}{(K^{2}-m^{2})^{2}(Q^{2}-m^{2})^{2}} \\ &= -iN_{c}N_{f}\left\langle g^{2}G^{2}\right\rangle_{T}\int \frac{d^{4}K}{(2\pi)^{4}}\frac{K\cdot Q}{(K^{2}-m^{2})^{2}(Q^{2}-m^{2})^{2}} \\ &\quad + \frac{4iN_{c}N_{f}}{3}\left\langle g^{2}u\Theta^{g}u\right\rangle_{T}\int \frac{d^{4}K}{(2\pi)^{4}}\frac{(K\cdot Q-4k_{0}q_{0})}{(K^{2}-m^{2})^{2}(Q^{2}-m^{2})^{2}}, \end{split}$$
(3.21)

and

$$\begin{split} \left[C^{\mu}_{\mu}(P)\right]^{\mathrm{II}}_{g,T} &= \frac{iN_{c}N_{f}}{4}g^{2}t^{a}t^{b}\Big\langle G^{a}_{\rho\sigma}(0)G^{b}_{\alpha\beta}(0)\Big\rangle_{T} \\ &\times \int \frac{d^{4}K}{(2\pi)^{4}}\frac{\mathrm{Tr}\Big[\gamma_{\mu}(\not{\!\!K}+m)(f^{\alpha\beta\mu\nu}+f^{\alpha\mu\beta\nu}+f^{\alpha\mu\nu\beta})\gamma^{\mu}\left(\not{\!\!Q}+m\right)\Big]}{(K^{2}-m^{2})^{5}(Q^{2}-m^{2})} \end{split}$$

$$= -4iN_cN_fm^2 \left\langle g^2 G^2 \right\rangle_T \int \frac{d^4 K}{(2\pi)^4} \frac{(K \cdot Q - 2K^2)}{(K^2 - m^2)^4 (Q^2 - m^2)} + \frac{32iN_cN_f}{3} \left\langle g^2 u \Theta^g u \right\rangle_T \\ \times \int \frac{d^4 K}{(2\pi)^4} \frac{K \cdot Q(2k_0^2 - \frac{1}{2}m^2) + m^2(K^2 - 4k_0^2) - 2k_0q_0(K^2 - m^2)}{(K^2 - m^2)^4 (Q^2 - m^2)}.$$
(3.22)

Now, in the short-distance or large-momentum limit of nonperturbative power correction, one can work with massless quarks without loss of generality. In the massless limit Eq. (3.21) reduces to

$$\begin{bmatrix} C^{\mu}_{\mu}(P) \end{bmatrix}_{g,T}^{I} \stackrel{=}{\longrightarrow} -iN_{c}N_{f} \left\langle g^{2}G^{2} \right\rangle_{T} \int \frac{d^{4}K}{(2\pi)^{4}} \frac{K \cdot Q}{(K^{2})^{2}(Q^{2})^{2}} \\ + \frac{4iN_{c}N_{f}}{3} \left\langle g^{2}u\Theta^{g}u \right\rangle_{T} \int \frac{d^{4}K}{(2\pi)^{4}} \frac{(K \cdot Q - 4k_{0}q_{0})}{(K^{2})^{2}(Q^{2})^{2}}, \quad (3.23)$$

whereas for Eq. (3.22) the coefficient for $\langle g^2 G^2 \rangle_T$ vanishes and it takes a simple form

$$\begin{bmatrix} C^{\mu}_{\mu}(P) \end{bmatrix}_{g,T}^{\Pi} = \frac{32iN_cN_f}{3} \left\langle g^2 u \Theta^g u \right\rangle_T \int \frac{d^4K}{(2\pi)^4} \frac{2(K \cdot Q \, k_0^2 - k_0 q_0 k^2)}{(K^2)^4 (Q^2)}.$$
(3.24)

Here we emphasize the fact that the vacuum correlation function corresponding to topology-II (self-energy correction) in Eq. (3.20) vanishes in the massless limit. But in medium, one obtains a finite contribution in the massless limit as found in Eq. (3.24) due to the in-medium condensates. Now, the integrals in the above expressions can be expressed in terms of standard Feynman integrals \mathcal{I}_{mn} , \mathcal{I}_{mn}^{μ} and $\mathcal{I}_{mn}^{\mu\nu}$ which have been evaluated in Appendix C. Using those results in Appendix C, Eqs. (3.23) and (3.24) in the massless limit $(p_0 = \omega)$, respectively, become

$$\begin{bmatrix} C^{\mu}_{\mu}(P) \end{bmatrix}_{g,T}^{\mathbf{I}} \stackrel{=}{\underset{m \to 0}{=}} -iN_{c}N_{f}\langle g^{2}G^{2}\rangle_{T} \frac{1}{2}(2\mathcal{I}_{12} - P^{2}\mathcal{I}_{22}) + \frac{4iN_{c}N_{f}}{3}\langle g^{2}u\Theta^{g}u\rangle_{T} \frac{1}{2}(2\mathcal{I}_{12} - P^{2}\mathcal{I}_{22} + 8p_{0}\mathcal{I}_{22}^{0} - 8\mathcal{I}_{22}^{00}) = \langle G^{2}\rangle_{T} \frac{g^{2}N_{c}N_{f}}{16\pi^{2}P^{2}} - \langle u\Theta^{g}u\rangle_{T} \frac{g^{2}N_{c}N_{f}}{3\pi^{2}P^{2}} \left[\frac{\omega^{2}}{P^{2}} - \frac{1}{4}\right], \quad (3.25)$$

and

$$\begin{bmatrix} C^{\mu}_{\mu}(p) \end{bmatrix}_{g,T}^{\Pi} &= \frac{32iN_{c}N_{f}}{3} \langle g^{2}u\Theta^{g}u \rangle_{T} \left(2p_{0}\mathcal{I}_{31}^{0} - \mathcal{I}_{31}^{00} - P^{2}\mathcal{I}_{41}^{00}\right)$$

$$= -\frac{g^{2}N_{c}N_{f}}{9\pi^{2}P^{2}} \langle u\Theta^{g}u \rangle_{T} \left[\frac{1}{\tilde{\epsilon}}\left(1 - \frac{4\omega^{2}}{P^{2}}\right) + 2 - 6\frac{\omega^{2}}{P^{2}}\right].$$
(3.26)

We note that Eq. (3.26) has a mass singularity as $1/\tilde{\epsilon} = 1/\epsilon - \ln(-P^2/\Lambda^2)$, the reason for which could be understood in the following way: while computing the self-energy correction corresponding to topology-II in Fig. 3.4, one actually overcounts a contribution from quark condensate. This is because the quark line in-between two soft gluon lines in Fig. 3.4 becomes soft, leading to quark condensate. So the actual contribution from the gluonic operators can only be obtained after minimally subtracting the quark condensate contribution [189, 190] which should cancel the mass singularity arising in the massless limit [191–193].

To demonstrate this we begin by considering finite quark mass in which a correlator containing quark condensates (Q_k) can be expressed via gluon condensates (G_n) [194] in

mixed representation as

$$\mathcal{Q}_k = \sum_n c_{kn}(m) \mathcal{G}_n, \qquad (3.27)$$

where, $c_{kn}(m)$ is an expansion in 1/m. Then one can also represent a correlator with gluon condensates (\mathcal{G}_n) as

$$\left[C^{\mu}_{\mu}(P)\right]_{g} = \sum_{n} a_{n}(P^{2},m)\mathcal{G}_{n}, \qquad (3.28)$$

whereas for quark condensates (Q_k) it can be written as

$$\left[C^{\mu}_{\mu}(P)\right]_{q} = \sum_{k} b_{k}(P^{2},m)\mathcal{Q}_{k}, \qquad (3.29)$$

with a_n and b_k are the corresponding coefficients for the gluon and quark condensates, respectively. Now, in general a correlator with minimal subtraction using Eqs. (3.27), (3.28) and (3.29) can now be written as

$$\left[C^{\mu}_{\mu}(P)\right]_{g}^{a} = \left[C^{\mu}_{\mu}(P)\right]_{g} - \left[C^{\mu}_{\mu}(P)\right]_{q} = \sum_{n} a_{n}(P^{2}, m)\mathcal{G}_{n} - \sum_{n,k} b_{k}(P^{2}, m)c_{kn}(m)\mathcal{G}_{n}.$$
(3.30)

We note here that after this minimal subtraction with massive correlators and then taking the massless limit renders the resulting correlator finite. Since we are working in a massless limit, one requires an appropriate modification [190, 195] of Eq. (3.27). The difference between a renormalized quark condensate and a bare one can be written as [194],

$$Q_k - Q_k^b = -\frac{1}{\epsilon} \sum_{d_n \le d_k} m^{d_k - d_n} \gamma_{kn} \mathcal{G}_n, \qquad (3.31)$$

where d_n and d_k represents the dimensions of \mathcal{G}_n and \mathcal{Q}_k and γ_{kn} are the mixing coefficients of \mathcal{Q}_k with \mathcal{G}_n . Now if one wants to go to $m \to 0$ limit, \mathcal{Q}_k^b vanishes because there is no scale involved in it. Also only $d_n = d_k$ term survives producing

$$Q_k = -\frac{1}{\epsilon} \sum_{d_n = d_k} \gamma_{kn} \mathcal{G}_n.$$
(3.32)

Using Eq. (3.32) in the first line of Eq. (3.30) one can write

$$\left[C^{\mu}_{\mu}(P)\right]^{a}_{g} = \left[C^{\mu}_{\mu}(P)\right]_{g} + \frac{1}{\epsilon} \sum_{d_{n}=d_{k}} b_{k}(P)\gamma_{kn}\mathcal{G}_{n}, \qquad (3.33)$$

where, $b_k(P)$ is the coefficient of the quark condensate Q_k in the massless limit, which is of similar dimension as \mathcal{G}_n .

So, for minimal subtraction of the quark condensate contribution overestimated in Eq. (3.26), the in-medium quark condensate (appearing in Eq. (3.18)) has to be expressed in terms of the in-medium gluon condensates of the same dimension as [196]

$$\left\langle \bar{\psi}\gamma_{\mu}iD_{\nu}\psi \right\rangle_{T} = \left\langle :\bar{\psi}\gamma_{\mu}iD_{\nu}\psi : \right\rangle_{T} + \frac{3}{16\pi^{2}}m^{4}g_{\mu\nu}\left(\ln\frac{\mu^{2}}{m^{2}} + 1\right) - \frac{g_{\mu\nu}}{48}\left\langle \frac{g^{2}}{4\pi^{2}}G^{2}\right\rangle_{T} - \frac{1}{18}(g_{\mu\nu} - 4u_{\mu}u_{\nu})\left(\ln\frac{\mu^{2}}{m^{2}} - \frac{1}{3}\right)\left\langle \frac{g^{2}}{4\pi^{2}}u\Theta^{g}u\right\rangle_{T},$$

$$(3.34)$$

where the first term in the right hand side represents the normal ordered condensate. After contracting Eq. (3.34) by $u^{\mu}u^{\nu}$ and applying Eq. (3.15) we obtain,

$$\langle u\Theta^f u \rangle = \text{Other nonrelevant terms} + \frac{1}{6} \left(\ln \frac{\mu^2}{m^2} - \frac{1}{3} \right) \left\langle \frac{g^2}{4\pi^2} u\Theta^g u \right\rangle.$$
 (3.35)

Now comparing Eqs. (3.35) and (3.32) we find

$$\gamma_{kn} = \frac{1}{6}, \ b_k(P) = \frac{8N_c N_f}{3P^2} \left(1 - \frac{4\omega^2}{P^2}\right).$$
 (3.36)

Therefore, the electromagnetic correlator with gluon condensates for self-energy correction (topology-II) in the massless limit can now be written as

$$\begin{split} \left[C^{\mu}_{\mu}(P)\right]_{g,T}^{\Pi,a} &= \left[C^{\mu}_{\mu}(P)\right]_{g,T}^{\Pi} + \frac{1}{\epsilon} \sum_{d_n=d_k} b_k(P)\gamma_{kn}\mathcal{G}_n, \\ &= -\frac{g^2 N_c N_f}{9\pi^2 P^2} \langle u\Theta^g u \rangle_T \left[\frac{1}{\tilde{\epsilon}} \left(1 - \frac{4\omega^2}{P^2}\right) + 2 - 6\frac{\omega^2}{P^2}\right] \\ &\quad + \frac{1}{\epsilon} \frac{g^2 N_c N_f}{9\pi^2 P^2} \left(1 - 4\frac{\omega^2}{P^2}\right) \langle u\Theta^g u \rangle_T \\ &= -\frac{g^2 N_c N_f}{9\pi^2 P^2} \langle u\Theta^g u \rangle_T \left[-\ln\left(\frac{-P^2}{\Lambda^2}\right) \left(1 - \frac{4\omega^2}{P^2}\right) + 2 - 6\frac{\omega^2}{P^2}\right] (3.37) \end{split}$$

So, the minimal subtraction eventually cancels the divergence from the expression of gluonic operators. Now combining Eq. (3.25) and Eq. (3.37), the final expression for the gluonic contribution in the self-energy power correction is given by,

$$\begin{bmatrix} C^{\mu}_{\mu}(P) \end{bmatrix}_{g,T} = \frac{g^2 N_c N_f}{\pi^2 P^2} \times \\ \begin{bmatrix} \frac{1}{9} \langle u \Theta^g u \rangle_T \left(\ln \left(\frac{-P^2}{\Lambda^2} \right) \left(1 - \frac{4\omega^2}{P^2} \right) + 9 \frac{\omega^2}{P^2} - \frac{11}{4} \right) - \frac{1}{16} \langle G^2 \rangle_T \end{bmatrix}.$$
(3.38)

3.5 Electromagnetic spectral function

The correlation function with power corrections from both quark and gluonic composite operators can now be written from Eq. (3.18) and Eq. (3.38) as

$$\begin{split} \left[C^{\mu}_{\mu}(P) \right]_{T} &= \left[C^{\mu}_{\mu}(P) \right]_{g,T} + \left[C^{\mu}_{\mu}(P) \right]_{q,T} \\ &= \frac{g^{2} N_{c} N_{f}}{\pi^{2} P^{2}} \left[\frac{1}{9} \left\langle u \Theta^{g} u \right\rangle_{T} \left(\ln \left(\frac{-P^{2}}{\Lambda^{2}} \right) \left(1 - \frac{4\omega^{2}}{P^{2}} \right) + 9 \frac{\omega^{2}}{P^{2}} - \frac{11}{4} \right) - \frac{1}{16} \left\langle G^{2} \right\rangle_{T} \right] \\ &+ \frac{8 N_{c} N_{f}}{3P^{2}} \left\langle u \Theta^{f} u \right\rangle_{T} \left(1 - 4 \frac{\omega^{2}}{P^{2}} \right) \left[1 + \frac{2g^{2}}{9\pi^{2}} \left(1 - \ln \left(\frac{-P^{2}}{\Lambda^{2}} \right) \right) \right]. \end{split}$$
(3.39)

The contribution to spectral function comes from nonanlytic behavior of $\ln\left(\frac{-P^2}{\Lambda^2}\right)$ having a discontinuity of 2π . Following Eq. (2.43) the electromagnetic spectral function with leading non-perturbative power corrections in the OPE limit $\pi T < P < \omega$ can be written as

$$\rho_f^{\rm pc}(P) = -\frac{16N_c\alpha_s}{9P^2\pi} \left(1 - 4\frac{\omega^2}{P^2}\right) \left[\frac{8}{3} \left\langle\Theta_{00}^f\right\rangle_T - \frac{1}{2} \left\langle\Theta_{00}^g\right\rangle_T\right],\tag{3.40}$$

where the power corrections $(P^{D/2})$ from the QCD vacuum, resides in the denominator of the Wilson coefficient as we have considered the D = 4 dimensional composite operators. Now, Θ_g^{00} and Θ_f^{00} are respectively the gluonic and fermionic part of the energy density \mathcal{E} , and in the Stefan-Boltzmann limit given by

$$\left\langle \Theta_{00}^{g} \right\rangle_{T}^{\text{SB}} = \frac{\pi^{2} T^{4}}{15} d_{A},$$

$$\left\langle \Theta_{00}^{f} \right\rangle_{T}^{\text{SB}} = \frac{7\pi^{2} T^{4}}{60} d_{F},$$

$$(3.41)$$

where, $d_A = N_c^2 - 1$ and $d_F = N_c N_f$. So the leading correction to the electromagnetic spectral function is $\mathcal{O}(g^2 T^4)$ and is in conformity with those obtained in Ref. [176] using Renormalization Group equations. Now the perturbative leading order result, or the free spectral function, is given by

$$\rho^{\text{PLO}}(p) = \frac{N_c N_f T P^2}{4\pi^2 p} \ln\left[\frac{\cosh\left(\frac{\omega+p}{4T}\right)}{\cosh\left(\frac{\omega-p}{4T}\right)}\right].$$
(3.42)

Before analyzing the spectral function we would like to note that the evaluation of the composite quark and gluon operators (condensates) in Eq. (3.40), $\langle \Theta_g^{00} \rangle_T$ and $\langle \Theta_f^{00} \rangle_T$, respectively, at finite T should proceed via nonperturbative methods of QCD. Unfortunately, the present knowledge of these in-medium operators are very meagre in the existing literature and some preliminary estimation should come from LQCD techniques. Nevertheless, we rely on the Stefan-Boltzmann limits as given in Eq. (3.41) for these composite operators to have limiting information from the power corrections.

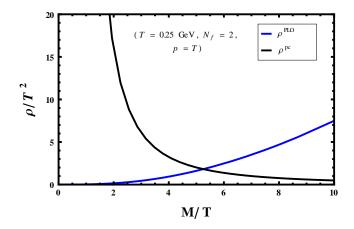


Figure 3.5: Comparison of the electromagnetic spectral function betwen the perturbative leading order (PLO) and power corrections from D = 4.

We now demonstrate the importance of the power corrections in the thermal spectral function. Figure 3.5 displays a comparison between the perturbative leading order contribution in Eq. (3.42) and the power corrections contribution in Eq. (3.40). As is seen from the figure, the nature of the two spectral functions are drastically different to each

other as a function of M/T, the scaled invariant mass with respect to temperature. While the perturbative leading order result increases with the increase of M/T, the leading order power correction starts with a very high value but falls off very rapidly. We emphasize here, that the low invariant mass region is excluded in the OPE limit, $\pi T < P < \omega$. On the other hand the vanishing contribution of the power corrections at large invariant mass $(M \approx 10T)$ is expected because of the appearance of P^{-2} due to dimensional argument as discussed after Eq. (3.40). So, at large invariant mass the perturbative calculation becomes more effective as can be seen in Fig. 3.5.

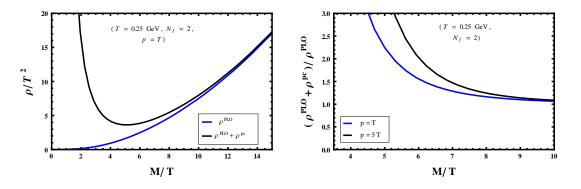


Figure 3.6: Comparison between ρ^{PLO} in Eq. (3.42) and $\rho^{PLO} + \rho^{pc}$ in the *left panel* and their ratio in the *right panel*.

In figure 5.5, a comparison (left panel) between the ρ^{PLO} in Eq. (3.42) and $\rho^{\text{PLO}} + \rho^{\text{pc}}$ [Eq. (3.42)+Eq. (3.40)] and their ratio are displayed, respectively. From the left panel one finds that in the intermediate mass regime, $M \approx 4T$ to 10T, i.e., (1 to 2.5) GeV, there is a clear indication of enhancement in the electromagnetic spectral function due to the leading order power corrections in D = 4 dimension. This is also reflected in the ratio plot in the right panel. Both plots assure that the power corrections becomes important in the intermediate mass range of the electromagnetic spectral function. For convenience the PLO spectral function in Eq. (3.42) can be simplified in the OPE limit as

$$\rho_{\rm sim}^{\rm PLO}(P) = \frac{N_c N_f P^2}{4\pi^2}.$$
(3.43)

and is also justified through Fig. 3.7.

The total spectral function with the power correction in the OPE limit can now be written as

$$\rho(P)|^{OPE} = \rho_{\rm sim}^{\rm PLO}(P) + \rho^{\rm pc}(P) = \frac{N_c N_f P^2}{4\pi^2} - \frac{16N_c N_f \alpha_s}{9\pi P^2} \left(1 - 4\frac{\omega^2}{P^2}\right) \left[\frac{8}{3} \left\langle\Theta_f^{00}\right\rangle_T - \frac{1}{2} \left\langle\Theta_g^{00}\right\rangle_T\right] (3.44)$$

Now we note that the virtual photon will decay into two leptons and the features observed in the electromagnetic spectral function will also be reflected in the dilepton production rate, which will be discussed in the next section.

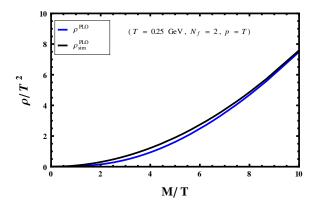


Figure 3.7: Comparison between ρ^{PLO} in Eq. (3.42) and simplified one ρ^{PLO}_{sim} in Eq. (3.43).

3.6 Dilepton Rate

The modified PLO differential dilepton production rate in presence of leading power correction in OPE with D = 4 is now obtained in a compact form by combining Eqs. (2.60) and (3.44) for $N_f = 2$ as

$$\frac{dN}{d^{4}Xd^{4}P} \Big|^{\text{OPE}} = \frac{5\alpha_{em}^{2}}{27\pi^{2}M^{2}}n_{B}(\omega) \\
\times \left[\frac{N_{c}P^{2}}{4\pi^{2}} - \frac{16N_{c}\alpha_{s}}{9\pi P^{2}}\left(1 - 4\frac{\omega^{2}}{P^{2}}\right)\left(\frac{8}{3}\left\langle\Theta_{f}^{00}\right\rangle - \frac{1}{2}\left\langle\Theta_{g}^{00}\right\rangle\right)\right], (3.45)$$

where we have used $\sum_f q_f^2 = 5/9$, for massless u and d quarks. The leading power corrections within OPE in D = 4 dimension is of $\mathcal{O}(\alpha_{em}^2 \alpha_s)$ to the PLO of $\mathcal{O}(\alpha_{em}^2)$.

In Fig. 3.8, a comparison is displayed among various thermal dilepton rates as a function of ω/T with T = 250 MeV and zero external three momentum. The various dilepton rates considered here are Born (PLO) [86, 135], PLO plus power corrections within OPE in Eq. (3.45), LQCD [49, 141] and Polyakov Loop based models in an effective QCD approach [56, 142]. The dilepton rate from PL based models and LQCD for $\omega/T > 4$ becomes simply perturbative in nature whereas it is so for $\omega/T \ge 10$ in case of the PLO with power corrections in OPE. For $\omega/T > 4$, in PL based models the confinement effect due to Polyakov loop becomes very weak whereas in LQCD the spectral function is replaced by the PLO one. On the other hand the enhancement of the dilepton rate at low energy ($\omega/T < 4$) for both PL based models and LQCD is due to the presence of some nonperturbative effects (e.g., residual confinement effect etc) whereas in that region the power corrections within OPE is not applicable³. However, in the intermediate domain

³In principle one can approximate the dilepton rate in the low mass, $\omega/T \le 4$, region by the results from PNLO [149–151] and 1-loop HTL resummation [18], which agree to each other in order of magnitudes.

 $(4 < \omega/T < 10)$ the dilepton rate is enhanced compared to PL based models and LQCD due to the presence of the nonperturbative composite quark and gluon operators that incorporates power corrections within OPE in D = 4. We note that the power corrections in OPE considered here may play an important role for intermediate mass dilepton spectra from high energy heavy-ion collisions in RHIC and LHC.

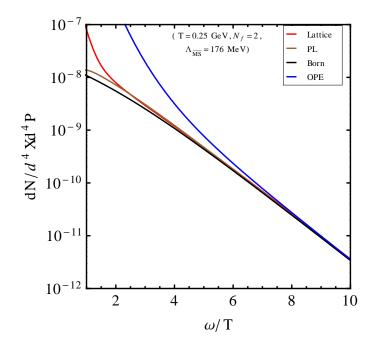


Figure 3.8: Comparison between different dilepton rates as a function of ω/T with T = 250 MeV, obtained from Lattice simulations [49, 141], PL based model calculations [56, 142], Born rate and the nonperturbative power corrections

We also note that in the low mass regime (soft-scale) the perturbative calculations break down as the loop expansion has its generic convergence problem in the limit of small coupling ($g \le 1$). On the other hand PLO, PNLO, HTL resummation and OPE agree in the hard scale, *i.e.*, in the very large mass $\omega/T \ge 10$.

3.7 Conclusion

QCD vacuum has a nontrivial structure due to the fluctuations of the quark and gluonic fields which generate some local composite operators of quark and gluon fields, phenomenologically known as condensates. In perturbative approach by definition such condensates do not appear in the observables. However, the nonperturbative dynamics of QCD is evident through the power corrections in physical observables by considering the nonvanishing vacuum expectation values of such local quark and gluonic composite operators. In this chapter we, first, have made an attempt to compute the nonperturbative electromagnetic spectral function in QCD plasma by taking into account the power corrections and the nonperturbative condensates within the framework of the OPE in D = 4 dimension. The power corrections appear in the in-medium electromagnetic spectral function through the nonanalytic behavior of the current-current correlation function in powers of $P^{-D/2}$ or logarithms in the Wilson coefficients within OPE in D = 4 dimension. The *c*-numbered Wilson coefficients are computed through Feynman diagrams by incorporating the various condensates. In the massless limit of quarks, the self-energy diagram involving local gluonic operator (topology-II in Fig. 3.4) encounters mass singularity. By exploiting the minimal subtraction through operator mixing this mass singularity cancels out, which renders the Wilson coefficients free from any infrared singularity and hence finite. This result is in conformity with the RGE analysis.

The lepton pairs are produced through the electromagnetic interaction in every stage of the hot and dense medium created in high energy heavy-ion collisions. They are considered to be an important probe of QGP formation because they leave, immediately after their production, the hot and dense medium almost without any interaction. As a spectral property of the electromagnetic spectral function, we then evaluated the differential dilepton production rate from QCD plasma in the intermediate mass range to analyze the effects of power corrections and nonperturbative condensates. The power correction contribution is found to be $\mathcal{O}(\alpha_{em}^2 \alpha_s)$ to the PLO, $\mathcal{O}(\alpha_{em}^2)$. Further, we note that the intermediate mass range is considered because the low mass regime ($M \leq 4T \sim 1 \text{ GeV}$; T = 0.25 GeV) is prohibited by OPE whereas high mass regime ($M \geq 10T \sim 2.5 \text{ GeV}$) is well described by the perturbative approach. The intermediate mass range ($4T \leq M \leq 10T$) dilepton in presence of power corrections is found to be enhanced compared to other nonpertubative approaches, *i.e.*, LQCD and effective QCD models. However, we note that the power corrections in differential dilepton rate through OPE considered here could be important to describe the intermediate mass dilepton spectra from heavy-ion collisions.

Finally, we would like to note that there is no estimate available in the present literature for the composite quark and gluon operators (condensates), $\langle \Theta_g^{00} \rangle_T$ and $\langle \Theta_f^{00} \rangle_T$, respectively, at finite T. Since the present knowledge of these in-medium operators is very insufficient in the literature, we have exploited the Stefan-Boltzmann limits for these composite operators to have some limiting information of the nonperturbative effects in the electromagnetic spectral function and its spectral properties. We expect that in near future the computation of such phenomenological quantities should be possible by nonperturbative methods of QCD in lattice and some definite estimation of the power corrections within OPE can only be made for spectral function and its spectral properties. CHAPTER 4

DILEPTON PRODUCTION RATE WITH THE GRIBOV-ZWANZIGER ACTION

In this chapter we use a recently obtained resummed quark propagator at finite temperature which takes into account both the chromoelectric scale gT and the chromomagnetic scale g^2T through the GZ action to compute the non-perturbative DPR at vanishing threemomentum and at one- loop order. The resulting rate has a rich structure at low energies due to the inclusion of the non-perturbative magnetic scale. This chapter is based on the part of the paper *Dilepton rate and quark number susceptibility with the Gribov action* by Aritra Bandyopadhyay, Najmul Haque, Munshi G. Mustafa and Michael Strickland, **Phys.Rev. D93 (2016) no.6, 065004**.

4.1 Introduction

The quark-gluon plasma may be strongly coupled at low temperatures, however, at high temperature there is evidence that resummed perturbation theory can be used to understand the properties of the QGP. To perturbatively study the QGP one needs to have an in-depth understanding of the various collective modes associated with different thermal scales. The majority of studies in the literature have focused on the hard and electric scales since the magnetic scale is related to the difficult non-perturbative physics of confinement.

The time-averaged temperature of the QGP generated at RHIC and LHC energies is quite close to the pseudocritical transition temperature as mentioned in section 1.4. In order to make some progress at these temperatures, it is necessary to consider the nonperturbative physics associated with the QCD magnetic scale in order to assess its role. The fact that the $O(g^2T)$ correction to the Debye mass receives non-perturbative contributions indicates that the background physics associated with the magnetic scale is fundamentally nonperturbative [197, 198].

In a very recent approach [25] quark propagation in a deconfined medium including both electric- and magnetic-mass effects has also been studied by taking into account the non-perturbative magnetic screening scale by using the GZ action [109, 110], which regulates the magnetic IR behavior of QCD. Since the gluon propagator with the GZ action is IR regulated, this mimics confinement, making the calculations more compatible with results of LQCD and functional methods [199]. Interestingly, the resulting HTL-GZ quark collective modes consist of two massive modes (a normal quark mode and a plasmino mode) similar to the standard HTL dispersions along with a *new* massless spacelike excitation which is directly related to the incorporation of the magnetic scale through the GZ action. This new quark collective excitation results in a long range correlation in the system, which may have important consequences for various physical quantities relevant for the study of deconfined QCD matter. In light of this, we would like to compute the DPR from the deconfined QGP using the non-perturbative GZ action.

This chapter is organized as follows. In section 4.2 we briefly outline the setup for

quark propagation in a deconfined medium using GZ action. In section 4.3 we calculate the non-perturbative dilepton rate and discuss the results. In section 4.4 we summarize and conclude.

4.2 Quark spectrum in GZ action

To study the properties of a hot QGP using (semi-)perturbative methods, the effective quark propagator is an essential ingredient. After resummation, the quark propagator can be expressed as

$$iS^{-1}(P) = \not P - \Sigma(P), \tag{4.1}$$

where $\Sigma(P)$ is the quark self energy. One can calculate Σ using the GZ action modified gluon propagator (2.25) in the high-temperature limit to obtain [25]

$$\Sigma(P) = (ig)^{2}C_{F} \sum_{\{K\}} \gamma_{\mu}S_{f}(K)\gamma_{\nu}D^{\mu\nu}(P-K) \approx -(ig)^{2}C_{F} \sum_{\pm} \int_{0}^{\infty} \frac{dk}{2\pi^{2}}k^{2} \int \frac{d\Omega}{4\pi} \times \frac{\tilde{n}_{\pm}(k,\gamma_{G})}{4E_{\pm}^{0}} \left[\frac{i\gamma_{0} + \hat{\mathbf{k}} \cdot \gamma}{iP_{0} + k - E_{\pm}^{0} + \frac{\mathbf{p}\cdot\mathbf{k}}{E_{\pm}^{0}}} + \frac{i\gamma_{0} - \hat{\mathbf{k}} \cdot \gamma}{iP_{0} - k + E_{\pm}^{0} - \frac{\mathbf{p}\cdot\mathbf{k}}{E_{\pm}^{0}}} \right], \quad (4.2)$$

where $\Sigma_{\{K\}}$ is a fermionic sum-integral, $S_f(K)$ is the bare quark propagator, and

$$\tilde{n}_{\pm}(k,\gamma_G) \equiv n_B\left(\sqrt{k^2 \pm i\gamma_G^2}\right) + n_F(k),$$

$$E_{\pm}^0 = \sqrt{k^2 \pm i\gamma_G^2},$$
(4.3)

where n_B and n_F are Bose-Einstein and Fermi-Dirac distribution functions, respectively. The modified thermal quark mass in presence of the Gribov term can also be obtained as

$$m_q^2(\gamma_G) = \frac{g^2 C_F}{4\pi^2} \sum_{\pm} \int_0^\infty dk \, \frac{k^2}{E_{\pm}^0} \, \tilde{n}_{\pm}(k, \gamma_G).$$
(4.4)

Using the modified quark self energy given in Eq. (4.2), it is now easy to write down the modified effective quark propagator in presence of the Gribov term as

$$iS^{-1}(P) = A_0\gamma_0 - A_s\gamma \cdot \hat{\mathbf{p}}, \qquad (4.5)$$

where, keeping the structure typically used within the HTL approximation, A_0 and A_s are defined as [25]

$$A_{0}(\omega, p) = \omega - \frac{2g^{2}C_{F}}{(2\pi)^{2}} \sum_{\pm} \int dk \, k \, \tilde{n}_{\pm}(k, \gamma_{G}) \left[Q_{0}(\tilde{\omega}_{1}^{\pm}, p) + Q_{0}(\tilde{\omega}_{2}^{\pm}, p) \right],$$

$$A_{s}(\omega, p) = p + \frac{2g^{2}C_{F}}{(2\pi)^{2}} \sum_{\pm} \int dk \, k \, \tilde{n}_{\pm}(k, \gamma_{G}) \left[Q_{1}(\tilde{\omega}_{1}^{\pm}, p) + Q_{1}(\tilde{\omega}_{2}^{\pm}, p) \right]. \quad (4.6)$$

Here the modified frequencies are defined as $\tilde{\omega}_1^{\pm} \equiv E_{\pm}^0(\omega + k - E_{\pm}^0)/k$ and $\tilde{\omega}_2^{\pm} \equiv E_{\pm}^0(\omega - k + E_{\pm}^0)/k$. The Legendre functions of the second kind, Q_0 and Q_1 , are

$$Q_0(\omega, p) \equiv \frac{1}{2p} \ln \frac{\omega + p}{\omega - p}$$
(4.7)

$$Q_1(\omega, p) \equiv \frac{1}{p} (1 - \omega Q_0(\omega, p)).$$
(4.8)

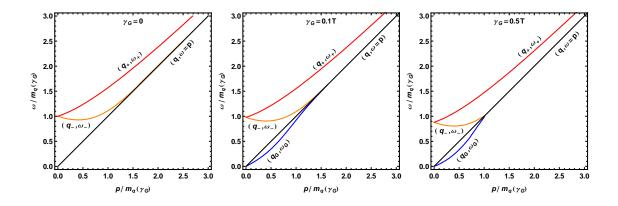


Figure 4.1: Plot of the dispersion relations for different values of γ_G . In the parenthesis, the first one represents a collective excitation mode whereas the second one is the corresponding energy of that mode.

Using the helicity representation, the modified effective fermion propagator can also be written as

$$iS(P) = \frac{1}{2} \frac{(\gamma_0 - \gamma \cdot \hat{\mathbf{p}})}{D_+} + \frac{1}{2} \frac{(\gamma_0 + \gamma \cdot \hat{\mathbf{p}})}{D_-}, \qquad (4.9)$$

where D_{\pm} are obtained as

$$D_{+}(\omega, p, \gamma_{G}) = A_{0}(\omega, p) - A_{s}(\omega, p) = \omega - p - \frac{2g^{2}C_{F}}{(2\pi)^{2}} \sum_{\pm} \int dkk\tilde{n}_{\pm}(k, \gamma_{G}) \\ \times \left[Q_{0}(\tilde{\omega}_{1}^{\pm}, p) + Q_{1}(\tilde{\omega}_{1}^{\pm}, p) + Q_{0}(\tilde{\omega}_{2}^{\pm}, p) + Q_{1}(\tilde{\omega}_{2}^{\pm}, p)\right], \\ D_{-}(\omega, p, \gamma_{G}) = A_{0}(\omega, p) + A_{s}(\omega, p) = \omega + p - \frac{2g^{2}C_{F}}{(2\pi)^{2}} \sum_{\pm} \int dkk\tilde{n}_{\pm}(k, \gamma_{G}) \\ \times \left[Q_{0}(\tilde{\omega}_{1}^{\pm}, p) - Q_{1}(\tilde{\omega}_{1}^{\pm}, p) + Q_{0}(\tilde{\omega}_{2}^{\pm}, p) - Q_{1}(\tilde{\omega}_{2}^{\pm}, p)\right] \right]$$

Solving for the zeros of $D_{\pm}^{-1}(P, \gamma_G)$ gives the dispersion relations for the collective excitations in the medium. In Fig. 4.1 we show the resulting dispersion relations for three different values of the Gribov parameter γ_G . In absence of the Gribov term (*i.e.*, $\gamma_G = 0$),

there are two massive modes corresponding to a normal quark mode q_+ with energy ω_+ and a long wavelength plasmino mode q_- with energy ω_- that quickly approaches free massless propagation in the high-momentum limit. These two modes are similar to those found in the HTL approximation [18]. With the inclusion of the Gribov term, there is a massless mode q_G with energy ω_G , in addition to the two massive modes, q_+ and q_- [25]. The extra mode q_G is due to the presence of the magnetic screening scale. This new massless mode ¹ becomes lightlike at large momentum. In this context, we note that in Ref. [164], such an extra massive mode with significant spectral width was observed near T_c in presence of dimension-four gluon condensates [164] in addition to the usual propagating quark and plasmino modes. The existence of this extra mode could affect lattice extractions of the dilepton rate since even the most recent LQCD results [166, 167] assumed that there were only two poles (a quark mode and a plasmino mode) inspired by the HTL approximation.

In HTL approximation ($\gamma_G = 0$) the propagator contains a discontinuity in complex plane stemming from the logarithmic terms in (4.10) due to spacelike momentum $\omega^2 < p^2$. Apart from two collective excitations originating from the in-medium dispersion as discussed above, there is also a Landau cut contribution in the spectral representation of the propagator due to the discontinuity in spacelike momentum. On the other hand, for $\gamma_G \neq 0$ the individual terms in (4.10) possess discontinuities at spacelike momentum but canceled out when all terms are summed owing to the fact that the poles come in complex-conjugate pairs. As a result, there is no discontinuity in the complex plane.² This results in disap-

¹We note that the slope of the dispersion relation for this massless extra spacelike mode q_G exceeds unity in some domain of momentum. Thus, the group velocity, $d\omega_G/dp$, is superluminal for the spacelike mode q_G , which approaches the light cone $(d\omega/dp = 1)$ from above (see Fig. 4.2). Since the mode is spacelike, there is no causality problem but could be termed as anomalous dispersion as in the presence of GZ action the Landau damping is converted into amplification of spacelike dispersive mode

²Starting from the Euclidean expression (4.2), we have numerically checked for discontinuities and found none. We found some cusp-like structures at complex momenta, but Σ was found to be C^0 -continuous everywhere in the complex plane.

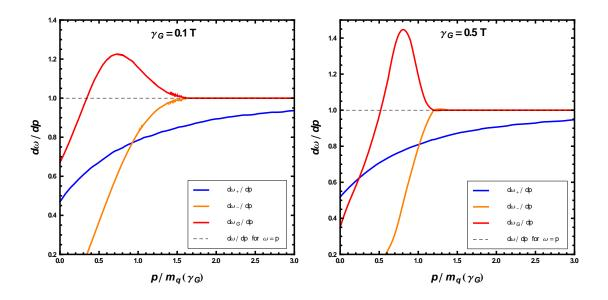


Figure 4.2: Plot of the group velocity for different values of γ_G . The group velocity for the spacelike gribov mode $d\omega_G/dp$ becomes superluminal, as can be seen from both the plots.

pearance of the Landau cut contribution in the spectral representation of the propagator in spacelike domain. It appears as if the Landau cut contribution in spacelike domain for $\gamma_G = 0$ is replaced by massless spacelike dispersive mode in presence of magnetic scale ($\gamma_G \neq 0$). So the spectral function corresponding to the propagator D_{\pm}^{-1} for $\gamma_G \neq 0$ has only pole contributions. As a result, one has

$$\rho_{\pm}^{G}(\omega, p) = \frac{\omega^2 - p^2}{2m_q^2(\gamma_G)} \left[\delta(\omega \mp \omega_+) + \delta(\omega \pm \omega_-) + \delta(\omega \pm \omega_G)\right], \tag{4.11}$$

where D_+ has poles at ω_+ , $-\omega_-$, and $-\omega_G$ and D_- has poles at ω_- , $-\omega_+$, and ω_G with a prefactor, $(\omega^2 - p^2)/2m_q^2(\gamma_G)$, as the residue.

At this point we would like to mention that the non-perturbative quark spectral function obtained using the quark propagator analyzed in the quenched LQCD calculations of Refs. [166–168] and utilizing gluon condensates in Refs. [159–161, 164] also forbids a Landau cut contribution since the effective quark propagators in these calculations do not contain any discontinuities. This stems from the fact that the quark self-energies in Refs. [159–161,164] do not have any imaginary parts whereas in Refs. [166–168] an ansatz of two quasiparticles was employed for spectral function based on the LQCD quark propagator analyzed in quenched approximation. The spectral function obtained with the Gribov action (4.11) also possesses only pole contributions but no Landau cut. These nonperturbative approaches here as well as elsewhere [159–161,166–168] completely remove the quasigluons responsible for Landau cut, which should have been present in the hot medium. The consequence of the absence of Landau cut part in nonperturbative approaches will be discussed later in details.

Returning to the problem at hand, the spectral density in (4.11) at vanishing three momentum ($p \equiv |\vec{p}| = 0$) contains three delta function singularities corresponding to the two massive modes and one new massless Gribov mode. To proceed, one needs the vertex functions in presence of the Gribov term. These can be determined by explicitly computing the hard-loop limit of the vertex function using the Gribov propagator. One can verify, that the resulting effective quark-gluon vertex function satisfies the necessary ST identity

$$(P_1 - P_2)_{\mu} \Gamma^{\mu}(P_1, P_2) = S^{-1}(P_1) - S^{-1}(P_2).$$
(4.12)

The temporal and spatial parts of the modified effective quark-gluon vertex can be written as

$$\Gamma^{0} = a_{G} \gamma^{0} + b_{G} \gamma \cdot \hat{\mathbf{p}},$$

$$\Gamma^{i} = c_{G} \gamma^{i} + b_{G} \hat{p}^{i} \gamma_{0} + d_{G} \hat{p}^{i} (\gamma \cdot \hat{\mathbf{p}}),$$
(4.13)

where the coefficients are given by

$$a_{G} = 1 - \frac{2g^{2}C_{F}}{(2\pi)^{2}} \sum_{\pm} \int dk \, k \, \tilde{n}_{\pm}(k, \gamma_{G}) \frac{1}{\omega_{1} - \omega_{2}} \left[\delta Q_{01}^{\pm} + \delta Q_{02}^{\pm} \right],$$

$$b_{G} = -\frac{2g^{2}C_{F}}{(2\pi)^{2}} \sum_{\pm} \int dk \, k \, \tilde{n}_{\pm}(k, \gamma_{G}) \frac{1}{\omega_{1} - \omega_{2}} \left[\delta Q_{11}^{\pm} + \delta Q_{12}^{\pm} \right],$$

$$c_{G} = 1 + \frac{2g^{2}C_{F}}{(2\pi)^{2}} \sum_{\pm} \int dk \, k \, \tilde{n}_{\pm}(k, \gamma_{G}) \frac{1}{3(\omega_{1} - \omega_{2})} \left[\delta Q_{01}^{\pm} + \delta Q_{02}^{\pm} - \delta Q_{21}^{\pm} - \delta Q_{22}^{\pm} \right],$$

$$d_{G} = \frac{2g^{2}C_{F}}{(2\pi)^{2}} \sum_{\pm} \int dk \, k \, \tilde{n}_{\pm}(k, \gamma_{G}) \frac{1}{\omega_{1} - \omega_{2}} \left[\delta Q_{21}^{\pm} + \delta Q_{22}^{\pm} \right],$$
(4.14)

with

$$\delta Q_{n1}^{\pm} = Q_n(\tilde{\omega}_{11}^{\pm}, p) - Q_n(\tilde{\omega}_{21}^{\pm}, p) \text{ for } n = 0, 1, 2 ,$$

$$\omega_{m1}^{\pm} = E_{\pm}^0(\omega_m + k - E_{\pm}^0)/k \text{ for } m = 1, 2 ,$$

$$\omega_{m2}^{\pm} = E_{\pm}^0(\omega_m - k + E_{\pm}^0)/k \text{ for } m = 1, 2 .$$

Similarly, the four-point function can be obtained by computing the necessary diagrams in the hard-loop limit and it satisfies the following generalized ST identity

$$P_{\mu}\Gamma^{\mu\nu}(-P_1, P_1; -P_2, P_2) = \Gamma^{\nu}(P_1 - P_2, -P_1; P_2) - \Gamma^{\nu}(-P_1 - P_2, P_1; P_2) . \quad (4.15)$$

4.3 One-loop DPR with the GZ action

At one-loop order, the dilepton production rate is related to the two diagrams shown in Fig. 4.3, which can be written as

$$\Pi^{\mu}_{\mu}(Q) = \frac{5}{3}e^{2}\sum_{p_{0}}\int \frac{d^{3}p}{(2\pi)^{3}} \bigg\{ \operatorname{Tr}\bigg[S(P) \ \Gamma_{\mu}(K,Q,-P) \ S(K) \ \Gamma_{\mu}(-K,-Q,P)\bigg] + \operatorname{Tr}\bigg[S(P) \ \Gamma^{\mu}_{\mu}(-P,P;-Q,Q)\bigg]\bigg\}, \quad (4.16)$$

where K = P - Q. The second term in (4.16) is due to the tadpole diagram shown in Fig. 4.3 which, in the end, does not contribute since $\Gamma^{\mu}_{\mu} = 0$. However, the tadpole diagram is essential to satisfy the transversality condition, $Q_{\mu}\Pi^{\mu\nu}(Q) = 0$ and thus gauge invariance and charge conservation in the system.

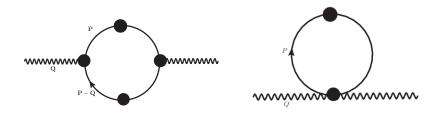


Figure 4.3: The self-energy (left) and tadpole (right) diagrams in one loop order.

Using the n-point functions computed in sec. 4.2 and performing traces, one obtains

$$\Pi^{\mu}_{\mu}(\vec{q}=0) = \frac{10}{3}e^{2}T\sum_{p_{0}}\int\frac{d^{3}p}{(2\pi)^{3}} \\ \times \left[\left\{ \frac{(a_{G}+b_{G})^{2}}{D_{+}(\omega_{1},p,\gamma_{G})D_{-}(\omega_{2},p,\gamma_{G})} + \frac{(a_{G}-b_{G})^{2}}{D_{-}(\omega_{1},p,\gamma_{G})D_{+}(\omega_{2},p,\gamma_{G})} \right\} \\ - \left\{ \frac{(c_{G}+b_{G}+d_{G})^{2}}{D_{+}(\omega_{1},p,\gamma_{G})D_{-}(\omega_{2},p,\gamma_{G})} + \frac{(c_{G}-b_{G}+d_{G})^{2}}{D_{-}(\omega_{1},p,\gamma_{G})D_{+}(\omega_{2},p,\gamma_{G})} \right\} \\ - 2c_{G}^{2} \left\{ \frac{1}{D_{+}(\omega_{1},p,\gamma_{G})D_{+}(\omega_{2},p,\gamma_{G})} + \frac{1}{D_{-}(\omega_{1},p,\gamma_{G})D_{-}(\omega_{2},p,\gamma_{G})} \right\} \right]. (4.17)$$

The discontinuity can be obtained by Braaten-Pisarski-Yuan prescription [18]

Disc
$$T \sum_{p_0} f_1(p_0) f_2(q_0 - p_0) = 2\pi i (1 - e^{\beta \omega}) \int d\omega_1 \int d\omega_2 n_F(\omega_1) n_F(\omega_2) \times \delta(\omega - \omega_1 - \omega_2) \rho_1(\omega_1) \rho_2(\omega_2),$$
 (4.18)

which, after some calculation, allows one to determine the dilepton rate at zero three momentum

$$\frac{dN}{d^{4}Xd^{4}Q} \equiv \frac{dR}{d\omega d^{3}q} \Big|_{(\vec{q}=0)} = \frac{10\alpha^{2}}{9\pi^{4}} \frac{1}{\omega^{2}} \int_{0}^{\infty} p^{2} dp \int_{-\infty}^{\infty} d\omega_{1} \int_{-\infty}^{\infty} d\omega_{2} n_{F}(\omega_{1}) n_{F}(\omega_{2}) \delta(\omega - \omega_{1} - \omega_{2}) \\
\left[4 \left(1 - \frac{\omega_{1}^{2} - \omega_{2}^{2}}{2p\omega} \right)^{2} \rho_{+}^{G}(\omega_{1}, p) \rho_{-}^{G}(\omega_{2}, p) \\
+ \left(1 + \frac{\omega_{1}^{2} + \omega_{2}^{2} - 2p^{2} - 2m_{q}^{2}(\gamma_{G})}{2p\omega} \right)^{2} \rho_{+}^{G}(\omega_{1}, p) \rho_{+}^{G}(\omega_{2}, p) \\
+ \left(1 - \frac{\omega_{1}^{2} + \omega_{2}^{2} - 2p^{2} - 2m_{q}^{2}(\gamma_{G})}{2p\omega} \right)^{2} \rho_{-}^{G}(\omega_{1}, p) \rho_{-}^{G}(\omega_{2}, p) \Big].$$
(4.19)

Using (4.11) and considering all physically allowed processes by the in-medium dispersion, the total contribution can be expressed as

$$\begin{aligned} \frac{dR}{d\omega d^3 q} \Big|^{pp}(\vec{q}=0) &= \frac{10\alpha^2}{9\pi^4} \frac{1}{\omega^2} \int_0^\infty p^2 \, dp \times \\ & \left[\delta(\omega - 2\omega_+) \, n_F^2(\omega_+) \left(\frac{\omega_+^2 - p^2}{2m_q^2(\gamma_G)}\right)^2 \left\{ 1 + \frac{\omega_+^2 - p^2 - m_q^2(\gamma_G)}{p \, \omega} \right\}^2 \right. \\ & \left. + \delta(\omega - 2\omega_-) \, n_F^2(\omega_-) \left(\frac{\omega_-^2 - p^2}{2m_q^2(\gamma_G)}\right)^2 \left\{ 1 - \frac{\omega_-^2 - p^2 - m_q^2(\gamma_G)}{p \, \omega} \right\}^2 \right. \\ & \left. + \delta(\omega - 2\omega_G) \, n_F^2(\omega_G) \left(\frac{\omega_G^2 - p^2}{2m_q^2(\gamma_G)}\right)^2 \left\{ 1 - \frac{\omega_G^2 - p^2 - m_q^2(\gamma_G)}{p \, \omega} \right\}^2 \right] \end{aligned}$$

$$+4 \,\delta(\omega - \omega_{+} - \omega_{-}) \,n_{F}(\omega_{+}) \,n_{F}(\omega_{-}) \left(\frac{\omega_{+}^{2} - p^{2}}{2m_{q}^{2}(\gamma_{G})}\right) \left(\frac{\omega_{-}^{2} - p^{2}}{2m_{q}^{2}(\gamma_{G})}\right) \\ \times \left\{1 - \frac{\omega_{+}^{2} - \omega_{-}^{2}}{2p \,\omega}\right\}^{2} \\ + \delta(\omega - \omega_{+} + \omega_{-}) \,n_{F}(\omega_{+})n_{F}(-\omega_{-}) \left(\frac{\omega_{+}^{2} - p^{2}}{2m_{q}^{2}(\gamma_{G})}\right) \left(\frac{\omega_{-}^{2} - p^{2}}{2m_{q}^{2}(\gamma_{G})}\right) \\ \times \left\{1 + \frac{\omega_{+}^{2} + \omega_{-}^{2} - 2p^{2} - 2m_{q}^{2}(\gamma_{G})}{2p \,\omega}\right\}^{2}\right].$$

$$(4.20)$$

Inspecting the arguments of the various energy conserving δ -functions in (4.20) one can understand the physical processes originating from the poles of the propagator. The first three terms in (4.20) correspond to the annihilation processes of $q_+\bar{q}_+ \rightarrow \gamma^*$, $q_-\bar{q}_- \rightarrow \gamma^*$, and $q_G\bar{q}_G \rightarrow \gamma^*$, respectively. The fourth term corresponds to the annihilation of $q_+\bar{q}_- \rightarrow$ γ^* . On the other hand, the fifth term corresponds to a process, $q_+ \rightarrow q_-\gamma^*$, where a q_+ mode makes a transition to a q_- mode along with a virtual photon. These processes involve soft quark modes (q_+ , q_- , and q_G and their antiparticles) which originate by cutting the self-energy diagram in Fig. 4.3 through the internal lines without a "blob". The virtual photon, γ^* , in all these five processes decays to lepton pair and can be visualized from the dispersion plot as displayed in the Fig. 4.4. The momentum integration in Eq. (4.20) can be performed using the standard delta function identity

$$\delta(f(x)) = \sum_{i} \frac{\delta(x - x_i)}{|f'(x)|_{x = x_i}},$$
(4.21)

where x_i are the solutions of $f(x_i) = 0$.

The contribution of various individual processes to the dilepton production rate in presence of the Gribov term are displayed in the Fig. 4.5. Note that in this figure and

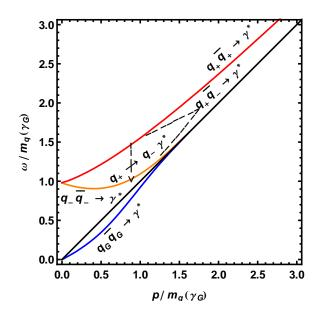


Figure 4.4: Various dilepton processes which originate from the in-medium dispersion with the Gribov term.

in subsequent figures showing the dilepton rate, the vertical axis shows the dilepton rate $dR/d^4Q = dN/d^4Xd^4Q$ and the horizontal axis is scaled by the thermal quark mass so as to make it dimensionless. In Fig. 4.5 we see that the transition process, $q_+ \rightarrow q_-\gamma^*$, begins at the energy $\omega = 0$ and ends up with a van-Hove peak ³ where all of the transitions from q_+ branch are directed towards the minimum of the q_- branch. The annihilation process involving the massless spacelike Gribov modes, $q_G\bar{q}_G \rightarrow \gamma^*$, also starts at $\omega = 0$ and falls off very quickly. The annihilation of the two plasmino modes, $q_-\bar{q}_- \rightarrow \gamma^*$, opens up with again a van-Hove peak at $\omega = 2\times$ the minimum energy of the plasmino mode. The contribution of this process decreases exponentially. At $\omega = 2m_q(\gamma_G)$, the annihilation processes involving usual quark modes, $q_+\bar{q}_+ \rightarrow \gamma^*$, and that of a quark and a plasmino mode, $q_+\bar{q}_- \rightarrow \gamma^*$, begin. However, the former one $(q_+\bar{q}_+ \rightarrow \gamma^*)$ grows with the energy

³A van-Hove peak [200] appears where the density of states diverges as $f'(x)|_{x=x_0} = 0$ since the density of states is inversely proportional to f'(x).

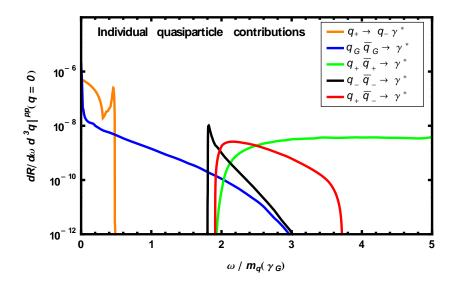


Figure 4.5: The dilepton production rates corresponding to quasiparticle processes in Fig. 4.4.

and would converge to the usual Born rate (leading order perturbative rate) [134] at high mass whereas the latter one $(q_+\bar{q}_- \rightarrow \gamma^*)$ initially grows at a very fast rate, but then decreases slowly and finally drops very quickly. The behavior of the latter process can easily be understood from the dispersion properties of quark and plasmino mode. Summing up, the total contribution of all theses five processes is displayed in Fig. 4.6. This is compared with similar dispersive contribution when $\gamma_G = 0$ [18], comprising processes $q_+ \rightarrow q_-\gamma^*$, $q_+\bar{q}_+ \rightarrow \gamma^*$, $q_-\bar{q}_- \rightarrow \gamma^*$ and $q_+\bar{q}_- \rightarrow \gamma^*$. We note that when $\gamma_G = 0$, the dilepton rate contains both van-Hove peaks and an energy gap [18]. In presence of the Gribov term $(\gamma_G \neq 0)$, the van-Hove peaks remain, but the energy gap disappears due to the annihilation of new massless Gribov modes, $q_G\bar{q}_G \rightarrow \gamma^*$.

In Fig. 4.7 we compare the rates obtained using various approximations: leading-order perturbative (Born) rate [134], quenched LQCD rate [49, 52], and with and without the Gribov term. The non-perturbative rate with the Gribov term shows important structures

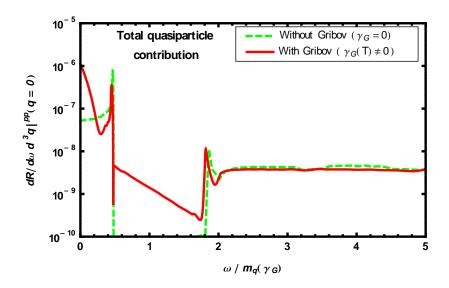


Figure 4.6: Comparison of dilepton production rates involving various quasiparticle modes with and without inclusion of γ_G .

compared to the Born rate at low energies. But when compared to the total HTLpt rate ⁴ it is suppressed in the low mass region due to the absence of Landau cut contribution for $\gamma_G \neq 0$. It seems as if the higher order Landau cut contribution due to spacelike momenta for $\gamma_G = 0$ is replaced by the soft process involving spacelike Gribov modes in the collective excitations for $\gamma_G \neq 0$. We also note that the dilepton rate [168] using the spectral function constructed with two pole ansatz by analyzing LQCD propagator in quenched approximation [166, 167] shows similar structure as found here for $\gamma_G \neq 0$. On the other hand, such structure at low mass is also expected in the direct computation of dilepton rate from LQCD in quenched approximation [49,52]. However, a smooth variation of the rate was found at low mass. The computation of dilepton rate in LQCD involves various intricacies and uncertainties. This is because, as noted in sec. 4.1, the spectral

⁴Since HTL spectral function (i.e, $\gamma_G = 0$) has both pole and Landau cut contribution, so the HTLpt rate [18] contains an additional *higher order* contribution due to the Landau cut stemming from spacelike momenta.

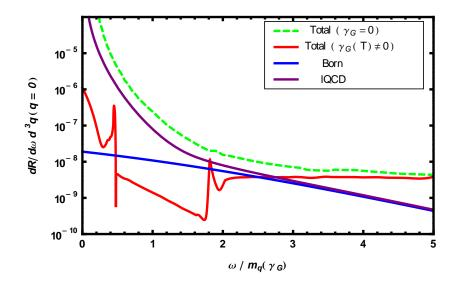


Figure 4.7: Comparison of various dilepton production rates from the deconfined matter.

function in continuous time is obtained from the correlator in finite set of discrete Euclidean time using a probabilistic MEM method [21,22] with a somewhat ad hoc continuous ansatz for the spectral function at low energy causing fundamental difficulties in performing the necessary analytic continuation in LQCD. Until LQCD overcomes the uncertainties and difficulties in the computation of the vector spectral function, one needs to depend, at this juncture, on the prediction of the effective approaches for dilepton rate at low mass in particular. We further note that at high-energies the rate for both $\gamma_G = 0$ and $\gamma_G \neq 0$ is higher than the lattice data and Born rate. This is a consequence of using the HTL selfenergy also at high-energies/momentum where the soft-scale approximation breaks down. Nevertheless, the low mass rate obtained here by employing the non-perturbative magnetic scale ($\gamma_G \neq 0$) in addition to the electric scale allows for a model-based inclusion of the effect of confinement and the result has a somewhat rich structure at low energy compared to that obtained using only the electric scale ($\gamma_G = 0$) as well in LQCD.

We make some general comments of the dilepton rate below. If one looks at the dis-

persion plots in Fig. 4.1 for $\gamma_G = 0$ then one finds that ω_- falls off exponentially and approaches light cone whereas ω_+ does not follow exponential fall off to light cone but follows a trend $[p + m_q^2(T)/p]$ for large p. On the other hand, in presence of $\gamma_G \neq 0$ both ω_{-} and ω_{G} approach light cone very fast but again ω_{+} has similar asymptotic behaviour as before. This feature of ω_+ makes the dilepton rate at large ω in Fig. 4.7 leveled for both $\gamma_G = 0$ and $\gamma_G \neq 0$ because the dominant contribution comes from the annihilation of two ω_+ as discussed in Fig. 4.5. In general the dilepton rate in Fig. 4.7, behaves as $\sim \exp(-\omega/T)$ for $\gamma_G(T) = 0$ due to the Landau damping contribution coming from quasigluons in a hot and dense medium. As the Landau cut contribution is missing in $\gamma_G(T) \neq 0$ case, one finds a leveling off at low ω [In other words since the Landau damping contribution is absent for $\gamma_G(T) \neq 0$ the rate is again leveled with that of pole-pole contribution for $\gamma_G = 0$ as shown in Fig. 4.6 except in the mass gap region]. We further note that LQCD rate [49] matches with Born rate at large ω just because it has assumed a free spectral function for large ω . On the other hand the LQCD spectral function [49] at low ω is sensitive to the prior assumptions and in such a case the spectral function extracted using MEM [21, 22] analysis should carefully be interpreted with proper error analysis [21]. Since the MEM analyses is sensitive to prior assumption but is not very sensitive to the structure of the spectral function at small ω , so the error is expected to be significantly large at small ω . The existence of fine structure such as van Hove singularities at small ω cannot be concluded from the LQCD rate [49].

4.4 Conclusions and outlook

In this chapter we considered the effect of inclusion of magnetic screening in the context of the Gribov-Zwanziger picture of confinement. In covariant gauge, this was accomplished

by adding a masslike parameter, the Gribov parameter, to the bare gluon propagator resulting in the non-propagation of gluonic modes. Following Ref. [25] we obtained the resummed quark propagator taking into account the Gribov parameter. A new key feature of the resulting resummed quark propagator is that it contains no discontinuities. In the standard perturbative hard-thermal loop approach there are discontinuities at spacelike momentum associated with Landau damping which seem to be absent in the GZ-HTL approach. Using the resulting quark propagator, we evaluated the spectral function, finding that it only contains poles for $\gamma_G \neq 0$. We then used these results to compute the DPR at vanishing three-momentum. For the dilepton production rate, we found that, due to the absence of Landau damping for $\gamma_G \neq 0$, the rate contains sharp structures, e.g. Van Hove singularities, which don't seem to be present in the lattice data. That being said, since the lattice calculations used a perturbative ansatz for the spectral function when performing their MEM analysis [21] of the spectral function, it is unclear how changing the underlying prior assumptions about the spectral function would affect the final lattice results. Moreover, the error analysis for spectral function with MEM prescription [22] has to be done carefully than it was done in LQCD calculation [49]. Since the result is sensitive to the prior assumptions, the error seems to become large and as a result no conclusion can be drawn for fine structures at low mass dileptons from the LQCD result. The absence of quasigluons responsible for Landau cut makes the results for the dilepton production drastically different from those in perturbative approaches. We conclude that the results with present GZ action is in conflict with those in perturbative approaches due to the absence of Landau cut contribution in the non-perturbative quark propagator.

CHAPTER 5

DILEPTON PRODUCTION RATE IN A MAGNETIZED HOT MEDIUM

In this chapter we explore the electromagnetic spectral properties and evaluate the DPR for the hot magnetized medium supposedly produced in non-central HIC. We will mainly discuss two limiting scenarios; the very strongly magnetized medium just after the collision takes place where non-perturbative strong field approximation has to be used and the weakly magnetized medium after the system thermalizes, where the modification due to the magnetic field comes as a perturbation. This chapter is based on two papers; some part of *Electromagnetic spectral properties and Debye screening of a strongly magnetized hot medium* by Aritra Bandyopadhyay, Chowdhury Aminul Islam and Munshi G Mustafa, **Phys.Rev. D94 (2016) no.11, 114034** and *Effect of magnetic field on dilepton production in a hot plasma* by Aritra Bandyopadhyay and S. Mallik, **Phys.Rev. D95 (2017) no.7, 074019**.

5.1 Introduction

In section 1.3 we briefly discussed about the non-central HICs and how magnetic field can be generated in these types of collisions. The presence of an external anisotropic field includes a new scale in the medium. So, the present theoretical tools require corresponding modification to be applied appropriately to investigate the hot and magnetized medium. An intense research activity is underway to study the properties of strongly interacting matter in presence of an external magnetic field: resulting in the emergence of several novel phenomena, e.g., chiral magnetic effect [201–203], finite temperature magnetic catalysis [204–206] and inverse magnetic catalysis [207–214]; chiral- and color-symmetry broken/restoration phase [215–217]; thermodynamic properties [218, 219], refractive indices and decay constant [220, 221] of mesons in hot magnetized medium; soft photon production from conformal anomaly [222, 223] in HICs; modification of dispersion properties in a magnetized hot QED medium [224]; syncroton radiation [145], dilepton production from a hot magnetized QCD plasma [144, 145, 225, 226] and in strongly coupled plasma in a strong magnetic field [227]. Also experimental evidences of photon anisotropy, provided by the PHENIX Collaboration [228], have posed a challenge for existing theoretical models. Subsequently some theoretical explanations are made by assuming the presence of a large anisotropic magnetic field in heavy ion collisions [222]. This suggests that there is clearly an increasing demand to study the effects of intense background magnetic fields on various aspects and observables of non-central heavy-ion collisions.

Processes like cyclotron emission which are usually abandoned in vacuum become active in presence of an external magnetic field [229]. These processes affect the photon propagation and thus the spectral function. In vacuum, a full description of polarization tensor in presence of an external magnetic field have already been studied [230–234]. At this point we also note that the dilepton production rate under extreme magnetic fields have been addressed earlier by Tuchin [145,225,226] in a more phenomenological way. In order to estimate the dilepton production with logarithmic accuracy [225,226], a semi-classical Weiszäcker-Williams method [235,236] was employed to obtain the dilepton production rate by a hard quark as a convolution of the real photon decay rate with the flux of equivalent photons emitted by a fast quark. In this calculation it was approximated that the virtuality of photon has negligible effect on photon emission and on dilepton production. Recently, Sadooghi and Taghinavaz [144] have analyzed in details the dilepton production rate for magnetized hot and dense medium in a formal field theoretic approach using Ritus eigenfunction method [237]. In this chapter we use such formal field theoretic approach along with Schwinger method [153] to obtain the electromagnetic spectral function and the dilepton rate in both strong and weak field approximation.

The chapter is organized as follows: In section 5.2 we will revise the Schwinger proper time formalism. In section 5.3 we will explore the electromagnetic spectral properties of a strongly magnetized medium and hence compute the DPR. In section 5.4 we will study the DPR in another limiting case, i.e. the weakly magnetized medium before concluding in section 5.5.

5.2 Schwinger proper-time Formalism

The effect of magnetic field in different processes arises through the altered propagation of particles in this field. A non-perturbative, gauge covariant expression for the Dirac propagator in an external electromagnetic field was derived long ago by Schwinger in an elegant way, using a proper-time parameter [153]. It has since been re-derived and applied to many processes [27, 152, 211, 229–231, 233, 234, 237].

The equation of motion for a fermion in presence of a magnetic field is shown in 2.7. Following that, we know that the propagator

$$S(X, X') = i \langle 0 | T\psi(X)\bar{\psi}(X') | 0 \rangle$$
(5.1)

satisfies

$$[i\gamma^{\mu}(\partial_{\mu} + iq_{f}A_{\mu}) - m_{f}]S(X, X') = -\delta^{4}(X - X').$$
(5.2)

Here $|0\rangle$ is the vacuum state of the Dirac field (in presence of A_{μ}). Defining states labeled by space-time coordinate (suppressing spinor indices), we regard S(X, X') as the matrix element of an operator S

$$S(X, X') = \langle X|S|X' \rangle.$$
(5.3)

Then Eq. (5.2) can be written as

$$(\gamma^{\mu}\Pi_{\mu} - m_f)S = -1, \quad \Pi_{\mu} = P_{\mu} - q_f A_{\mu}, \quad P_{\mu} = i\partial_{\mu}$$
 (5.4)

which has the formal solution ¹

Schwinger relates these quantities to the dynamical properties of a particle with coordinate X^{μ} and canonical and kinematical momenta P^{μ} and Π^{μ} respectively. Using their commu-

¹Another equivalent form follows by writing $(\not\!\!\!/ + m)$ on the right in Eq. (5.5) [153], but we shall not use it.

tation relations, we get $\not{I}^2 = \Pi^2 - \frac{q_f}{2}\sigma F$. Defining $H = -\Pi^2 + m_f^2 + \frac{q_f}{2}\sigma F$ we can write Eq. (5.5) as

$$S = (\not{\!\!\!I} + m_f) i \int_0^\infty ds U(s), \quad U = e^{-iHs}.$$
 (5.6)

As the notation suggests, U(s) may be regarded as the evolution operator of the particle with Hamiltonian H in time s.

We now go to Heisenberg representation, where the operators X_{μ} and Π_{μ} as well as the base ket become time dependent,

$$X_{\mu}(s) = U^{\dagger}(s)X_{\mu}U(s), \ \Pi_{\mu}(s) = U^{\dagger}(s)\Pi_{\mu}U(s), \ |X';s\rangle = U^{\dagger}(s)|X';0\rangle$$
(5.7)

Then the construction of the propagator reduces to the evaluation of

$$\langle X''|U(s)|X'\rangle = \langle X'';s|X';0\rangle, \tag{5.8}$$

which is the transformation function for a state, in which the operator $X_{\mu}(s = 0)$ has the value of X'_{μ} , to a state, in which $X_{\mu}(s)$ has the value X''_{μ} .

The equation of motion for $X_{\mu}(s)$ and $\Pi_{\mu}(s)$ following from Eq. (5.7) can be solved to get

$$\Pi(s) = -\frac{1}{2}q_f F e^{-q_f F s} \sinh^{-1}(q_f F s) \left(X(s) - X(0)\right)$$
(5.9)

which may also be put in the reverse order on using the antisymmetry of $F_{\mu\nu}$. The matrix element $\langle X''; s | \Pi^2(s) | X'; 0 \rangle$ can now be obtained by using the commutator $[X_{\mu}(s), X_{\nu}(0)]$ to reorder the operators $X_{\mu}(0)$ and $X_{\nu}(s)$. We then get

$$\langle X''; s | H(X(s), \Pi(s)) | X'; 0 \rangle = f(X''; X'; s) \langle X''; s | X'; 0 \rangle$$
(5.10)

where

$$f = (X'' - X')K(X'' - X') - \frac{i}{2} \operatorname{Tr}[q_f F \operatorname{coth}(q_f F s)] - m_f^2 - \frac{q_f}{2} \sigma F,$$

$$K = \frac{(q_f F)^2}{4} \sinh^{-2}(q_f F s).$$
(5.11)

We are now in a position to find the transformation function, which from Eq. (5.8) is found to satisfy

$$i\frac{d}{ds}\langle X'';s|X';0\rangle = \langle X'';s|H|X';s\rangle.$$
(5.12)

It can be solved as

$$\langle X''; s | X'; 0 \rangle = \phi(X'', X') \cdot \frac{i}{(4\pi)^2 s^2} e^{-L(s)} \times \\ \exp\left(-\frac{i}{4}(X'' - X')q_f F \coth(q_f F s)(X'' - X')\right) \exp\left(-i(m_f^2 + \frac{1}{2}q_f \sigma F)\right) (5.13)$$

where

$$L(s) = \frac{1}{2} \operatorname{Tr} \ln \left[(q_f F s)^{-1} \sinh(q_f F s) \right].$$
 (5.14)

Here $\phi(X'', X')$ is a phase factor involving an integral over the potential A_{μ} on a straight line connecting X' and X''. It will cancel out in our calculation. The spinor propagator is

now given by

$$S(X'', X') = i \int_{0}^{\infty} ds \langle X'' | (\not\!\!\!1 + m_f) U(s) | X' \rangle$$

= $i \int_{0}^{\infty} ds \left[\gamma^{\mu} \langle X''; s | \Pi_{\mu}(s) | X'; 0 \rangle + m_f \langle X''; s | X'; 0 \rangle \right]$ (5.15)

with $\Pi_{\mu}(s)$ and $\langle X''; s | X'; 0 \rangle$ given by Eqs. (5.9) and (5.13).

We now specialize the external electromagnetic field to magnetic field B in the z direction, $F^{12} = -F^{21} = B$. It is convenient to diagonalize the antisymmetric 2×2 matrix F^{ij} with eigenvalues $\pm iB$. Going over to spatial metric we get

$$S(X) = \frac{i}{(4\pi)^2} \int \frac{ds}{s} \frac{q_f B}{\sin(q_f Bs)} \exp\left[\frac{i}{4} X_\perp^2 q_f B \cot(q_f Bs) - \frac{i}{4s^2} X_\parallel^2 - i(m_f^2 + \frac{1}{2} q_f \sigma F)s\right] \\ \times \left[\left(\frac{1}{2s} (X \cdot \gamma)_\parallel + m_f\right) \left(\cos(q_f Bs) - \gamma^1 \gamma^2 \sin(q_f Bs)\right) - \frac{q_f B}{2\sin(q_f Bs)} (X \cdot \gamma)_\perp\right]$$
(5.16)

which can be Fourier transformed to

Below we outline the notation we have used in (5.17) and are going to follow throughout as

$$\begin{split} a^{\mu} &= a^{\mu}_{\shortparallel} + a^{\mu}_{\bot}; \ \ a^{\mu}_{\shortparallel} = (a^{0}, 0, 0, a^{3}); \ \ a^{\mu}_{\bot} = (0, a^{1}, a^{2}, 0), \\ g^{\mu\nu} &= g^{\mu\nu}_{\shortparallel} + g^{\mu\nu}_{\bot}; \ \ g^{\mu\nu}_{\shortparallel} = \text{diag}(1, 0, 0, -1); \ \ g^{\mu\nu}_{\bot} = \text{diag}(0, -1, -1, 0), \\ (a \cdot b) &= (a \cdot b)_{\shortparallel} - (a \cdot b)_{\bot}; \ \ (a \cdot b)_{\shortparallel} = a^{0}b^{0} - a^{3}b^{3}; \ \ (a \cdot b)_{\bot} = (a^{1}b^{1} + a^{2}b^{2}), \end{split}$$

where \parallel and \perp are, respectively, the parallel and perpendicular components, which are now separated out in presence of the anisotropic external magnetic field. Note that the longitudinal and transverse directions are defined with respect to the direction of magnetic field, not the collision axis of ions.

5.3 Strong field approximation

At the time of the non-central HIC the initial magnitude of the produced magnetic field can be very high as measured in RHIC and LHC. We know that the energy levels of a moving charged particle in presence of a magnetic field get discretized, which are known as the Landau Levels (see 2.7). One fascinating prospect of having a very strong background magnetic field is that only the LLL, whose energy is independent of the strength of the magnetic field, remains active in that situation. That is why, the LLL dynamics becomes solely important in the strong magnetic field approximation and the higher order contributions, *i.e*, the radiative corrections play a significant role in this context, as it is the only way to get the *B* dependence in the LLL energy.

In this section we will mainly investigate the nature of the in-medium electromagnetic spectral function in presence of a very strong but constant magnetic field strength $(q_f B \gg T^2)$, which could be relevant for initial stages of a non-central heavy-ion collision, as a high intensity magnetic field is believed to be produced there. After that we will compute the DPR for this strongly magnetized medium. We will use the LLL approximation to implement the strong magnetic field in the system which will also analytically simplify our calculation. Below we have considered a two-flavor system ($N_f = 2$) of equal current quark mass ($m_f = m_u = m_d = 5$ MeV if not said otherwise).

5.3.1 Fermion propagator within strong magnetic field

After performing the proper time integration [152], the fermion propagator in (5.17) can be represented as sum over discrete energy spectrum of the fermion

$$iS_m(K) = ie^{-\frac{K_\perp^2}{q_f B}} \sum_{n=0}^{\infty} \frac{(-1)^n D_n(q_f B, K)}{K_{\shortparallel}^2 - m_f^2 - 2nq_f B},$$
(5.18)

with Landau levels $n = 0, 1, 2, \cdots$ and

$$D_{n}(q_{f}B,K) = (\not\!\!\!K_{\parallel} + m_{f}) \Big((1 - i\gamma^{1}\gamma^{2})L_{n}\left(\frac{2K_{\perp}^{2}}{q_{f}B}\right) - (1 + i\gamma^{1}\gamma^{2})L_{n-1}\left(\frac{2K_{\perp}^{2}}{q_{f}B}\right) \Big) -4\not\!\!\!\!K_{\perp}L_{n-1}^{1}\left(\frac{2K_{\perp}^{2}}{q_{f}B}\right),$$
(5.19)

where $L_n^{\alpha}(\boldsymbol{x})$ is the generalized Laguerre polynomial written as

$$(1-z)^{-(\alpha+1)} \exp\left(\frac{xz}{z-1}\right) = \sum_{n=0}^{\infty} L_n^{\alpha}(x) z^n.$$
 (5.20)

When the external magnetic field is very strong [238], i.e. $q_f B \to \infty$, it pushes all the Landau levels $(n \ge 1)$ to infinity compared to the LLL with n = 0 (See Fig. 5.1). For LLL approximation in the strong field limit the fermion propagator in (5.18) reduces to a simplified form as

where K is four momentum and we have used the properties of generalized Laguerre polynomial, $L_n \equiv L_n^0$ and $L_{-1}^{\alpha} = 0$. The appearance of the projection operator $(1 - i\gamma_1\gamma_2)$

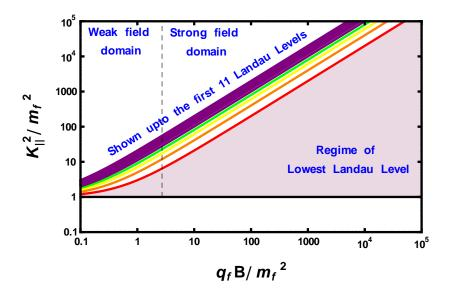


Figure 5.1: Thresholds corresponding to a few Landau Levels are displayed as a function of $q_f B/m_f^2$. This threshold plot is obtained by solving $(\omega^2 - 4m_f^2 - 8nq_f B) = 0$ with zero photon momentum following energy conservation in a background magnetic field in general. Also the regime of the LLL at strong magnetic field approximation is shown by the shaded area.

in (5.21) indicates that the spin of the fermions in LLL are aligned along the field direction [27, 152]. As $K_{\perp}^2 \ll q_f B$, one can see from (5.21) that an effective dimensional reduction from (3+1) to (1+1) takes place in the strong field limit within LLL approximation.

5.3.2 Photon polarization tensor in vacuum (T = 0)

The effective dimensional reduction mentioned above in 5.3.1 plays an important role in catalyzing the spontaneous chiral symmetry breaking [27, 152]. This is because of the fact that the fermion pairing taking place in LLL enhances the generation of fermionic mass through the chiral condensate in strong field limit at T = 0. The pairing dynamics is

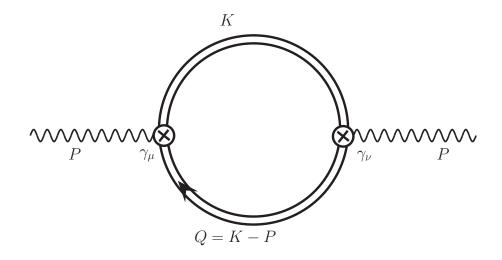


Figure 5.2: Photon polarization tensor in the limit of strong field approximation.

essentially (1+1) dimensional where the fermion pairs fluctuate in the direction of magnetic field. It is also interesting to see how these fermionic pairs respond to the electromagnetic fields. The fluctuation of fermion pairs in LLL as shown in Fig. 5.2 is a response to the polarization of the electromagnetic field and would reveal various properties of the system in presence of magnetic field. Also the response to the electromagnetic field at $T \neq 0$ due to the thermal fluctuation of charged fermion pairs in LLL would also be very relevant for the initial stages of the noncentral heavy-ion collisions where the intensity of the generated magnetic field is very high.

Now in one-loop photon polarization in Fig. 5.2 the effective fermionic propagator in strong field approximation is represented by a double line and the electromagnetic vertex remains unchanged ² denoted by a crossed circle. As mentioned earlier, the spin of the

²This is not very apparent from the momentum space effective propagator in (5.21) because of the presence of the projection operator. In Ref. [239] the Ward-Takahashi identity in LLL for fermion-antifermiongauge boson in massless QED in presence of constant magnetic field was shown to be satisfied by considering the effective fermion propagator, bare vertex and free gauge boson propagator in ladder approximation through Dyson-Schwinger approach in a representation where the fermion mass operator is diagonal in mo-

fermions in LLL are aligned in the direction of the magnetic field because of the projection operator in (5.21). In QED, vertex with two fermions from LLL make the photon spin equals to zero in the field direction [152] and there is no polarization in the transverse direction. Thus the longitudinal components (*i.e.*, (0,3) components) of QED vertex would only be relevant.

Now in the strong field limit the self-energy in (2.41) can be computed as

$$\Pi_{\mu\nu}(P)\Big|_{sfa} = -i\sum_{f} q_{f}^{2} \int \frac{d^{4}K}{(2\pi)^{4}} \operatorname{Tr}_{c} \left[\gamma_{\mu}S_{ms}(K)\gamma_{\nu}S_{ms}(Q)\right]$$

$$= -iN_{c}\sum_{f} q_{f}^{2} \int \frac{d^{2}K_{\perp}}{(2\pi)^{2}} \exp\left(\frac{-K_{\perp}^{2}-Q_{\perp}^{2}}{q_{f}B}\right)$$

$$\times \int \frac{d^{2}K_{\parallel}}{(2\pi)^{2}} \operatorname{Tr}\left[\gamma_{\mu}\frac{k_{\parallel}+m_{f}}{K_{\parallel}^{2}-m_{f}^{2}}(1-i\gamma_{1}\gamma_{2})\gamma_{\nu}\frac{Q_{\parallel}+m_{f}}{Q_{\parallel}^{2}-m_{f}^{2}}(1-i\gamma_{1}\gamma_{2})\right] (5.22)$$

where '*sfa*' indicates the strong field approximation and Tr represents only the Dirac trace. Now one can notice that the longitudinal and transverse parts are completely separated and the gaussian integration over the transverse momenta can be done trivially, which leads to

$$\Pi_{\mu\nu}(P)\Big|_{sfa} = -iN_c \sum_f e^{-P_{\perp}^2/2q_f B} \frac{q_f^3 B}{\pi} \int \frac{d^2 K_{\parallel}}{(2\pi)^2} \frac{S_{\mu\nu}}{(K_{\parallel}^2 - m_f^2)(Q_{\parallel}^2 - m_f^2)}, (5.23)$$

with the tensor structure $S_{\mu\nu}$ that originates from the Dirac trace is

$$S_{\mu\nu} = K^{\shortparallel}_{\mu}Q^{\shortparallel}_{\nu} + Q^{\shortparallel}_{\mu}K^{\shortparallel}_{\nu} - g^{\shortparallel}_{\mu\nu}\left((K\cdot Q)_{\shortparallel} - m_f^2\right),$$
(5.24)

where the Lorentz indices μ and ν are restricted to longitudinal values. In vacuum, (5.23) can be simplified using the Feynman parametrization technique [238], after which the struc-

mentum space.

ture of the photon polarization tensor can be written in compact form as

$$\Pi_{\mu\nu}(P) = \left(\frac{P_{\mu}^{\shortparallel}P_{\nu}^{\shortparallel}}{P_{\shortparallel}^{2}} - g_{\mu\nu}^{\shortparallel}\right)\Pi(P^{2}),$$
(5.25)

which directly implies that due to the current conservation, the two point function is transverse. The scalar function $\Pi(P^2)$ is given by,

$$\Pi(P^2) = \sum_{f} \frac{N_c \, q_f^3 B}{8\pi^2 m_f^2} \, e^{-\frac{P_\perp^2}{2q_f B}} \left[4m_f^2 + \frac{8m_f^4}{P_{\scriptscriptstyle \parallel}^2} \left(1 - \frac{4m_f^2}{P_{\scriptscriptstyle \parallel}^2}\right)^{-\frac{1}{2}} \ln \frac{\left(1 - \frac{4m_f^2}{P_{\scriptscriptstyle \parallel}^2}\right)^{\frac{1}{2}} + 1}{\left(1 - \frac{4m_f^2}{P_{\scriptscriptstyle \parallel}^2}\right)^{\frac{1}{2}} - 1} \right] \, (5.26)$$

We note that the lowest threshold for a photon to decay into fermion and antifermion is provided by the energy conservation when photon momenta $P_{\parallel}^2 = (m_f + m_f)^2 = 4m_f^2$. Interestingly $\Pi(P^2)$ is singular in presence of magnetic field at this threshold. This is because of the appearance of the pre-factor $\sqrt{1 - 4m_f^2/P_{\parallel}^2}$ in the denominator of the second term in (5.26) due to the dimensional reduction from (3+1) to (1+1) in presence of the strong magnetic field. This behavior is in contrast to that in absence of the magnetic field where a similar prefactor appears in the numerator [240]. Now, we explore $\Pi(P^2)$ physically in the following two domains around the LT, $P_{\parallel}^2 = 4m_f^2$:

1. Region-I $P_{\parallel}^2 < 4m_f^2$: In this case with $a = \sqrt{4m_f^2/P_{\parallel}^2 - 1}$, let us write the logarithmic term in the second term of (5.26) as

$$\ln\left(\frac{ai+1}{ai-1}\right) = \ln\left(\frac{re^{i\theta_1}}{re^{i\theta_2}}\right) = i(\theta_1 - \theta_2),\tag{5.27}$$

where $r = \sqrt{(1+a^2)}$, $\theta_1 = \arctan(a)$ and $\theta_2 = \arctan(-a)$. Thus in (5.26) the logarithmic term is purely imaginary but overall $\Pi(P^2)$ is real because of the prefactor $(1 - 4m_f^2/P_{_{||}}^2)^{-1/2}$ being imaginary. Even if we choose the limit $P_{_{||}}^2 < 0$, then too the whole term is real again, since the denominator of the logarithmic term, $\sqrt{1 - 4m_f^2/P_{_{II}}^2}$, is always greater than unity. So in the region $P_{_{II}}^2 < 4m_f^2$, $\Pi(P^2)$ is purely real.

Region-II P²₁₁ > 4m²_f: Though in this limit the prefactor is real definite, but the denominator in the logarithmic term becomes negative and a complex number arises from it as ln(-x) = ln |x| + i π. Thus we get both real and imaginary contributions, *i.e*, Re Π(P²) and Im Π(P²), in this limit. The imaginary contribution is relevant for studying the spectral function and its spectral properties.

We now extract the vacuum spectral function in presence of strong magnetic field following (2.43) as

$$\rho \Big|_{sfa}^{\text{vacuum}} = \frac{1}{\pi} \text{Im} \left. C^{\mu}_{\mu}(P) \right|_{sfa}^{\text{vacuum}}$$
$$= N_c \sum_{f} \frac{q_f B m_f^2}{\pi^2 P_{\parallel}^2} e^{-P_{\perp}^2/2q_f B} \Theta \left(P_{\parallel}^2 - 4m_f^2 \right) \left(1 - \frac{4m_f^2}{P_{\parallel}^2} \right)^{-1/2}. \quad (5.28)$$

As seen above, the imaginary part is restricted by the LT, $P_{\parallel}^2 = 4m_f^2$. Below this threshold $(P_{\parallel}^2 < 4m_f^2)$, $\Pi(P^2)$ is real and there is no electromagnetic spectral contribution in vacuum with strong magnetic field as can be seen from region I in the left panel of Fig. 5.3. This implies that there is also no creation of particle and antiparticle in vacuum below LT because the width of the electromagnetic spectral function vanishes. Beyond LT there is also a continuous contribution (blue solid line in region II) in real part of $\Pi(P^2)$. As is seen the real part of $\Pi(P^2)$ is continuous both below and above the LT but has a discontinuity at the LT, $P_{\parallel}^2 = 4m_f^2$. Though we are interested in the imaginary part, we want to note that the real part can be associated with the dispersion property of vector boson ³.

³This has been discussed in Refs. [56, 86] without magnetic field and in Ref. [152] with magnetic field.

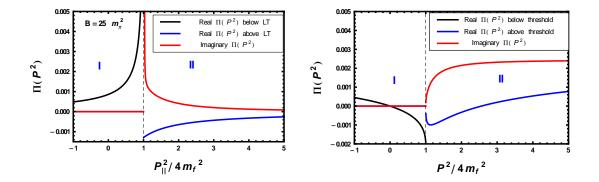


Figure 5.3: Plot of real and imaginary parts of $\Pi(P^2)$ as a function scaled photon momentum square with respect to LT in various kinematic regions I and II as discussed in the text in presence of a strong magnetic field (left panel) and in absence of a magnetic field (right panel).

On the other hand the imaginary part of the electromagnetic polarization tensor is associated with interesting spectral properties of the system. So, beyond the LT $(P_{II}^2 > 4m_f^2)$ there is nonzero continuous contribution to the electromagnetic spectral function as given by (5.28) and represented by a red solid line in region II in the left panel of Fig. 5.3. The right panel of Fig. 5.3 displays the analytic structure of vacuum $\Pi(P^2)$ in absence of magnetic field [240]. In particular the comparison of the imaginary part of $\Pi(P^2)$ in absence of the magnetic field with that in presence of the strong magnetic field reveals an opposite trend around LT. This is due to the effect of dimensional reduction in presence of the strong magnetic field. As a consequence the imaginary part of $\Pi(P^2)$ in particle and antiparticle, vis-a-vis an enhancement of the dilepton production from the hot and dense medium produced in heavy-ion collisions.

5.3.3 Photon polarization tensor in medium ($T \neq 0$)

So far in 5.3.2 we have discussed some aspects of the electromagnetic polarization tensor with a strong background magnetic field in vacuum. Now we extend this to explore the spectral properties of a strongly magnetized medium created in non-central HICs.

In presence of medium, without any loss of information we can contract the indices μ and ν in (5.23), thus resulting in further simplification as

$$\Pi^{\mu}_{\mu}(P)\Big|_{sfa} = -iN_c \sum_{f} e^{-P_{\perp}^2/2q_f B} \frac{q_f^3 B}{\pi} \int \frac{d^2 K_{\parallel}}{(2\pi)^2} \frac{2m_f^2}{(K_{\parallel}^2 - m_f^2)(Q_{\parallel}^2 - m_f^2)}.$$
 (5.29)

At finite temperature this can be written by replacing the p_0 integral by Matsubara sum as

$$\Pi^{\mu}_{\mu}(P)\Big|_{sfa} = -iN_c \sum_{f} e^{\frac{-P_{\perp}^2}{2q_f B}} \frac{2q_f^3 Bm_f^2}{\pi} \left(iT \sum_{k_0}\right) \int \frac{dk_3}{2\pi} \frac{1}{(K_{\shortparallel}^2 - m_f^2)(Q_{\shortparallel}^2 - m_f^2)}.$$
(5.30)

We now perform the Matsubara sum using the mixed representation prescribed by Pisarski [241], where the trick is to dress the propagator in a way, such that it is spatial in momentum representation, but temporal in co-ordinate representation:

$$\frac{1}{K_{\shortparallel}^2 - m_f^2} \equiv \frac{1}{k_0^2 - E_k^2} = \int_0^\beta d\tau e^{k_0 \tau} \Delta_M(\tau, k),$$
(5.31)

and

$$\Delta_M(\tau,k) = \frac{1}{2E_k} \left[(1 - n_F(E_k)) e^{-E_k \tau} - n_F(E_k) e^{E_k \tau} \right],$$
(5.32)

where $E_k = \sqrt{k_3^2 + m_f^2}$ and $n_F(x) = (\exp(\beta x) + 1)^{-1}$ is the Fermi-Dirac distribution

function with $\beta = 1/T$. Using these, (5.30) can be simplified as

$$\Pi^{\mu}_{\mu}(P)\Big|_{sfa} = N_c \sum_{f} e^{\frac{-P_{\perp}^2}{2q_f B}} \frac{2q_f^3 B m_f^2}{\pi} T \sum_{k_0} \int \frac{dk_3}{2\pi} \\ \times \int_{0}^{\beta} d\tau_1 \int_{0}^{\beta} d\tau_2 \ e^{k_0 \tau_1} \ e^{(k_0 - p_0) \tau_2} \Delta_M(\tau_1, k) \Delta_M(\tau_2, q) \\ = N_c \sum_{f} e^{\frac{-P_{\perp}^2}{2q_f B}} \frac{2q_f^3 B m_f^2}{\pi} \int \frac{dk_3}{2\pi} \int_{0}^{\beta} d\tau \ e^{p_0 \tau} \Delta_M(\tau, k) \Delta_M(\tau, q).$$
(5.33)

Now the τ integral is trivially performed as

$$\Pi^{\mu}_{\mu}(P)\Big|_{sfa} = N_c \sum_{f} e^{\frac{-P_{\perp}^2}{2q_f B}} \frac{2q_f^3 Bm_f^2}{\pi} \int \frac{dk_3}{2\pi} \sum_{l,r=\pm 1} \frac{(1 - n_F(rE_k)) (1 - n_F(lE_q))}{4(rl)E_k E_q(p_0 - rE_k - lE_q)} \times \left[e^{-\beta(rE_k + lE_q)} - 1\right].$$
(5.34)

One can now easily read off the discontinuity using

Disc
$$\left[\frac{1}{\omega + \sum_{i} E_{i}}\right]_{\omega} = -\pi \delta(\omega + \sum_{i} E_{i}),$$
 (5.35)

which leads to

$$\mathcal{I}m \Pi^{\mu}_{\mu}(P)\Big|_{sfa} = -N_c \pi \sum_{f} e^{\frac{-P_{\perp}^2}{2q_f B}} \frac{2q_f^3 Bm_f^2}{\pi} \int \frac{dk_3}{2\pi} \sum_{l,r=\pm 1} \frac{(1 - n_F(rE_k)) (1 - n_F(lE_q))}{4(rl)E_k E_q} \times \left[e^{-\beta(rE_k + lE_q)} - 1\right] \delta(\omega - rE_k - lE_q).$$
(5.36)

The general form of the delta function in (5.36) corresponds to four processes for the choice of $r = \pm 1$ and $l = \pm 1$ as discussed below:

1. r = -1 and l = -1 corresponds to a process with $\omega < 0$, which violates energy

conservation as all the quasiparticles have positive energies.

- 2. (a) r = +1 and l = −1 corresponds to a process, q → qγ, where a quark with energy E_k makes a transition to an energy E_q after emitting a timelike photon of energy ω. (b) r = −1 and l = 1 corresponds to similar case as (a). It has explicitly been shown in Appendix D that both processes are not allowed by the phase space and the energy conservation. In other words, the production of a timelike photon from one loop photon polarization tensor is forbidden by the phase space and the energy conservation.
- 3. r = 1 and s = 1 corresponds to a process where a quark and an antiquark annihilate to a virtual photon, which is the only allowed process:

So, considering the last case, one can write from (5.36)

$$\operatorname{Im} \Pi^{\mu}_{\mu}(P)\Big|_{sfa} = N_c \sum_{f} e^{\frac{-P_{\perp}^2}{2q_f B}} 2q_f^3 B m_f^2 \int \frac{dk_3}{2\pi} \,\delta(\omega - E_k - E_q) \frac{[1 - n_F(E_k) - n_F(E_q)]}{4E_k E_q} (5.37)$$

After performing the k_3 integral using (D.3) the spectral function in strong field approximation is finally obtained following (2.43) as

$$\rho \Big|_{sfa} = \frac{1}{\pi} \operatorname{Im} C^{\mu}_{\mu}(P) \Big|_{sfa}$$
$$= N_c \sum_{f} \frac{q_f B m_f^2}{\pi^2 P_{\shortparallel}^2} e^{-\frac{P_{\bot}^2}{2q_f B}} \Theta \left(P_{\shortparallel}^2 - 4m_f^2\right) \left(1 - \frac{4m_f^2}{P_{\shortparallel}^2}\right)^{-\frac{1}{2}} \left[1 - n_F(p_{+}^s) - n_F(p_{-}^s)\right] (5.38)$$

where

$$p_{\pm}^{s} = \frac{\omega}{2} \pm \frac{p_{3}}{2} \sqrt{\left(1 - \frac{4m_{f}^{2}}{P_{\parallel}^{2}}\right)}.$$
(5.39)

We note that the electromagnetic spectral function in strong field approximation obtained here in (5.38) using Schwinger method has a factor $[1 - n_F(p_+^s) - n_F(p_-^s)]$. This thermal factor appears when a quark and an antiquark annihilate to a virtual photon in a thermal medium, which is the only process allowed by the phase space as shown in our calculation.

The vacuum part in presence of the strong magnetic field can be easily separated out from (5.38) as

$$\rho\Big|_{sfa}^{\text{vacuum}} = N_c \sum_f \frac{q_f B m_f^2}{\pi^2 P_{\scriptscriptstyle \parallel}^2} e^{-P_{\perp}^2/2q_f B} \Theta \left(P_{\scriptscriptstyle \parallel}^2 - 4m_f^2\right) \left(1 - \frac{4m_f^2}{P_{\scriptscriptstyle \parallel}^2}\right)^{-1/2}, \quad (5.40)$$

which agrees with that obtained in (5.28).

We outline some of the important features of the spectral functions:

- (i) In general the electromagnetic spectral function in (5.38) vanishes in the massless limit of quarks. This particular feature arises because of the presence of magnetic field which reduces the system to (1 + 1) dimension. This can be further understood from the symmetry argument and is attributed to the CPT invariance of the theory [242]. Physically this observation further signifies that in (1 + 1) dimension an on-shell massless thermal fermion cannot scatter in the forward direction.
- (ii) The threshold, $P_{\parallel}^2 = 4m_f^2$, for LLL is independent of the magnetic field strength. It is also independent of T as $q_f B \gg T^2$ in the strong field approximation. Like vacuum case here also the spectral function vanishes below the threshold and there is no pair creation of particle and antiparticle. This is because the polarization tensor is purely real below the threshold. This implies that the momentum of the external photon supplies energy and virtual pair in LLL becomes real via photon decay.

- (iii) When the photon longitudinal momentum square is equal to the LT, $P_{\parallel}^2 = 4m_f^2$, it strikes the LLL and the spectral strength diverges because of the factor $(1 - 4m_f^2/P_{\parallel}^2)^{-1/2}$ that appears due to the dimensional reduction. Since the LLL dynamics is (1+1) dimensional, there is a dynamical mass generation [152,239] of the fermions through mass operator (*e.g.* chiral condensate), which causes the magnetic field induced chiral symmetry breaking in the system. This suggests that the strong fermion pairing takes place in LLL [152] even at the weakest attractive interaction between fermions in (3+1) dimension. A (3+1) dimensional weakly interacting system in presence of strong magnetic field can be considered as a strongly correlated system in LLL dynamics which is (1+1) dimensional. In that case m_f should be related to the dynamical mass provided by the condensates [152, 239]. One can incorporate it based on nonperturbative model calculations, then LT will change accordingly.
- (iv) The spectral strength starts with a high value for the photon longitudinal momentum $P_{\mu} > 2m_f$ due to the dimensional reduction or LLL dynamics and then falls off with increase of ω as there is nothing beyond the LLL in strong field approximation.

In Fig. 5.4 the variation of the spectral function with photon energy ω has been shown for different values of T in the left panel and for different values of magnetic field in the right panel. With increase in T the spectral strength in the left panel gets depleted because of the presence of the thermal weight factor $[1 - n_F(p_+^s) - n_F(p_-^s)]$ as the distribution functions $n_F(p_{\pm}^s)$ increase with T that restricts the available phase space. Nevertheless the effect of temperature is small in the strong field approximation as $q_f B \gg T^2$. On the other hand the spectral strength in the right panel increases with the increase of the magnetic field B as the spectral function is proportional to B.

In Fig. 5.5 the variation of the spectral function with photon energy ω is shown for

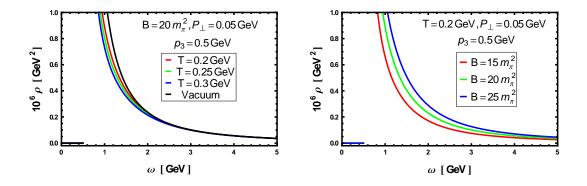


Figure 5.4: Left panel: Variation of the spectral function with photon energy for different values of T at fixed B, p_{\perp} and p_3 . Right panel: Same as left panel but for different values of magnetic field at fixed T, p_{\perp} and p_3 . The value of the magnetic field is chosen in terms of the pion mass m_{π} .

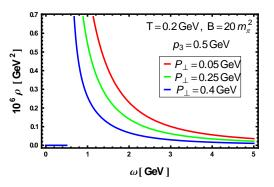


Figure 5.5: Variation of the spectral function with photon energy ω for different values of transverse momentum at fixed B, T and p_3 .

three different values of the transverse momentum P_{\perp} . The spectral function is found to get exponentially suppressed with the gradually increasing value of P_{\perp} .

We also consider a special case where the external three momentum (\vec{p}) of photon is

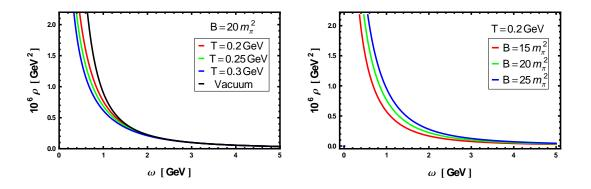


Figure 5.6: Same as Fig. 5.4 but for zero external three momentum (p) of photon.

taken to be zero and the simplified expression for the spectral function comes out to be,

$$\rho(\omega)\Big|_{sfa} = \frac{1}{\pi} \text{Im} \ C^{\mu}_{\mu}(\omega, \vec{p} = 0)\Big|_{sfa}$$
$$= N_c \sum_{f} \frac{q_f B m_f^2}{\pi^2 \omega^2} \Theta\left(\omega^2 - 4m_f^2\right) \left(1 - \frac{4m_f^2}{\omega^2}\right)^{-1/2} \left[1 - 2n_F\left(\frac{\omega}{2}\right)\right]. \ (5.41)$$

In Fig. 5.6 similar things are plotted as in Fig. 5.4 but for a simplified case of zero external three momentum of photon. As can be seen from (5.41), here the value of the threshold is shifted to photon energy as $\omega = 2m_f$ and the shape of the plots are slightly modified. In the following subsection 5.3.4 as a spectral property we discuss the leading order thermal dilepton rate for a magnetized medium.

5.3.4 Dilepton production rate

In 2.11, the three types of scenarios for the DPR in a magnetized medium within LLL approximation is already discussed in details. In this subsection we present our results for the first two scenarios respectively. We also note that since the third scenario is a rare possibility, we skip that discussion here. Though it can easily be obtained by using the

following results.

1. Quarks move in a strong magnetized medium but not the final lepton pairs

In this section the dilepton rate for massless ($m_l = 0$) leptons can be written following Eq. (2.61) as [32]

$$\frac{dN}{d^{4}Xd^{4}P}\Big|_{1} = \frac{5\alpha_{\rm em}^{2}}{27\pi^{2}} \frac{n_{B}(p_{0})}{P^{2}} [\rho]_{sfa}$$

$$= \frac{5N_{c}\alpha_{\rm em}^{2}}{27\pi^{4}} n_{B}(\omega) \sum_{f} \frac{q_{f}Bm_{f}^{2}}{P^{2}P_{\shortparallel}^{2}} e^{-P_{\perp}^{2}/2q_{f}B} \Theta \left(P_{\shortparallel}^{2} - 4m_{f}^{2}\right) \left(1 - \frac{4m_{f}^{2}}{P_{\shortparallel}^{2}}\right)^{-1/2} \times \left[1 - n_{F}(p_{+}^{s}) - n_{F}(p_{-}^{s})\right],$$
(5.42)

where the electromagnetic spectral function $[\rho]_{sfa}$ in hot magnetized medium has been used from (5.38). The invariant mass of the lepton pair is $M^2 \equiv \omega^2 - p_3^2 - P_{\perp}^2 = P_{\perp}^2 - P_{\perp}^2$.

In Fig. 5.7 a ratio of the dilepton rate in the present scenario with strong field approximation to that of the PLO (Born) dilepton rate is displayed as a function of the invariant mass. The left panel is for finite external photon momentum whereas the right panel is for zero external photon momenta. The features of the spectral function as discussed above are reflected in these dilepton rates. The LLL dynamics in strong field approximation enhances the dilepton rate as compared to the Born rate for a very low invariant mass ($\leq 100 \text{ MeV}$), whereas at high mass it falls off very fast similar to that of the spectral function since there is no higher LL in strong field approximation as noted in point (iv) of 5.3.3.

2. Both quark and lepton move in magnetized medium in strong field approximation

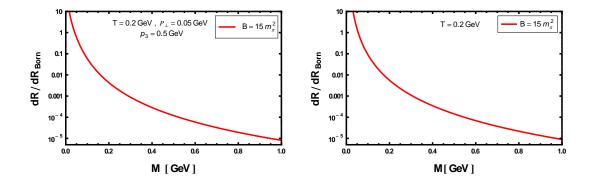


Figure 5.7: Plot of ratio of the Dilepton rate in the strong magnetic field approximation to the Born rate (PLO) for both finite (left panel) and zero (right panel) external three momentum of photon.

In the most general scenario the general expression of DPR is given by Eq. (2.67). For two-flavor case ($N_f = 2$) it becomes [32]

$$\frac{dN^{m}}{d^{4}Xd^{4}P}\Big|_{2} = \frac{10\alpha_{em}^{2}}{9\pi^{2}} \frac{n_{B}(p_{0})}{P_{\shortparallel}^{2}P^{4}} |eB|m_{l}^{2} \left(1 - \frac{4m_{l}^{2}}{P_{\shortparallel}^{2}}\right)^{-1/2} [\rho]_{sfa}$$

$$= \frac{10N_{c}\alpha_{em}^{2}}{9\pi^{4}}n_{B}(\omega) \sum_{f} \frac{|eB|q_{f}Bm_{f}^{2}m_{l}^{2}}{P_{\shortparallel}^{4}P^{4}} \Theta \left(P_{\shortparallel}^{2} - 4m_{l}^{2}\right) \left(1 - \frac{4m_{l}^{2}}{P_{\shortparallel}^{2}}\right)^{-1/2} \times \Theta \left(P_{\shortparallel}^{2} - 4m_{f}^{2}\right) \left(1 - \frac{4m_{f}^{2}}{P_{\shortparallel}^{2}}\right)^{-1/2} e^{-P_{\perp}^{2}/2|q_{f}B|} \left[1 - n_{F}(p_{+}^{s}) - n_{F}(p_{-}^{s})\right] (5.43)$$

We now note that the dilepton production rate in (5.43) is of $\mathcal{O}[|eB|^2]$ in presence of magnetic field B due to the effective dimensional reduction ⁴. This dimensional reduction also renders a factor $1/\sqrt{1-4m_l^2/P_{II}^2}$ in the leptonic part $L_{\mu\nu}^m$ that provides another threshold $P_{II}^2 \ge 4m_l^2$ in addition to that coming from electromagnetic part $P_{II}^2 \ge 4m_f^2$. In general the mass of fermions in a magnetized hot medium will be affected by both temperature and magnetic field. The thermal effects [243,244] can be

⁴A factor |eB| comes from leptonic part whereas $\sum_{f} q_{f}B \propto |eB|$ from electromagnetic spectral function involving quarks.

considered through thermal QCD and QED, respectively, for quark (~ g^2T^2 ; g is the QCD coupling) and lepton (~ e^2T^2) whereas the magnetic effect comes through the quantized LL ($2nq_fB$). However, in LLL (n = 0), the magnetic effect to the mass correction vanishes in strong field approximation. Also in strong field approximation ($q_fB \gg T$), there could be dynamical mass generation through chiral condensates [152] of quark and antiquark leading to magnetic field induced chiral symmetry breaking, which could play a dominant role. Nevertheless, the threshold will, finally, be determined by the effective mass $\tilde{m} = \max(m_l, m_f)$ as $\Theta \left(P_{\mu}^2 - 4\tilde{m}^2\right)$ and the dilepton rate in LLL reads as

$$\frac{dN^{m}}{d^{4}Xd^{4}P}\Big|_{2} = \frac{10N_{c}\alpha_{em}^{2}}{9\pi^{4}}\sum_{f}\frac{|eB|q_{f}Bm_{f}^{2}m_{l}^{2}}{P_{\shortparallel}^{4}P^{4}}\Theta\left(P_{\shortparallel}^{2}-4\tilde{m}^{2}\right)\left(1-\frac{4m_{l}^{2}}{P_{\shortparallel}^{2}}\right)^{-\frac{1}{2}}\times \left(1-\frac{4m_{f}^{2}}{P_{\shortparallel}^{2}}\right)^{-\frac{1}{2}}e^{-\frac{P_{\perp}^{2}}{2q_{f}B}}n_{B}(\omega)\left[1-n_{F}(p_{+}^{s})-n_{F}(p_{-}^{s})\right], \quad (5.44)$$

At this point we note that a comparison with the experimental results or the results (dilepton spectra) obtained by Tuchin [225] needs a space-time evolution of the dilepton rate in a hot magnetized medium produced in heavy-ion collision which is beyond the scope of this thesis.

5.4 Weak field approximation

As the magnetic field created in noncentral HIC is a fast decreasing function of time so, it is expected that by the time the quarks and gluons thermalize in a QGP medium, the magnetic field strength becomes sufficiently weak. For this reason the temperature at that particular instant becomes the largest energy scale of the system. Exploiting this circumstance within the domain of weak magnetic field one uses suitable approximation for analytical simplicity. In weak field approximation the external magnetic field being weak is considered as a perturbation to the unmagnetized thermal tree level result. Eventually the CFs in the weak field approximation are represented as an expansion in powers of the magnetic field. In the regime of weak magnetic field, all the LLs are very closely placed (see Fig. 5.1). This is because in the weak field approximation ($q_f B \ll T^2$), the energy spacing between consecutive LLs, $2(n+1)q_f B - 2nq_f B = 2q_f B$, gradually reduces. So, they can be considered as a continuous system instead of a discreet sum. This is why, weak field approximation is at the other end of the spectrum with respect to the strong field approximation.

In the present section in contrast to the oft-used imaginary time formulation of thermal field theory [59, 241, 243, 244], we shall use the real time formulation [245–247]. The advantage of using RTF is that we do not have frequency sums for the propagators, but at the cost of dealing with 2×2 matrices for them in the intermediate stage of calculation as discussed briefly in section 2.3. The matrices admit spectral representations, just like the vacuum propagators, which we shall use in calculating the thermal correlation function. The procedure is briefly discussed in the next subsection.

5.4.1 Correlation function in real time formalism

In this subsection we briefly review how the current-current CF may be obtained in the real time thermal field theory [247]. We start with the time contour of Fig. 2.3 and define the time-ordered two-point function $M_{\mu\nu}(X, X')$ as

$$M_{\mu\nu}(X,X') = \Theta_c(\tau - \tau')i\langle J_\mu(X)J_\nu(X')\rangle + \Theta_c(\tau' - \tau)i\langle J_\nu(X')J_\mu(X)\rangle.$$
(5.45)

where $X = (\tau, \vec{x}), X' = (\tau', \vec{x}')$ with the 'times' τ and τ' on the contour shown in Fig. 2.3. The subscript c on the Θ -functions refers to contour ordering. Beginning with the spatial Fourier transform, one can show that the vertical segments of the time contour does not contribute. Then the two-point function may be put in the form of a 2 × 2 matrix [247], which can be diagonalized with essentially one diagonal element

$$\overline{M}_{\mu\nu}(Q) = \int_{-\infty}^{+\infty} \frac{dq_0'}{2\pi} \frac{\rho_{\mu\nu}(q_0', \vec{q})}{q_0' - q_0 - i\eta\epsilon(q_0)}$$
(5.46)

where $\rho_{\mu\nu}(Q)$ is the spectral function, expressed as

$$\rho_{\mu\nu}(Q) = 2 \operatorname{Im}\overline{\mathcal{M}}_{\mu\nu}(Q), \qquad (5.47)$$

and the dilepton rate is subsequently given by

$$\frac{d^4N}{d^4X d^4Q} = \frac{\alpha_{\rm em}^2}{3\pi^3 Q^2} \frac{W}{e^{\beta q_0} - 1}, \quad W = -g^{\mu\nu} {\rm Im} \overline{M}_{\mu\nu}.$$
(5.48)

Using the matrix which diagonalizes the 2×2 correlation matrix, we can relate the imaginary part of any one component, say the 11, of the correlation function to that of its diagonal element,

$$\operatorname{Im}\overline{M}_{\mu\nu} = \epsilon(q_0) \tanh(\beta q_0) \operatorname{Im}(M_{\mu\nu})_{11}.$$
(5.49)

So far we have utilized general properties of two-point functions to relate the problem to $(M_{\mu\nu})_{11}$. Taking τ and τ' on the real axis, the contour form (5.45) gives it as

$$M_{\mu\nu}(X, X')_{11} = i \langle T J_{\mu}(\vec{x}, t) J_{\nu}(\vec{x}', t') \rangle, \qquad (5.50)$$

where T as usual time orders the operators. It is this quantity which we have to calculate. To leading order in strong interactions, it involves only the thermal quark propagator. The magnetic field enters into the problem through this propagator, which we find in the next section.

5.4.2 Fermion propagator within weak magnetic field

Now, in the weak field approximation, generally one expands the exact propagator Eq. (5.17), in powers of the magnetic field. Expanding the exponential and tangent functions, we immediately get S(P) as a series in powers of $q_f B$. To order $(q_f B)^2$ it is

$$S(P) = \frac{-(\not\!\!P + m_f)}{P^2 - m_f^2 + i\eta} + q_f B \frac{i(\not\!\!P_{\scriptscriptstyle \parallel} + m_f)\gamma^1\gamma^2}{(P^2 - m_f^2)^2} -(q_f B)^2 \left[\frac{2\not\!\!P_{\perp}}{(P^2 - m_f^2)^3} - \frac{2P_{\perp}^2(\not\!\!P + m_f)}{(P^2 - m_f^2)^4}\right].$$
(5.51)

To put the propagator (5.51) in the form of a spectral representation, we introduce a variable mass m_1 to replace $1/(P^2 - m_f^2)$ by $1/(P^2 - m_1^2)$, keeping the physical mass m_f unaltered at other places. The higher powers of the scalar propagator can then be expressed as derivatives of the propagator with respect to m_1^2 . We thus get

$$S(P) = -F(P, m_f, m_1) \frac{1}{P^2 - m_1^2} \bigg|_{m_1 = m_f},$$
(5.52)

where

$$F = (\not\!\!P + m_f) + a \, i \, \left(\not\!\!P_{_{||}} + m_f \right) \gamma^1 \gamma^2 + b \not\!\!P_{_{\perp}} + c P_{_{\perp}}^2 (\not\!\!P + m_f) \tag{5.53}$$

with coefficients a, b and c carrying the derivative operators,

$$a = -q_f B \frac{\partial}{\partial m_1^2}; \ b = (q_f B)^2 \frac{\partial^2}{\partial (m_1^2)^2}; \ c = -\frac{1}{3} (q_f B)^2 \frac{\partial^3}{\partial (m_1^2)^3}.$$
 (5.54)

From Eq. (5.52) the spectral function for S(P) will be recognized as

$$\sigma(P) = F(P, m_f, m_1)\rho(P, m_1)\big|_{m_1 = m_f}$$
(5.55)

with ρ being the spectral function for the scalar propagator of mass m_1

$$\rho(P, m_1) = 2\pi\epsilon(p_0)\delta(P^2 - m_1^2).$$
(5.56)

The desired spectral representation for the spinor propagator in vacuum (in presence of magnetic field) can be written in the form

$$S(P) = \int_{-\infty}^{+\infty} \frac{dp'_0}{2\pi} \frac{\sigma(p'_0, \vec{p})}{p'_0 - p_0 - i\eta\epsilon(p_0)},$$
(5.57)

as can be readily verified by doing the p_0^\prime integral.

5.4.3 Spectral properties and DPR

Like the thermal correlation function of currents, the thermal quark propagator can also be analyzed in the same way. In particular, its 2×2 matrix form can be diagonalized, again with essentially a single diagonal element, which turns out to be the vacuum propagator (in magnetic field) derived above. But in our calculation below, we need the 11- element of

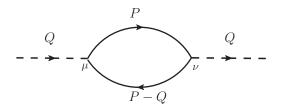


Figure 5.8: Current correlation function to one-loop. The dashed and solid lines represent currents and quarks.

the original matrix, which is conveniently written as [247],

$$S_{11}(P) = \int_{-\infty}^{+\infty} \frac{dp'_0}{2\pi} \sigma(p'_0, \vec{p}) \left\{ \frac{1 - \widetilde{f}(p'_0)}{p'_0 - p_0 - i\eta} + \frac{\widetilde{f}(p'_0)}{p'_0 - p_0 + i\eta} \right\}, \quad \widetilde{f}(p_0) = \frac{1}{e^{\beta p_0} + 1} \quad (5.58)$$

where the spectral function σ is given by Eq. (5.55).

For a two-flavor case ($N_f = 2$), the graph of Fig. 5.8 gives two terms involving u and d quark propagators. Assuming these to be equal (which is true only for $q_f B \propto |eB| = 0$)⁵, we combine them to give

$$M_{\mu\nu}(Q)_{11} = \frac{5i}{3} \int \frac{d^4P}{(2\pi)^4} \operatorname{Tr}\left[S_{11}(P)\gamma_{\nu}S_{11}(P-Q)\gamma_{\mu}\right]$$
(5.59)

where the prefactor includes a factor of 3 for color of the quarks. Inserting the propagator Eq. (5.58) in it, we want to work out the p_0 integral. For this purpose we write it as

$$M_{\mu\nu}(Q)_{11} = \int \frac{d^3p}{(2\pi)^3} \int \frac{dp'_0}{2\pi} \rho(p'_0, \vec{p}) \int \frac{dp''_0}{2\pi} \rho(p''_0, \vec{p} - \vec{q}) K_{\mu\nu}(Q)$$
(5.60)

⁵For $q_f B \neq 0$, we include the necessary correction at the end of this section.

where

$$K_{\mu\nu}(Q) = i \int_{-\infty}^{+\infty} \frac{dp_0}{2\pi} N_{\mu\nu}(Q) \left(\frac{1 - \tilde{f}'}{p_0' - p_0 - i\eta} + \frac{\tilde{f}'}{p_0' - p_0 + i\eta} \right) \times \left(\frac{1 - \tilde{f}''}{p_0'' - (p_0 - q_0) - i\eta} + \frac{\tilde{f}''}{p_0'' - (p_0 - q_0) + i\eta} \right)$$
(5.61)

with $\widetilde{f}'=\widetilde{f}(p_0'), \widetilde{f}''=\widetilde{f}(p_0'')$ and

$$N_{\mu\nu}(Q) = \frac{5}{3} \operatorname{tr} \left\{ \overleftarrow{F}(P, m_f, m_1) \gamma_{\nu} \overleftarrow{F}(P - Q, m_f, m_2) \gamma_{\mu} \right\}.$$
(5.62)

Here the masses m_1 and m_2 are variables on which the mass derivatives act in the two propagators. The left arrow on F indicates the derivatives in it to be put farthest to the left (outside the integrals). As we are interested in the imaginary part of $K_{\mu\nu}$, we can put $p_0 = p'_0$, $p_0 - q_0 = p''_0$ and bring $N_{\mu\nu}$ outside the p_0 integral. Then it is simple to evaluate $K_{\mu\nu}$, from which we get its imaginary part. Extracting a factor $coth(\beta q_0)$, it becomes linear in \tilde{f}' and \tilde{f}'' ,

$$\mathrm{Im}K_{\mu\nu}(Q) = N_{\mu\nu}(p'_0, p''_0)\pi(\tilde{f}'' - \tilde{f}') \coth(\beta q_0)\delta(p''_0 - p'_0 + q_0)$$
(5.63)

(The hyperbolic function will cancel out in (II.14)). Next, the p'_0 and p''_0 integrals in Eq. (5.60) can be removed, using the delta functions present in the spectral functions, namely $\delta(p'_0 \pm \omega_1)$ and $\delta(p''_0 \pm \omega_2)$ with $\omega_1 = \sqrt{p^2 + m_1^2}$ and $\omega_2 = \sqrt{(\vec{p} - \vec{q})^2 + m_2^2}$. We need only the imaginary part in the physical region, $q_0 > (\omega_1 + \omega_2)$. From Eq. (5.48), (5.49) and (5.60), we then get

$$W = \pi \int \frac{d^3 p}{(2\pi)^3} \frac{N^{\mu}_{\mu}(\omega_1, -\omega_2)}{4\omega_1 \omega_2} \left\{ 1 - n_F(\omega_1) - n_F(\omega_2) \right\} \delta(q_0 - \omega_1 - \omega_2)$$
(5.64)

where we convert \tilde{f} 's to distribution functions, $n_F(\omega) = 1/(e^{\beta\omega} + 1)$.

Working out the trace over γ matrices in N^{μ}_{μ} we get

$$N^{\mu}_{\mu} = -\frac{40}{3} \left[(1 - a_1 a_2) P \cdot (P - Q) - (b_1 + b_2 + a_1 a_2) [P \cdot (P - Q)]_{\perp} + P \cdot (P - Q) \left\{ c_1 P^2_{\perp} + c_2 (P - Q)^2_{\perp} \right\} \right].$$
(5.65)

Let us now consider collision events in which the transverse components of momenta are small compared to the longitudinal ones, and we can omit the last two terms and calculate the dilepton rate analytically. Neglecting quark mass, we thus get

$$W = \frac{20\pi}{3}Q^2(1 - a_1a_2)J$$
(5.66)

where

$$J = \int \frac{d^3 p}{(2\pi)^3 4\omega_1 \omega_2} \left\{ 1 - n_F(\omega_1) - n_F(\omega_2) \right\} \delta(q_0 - \omega_1 - \omega_2).$$
(5.67)

After working out this integral analytically, we shall apply the mass derivatives contained in a_1 and a_2 . If θ is the angle between \vec{q} and \vec{p} , we can carry out the θ integral by the delta function in Eq. (5.67). However a constraint remains to ensure that $\cos \theta$ remains in the physical region, as we integrate over the angle. We get

$$J = \frac{1}{16\pi^2 q} \int d\omega_1 \Theta(1 - |\cos\theta|) \left\{ 1 - n_F(\omega_1) - n_F(\omega_2) \right\}.$$
 (5.68)

The Θ -function constraint gives a quadratic expression in ω_1 ,

$$(\omega_1 - \omega_+)(\omega_1 - \omega_-) \le 0 \tag{5.69}$$

where

$$\omega_{\pm} = \frac{q_0 R \pm q \sqrt{R^2 - 4Q^2 m_1^2}}{2Q^2}, \quad R = Q^2 + m_1^2 - m_2^2, \tag{5.70}$$

With the corresponding limits on ω_1 , we get

$$J = \frac{1}{16\pi^2 q} \int_{\omega_{-}}^{\omega_{+}} d\omega_1 \left(1 - \frac{1}{e^{\beta\omega_1} + 1} - \frac{1}{e^{\beta(q_0 - \omega_1)} + 1} \right)$$
$$= \frac{1}{16\pi^2 q\beta} \left[\ln \left(\frac{\cosh(\beta\omega_{+}/2)}{\cosh(\beta\omega_{-}/2)} \right) - \ln \left(\frac{\cosh(\beta(q_0 - \omega_{+})/2)}{\cosh(\beta(q_0 - \omega_{-})/2)} \right) \right].$$
(5.71)

We now recall that the u and d quark charges were not included correctly in the propagators. The resulting correction will effect only e^2 , contained in a_1, a_2 in the expression for W. We can readily find that we need to replace q_f^2 by 17/45 e^2 to restore the actual charges of the quarks in their propagators. Carrying out the mass derivatives in Eq. (5.66) and going to the limit of zero quark masses, we finally get

$$W = \frac{5Q^2}{12\pi q\beta} \left[2\ln\left(\frac{\cosh\alpha_+}{\cosh\alpha_-}\right) - \frac{17}{45} (|eB|)^2 \mathcal{M} \right], \tag{5.72}$$

where \mathcal{M} gives the effect of magnetic field to the leading order result,

$$\mathcal{M} = \frac{\beta^2}{8Q^2} \left(\operatorname{sech}^2 \alpha_+ - \operatorname{sech}^2 \alpha_- \right) + \frac{\beta q}{q^4} \left(\tanh \alpha_+ + \tanh \alpha_- \right).$$
(5.73)

Here we use the abbreviation $\alpha_{\pm} = \beta(q_0 \pm q)/4$. Note that W is finite as $q \to 0$.

The plots of \mathcal{M} , the coefficient of $(|eB|)^2$ in W, as functions of invariant dilepton mass $M = \sqrt{Q^2}$ and temperature T are shown in Fig. 5.9 for typical values of parameters. If the second order term in (IV.16) provides any indication of the behavior of the series, the

expansion parameters are eB/Q^2 and eB/T^2 . In Fig. 5.10 we plot $W/W_{B=0}$ [134] as a function of M for a few values of eB.

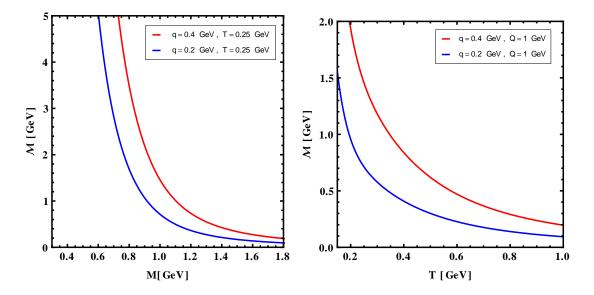


Figure 5.9: Variation of \mathcal{M} as a function of invariant mass M (left) and temperature T (right).

Fig. 5.10 shows that magnetic field changes the dilepton rate only at lower Q^2 , reflecting the behavior of the first and second term of \mathcal{M} (Eq. (5.73)) as $1/Q^2$ and $1/Q^4$ at low Q^2 . We also note that earlier theoretical calculations without magnetic field disagree with experiment at low Q^2 [248–250]. It would therefore be tempting to speculate if the effect of magnetic field can bring the agreement, at least in part. However, to verify this speculation, we have to improve our calculation in a number of ways. First, we should include the terms in Eq. (5.65) that are left out in our calculation. Then we need to replace the constant magnetic field by one with its magnitude having (adiabatic) time dependence, as realized in non-central collisions. One can also include the first order QCD correction to the current correlation function [251].

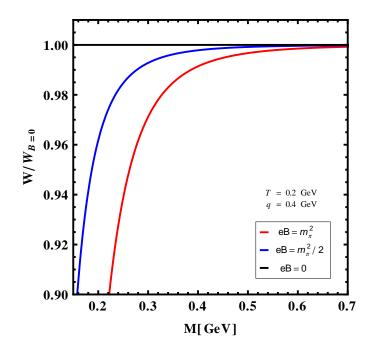


Figure 5.10: Plot of the ratio of the dilepton rate with and without the presence of the magnetic field as a function of M.

5.5 Conclusion and Outlook

In this chapter we have evaluated the in-medium electromagnetic spectral function by computing the imaginary part of the photon polarization tensor, in presence of a magnetic field. We particularly dealt with the limiting cases, where either the magnetic field is very strong with respect to the thermal scale $(q_f B \gg T^2)$ of the system or it is weaker than the thermal scale $(q_f B \ll T^2)$ where we can expand the quark propagator in terms of $q_f B$.

In the strong field limit we have exploited the LLL dynamics that decouples the transverse and the longitudinal direction as a consequence of an effective dimensional reduction from (3+1)-dimension to (1+1)-dimension. The electromagnetic spectral function vanishes in the massless limit of quarks which implies that in (1 + 1) dimension an on-shell massless thermal fermion cannot scatter in the forward direction. Since the LLL dynamics is (1+1) dimensional, the fermions are virtually paired up in LLL providing a strongly correlated system, which could possibly enhance the generation of fermionic mass through the chiral condensate. So, these massive quarks could provide a kinematical threshold to the electromagnetic spectral function at longitudinal photon momentum, $p_{\mu}^2 = 4m_f^2$. Below the threshold the photon polarization tensor is purely real and the electromagnetic spectral function does not exist resulting in no pair creation of particle and antiparticle. This implies that the momentum of the external photon supplies energy to virtual fermionic pairs in LLL, which become real via photon decay. At threshold the photon strikes the LLL and the spectral strength diverges due to the dimensional reduction, since a factor of $(1 - 4m_f^2/p_{\mu}^2)^{-1/2}$ appears in the spectral function, in strong field approximation. The spectral strength starts with a high value for the photon longitudinal momentum $p_{\mu} > 2m_f$ due to the dimensional reduction or LLL dynamics and then falls off with increase of ω as there is nothing beyond the LLL in strong field approximation.

After exploring the electromagnetic spectral function we analytically obtain the DPR for two scenarios: (i) the quarks and antiquarks are affected by the hot magnetized medium but not the final lepton pairs and (ii) when both quark and lepton are affected by the magnetized medium. In the former case the dilepton rate is $\mathcal{O}[|q_f B|]$ and follows the properties of the electromagnetic spectral function along with a kinematical threshold provided by the quark mass. For the latter case the rate is found to be $\mathcal{O}[|eB|]^2$ with two kinematical thresholds provided by quark (m_f) and lepton (m_l) mass. Since the dynamics in LLL in strong field approximation is strongly correlated one, the threshold will finally be determined by $\tilde{m} = \max(m_f, m_l)$. Overall, the DPR is found to be enhanced with respect to the leading perturbative result at very low invariant mass.

In the weak field limit we have again exploited the perturbative expansion of the fermionic

propagator in powers of the external weak magnetic field. The spectral representation for the spinor propagator is obtained in terms of the spectral function for the scalar propagator by introducing a variable mass m_n and expressing the higher powers of the scalar propagator as derivatives with respect to m_n^2 . Using the spectral representation of the fermionic propagator the CF, SF and the DPR is computed subsequently by the real time formalism. It is found that the effect of the weak magnetic field in the DPR is confined within the lower invariant mass region, just as in the case of strong magnetic field, though in contrast with the strong field result, this time the DPR decreases at lower M^2 with respect to the PLO result.

The basis of the weak field approximation lies on the time dependence of the produced magnetic field in the non-central HIC. Generally, it is necessary to include the time dependence of the magnetic field in the space-time evolution of dilepton production, which is needed to determine its spectrum. Without going into the details of this evolution, we may estimate roughly the effect of the time dependence as follows. The magnetic field realized in the core in the thermalized QGP phase may be approximated as [31, 145, 201]

$$eB(t) = \frac{8\alpha}{\gamma} \frac{Z}{t^2 + (2R/\gamma)^2}$$
(5.74)

where α is the fine structure constant (= 1/137), Z and R are the atomic number and radius of the colliding nuclei and γ is the Lorentz contraction factor. However for a different point of view, see [145, 225, 226], where the time dependence of magnetic field is shown to be adiabatic due to the high conductivity of the medium. As an example if we consider Au-Au collision at RHIC, for which Z = 79, R = 6.5 fm and $\gamma = 100$, giving $eB(t = 0) = m_{\pi}^2/15$. However, considering Pb-Pb collision at LHC, where Z = 82, R = 7.1 fm and $\gamma = 2800$, we get $eB(t = 0) = 1.4m_{\pi}^2$. We also want to note that the expression in Eq. (5.74) excludes large magnetic fields generated immediately after collisions. The strong field approximation could possibly be very appropriate for the initial stages of the noncentral HICs where the intensity of the produced magnetic field is expected to be very high.

Concluding we note that the enhancement found in DPR within the strong field regime or the diminution found within the weak field approximation will contribute to the dilepton spectra at low invariant mass, which is however beyond the scope of the present detectors involved in heavy-ion collisions experiments. CHAPTER 6

DEBYE SCREENING IN A MAGNETIZED HOT MEDIUM

In this chapter we will study another important spectral property of magnetized medium, i.e. the Debye screening or the screening of color charges in presence of quasi-free quarks and gluons. We will focus on both the limiting scenarios again and discuss how the behavior of different scales present in the hot magnetized medium affects the behavior of Debye mass (inverse of the Debye screening length). This chapter is based on parts of *Electromagnetic spectral properties and Debye screening of a strongly magnetized hot medium* by Aritra Bandyopadhyay, Chowdhury Aminul Islam and Munshi G Mustafa, **Phys.Rev. D94** (2016) no.11, 114034 and *The pressure of a weakly magnetized deconfined QCD matter within one-loop Hard-Thermal-Loop perturbation theory* by Aritra Bandyopadhyay, Naj-mul Haque and Munshi G Mustafa, communicated.

6.1 Introduction

We know that in a hot deconfined medium static electric fields are screened with a characteristic screening length. This screening is known as the Debye screening, the screening length as the Debye length and the inverse of the Debye length as the Debye mass. The Debye mass is related with the temporal part of the self energy tensor as

$$m_D^2 = \Pi_{00}(\omega = 0, p \to 0),$$
 (6.1)

where Π_{00} is the temporal part of the self energy tensor $\Pi_{\mu\nu}$ and the limit of zero external energy and vanishing external three momenta ($\omega = 0, p \rightarrow 0$) is known as the static limit. The QED Debye mass in a hot medium depends on the one loop polarization tensor, shown in Fig. 2.6 and for electrons in the fermionic loop, it is simply expressed as

$$m_D^2(B=0)\Big|_{QED} = \frac{e^2 T^2}{3}.$$
 (6.2)

The QCD Debye mass on the other hand depends on the gluon polarization tensor or the gluon self-energy which can be evaluated from the four contributing diagrams as shown in Fig. 6.1 and eventually in the absence of external magnetic field the Debye mass comes out to be [69]

$$\hat{m}_D^2(B=0)\Big|_{QCD} = \frac{g^2}{12\pi^2} \left(N_c + \frac{N_f}{2}\right), \tag{6.3}$$

where $\hat{m}_D = m_D/2\pi T$. Now in presence of magnetic field only the fermionic diagram in Fig. 6.1(d) will pick up the correction because of the modified fermionic propagators. In

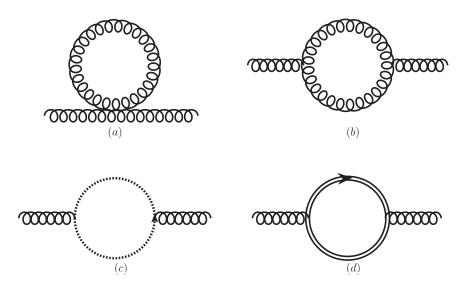


Figure 6.1: Gluon self-energy diagrams in weak magnetic field approximation. (a) Four gluon vertex, (b) Three gluon vertex, (c) Ghost loop and (d) Fermion loop. The double line in the fermionic loop indicates the modified fermionic propagators in presence of weak magnetic field.

the following two sections we will discuss the modification in the QED/QCD Debye mass due to the presence of an anisotropic external magnetic field, both in the regimes of strong field and weak field approximations.

6.2 Debye screening in a strongly magnetized medium

In this section we explore the Debye screening mass in strongly magnetized hot medium which is the extension of our previous work, i.e. evaluation of DPR discussed in chapter 5. In a strongly magnetized hot medium, the self energy tensor is evaluated in Eq. (5.23).

Following that, for the temporal part we get

$$\Pi_{00}\Big|_{\omega=0,p\to0}^{sfa} = N_c \sum_f \frac{q_f^3 B}{\pi} \int_0^\infty \frac{dk_3}{2\pi} T \sum_{k_0} \frac{S_{00}}{(K_u^2 - m_f^2)^2} \\ = N_c \sum_f \frac{q_f^3 B}{\pi} \int_0^\infty \frac{dk_3}{2\pi} \left[\frac{1}{4\pi i} \oint dk_0 \frac{S_{00} \left[1 - 2n_F(k_0)\right]}{(k_0^2 - E_k^2)^2} \right], \quad (6.4)$$

where, $E_k^2 = k_3^2 + m_f^2$ and at the limit of vanishing external three momentum and zero external energy S_{00} comes out to be

$$S_{00} = k_0 q_0 + k_3 q_3 + m_f^2 \Big|_{\omega=0, p \to 0}$$

= $k_0^2 + k_3^2 + m_f^2$,
= $(k_0^2 - E_k^2) + 2E_k^2$. (6.5)

Now, the k_0 integration can be divided into two parts as

$$I_{1} = \frac{1}{4\pi i} \oint dk_{0} \frac{[1 - 2n_{F}(k_{0})]}{(k_{0}^{2} - E_{k}^{2})}$$

= $\frac{1 - 2n_{F}(E_{k})}{2E_{k}},$ (6.6)

and

$$I_{2} = \frac{1}{4\pi i} \oint dk_{0} \frac{2E_{k}^{2} \left[1 - 2n_{F}(k_{0})\right]}{(k_{0}^{2} - E_{k}^{2})^{2}}$$

$$= 2E_{k}^{2} \frac{d}{dk_{0}} \left(\frac{1 - 2n_{F}(k_{0})}{(k_{0} + E_{k})^{2}}\right)\Big|_{k_{0} = E_{k}}$$

$$= -\frac{1 - 2n_{F}(E_{k})}{2E_{k}} + \beta n_{F}(E_{k}) \left[1 - n_{F}(E_{k})\right].$$
(6.7)

$$\therefore I_1 + I_2 = \beta n_F(E_k) \left[1 - n_F(E_k) \right].$$
(6.8)

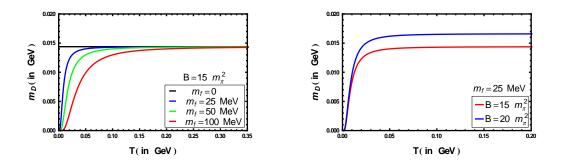


Figure 6.2: Left panel: Variation of the Debye screening mass with temperature for different quark masses massive at a fixed value of *B*. Right panel: Comparison of the temperature Variation of the Debye screening mass for two values of $B (= 15m_{\pi}^2 \text{ and } 20m_{\pi}^2)$.

From Eq. (6.4) the temporal part of the polarization tensor in the limit of vanishing external three momentum (the long wavelength limit) and zero external energy comes out to be

$$\Pi_{00}\Big|_{\omega=0,p\to0}^{sfa} = N_c \sum_f \frac{q_f^3 B}{\pi T} \int_0^\infty \frac{dk_3}{2\pi} n_F(E_k) \left[1 - n_F(E_k)\right].$$
(6.9)

For massive case $(m_f \neq 0)$ this expression cannot be reduced further, analytically, by performing the k_3 integration. We evaluate it numerically to extract the essence of Debye screening. On the other hand, for the massless case $(m_f = 0)$ a simple analytical expression is obtained as

$$\Pi_{00}\Big|_{\omega,m_f=0;p\to0}^{sfa} = N_c \sum_f \frac{q_f^3 B}{\pi T} \int_0^\infty \frac{dk_3}{2\pi} n_F(k_3) \left[1 - n_F(k_3)\right],$$

$$= N_c \sum_f \frac{q_f^3 B}{\pi T} \frac{T}{4\pi} = N_c \sum_f \frac{q_f^3 B}{4\pi^2}.$$
 (6.10)

Before discussing the Debye screening we, first, note that the effective dimensional reduction in presence of strong magnetic field also plays an important role in catalyzing the spontaneous chiral symmetry breaking since the fermion pairing taking place in LLL

strengthen the formation of spin-zero fermion-antifermion condensates. This enhances the generation of dynamical fermionic mass through the chiral condensate in strong field limit even at the weakest attractive interaction between fermions [27, 152] at T = 0. The pairing dynamics is essentially (1+1) dimensional where the fermion pairs fluctuate in the direction of magnetic field. So, the zero temperature magnetized medium is associated with two scales: the dynamical mass m_f and the magnetic field B whereas a hot magnetized medium is associated with three scales: the dynamical mass m_f , temperature T and the magnetic field B.

In the left panel of Fig. 6.2 the temperature variation of the Debye screening mass for quasiquarks in strongly magnetized medium with $B = 15m_{\pi}^2$ and for different quark masses is shown. When the quark mass, $m_f = 0$, it is found to have a finite amount of Debye screening. This screening is independent of T because the only scale in the system is the magnetic field ($q_f B \gg T^2$), and the thermal scale gets canceled out exactly as found analytically in Eq. (6.10) in contrast to Ref. [252] where one needs to explicitly set the $T \rightarrow 0$ limit there. We would like to note that when T drops below the phase transition temperature (T_c) the screening mass should, in principle, drop. However, it is found to remain constant in the region $0 \le T \le T_c$, because of the absence of any mass scale in the system.

For massive quarks, the three scales become very distinct and an interesting behavior of the Debye screening mass is observed in presence of strong magnetic field. For a given m_f , as the temperature is being lowered gradually than the value of the fermion mass $(T < m_f)$, the quasiquark mass brings the Debye screening down as shown in the left panel of Fig. 6.2. Eventually the screening mass vanishes completely when T = 0. When $T \sim m_f$, there is a shoulder in the Debye screening and as soon as the temperature becomes higher than the value of m_f the screening becomes independent of other two scales $(m_f^2 \le T^2 \le q_f B)$. So, in presence of strong magnetic field the Debye screening mass changes with temperature as long as $T < m_f$ and then saturates to a value determined by the strength of the magnetic field. Further as the quasiquark mass is increased the shoulder and the saturation point are pushed towards the higher T. The point at which the saturation takes place depends, particularly, on the strength of two scales, *viz.*, m_f and T associated with the hot magnetized system. In other words the dynamical mass generation catalyzes the spontaneous chiral symmetry breaking indicating magnetic catalysis [27, 152, 252] and in that case T_c will be enhanced as a reflection of the dimensionally reduced system in presence of strong magnetic field. In the right panel of Fig. 6.2 a comparison of the Debye screening mass is being shown for massive quarks for two values of the magnetic field strength ($B = 15m_{\pi}^2$ and $20m_{\pi}^2$) and the screening is enhanced for the latter as it is proportional to B.

Now in the next section we shall discuss the effect in Debye screening if the thermal scale is higher than the magnetic scale ($T^2 \gg q_f B$). For this, one needs to employ a weak field approximation where higher LL contributions will lead to an almost continuous system.

6.3 Debye mass in a weakly magnetized medium

In this section we will study the modification of the Debye screening mass m_D in presence of a weak external magnetic field. We noticed in chapter 5, more specifically in Eq. (5.51), that one can perturbatively expand the propagator in presence of an arbitrary magnetic field, to obtain the analytically simplified propagator in weak magnetic field. Similar procedure can be applied with other quantities also. The electromagnetic or QED Debye mass in presence of an arbitrary magnetic field was computed in [252]. Generalizing this to QCD we obtain the expression for the modified QCD Debye mass for QCD at finite chemical potential and an arbitrary magnetic field as

$$\hat{m}_{D}^{2} = \frac{g^{2}N_{c}}{12\pi^{2}} + \sum_{f} \frac{g^{2}q_{f}B}{8\pi^{4}T^{2}} \int_{0}^{\infty} e^{-x} dx \\ \times \sum_{l=1}^{\infty} (-1)^{l+1} \coth\left(\frac{q_{f}Bl^{2}}{4xT^{2}}\right) \exp\left(-\frac{m_{f}^{2}l^{2}}{4xT^{2}}\right).$$
(6.11)

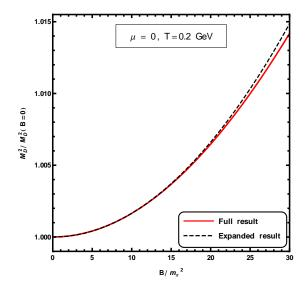


Figure 6.3: Comparison of the scaled one-loop Debye masses in Eqs. (6.11) and (6.12) varying with scaled magnetic field for $N_f = 2$.

In the weak field approximation $(T^2 > q_f B)$, the square of Debye mass can be obtained from Eq. (6.11) by expanding $\coth(q_f Bl^2/4xT^2)$ as

$$\hat{m}_D^2 \simeq \frac{g^2}{12\pi^2} \left(N_c + \frac{N_f}{2} \right) \\ + \sum_f \frac{g^2 (q_f B)^2}{48\pi^4 T^4} \sum_{l=1}^\infty (-1)^{l+1} l^2 K_0 \left(\frac{m_f l}{T} \right) + \mathcal{O}[(q_f B)^4], \quad (6.12)$$

where $K_n(z)$ represents the modified Bessel function of the second kind. In Eq. (6.12)

the first term is the Debye mass contribution in the absence of the external magnetic field whereas the second term is the correction due to the presence of the weak external magnetic field. In Fig. 6.3 the full expression in Eq. (6.11) and the weak field expression in Eq. (6.12) are displayed as a scaled magnetic field. In the strong field limit $(B/m_{\pi}^2 \ge 20)$ the weak field result deviates slightly from that of the full result. However, there is no difference between the two in limit $B/m_{\pi}^2 < 20$. Hence it is a good approximation to work with Eq. (6.12) in the weak field limit.

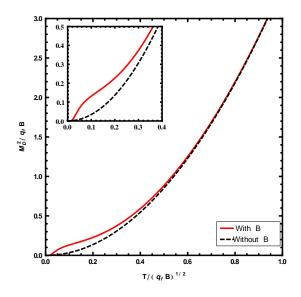


Figure 6.4: Comparison of the scaled one-loop Debye masses varying with the scaled temperature for $N_f = 2$.

In Fig. 6.4 we explicitly show some interesting features in the Debye mass due to the inclusion of the arbitrary external magnetic field by comparing it with the non-magnetized case. The x-axis is chosen to be $T/(q_f B)^{1/2}$, so that one can understand different limits of the magnetic fields. We note that Fig. 6.4 clearly reveals three different scales, m_f , T and B, associated with the hot magnetized medium, as we discussed in the previous section. At

T = 0, $m_D = 0$ and it gradually increases with T as long as $T < m_f < (q_f B)^{1/2}$. When $T \sim m_f < (q_f B)^{1/2}$ a shoulder appears in m_D and then it increases a bit slowly¹ in the regime $m_f \leq T \leq (q_f B)^{1/2}$. This strong field behavior of m_D is shown in the inset. Now we also note that if the thermal scale is higher than the magnetic scale $(T \gg (q_f B)^{1/2})$, then m_D increases with T like the usual hot but unmagnetized medium as shown in Fig. 6.4.

6.4 Conclusion

In this chapter we have analyzed the electromagnetic screening effect through the Debye screening mass of the hot magnetized medium. This shows that there are three distinct scales in a hot magnetized medium, associated with the mass of the quasiquarks, temperature of the medium and the background magnetic field strength. When the mass of the quasiquarks are much higher than the temperature, the Debye screening is negligible. As the temperature increases, the screening mass starts increasing, a shoulder like structure appears when $T \sim m_f$, and then it saturates to a fixed value when $q_f B \gg T^2 \gg m_f^2$. Therefore in a strongly magnetized hot medium the Debye screening mass shows an interesting characteristic with temperature as long as $T \leq m_f$ and then saturates to a value determined by the strength of the magnetic field. The point at which the saturation takes place depends, especially, on the strength of mass and temperature scale associated with a hot magnetized system.

In strong field approximation the fermion pairing takes place in LLL that could enhance the formation of quark-antiquark condensates, leading to a larger dynamical mass generation which catalyzes the spontaneous chiral symmetry breaking. This mass effect

¹We further note that the shoulder is pushed towards the higher T as quark mass increases (6.2). The appearance of the shoulder depends on the strength of two scales, viz., m_f and T associated with the hot magnetized system (6.2).

is reflected in the Debye screening as the shoulder and the saturation point are pushed towards a higher T when the quasiquark mass increases. The effective dimensional reduction seems to play an important role in catalyzing the spontaneous chiral symmetry breaking, which indicates the occurrence of magnetic catalysis effect in presence of strong magnetic field. In the regime of weak field approximation, where the thermal scale is higher than the magnetic scale ($T^2 \gg q_f B$), the magnetic effect is negligible and Debye mass increases with T like the usual hot unmagnetized medium. CHAPTER 7

QUARK NUMBER SUSCEPTIBILITIES WITH THE GRIBOV-ZWANZIGER ACTION

In chapter 4 we have computed the one-loop DPR with the GZ action within the HTL approximation. As an extension of that work we present in this chapter another experimentally relevant quantity, the one-loop QNS within the HTL approximation, evaluated with the non-perturbative GZ action. This chapter is based on a part of *Dilepton rate and quark number susceptibility with the Gribov action* by Aritra Bandyopadhyay, Najmul Haque, Munshi G. Mustafa and Michael Strickland, **Phys.Rev. D93 (2016) no.6, 065004**.

7.1 One-loop QNS - Computation

Some generalities about QNS as well as its importance in characterizing QGP is already discussed in section 2.13. In this section we present the computation of one-loop QNS with the GZ action within HTL approximation. In order to compute the QNS we need to

calculate the imaginary part of the temporal component of the two one-loop diagrams given in Fig. 4.3. The contribution of the self energy diagram is

$$\Pi_{00}^{s}(Q) = N_f N_c T \sum_{p_0} \int \frac{d^3 p}{(2\pi)^3} \operatorname{Tr} \left[S(P) \ \Gamma^0(K, Q, -P) \ S(K) \ \Gamma^0(-K, -Q, P) \right] (7.1)$$

where K = P - Q. After performing the traces of the self energy diagram, for zero external three momenta one obtains

$$\Pi_{00}^{s}(\vec{q}=0) = 2N_{f}N_{c}T\sum_{p_{0}}\int\frac{d^{3}p}{(2\pi)^{3}}\left[\frac{(a_{G}+b_{G})^{2}}{D_{+}(\omega_{1},p,\gamma_{G})D_{-}(\omega_{2},p,\gamma_{G})} + \frac{(a_{G}-b_{G})^{2}}{D_{-}(\omega_{1},p,\gamma_{G})D_{+}(\omega_{2},p,\gamma_{G})}\right], \quad (7.2)$$

where a_G and b_G are given in Eq. (4.14) and

$$a_{G} + b_{G} = 1 - \frac{2g^{2}C_{F}}{(2\pi)^{2}} \sum_{\pm} \int dkk\tilde{n}_{\pm}(k,\gamma_{G}) \frac{1}{\omega} \\ \times \left[Q_{0}(\tilde{\omega}_{11}^{\pm},p) + Q_{1}(\tilde{\omega}_{11}^{\pm},p) + Q_{0}(\tilde{\omega}_{21}^{\pm},p) - Q_{1}(\tilde{\omega}_{21}^{\pm},p) \\ + Q_{0}(\tilde{\omega}_{12}^{\pm},p) + Q_{1}(\tilde{\omega}_{12}^{\pm},p) + Q_{0}(\tilde{\omega}_{22}^{\pm},p) - Q_{1}(\tilde{\omega}_{22}^{\pm},p) \right] \\ = 1 + \frac{1}{\omega} \left[D_{+}(\omega_{1},p,\gamma_{G}) + D_{-}(\omega_{2},p,\gamma_{G}) - \omega_{1} - \omega_{2} \right] \\ = 1 - \frac{\omega_{1} + \omega_{2}}{\omega} + \frac{D_{+}(\omega_{1},p,\gamma_{G}) + D_{-}(\omega_{2},p,\gamma_{G})}{\omega},$$
(7.3)
$$a_{G} - b_{G} = 1 - \frac{2g^{2}C_{F}}{(2\pi)^{2}} \sum_{\pm} \int dkk\tilde{n}_{\pm}(k,\gamma_{G}) \frac{1}{\omega} \\ \times \left[Q_{0}(\tilde{\omega}_{11}^{\pm},p) - Q_{1}(\tilde{\omega}_{11}^{\pm},p) + Q_{0}(\tilde{\omega}_{21}^{\pm},p) + Q_{1}(\tilde{\omega}_{21}^{\pm},p) \right] \\ = 1 + \frac{1}{\omega} \left[D_{-}(\omega_{1},p,\gamma_{G}) + D_{+}(\omega_{2},p,\gamma_{G}) - \omega_{1} - \omega_{2} \right] \\ = 1 - \frac{\omega_{1} + \omega_{2}}{\omega} + \frac{D_{-}(\omega_{1},p,\gamma_{G}) + D_{+}(\omega_{2},p,\gamma_{G})}{\omega},$$
(7.4)

where $D_{\mp}(\omega, p, \gamma_G)$ were defined in Eq. (4.10). We write only those terms of Eq. (7.2) which contain discontinuities

$$\frac{(a_G + b_G)^2}{D_+(\omega_1, p, \gamma_G)D_-(\omega_2, p, \gamma_G)} = \frac{(1 - \frac{\omega_1 + \omega_2}{\omega})^2}{D_+(\omega_1, p, \gamma_G)D_-(\omega_2, p, \gamma_G)} + \frac{1}{\omega^2} \left\{ \frac{D_+(\omega_1, p, \gamma_G)}{D_-(\omega_2, p, \gamma_G)} + \frac{D_-(\omega_2, p, \gamma_G)}{D_+(\omega_1, p, \gamma_G)} \right\},$$

$$\frac{(a_G - b_G)^2}{D_-(\omega_1, p, \gamma_G)D_+(\omega_2, p, \gamma_G)} = \frac{(1 - \frac{\omega_1 + \omega_2}{\omega})^2}{D_-(\omega_1, p, \gamma_G)D_+(\omega_2, p, \gamma_G)} + \frac{1}{\omega^2} \left\{ \frac{D_-(\omega_1, p, \gamma_G)}{D_+(\omega_2, p, \gamma_G)} + \frac{D_+(\omega_2, p, \gamma_G)}{D_-(\omega_1, p, \gamma_G)} \right\}. (7.5)$$

Calculating the discontinuity using the BPY prescription given in Eq. (4.18), one can write the imaginary part of Eq. (7.2) as

$$\operatorname{Im} \Pi_{00}^{s} = 4N_{c}N_{f}\pi(1-e^{\beta\omega})\int \frac{d^{3}p}{(2\pi)^{3}}\int d\omega_{1}\int d\omega_{2}\,\delta(\omega-\omega_{1}-\omega_{2})n_{F}(\omega_{1})n_{F}(\omega_{2}) \\ \times \Big[\left(1-\frac{\omega_{1}+\omega_{2}}{\omega}\right)^{2}\rho_{+}^{G}(\omega_{1},p)\rho_{-}^{G}(\omega_{2},p) + \frac{C_{1}\rho_{+}^{G}(\omega_{2},p)+C_{2}\rho_{-}^{G}(\omega_{2},p)}{\omega^{2}}\Big], \quad (7.6)$$

with

$$C_1 = \text{Im } D_-(\omega_1, p) = 0,$$

 $C_2 = \text{Im } D_+(\omega_1, p) = 0.$ (7.7)

The tadpole diagram of Fig. 4.3 can now be written as

$$\Pi_{00}^{t}(Q) = N_{f} N_{c} T \sum_{p_{0}} \int \frac{d^{3}p}{(2\pi)^{3}} \operatorname{Tr} \left[S(P) \Gamma_{00}(-P,P;-Q,Q) \right].$$
(7.8)

The four-point function Γ_{00} at zero three-momentum can be obtained using Eq. (4.15) giving

$$\Gamma^{00} = -(e_G \gamma^0 + f_G \,\hat{p} \cdot \vec{\gamma}),$$

$$e_G = \frac{2g^2 c_F}{(2\pi)^2} \sum_{\pm} \int dk k \tilde{n}_{\pm}(k, \gamma_G) \frac{1}{(\omega_1 - \omega_2)} \left[\delta Q_{01}^{\pm} + \delta Q_{02}^{\pm} + \delta Q_{01}^{\pm\prime} + \delta Q_{02}^{\pm\prime} \right],$$

$$f_G = \frac{2g^2 c_F}{(2\pi)^2} \sum_{\pm} \int dk k \tilde{n}_{\pm}(k, \gamma_G) \frac{1}{(\omega_1 - \omega_2)} \left[\delta Q_{11}^{\pm} + \delta Q_{12}^{\pm} + \delta Q_{11}^{\pm\prime} + \delta Q_{12}^{\pm\prime} \right],$$
(7.9)

where

$$\begin{split} \delta Q_{n1}^{\pm \prime} &= Q_n(\tilde{\omega}_{11}^{\pm}, p) - Q_n(\tilde{\omega}_{21}^{\pm \prime}, p) \text{ for } n = 0, 1, 2 ,\\ \tilde{\omega}_{21}^{\pm \prime} &= E_{\pm}^0(\omega_2' + k - E_{\pm}^0)/k ,\\ \tilde{\omega}_{22}^{\pm \prime} &= E_{\pm}^0(\omega_2' - k + E_{\pm}^0)/k ,\\ \omega_2' &= \omega_1 + \omega. \end{split}$$

Proceeding in a similar way as the self-energy diagram, the contribution from the tadpole diagram is

$$\operatorname{Im} \Pi_{00}^{t} = -4N_{c}N_{f}\pi(1-e^{\beta\omega})\int \frac{d^{3}p}{(2\pi)^{3}}\int d\omega_{1}\int d\omega_{2}\,\delta(\omega-\omega_{1}-\omega_{2})$$
$$\times \frac{n_{F}(\omega_{1})n_{F}(\omega_{2})}{\omega^{2}} \Big[C_{1}\rho_{+}^{G}(\omega_{2},p) + C_{2}\rho_{-}^{G}(\omega_{2},p)\Big]$$
$$= 0.$$
(7.10)

Combining Eq. (7.6) and (7.10), the total imaginary contribution of the temporal part shown in Fig. 4.3 can now be written as

$$\operatorname{Im} \Pi_{00} = \operatorname{Im} \Pi_{00}^{s} + \operatorname{Im} \Pi_{00}^{t}$$
$$= 4N_{c}N_{f}\pi(1 - e^{\beta\omega}) \int \frac{d^{3}p}{(2\pi)^{3}} \int d\omega_{1} \int d\omega_{2} \,\delta(\omega - \omega_{1} - \omega_{2})n_{F}(\omega_{1})n_{F}(\omega_{2})$$
$$\times \left[\left(1 - \frac{\omega_{1} + \omega_{2}}{\omega}\right)^{2} \rho_{+}^{G}(\omega_{1}, p)\rho_{-}^{G}(\omega_{2}, p) \right].$$
(7.11)

It is clear from (7.6) and (7.10) that the tadpole contribution in (7.10) exactly cancels with the second term of (7.6) even if C_1 and C_2 are finite, e.g., for the HTL case ($\gamma_G = 0$) [87,88]. At finite γ_G , the form of the sum of self-energy and tadpole diagrams remains the same, even though the individual contributions are modified.

7.2 One-loop QNS - Results and discussion

Putting Eq. (7.11) in the expression for the QNS in Eq. (2.69), we obtain

$$\chi_{q}(T) = 4N_{c}N_{f}\beta \int \frac{d^{3}p}{(2\pi)^{3}} \int_{-\infty}^{\infty} d\omega \int d\omega_{1} \int d\omega_{2} \,\delta(\omega - \omega_{1} - \omega_{2})n_{F}(\omega_{1})n_{F}(\omega_{2}) \\ \times \left[\left(1 - \frac{\omega_{1} + \omega_{2}}{\omega} \right)^{2} \rho_{+}^{G}(\omega_{1}, p) \rho_{-}^{G}(\omega_{2}, p) \right] \\ = 4N_{c}N_{f}\beta \int \frac{d^{3}p}{(2\pi)^{3}} \left[\left(\frac{\omega_{+}^{2} - p^{2}}{2m_{q}^{2}(\gamma_{G})} \right)^{2} n_{F}(\omega_{+})n_{F}(-\omega_{+}) \\ + \left(\frac{\omega_{-}^{2} - p^{2}}{2m_{q}^{2}(\gamma_{G})} \right)^{2} n_{F}(\omega_{-})n_{F}(-\omega_{-}) + \left(\frac{\omega_{G}^{2} - p^{2}}{2m_{q}^{2}(\gamma_{G})} \right)^{2} n_{F}(\omega_{G})n_{F}(-\omega_{G}) \right]$$

$$= \chi_q^{\rm pp}(T) \tag{7.12}$$

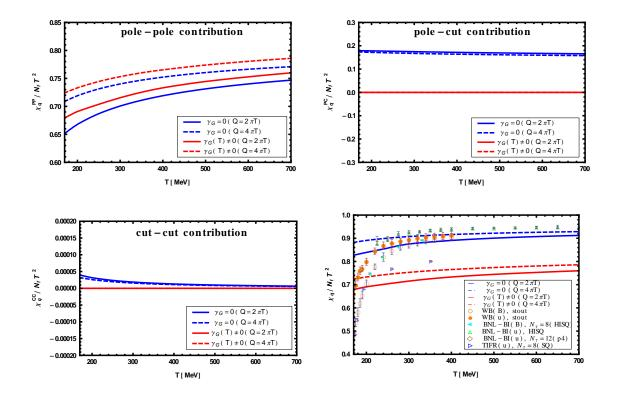


Figure 7.1: QNS scaled with free values are compared with and without the inclusion of γ_G . In each case a band appears due to the choice of the two renormalization scales as $2\pi T$ and $4\pi T$. The various symbols correspond to LQCD data from various groups labeled as WB [42], BNL-BI(B) and BNL-BI(u) [43, 44], and TIFR [48].

where we represent the total $\chi_q(T)$ as $\chi_q^{\text{pp}}(T)$ since there is only the pole-pole contribution for $\gamma_G \neq 0$. However for $\gamma_G = 0$ there will be pole-cut ($\chi_q^{\text{pc}}(T)$) and cut-cut ($\chi_q^{\text{cc}}(T)$) contribution in addition to pole-pole contribution because the spectral function contains pole part + Landau cut contribution of the quark propagator.

In Fig. 7.1 we have presented the different contribution of QNS scaled with the corresponding free values with and without the Gribov term. We, at first, note that the running coupling in (2.20) is a smooth function of T around and beyond T_c and our treatment is not valid below T_c . Now from the first panel of Fig. 7.1, the pole-pole contribution to the QNS with the Gribov action is increased at low T, compared to that in absence of the Gribov term. This improvement at low T is solely due to the presence of the non-perturbative Gribov mode in the collective excitations. However, at high T both contributions become almost same as the Gribov mode disappears. There are no pole-cut (pc) or cut-cut (cc) contribution for $\gamma_G(T) \neq 0$, compared to that for $\gamma_G = 0$. The pc and cc contributions in absence of magnetic scale are displayed in second and third panels. As a result, we find that the QNS in presence of magnetic scale contains only the pp-contribution due to collective excitations originating from the in-medium dispersion whereas, in absence of magnetic scale, the QNS is enhanced due to additional higher order Landau cut (i.e., polecut + cut-cut) contribution as shown in the fourth panel. When compared with LQCD data from various groups [42–44, 48], the QNS in presence of magnetic scale is very close to LQCD data. This is expected due to the *additional higher-order Landau cut* contribution in absence of magnetic scale as discussed earlier. This also suggests that it is necessary to include higher loop orders in QNS in presence of the magnetic scale, which is beyond the scope of this thesis. However, we hope to carry out this nontrivial task in near future.

7.3 Conclusions

After chapter 4, in this chapter also we considered the effect of inclusion of non-perturbative magnetic screening in another important observable, the quark number susceptibility. For the QNS, we found that like DPR, again due to the absence of Landau damping for $\gamma_G \neq 0$, the results do not agree well with available lattice data. This can be contrasted with a standard HTLpt calculation, which seems to describe the lattice data quite well with no free parameters. It is possible that higher-order loop calculations could improve the agreement between the Gribov-scenario results and the lattice data; however, the success of HTLpt

compared to lattice data as well as nonperturbative model calculations suggests that at $T \gtrsim 200$ MeV the electric sector alone provides an accurate description of QGP thermodynamics. In conclusion, the present HTLpt results poses a serious challenge to the Gribov scenario simply for the inclusion of magnetic mass effects in the QGP.

CHAPTER 8

SUMMARY AND PROSPECT

The asymptotic freedom is a unique aspect of QCD, the guiding theory to explore the strong interaction. By the virtue of asymptotic freedom, a deconfined state of matter (QGP) can be formed when the effective coupling strength of the strong interaction decreases, making the constituent quarks and gluons asymptotically free with respect to each other. Apart from its theoretical existence in the early universe or in the core of the neutron stars, QGP can be created transiently in the current HIC experiments. Characterization of QGP has great innuendos in understanding nature as it connects the dots in the particle era of the early universe and those in the underlying properties of the neutron star. In this dissertation we mainly studied the computation of some of the observables which are important for characterizing QGP. DPR is one such observable which is associated with the QGP signature dilepton spectra. After its production in the transient QGP phase, dileptons do not interact with the medium and carry least contaminated information to the detector. This is why DPR is considered to be a very important observable in the context of probing QGP phase. A large part of this thesis is dedicated to the computation of DPR in different

circumstances employing different techniques. Another observable QNS is also computed and discussed in this dissertation which is associated with the charge fluctuation in the system. We have also evaluated Debye screening which is connected with another crucial signature of QGP, namely J/ψ suppression.

Collating the experimental observations, theoretically these observables that are essential to characterize QGP can be evaluated both by means of perturbative and nonperturbative methods. Resummed perturbation theories like HTLpt or dimensional reduction techniques work well at a relatively higher temperature ($> 2T_c$) to calculate various physical quantities associated with QGP. The ongoing HICs with their respective COM energies can produce QGP with a temperature closer to T_c . But close to T_c , QGP could be completely non-perturbative in nature. First principle numerical technique LQCD is distinctly useful in this situation. Still shortcomings of LQCD suggests that we have some alternative analytic ways to include the non-perturbative effects in the theory. In this thesis we used some of such alternative analytic approaches to investigate the less-explored non-perturbative physics associated with the theory. In chapter 2 we have discussed the ingredients of the tools or approaches that we used in the latter chapters to study various observables. All the observables we studied in this dissertation are related with the current-current CF and the corresponding spectral function of the system. Hence we shed light on the basics of CF and SF. We have also revisited the formulation of DPR and QNS in this chapter.

Fluctuations of the quark and gluonic fields in the QCD vacuum generate local composite operators of quark and gluon fields, phenomenologically known as condensates. By considering the non-vanishing vacuum expectation values of such condensates the nonperturbative effect can be incorporated in physical observables. In chapter 3 the nonperturbative electromagnetic spectral function vis-a-vis the DPR in QCD plasma is evaluated in the intermediate mass range by taking those condensates into account within the framework

of the OPE in D = 4 dimension. The Wilson coefficients turns out to be free of infrared singularities as the mass singularity appearing in the self-energy diagram involving gluon condensate cancels out by judicious exploitation of the minimal subtraction through operator mixing. We consider the intermediate mass range because the formulation of OPE forbids it to be valid in the low mass regime ($M\,\leq\,1~{\rm GeV})$ whereas high mass regime $(M \ge 2.5 \text{ GeV})$ is well described by the perturbative approach. As for the DPR in the intermediate mass range, our result is found to be enhanced compared to other available non-perturbative results. So it could be of physical significance to describe the intermediate mass dilepton spectra from heavy-ion collisions incorporating the power corrections. As future prospects of this work we would like to note that the closure of the calculation of DPR using non-perturbative power corrections awaits computation of condensates at finite temperature via LQCD. Presently there is no estimate available in the literature for the quark and gluon condensates at finite T which prompted us to exploit the Stefan-Boltzmann limits to have some limiting information of the nonperturbative effects associated with it. Also analytically this work can be extended by taking the temperature dependence in the Wilson coefficients along with the condensates.

In chapter 4 we considered a different way of inclusion of the non-perturbative effects in the theory through magnetic screening. The inclusion of magnetic scale is done using the Gribov-Zwanziger action, which describes the picture of confinement. The confinement effect is imposed by embedding a mass like Gribov parameter in the bare gluon propagator. Using this modified gluon propagator the HTL resummed quark propagator is obtained in a recent effort [25]. Some strikingly new key features were observed in this effective GZ-HTL quark propagator, like the formation of a new space like mode in the dispersion relation and the extermination of the discontinuity or the Landau damping part. Using this GZ-HTL quark propagator we then evaluated the DPR at vanishing three momenta by computing the spectral function. It is observed that though it contains all the Van Hove singularities like that of the normal HTL result, but due to the absence of the Landau damping no other contribution is present. Interestingly, due to the new space like mode, all the energy gaps now disappear. It seems as if the Landau cut contribution in the DPR due to space like momenta is replaced by the filling of the energy gaps due to space like Gribov modes. This is why GZ-HTL result of DPR is in conflict with earlier perturbative and non-perturbative results. In chapter 7 again we exploited the GZ-HTL quark propagator to evaluate the QNS. Similarly like the DPR, the QNS results also effectively reduces in this approach due to the absence of the Landau cut contribution. In future it would be interesting to see if the novel space like excitation generated from the GZ action have important consequences for various other physical quantities relevant for the study of QGP.

The effect of the anisotropic constant magnetic field generated in the non-central HIC is discussed in the chapter 5 and 6 of this thesis. Interestingly the produced magnetic field takes two different limiting values in two different situations along the timeline of the HIC. At the time of the collision the initial magnitude of this magnetic field is measured to be very high ($eB \approx m_{\pi}^2$ at RHIC and $eB \approx 10m_{\pi}^2$ at LHC) which can persist through the pre-equilibrium stage. Again as the generated magnetic field decreases very fast with time, it is assumed that after the thermalization the magnetic field becomes relatively weaker than the other relevant scale of the medium, i.e. temperature. Due to this limiting behavior of the first situation, at the very early stage of the collision, one can work with the strong field approximation. In the strong field approximation, all other Landau levels except the lowest lie very far away from the magnetic field affected fermion which ends up being confined in the LLL. In LLL approximation the fermion propagator and hence the one-loop self energy tensor shows some distinctive features because of the dimensional reduction from (3+1)

to (1+1) and the corresponding electromagnetic spectral function diverges below a certain threshold, termed as LT. The DPR also reflects the nature of the spectral function and at very low invariant mass an enhancement from the leading perturbative result is found. The rate also gradually decreases and diminishes because of the assumption that in LLL approximation there is nothing beyond the LLL. In the weak field approximation things again become analytically simpler because of a perturbative expansion in orders of the magnetic field around the unmagnetized propagator, which is achieved by expanding the Schwinger's proper time propagator for arbitrary fields. Using the spectral representations of this weak field propagator the DPR is evaluated and again found to be decreasing only in the low invariant mass region. At higher invariant mass it merges with the leading perturbative unmagnetized result as expected. In chapter 6 we computed the Debye screening mass in both these regimes and found it to be heavily dependent on the relevant scales. In strong field approximation when the mass scale is higher than the temperature scale the Debye screening mass is negligible. Comparable values of the two scales yield a shoulder like structure, saturating to a fixed value when the magnetic field scale starts to dominate. In the regime of weak field approximation, the thermal scale dominates and then Debye screening mass increases with temperature like the usual hot but unmagnetized medium. As prospects of this currently young and active research area, several studies are going on to study the hot magnetized medium and to observe its consequences in various properties of QGP. Being part of this large group we would also like to continue the investigation of this fairly unexplored hot and magnetized systems.

Appendix A

EVALUATION OF PHASE SPACE

INTEGRAL $I_{\mu\nu}$

A.1 Massive case

From Eq. (2.57) we can straightway write down

$$I_{\mu\nu}(Q) = \int \frac{d^3 p_1}{E_1} \int \frac{d^3 p_2}{E_2} \,\delta^4(P_1 + P_2 - Q) \times \left[P_{1\mu}P_{2\nu} + P_{2\mu}P_{1\nu} - (P_1 \cdot P_2 + m_l^2)g_{\mu\nu}\right]$$
(A.1)

Again, using the general structure of any second rank tensor, one can write down

$$I_{\mu\nu}(Q) = AQ^2 g_{\mu\nu} + BQ_{\mu}Q_{\nu} \tag{A.2}$$

Now contracting both A.1 and A.2 by $g^{\mu\nu}$, and equating we get,

$$(4A+B)Q^{2} = \int \frac{d^{3}p_{1}}{E_{1}} \int \frac{d^{3}p_{2}}{E_{2}} \,\delta^{4}(P_{1}+P_{2}-Q) \left[-2(P_{1}\cdot P_{2})-4m_{l}^{2}\right]$$
(A.3)

Again contracting both A.1 and A.2 by $Q^{\mu}Q^{\nu}$, and equating we get,

$$(A+B)Q^{4} = \int \frac{d^{3}p_{1}}{E_{1}} \int \frac{d^{3}p_{2}}{E_{2}} \,\delta^{4}(P_{1}+P_{2}-Q) \times \left[2(Q\cdot P_{1})(Q\cdot P_{2}) - Q^{2}(P_{1}\cdot P_{2}+m_{l}^{2})\right]$$
(A.4)

Both equations A.3 and A.4 have Lorentz invariant quantities on both their sides and so one can choose any reference frame to evaluate it. We shall choose the convenient center of mass frame, where $\vec{p}_1 + \vec{p}_2 = 0$. Now, in COM frame, A.3 yields

$$(P_{1} \cdot P_{2})\Big|_{COM} = E_{1}E_{2} - \vec{p}_{1} \cdot \vec{p}_{2} = E_{1}^{2} + p_{1}^{2} = 2E_{1}^{2} - m_{l}^{2}.$$

$$\therefore (4A + B)Q^{2}\Big|_{COM} = \int \frac{d^{3}p_{1}}{E_{1}} \frac{(-4E_{1}^{2} - 2m_{l}^{2})}{E_{1}} \delta(2E_{1} - q_{0})$$

$$= -\int 16\pi p_{1}^{2} dp_{1}\delta(2E_{1} - q_{0}) \left(1 + \frac{m_{l}^{2}}{2E_{1}^{2}}\right)$$

$$= -\int 8\pi E_{1}^{2} dE_{1}\delta \left(E_{1} - \frac{q_{0}}{2}\right) \left(1 + \frac{m_{l}^{2}}{2E_{1}^{2}}\right) \left(1 - \frac{m_{l}^{2}}{E_{1}^{2}}\right)^{\frac{1}{2}}$$

$$= -2\pi q_{0}^{2} \left(1 + \frac{2m_{l}^{2}}{q_{0}^{2}}\right) \left(1 - \frac{4m_{l}^{2}}{q_{0}^{2}}\right)^{\frac{1}{2}}$$

$$= -F_{1}(m_{l}, Q^{2}) 2\pi Q^{2}$$

$$\therefore (4A + B) = -2\pi F_{1}(m_{l}, Q^{2}) \qquad (A.5)$$

Similarly, in COM frame, A.4 gives us

$$2(Q \cdot P_1)(Q \cdot P_2) - Q^2(P_1 \cdot P_2 + m_l^2)\Big|_{COM} = 0$$

$$\therefore A + B = 0$$
(A.6)

Finally using A.5 and A.6 we obtain

$$B = -A = \frac{2\pi}{3} F_1(m_l, Q^2)$$

$$\therefore I_{\mu\nu}(Q) = AQ^2 g_{\mu\nu} + BQ_{\mu}Q_{\nu}$$

$$= \frac{2\pi}{3} F_1(m_l, Q^2) \left(Q_{\mu}Q_{\nu} - Q^2 g_{\mu\nu}\right)$$
(A.7)

A.2 Massless case

For the massless case, just putting $m_l = 0$ in A.7 we get,

$$I_{\mu\nu}(Q)\Big|_{m_l=0} = \frac{2\pi}{3} \left(Q_{\mu}Q_{\nu} - Q^2 g_{\mu\nu} \right)$$
(A.8)

APPENDIX B

EVALUATION OF PHASE SPACE

INTEGRAL $I^m_{\mu u}$

Similarly as done in the unmagnetized case, here also from Eq. (2.64) we get

$$\begin{split} I^{m}_{\mu\nu}(Q) &= \int \frac{d^{3}p_{1}}{2E1} \int \frac{d^{3}p_{2}}{E2} \, \delta^{4}(P_{1} + P_{2} - Q) \times \\ & \left[P^{"}_{1\mu}P^{"}_{2\nu} + P^{"}_{1\nu}P^{"}_{2\mu} - ((P_{1} \cdot P_{2})_{"} + m^{2}_{l})(g^{"}_{\mu\nu} - g^{\perp}_{\mu\nu} - g_{1\mu}g_{1\nu} - g_{2\mu}g_{2\nu}) \right]. \end{split} \tag{B.1}$$

Again using the general tensor structure in LLL approximation (see Eq. (5.25)) we can write down

Now contracting both B.1 and B.2 by $g_{\scriptscriptstyle \rm II}^{\mu\nu}$ and equating we get

$$(2A+B)Q_{\parallel}^{2} = \int \frac{d^{3}p_{1}}{2E_{1}} \int \frac{d^{3}p_{2}}{E_{2}} \,\delta^{4}(P_{1}+P_{2}-Q)\left[-2m_{l}^{2}\right]. \tag{B.3}$$

Again contracting both B.1 and B.2 by $Q^{\mu}Q^{\nu}$ and equating we get

$$(A+B)Q_{II}^{4} = \int \frac{d^{3}p_{1}}{2E_{1}} \int \frac{d^{3}p_{2}}{E_{2}} \delta^{4}(P_{1}+P_{2}-Q) \times \left[2(Q \cdot P_{1})_{II}(Q \cdot P_{2})_{II} - Q_{II}^{2}((P_{1} \cdot P_{2})_{II} + m_{l}^{2})\right]$$
(B.4)

By the similar justification as in Appendix A, in COM frame B.3 yields

$$\begin{aligned} (2A+B)Q_{\parallel}^{2} \Big|_{COM} \\ &= -m_{l}^{2} \int d^{2}P_{1}^{\perp} \int \frac{dp_{1}^{2}}{E_{1}} \int d^{2}P_{2}^{\perp} \int \frac{dp_{2}^{z}}{E_{2}} \,\delta^{2}(P_{1}^{\perp}+P_{2}^{\perp}-Q^{\perp})\delta^{2}(P_{1}^{\parallel}+P_{2}^{\parallel}-Q^{\parallel}) \\ &= -m_{l}^{2} \int d^{2}P_{1}^{\perp} \int \frac{dp_{1}^{z}}{E_{1}} \int \frac{dp_{2}^{z}}{E_{2}} \,\delta^{2}(P_{1}^{\parallel}+P_{2}^{\parallel}-Q^{\parallel}) \\ &= -2\pi |eB|m_{l}^{2} \int \frac{dp_{1}^{z}}{E_{1}^{2}} \,\delta(2E_{1}-q^{0}) \\ &= -\pi |eB|m_{l}^{2} \int \frac{dE_{1}}{E_{1}\sqrt{E_{1}^{2}-m_{l}^{2}}} \,\delta(E_{1}-\frac{q^{0}}{2}) \\ &= -\frac{4\pi |eB|m_{l}^{2}}{(Q_{\parallel}^{2})^{2}} \left(1-\frac{4m_{l}^{2}}{Q_{\parallel}^{2}}\right)^{-\frac{1}{2}} Q_{\parallel}^{2} \\ &\therefore (2A+B) = -\frac{4\pi}{(Q_{\parallel}^{2})^{2}} F_{2}(m_{l},Q_{\parallel}^{2}) \end{aligned} \tag{B.5}$$

by replacing $d^4P = d^2P^{\perp}d^2P^{\parallel}$ and $d^2P^{\perp} = 2\pi |eB|$ in the process. Again in COM frame, we obtain from B.4,

$$2(Q \cdot P_1)_{\shortparallel}(Q \cdot P_2)_{\shortparallel} - Q_{\shortparallel}^2((P_1 \cdot P_2)_{\shortparallel} + m_l^2)\Big|_{COM} = 0$$

$$\therefore A + B = 0$$
(B.6)

Eventually from B.5 and B.6 we get the final value of the integral

$$B = -A = \frac{4\pi}{(Q_{\parallel}^{2})^{2}} F_{2}(m_{l}, Q_{\parallel}^{2}) = \frac{4\pi |eB|m_{l}^{2}}{(Q_{\parallel}^{2})^{2}} \left(1 - \frac{4m_{l}^{2}}{Q_{\parallel}^{2}}\right)^{-\frac{1}{2}}$$

$$\therefore I_{\mu\nu}^{m}(Q) = AQ_{\parallel}^{2}g_{\mu\nu}^{\parallel} + BQ_{\mu}^{\parallel}Q_{\nu}^{\parallel}$$

$$= \frac{4\pi}{(Q_{\parallel}^{2})^{2}} F_{2}(m_{l}, Q_{\parallel}^{2}) \left(Q_{\mu}^{\parallel}Q_{\nu}^{\parallel} - Q_{\parallel}^{2}g_{\mu\nu}^{\parallel}\right)$$
(B.7)

APPENDIX C

MASSLESS FEYNMAN INTEGRALS

While computing the electromagnetic polarization tensor with gluon condensates, the following Feynman integrals for massless quarks have been used:

$$\mathcal{I}_{mn} = \int \frac{d^d K}{(2\pi)^d} \frac{1}{(K^2)^m ((K-P)^2)^n},$$

$$\mathcal{I}_{mn}^{\mu} = \int \frac{d^d K}{(2\pi)^d} \frac{K^{\mu}}{(K^2)^m ((K-P)^2)^n},$$

$$\mathcal{I}_{mn}^{\mu\nu} = \int \frac{d^d K}{(2\pi)^d} \frac{K^{\mu} K^{\nu}}{(K^2)^m ((K-P)^2)^n}.$$

The primary integrals can be represented as follows,

$$\begin{aligned} \mathcal{I}_{mn} &= \frac{i}{(16\pi^2)^{\frac{d}{4}}} (-1)^{-m-n} (-P^2)^{-m-n+\frac{d}{2}} \frac{\Gamma[m+n-\frac{d}{2}]}{\Gamma[m]} B\left(\frac{d}{2}-n,\frac{d}{2}-m\right), \ \text{(C.1)} \\ \mathcal{I}_{mn}^{\mu} &= \frac{i}{(16\pi^2)^{\frac{d}{4}}} (-1)^{-m-n} (-P^2)^{-m-n+\frac{d}{2}} \\ &\qquad \qquad \left\{ \frac{\Gamma[m+n-\frac{d}{2}]}{\Gamma[m]} \frac{\Gamma[1+\frac{d}{2}-m]}{\Gamma[2} \frac{\Gamma[\frac{d}{2}-n]}{\Gamma[2}] \right\}, \end{aligned}$$
(C.2)

$$\begin{aligned} \mathcal{I}_{mn}^{\mu\nu} &= \frac{i}{(16\pi^2)^{\frac{d}{4}}} (-1)^{-m-n} (-P^2)^{-m-n+\frac{d}{2}} \\ & \left\{ g^{\mu\nu} \frac{\Gamma[m+n+2-\frac{d}{2}]\Gamma[1+\frac{d}{2}-m]\Gamma[1+\frac{d}{2}-n]}{2\Gamma[m]\,\Gamma[n]\,\Gamma[2+d-m-n]} \\ & + P^{\mu}P^{\nu} \frac{\Gamma[m+n-\frac{d}{2}]\,\Gamma[2+\frac{d}{2}-m]\,\Gamma[\frac{d}{2}-n]}{2\Gamma[m]\,\Gamma[n]\,\Gamma[2+d-m-n]} \right\}. \end{aligned}$$
(C.3)

Now putting $d = 4 - 2\epsilon$, we obtain required results of \mathcal{I}_{mn} , \mathcal{I}^{μ}_{mn} and $\mathcal{I}^{\mu\nu}_{mn}$ for some given values of m and n needed for our purpose:

$$\begin{split} \mathcal{I}_{12} &= \mu^{-\epsilon} \frac{i}{16\pi^2} \frac{1}{P^2} \left(-\frac{1}{\tilde{\epsilon}} \right), \\ \mathcal{I}_{22} &= \mu^{-\epsilon} \frac{i}{16\pi^2} \frac{2}{P^4} \left(-\frac{2}{\tilde{\epsilon}} -2 \right), \\ \mathcal{I}_{22}^0 &= \mu^{-\epsilon} \frac{i}{16\pi^2} \frac{p^0}{P^4} \left(-\frac{1}{\tilde{\epsilon}} -1 \right), \\ \mathcal{I}_{31}^0 &= \mu^{-\epsilon} \frac{i}{16\pi^2} \frac{p^0}{P^4} \left(-\frac{1}{2\tilde{\epsilon}} -\frac{1}{2} \right), \\ \mathcal{I}_{22}^{00} &= \mu^{-\epsilon} \frac{i}{16\pi^2} \frac{1}{P^4} \left[\frac{P^2}{2} + \left(-\frac{1}{\tilde{\epsilon}} -2 \right) (p^0)^2 \right], \\ \mathcal{I}_{31}^{00} &= \mu^{-\epsilon} \frac{i}{16\pi^2} \frac{1}{(P^2)^2} \left[P^2 \left(-\frac{1}{4\tilde{\epsilon}} -\frac{1}{4} \right) + \frac{(p^0)^2}{2} \right], \\ \mathcal{I}_{41}^{00} &= \mu^{-\epsilon} \frac{i}{16\pi^2} \frac{1}{(P^2)^3} \left[P^2 \left(\frac{1}{12\tilde{\epsilon}} -\frac{1}{12} \right) + (p^0)^2 \left(-\frac{1}{3\tilde{\epsilon}} -\frac{1}{2} \right) \right], \end{split}$$

where

$$\mu = e^{\frac{\gamma_E}{2}} \frac{\Lambda^2}{4\pi}; \quad \frac{1}{\tilde{\epsilon}} = \frac{1}{\epsilon} - \log\left(\frac{-P^2}{\Lambda^2}\right)$$

with μ as the renormalization scale, Λ as \overline{MS} renormalization scale and γ_E as the Euler-Mascheroni constant.

APPENDIX D

Forbidden processes in LLL with (r = 1, l = -1) and (r = -1, l = 1)

Here we demonstrate the r = 1, l = -1 case. The r = -1, l = 1 case can be done in an exact similar way. So, choosing r = 1, l = -1 in (5.36) we obtain

$$\mathcal{I}m \left.\Pi^{\mu}_{\mu}(\omega, \vec{p})\right|_{\substack{r=1\\l=-1}} = N_{c}\pi \sum_{f} e^{\frac{-P_{1}^{2}}{2q_{f}B}} \frac{2q_{f}^{3}Bm_{f}^{2}}{\pi} \int \frac{dk_{3}}{2\pi} \frac{(1 - n_{F}(E_{k}))(1 - n_{F}(-E_{q}))}{4E_{k}E_{q}} \times \left[e^{-\beta(E_{k} - E_{q})} - 1\right] \delta(p_{0} - E_{k} + E_{q}).$$
(D.1)

Now, using $1 - n_F(-E_q) = n_F(E_q)$ one can write down

$$\mathcal{I}m \Pi^{\mu}_{\mu}(\omega, \vec{p})\Big|_{\substack{r=1\\l=-1}} = N_c \sum_{f} e^{\frac{-P_{\perp}^2}{2q_f B}} \frac{2q_f^3 Bm_f^2}{\pi} \int \frac{dk_3}{2} \,\delta(\omega - E_k + E_q) \\ \times \frac{[n_F(E_k) - n_F(E_q)]}{4E_k E_q}.$$
(D.2)

The k_3 integral can now be performed using the following property of the delta function

$$\int_{-\infty}^{\infty} dp_3 f(p_3) \,\delta[g(p_3)] = \sum_r \frac{f(p_{zr})}{|g'(p_{zr})|},\tag{D.3}$$

where the zeroes of the argument inside the delta function is called as p_{zr} . Now $(\omega - E_k +$ $E_q) = 0$ yields

$$k_3^z = \frac{p_3}{2} \pm \frac{\omega}{2} \sqrt{1 - \frac{4m_f^2}{(\omega^2 - p_3^2)}}, = \frac{p_3}{2} \pm \frac{\omega R}{2},$$
 (D.4)

$$|g'(p_z)| = \left| \frac{E_k(k_3 - p_3) - E_q k_3}{E_k E_q} \right|_{k_3 = k_3^{z^1}, k_3^{z^2}},$$
(D.5)

with

$$E_k\Big|_{k_3=k_3^{z^1}} = \frac{\omega}{2} + \frac{p_3R}{2}; \quad E_k\Big|_{k_3=k_3^{z^2}} = \frac{\omega}{2} - \frac{p_3R}{2},$$
 (D.6)

$$E_{q}\Big|_{k_{3}=k_{3}^{z^{1}}} = \frac{\omega}{2} - \frac{p_{3}R}{2}; \quad E_{q}\Big|_{k_{3}=k_{3}^{z^{2}}} = \frac{\omega}{2} + \frac{p_{3}R}{2}, \quad (D.7)$$

and $\Big|E_{k}(k_{3}-p_{3}) - E_{q}k_{3}\Big|_{k_{3}=k_{3}^{z^{1}},k_{3}=k_{3}^{z^{2}}} = \frac{\omega p_{3}}{2}(R^{2}-1). \quad (D.8)$

(D.8)

Now using D.6, D.7 and D.8 one can write

$$\begin{aligned} \mathcal{I}m \; \Pi^{\mu}_{\mu}(\omega, \vec{p}) \Big|_{\substack{r=1\\l=-1}} \\ &= N_c \sum_{f} e^{\frac{-P_{\perp}^2}{2q_f B}} \left. \frac{2q_f^3 Bm_f^2}{\pi} \sum_{r} \frac{\left[n_F(E_k) - n_F(E_q) \right]}{8E_k E_q} \times \left| \frac{E_k E_q}{E_k (k_3 - p_3) - E_q k_3} \right| \Big|_{k_3 = k_3^{z_r}} \\ &= N_c \sum_{f} e^{\frac{-P_{\perp}^2}{2q_f B}} \left. \frac{2q_f^3 Bm_f^2}{\pi} \sum_{r} \frac{\left[n_F(E_k) - n_F(E_q) \right]}{8|E_k (k_3 - p_3) - E_q k_3|} \right|_{k_3 = k_3^{z_r}} \end{aligned}$$

$$= N_{c} \sum_{f} e^{\frac{-P_{\perp}^{2}}{2q_{f}B}} \frac{2q_{f}^{3}Bm_{f}^{2}}{4\pi\omega p_{3}(R^{2}-1)} \times \left[n_{F}(E_{k}\Big|_{k_{3}=k_{3}^{z_{1}}}) - n_{F}(E_{q}\Big|_{k_{3}=k_{3}^{z_{1}}}) + n_{F}(E_{k}\Big|_{k_{3}=k_{3}^{z_{2}}}) - n_{F}(E_{q}\Big|_{k_{3}=k_{3}^{z_{2}}}) \right] \\ = N_{c} \sum_{f} e^{\frac{-P_{\perp}^{2}}{2q_{f}B}} \frac{2q_{f}^{3}Bm_{f}^{2}}{4\pi\omega p_{3}(R^{2}-1)} \times \left[n_{F}\left(\frac{\omega}{2}+\frac{p_{3}R}{2}\right) - n_{F}\left(\frac{\omega}{2}-\frac{p_{3}R}{2}\right) + n_{F}\left(\frac{\omega}{2}-\frac{p_{3}R}{2}\right) - n_{F}\left(\frac{\omega}{2}+\frac{p_{3}R}{2}\right) \right] \\ = 0. \tag{D.9}$$

This result shows that for the case r = 1, l = -1 the phase space also does not allow the corresponding process. Same can be checked easily for r = -1, l = 1.

BIBLIOGRAPHY

- B. Muller, *The physics of the Quark-Gluon Plasma*, *Lect. Notes Phys.* 225 (1985) 1.
 iii
- BRAHMS collaboration, I. Arsene et al., Quark gluon plasma and color glass condensate at RHIC? The Perspective from the BRAHMS experiment, Nucl. Phys.
 A757 (2005) 1–27, [nucl-ex/0410020]. iv, 7
- [3] STAR collaboration, J. Adams et al., Experimental and theoretical challenges in the search for the quark gluon plasma: The STAR Collaboration's critical assessment of the evidence from RHIC collisions, Nucl. Phys. A757 (2005)
 102–183, [nucl-ex/0501009]. iv, 7
- PHENIX collaboration, K. Adcox et al., Formation of dense partonic matter in relativistic nucleus-nucleus collisions at RHIC: Experimental evaluation by the PHENIX collaboration, Nucl. Phys. A757 (2005) 184–283, [nucl-ex/0410003]. iv, 7
- [5] ALICE collaboration, P. Cortese et al., ALICE: Physics performance report, volume I, J. Phys. G30 (2004) 1517–1763. iv, 7

- [6] ALICE collaboration, P. Cortese et al., ALICE: Physics performance report, volume II, J. Phys. G32 (2006) 1295–2040. iv, 7
- [7] P. Senger, *The compressed baryonic matter experiment at FAIR in Darmstadt*, *J. Phys.* G30 (2004) S1087–S1090. iv, 6
- [8] B. Friman, C. Hohne, J. Knoll, S. Leupold, J. Randrup, R. Rapp et al., *The CBM physics book: Compressed baryonic matter in laboratory experiments, Lect. Notes Phys.* 814 (2011) pp.1–980. iv, 6
- [9] V. Toneev, *The NICA/MPD project at JINR (Dubna)*, *PoS* CPOD07 (2007) 057,
 [0709.1459]. iv, 6
- [10] NICA collaboration, A. N. Sissakian and A. S. Sorin, *The nuclotron-based ion collider facility (NICA) at JINR: New prospects for heavy ion collisions and spin physics*, J. Phys. G36 (2009) 064069. iv, 6
- [11] J. O. Andersen, E. Braaten and M. Strickland, *Hard thermal loop resummation of the free energy of a hot gluon plasma*, *Phys. Rev. Lett.* 83 (1999) 2139–2142, [hep-ph/9902327]. v, 13, 29, 31
- [12] N. Haque, A. Bandyopadhyay, J. O. Andersen, M. G. Mustafa, M. Strickland and N. Su, *Three-loop HTLpt thermodynamics at finite temperature and chemical potential*, *JHEP* 05 (2014) 027, [1402.6907]. v, 13, 31
- [13] K. G. Wilson, Confinement of Quarks, Phys. Rev. D10 (1974) 2445–2459. vi, 14
- [14] J. B. Kogut, A Review of the Lattice Gauge Theory Approach to Quantum Chromodynamics, Rev. Mod. Phys. 55 (1983) 775. vi, 14

- [15] C. A. Islam, R. Abir, M. G. Mustafa, S. K. Ghosh and R. Ray, *The consequences of SU(3) colorsingletness, Polyakov Loop and Z(3) symmetry on a quarkgluon gas, J. Phys.* G41 (2014) 025001, [1208.3146]. vi, 15
- [16] Y. Nambu and G. Jona-Lasinio, Dynamical Model of Elementary Particles Based on an Analogy with Superconductivity. 1., Phys. Rev. 122 (1961) 345–358. vi, 15
- [17] K. Fukushima, Chiral effective model with the Polyakov loop, Phys. Lett. B591
 (2004) 277–284, [hep-ph/0310121]. vi, 15
- [18] E. Braaten, R. D. Pisarski and T.-C. Yuan, *Production of Soft Dileptons in the Quark Gluon Plasma*, *Phys. Rev. Lett.* 64 (1990) 2242. vi, 18, 31, 44, 56, 57, 80, 89, 94, 97, 98
- [19] S. D. Drell and T.-M. Yan, Connection of Elastic Electromagnetic Nucleon Form-Factors at Large Q**2 and Deep Inelastic Structure Functions Near Threshold, Phys. Rev. Lett. 24 (1970) 181–185. vii, 54
- [20] C. A. Dominguez, M. Loewe, J. C. Rojas and Y. Zhang, *Charmonium in the vector channel at finite temperature from QCD sum rules*, *Phys. Rev.* D81 (2010) 014007, [0908.2709]. vii, 54
- [21] M. Asakawa, T. Hatsuda and Y. Nakahara, Maximum entropy analysis of the spectral functions in lattice QCD, Prog. Part. Nucl. Phys. 46 (2001) 459–508, [hep-lat/0011040]. vii, 43, 99, 100, 101
- [22] Y. Nakahara, M. Asakawa and T. Hatsuda, *Hadronic spectral functions in lattice QCD*, *Phys. Rev.* D60 (1999) 091503, [hep-lat/9905034]. vii, 43, 99, 100, 101

- [23] M. J. Lavelle and M. Schaden, *Propagators and Condensates in QCD*, *Phys. Lett.* B208 (1988) 297–302. vii, 60
- [24] A. Bandyopadhyay and M. G. Mustafa, *Power corrections to the electromagnetic* spectral function and the dilepton rate in QCD plasma within operator product expansion in D = 4, JHEP 11 (2016) 183, [1609.06969]. vii, 19
- [25] N. Su and K. Tywoniuk, *Massless Mode and Positivity Violation in Hot QCD*, *Phys. Rev. Lett.* 114 (2015) 161601, [1409.3203]. viii, 19, 33, 85, 86, 87, 89, 101, 161
- [26] A. Bandyopadhyay, N. Haque, M. G. Mustafa and M. Strickland, *Dilepton rate and quark number susceptibility with the Gribov action*, *Phys. Rev.* D93 (2016) 065004,
 [1508.06249]. viii, 19, 44
- [27] I. A. Shovkovy, Magnetic Catalysis: A Review, Lect. Notes Phys. 871 (2013)
 13–49, [1207.5081]. viii, 104, 111, 145, 146
- [28] M. D'Elia, Lattice QCD Simulations in External Background Fields, Lect. Notes Phys. 871 (2013) 181–208, [1209.0374]. viii
- [29] K. Fukushima, Views of the Chiral Magnetic Effect, Lect. Notes Phys. 871 (2013)
 241–259, [1209.5064]. viii
- [30] A. Bzdak and V. Skokov, Anisotropy of photon production: initial eccentricity or magnetic field, Phys. Rev. Lett. 110 (2013) 192301, [1208.5502]. viii, 49
- [31] L. McLerran and V. Skokov, Comments About the Electromagnetic Field in Heavy-Ion Collisions, Nucl. Phys. A929 (2014) 184–190, [1305.0774]. viii, 49, 138

- [32] A. Bandyopadhyay, C. A. Islam and M. G. Mustafa, *Electromagnetic spectral properties and Debye screening of a strongly magnetized hot medium*, *Phys. Rev.* D94 (2016) 114034, [1602.06769]. ix, 20, 44, 49, 50, 53, 124, 125
- [33] A. Bandyopadhyay and S. Mallik, *Effect of magnetic field on dilepton production in a hot plasma*, *Phys. Rev.* **D95** (2017) 074019, [1704.01364]. ix, 20
- [34] A. Bandyopadhyay, N. Haque and M. G. Mustafa, *The pressure of a weakly* magnetized deconfined QCD matter within one-loop Hard-Thermal-Loop perturbation theory, 1702.02875. ix, 20
- [35] E. Braaten and R. D. Pisarski, *Resummation and Gauge Invariance of the Gluon Damping Rate in Hot QCD*, *Phys. Rev. Lett.* 64 (1990) 1338. 12, 32
- [36] S. Mogliacci, J. O. Andersen, M. Strickland, N. Su and A. Vuorinen, *Equation of State of hot and dense QCD: Resummed perturbation theory confronts lattice data*, *JHEP* 12 (2013) 055, [1307.8098]. 14, 31
- [37] J. O. Andersen, S. Mogliacci, N. Su and A. Vuorinen, *Quark number* susceptibilities from resummed perturbation theory, *Phys. Rev.* D87 (2013) 074003,
 [1210.0912]. 14
- [38] A. Ipp, K. Kajantie, A. Rebhan and A. Vuorinen, *The Pressure of deconfined QCD for all temperatures and quark chemical potentials*, *Phys. Rev.* D74 (2006) 045016, [hep-ph/0604060]. 14
- [39] A. Vuorinen, Quark number susceptibilities of hot QCD up to g**6 ln g, Phys. Rev.
 D67 (2003) 074032, [hep-ph/0212283]. 14

- [40] A. Vuorinen, The Pressure of QCD at finite temperatures and chemical potentials, Phys. Rev. D68 (2003) 054017, [hep-ph/0305183]. 14
- [41] S. Borsanyi, Z. Fodor, S. D. Katz, S. Krieg, C. Ratti and K. Szabo, *Fluctuations of conserved charges at finite temperature from lattice QCD*, *JHEP* 01 (2012) 138, [1112.4416]. 14
- [42] S. Borsanyi, G. Endrodi, Z. Fodor, S. D. Katz, S. Krieg, C. Ratti et al., QCD equation of state at nonzero chemical potential: continuum results with physical quark masses at order mu², JHEP 08 (2012) 053, [1204.6710]. 14, 156, 157
- [43] A. Bazavov et al., Strangeness at high temperatures: from hadrons to quarks, Phys.
 Rev. Lett. 111 (2013) 082301, [1304.7220]. 14, 156, 157
- [44] A. Bazavov, H. T. Ding, P. Hegde, F. Karsch, C. Miao, S. Mukherjee et al., *Quark number susceptibilities at high temperatures*, *Phys. Rev.* D88 (2013) 094021, [1309.2317]. 14, 156, 157
- [45] MILC collaboration, C. Bernard, T. Burch, E. B. Gregory, D. Toussaint, C. E. DeTar, J. Osborn et al., *QCD thermodynamics with three flavors of improved staggered quarks*, *Phys. Rev.* D71 (2005) 034504, [hep-lat/0405029]. 14
- [46] A. Bazavov et al., *Equation of state and QCD transition at finite temperature*, *Phys. Rev.* D80 (2009) 014504, [0903.4379]. 14
- [47] HOTQCD collaboration, A. Bazavov et al., Fluctuations and Correlations of net baryon number, electric charge, and strangeness: A comparison of lattice QCD results with the hadron resonance gas model, Phys. Rev. D86 (2012) 034509, [1203.0784]. 14

- [48] S. Datta, R. V. Gavai and S. Gupta, *The QCD Critical Point : marching towards continuum*, *Nucl. Phys.* A904-905 (2013) 883c–886c, [1210.6784]. 14, 156, 157
- [49] H. T. Ding, A. Francis, O. Kaczmarek, F. Karsch, E. Laermann and W. Soeldner, *Thermal dilepton rate and electrical conductivity: An analysis of vector current correlation functions in quenched lattice QCD*, *Phys. Rev.* D83 (2011) 034504, [1012.4963]. 15, 44, 55, 56, 80, 81, 97, 98, 100, 101
- [50] O. Kaczmarek and A. Francis, *Electrical conductivity and thermal dilepton rate from quenched lattice QCD*, *J. Phys.* **G38** (2011) 124178, [1109.4054]. 15, 55
- [51] G. Aarts and J. M. Martinez Resco, *Transport coefficients, spectral functions and the lattice*, *JHEP* 04 (2002) 053, [hep-ph/0203177]. 15, 55
- [52] F. Karsch, E. Laermann, P. Petreczky, S. Stickan and I. Wetzorke, A Lattice calculation of thermal dilepton rates, Phys. Lett. B530 (2002) 147–152, [hep-lat/0110208]. 15, 44, 55, 56, 97, 98
- [53] G. Aarts and J. M. Martinez Resco, Continuum and lattice meson spectral functions at nonzero momentum and high temperature, Nucl. Phys. B726 (2005) 93–108,
 [hep-lat/0507004]. 15, 55
- [54] Y. Nambu and G. Jona-Lasinio, *Dynamical model of elementary particles based on an analogy with superconductivity. II, Phys. Rev.* **124** (1961) 246–254. 15
- [55] C. Ratti, M. A. Thaler and W. Weise, *Phases of QCD: Lattice thermodynamics and a field theoretical model*, *Phys. Rev.* **D73** (2006) 014019, [hep-ph/0506234]. 15

- [56] C. A. Islam, S. Majumder, N. Haque and M. G. Mustafa, Vector meson spectral function and dilepton production rate in a hot and dense medium within an effective QCD approach, JHEP 02 (2015) 011, [1411.6407]. 15, 44, 55, 80, 81, 115
- [57] H. Leutwyler, On the foundations of chiral perturbation theory, Annals Phys. 235
 (1994) 165–203, [hep-ph/9311274]. 15
- [58] A. Peshier, B. Kampfer, O. P. Pavlenko and G. Soff, A Massive quasiparticle model of the SU(3) gluon plasma, Phys. Rev. D54 (1996) 2399–2402. 15
- [59] T. Matsubara, A New approach to quantum statistical mechanics, Prog. Theor.
 Phys. 14 (1955) 351–378. 23, 127
- [60] J. S. Schwinger, Brownian motion of a quantum oscillator, J. Math. Phys. 2 (1961)
 407–432. 27
- [61] L. V. Keldysh, Diagram technique for nonequilibrium processes, Zh. Eksp. Teor.
 Fiz. 47 (1964) 1515–1527. 27
- [62] G. W. Semenoff and H. Umezawa, Functional Methods in Thermo Field Dynamics: A Real Time Perturbation Theory for Quantum Statistical Mechanics, Nucl. Phys.
 B220 (1983) 196–212. 27
- [63] Y. Takahashi and H. Umezawa, *Thermo field dynamics*, *Int. J. Mod. Phys.* B10 (1996) 1755–1805. 27
- [64] E. Braaten and R. D. Pisarski, Soft Amplitudes in Hot Gauge Theories: A General Analysis, Nucl. Phys. B337 (1990) 569–634. 29

- [65] J. O. Andersen, E. Braaten and M. Strickland, Hard thermal loop resummation of the thermodynamics of a hot gluon plasma, Phys. Rev. D61 (2000) 014017, [hep-ph/9905337]. 29, 31
- [66] J. O. Andersen, E. Petitgirard and M. Strickland, *Two loop HTL thermodynamics with quarks*, *Phys. Rev.* D70 (2004) 045001, [hep-ph/0302069]. 30, 31
- [67] A. Bazavov, N. Brambilla, X. Garcia i Tormo, P. Petreczky, J. Soto and A. Vairo, *Determination of* α_s from the QCD static energy, Phys. Rev. D86 (2012) 114031, [1205.6155]. 30
- [68] N. Haque, Some Applications of Hard Thermal Loop Perturbation Theory in Quark Gluon Plasma, Ph.D. thesis, Saha Inst., 2014-07. 1407.2473. 31
- [69] N. Haque, M. G. Mustafa and M. Strickland, *Two-loop hard thermal loop pressure* at finite temperature and chemical potential, *Phys. Rev.* D87 (2013) 105007,
 [1212.1797]. 31, 141
- [70] N. Haque, M. G. Mustafa and M. Strickland, *Quark Number Susceptibilities from Two-Loop Hard Thermal Loop Perturbation Theory*, *JHEP* 07 (2013) 184,
 [1302.3228]. 31
- [71] N. Haque, J. O. Andersen, M. G. Mustafa, M. Strickland and N. Su, *Three-loop pressure and susceptibility at finite temperature and density from hard-thermal-loop perturbation theory*, *Phys. Rev.* D89 (2014) 061701, [1309.3968]. 31
- [72] M. Strickland, J. O. Andersen, A. Bandyopadhyay, N. Haque, M. G. Mustafa and N. Su, *Three loop HTL perturbation theory at finite temperature and chemical potential*, *Nucl. Phys.* A931 (2014) 841–845, [1407.3671]. 31

- [73] J. O. Andersen, N. Haque, M. G. Mustafa and M. Strickland, *Three-loop hard-thermal-loop perturbation theory thermodynamics at finite temperature and finite baryonic and isospin chemical potential*, *Phys. Rev.* D93 (2016) 054045, [1511.04660]. 31
- [74] J. O. Andersen, L. E. Leganger, M. Strickland and N. Su, *Three-loop HTL QCD thermodynamics*, *JHEP* 08 (2011) 053, [1103.2528]. 31
- [75] J. O. Andersen, L. E. Leganger, M. Strickland and N. Su, NNLO hard-thermal-loop thermodynamics for QCD, Phys. Lett. B696 (2011) 468–472, [1009.4644]. 31
- [76] J. O. Andersen, M. Strickland and N. Su, *Three-loop HTL gluon thermodynamics at intermediate coupling*, *JHEP* 08 (2010) 113, [1005.1603]. 31
- [77] J. O. Andersen, M. Strickland and N. Su, *Gluon Thermodynamics at Intermediate Coupling*, *Phys. Rev. Lett.* **104** (2010) 122003, [0911.0676]. 31
- [78] J. O. Andersen, M. Strickland and N. Su, *Three-loop HTL Free Energy for QED*, *Phys. Rev.* D80 (2009) 085015, [0906.2936]. 31
- [79] J. O. Andersen, E. Braaten, E. Petitgirard and M. Strickland, *HTL perturbation theory to two loops*, *Phys. Rev.* D66 (2002) 085016, [hep-ph/0205085]. 31
- [80] J. O. Andersen, E. Braaten and M. Strickland, Screened perturbation theory to three loops, Phys. Rev. D63 (2001) 105008, [hep-ph/0007159]. 31
- [81] J. O. Andersen, E. Braaten and M. Strickland, Hard thermal loop resummation of the free energy of a hot quark - gluon plasma, Phys. Rev. D61 (2000) 074016, [hep-ph/9908323]. 31

- [82] J. P. Blaizot, E. Iancu and A. Rebhan, *The Thermodynamics of the quark gluon plasma: Selfconsistent resummations versus lattice data*, *Nucl. Phys.* A698 (2002) 404–407, [hep-ph/0104033]. 31
- [83] J. P. Blaizot, E. Iancu and A. Rebhan, Approximately selfconsistent resummations for the thermodynamics of the quark gluon plasma. 1. Entropy and density, Phys. Rev. D63 (2001) 065003, [hep-ph/0005003]. 31
- [84] J. P. Blaizot, E. Iancu and A. Rebhan, Selfconsistent hard thermal loop thermodynamics for the quark gluon plasma, Phys. Lett. B470 (1999) 181–188, [hep-ph/9910309]. 31
- [85] J. P. Blaizot, E. Iancu and A. Rebhan, *The Entropy of the QCD plasma*, *Phys. Rev. Lett.* 83 (1999) 2906–2909, [hep-ph/9906340]. 31
- [86] C. Greiner, N. Haque, M. G. Mustafa and M. H. Thoma, *Low Mass Dilepton Rate from the Deconfined Phase*, *Phys. Rev.* C83 (2011) 014908, [1010.2169]. 31, 44, 55, 80, 115
- [87] P. Chakraborty, M. G. Mustafa and M. H. Thoma, *Quark number susceptibility in hard thermal loop approximation*, *Eur. Phys. J.* C23 (2002) 591–596,
 [hep-ph/0111022]. 31, 58, 155
- [88] P. Chakraborty, M. G. Mustafa and M. H. Thoma, Quark number susceptibility, thermodynamic sum rule, and hard thermal loop approximation, Phys. Rev. D68 (2003) 085012, [hep-ph/0303009]. 31, 58, 155

- [89] R. Baier, S. Peigne and D. Schiff, Soft photon production rate in resummed perturbation theory of high temperature QCD, Z. Phys. C62 (1994) 337–342, [hep-ph/9311329]. 31
- [90] M. G. Mustafa, M. H. Thoma and P. Chakraborty, *Screening of a moving parton in the quark gluon plasma*, *Phys. Rev.* C71 (2005) 017901, [hep-ph/0403279]. 32
- [91] P. Chakraborty, M. G. Mustafa and M. H. Thoma, Wakes in the quark-gluon plasma, Phys. Rev. D74 (2006) 094002, [hep-ph/0606316]. 32
- [92] P. Chakraborty, M. G. Mustafa, R. Ray and M. H. Thoma, *Wakes in a Collisional Quark-Gluon Plasma*, *J. Phys.* G34 (2007) 2141–2152, [0705.1447]. 32
- [93] M. Laine, O. Philipsen, P. Romatschke and M. Tassler, *Real-time static potential in hot QCD*, *JHEP* 03 (2007) 054, [hep-ph/0611300]. 32
- [94] A. Dumitru, Y. Guo and M. Strickland, *The Heavy-quark potential in an anisotropic (viscous) plasma*, *Phys. Lett.* B662 (2008) 37–42, [0711.4722]. 32
- [95] A. Dumitru, Y. Guo and M. Strickland, *The Imaginary part of the static gluon propagator in an anisotropic (viscous) QCD plasma*, *Phys. Rev.* D79 (2009) 114003, [0903.4703]. 32
- [96] L. Thakur, N. Haque, U. Kakade and B. K. Patra, *Dissociation of quarkonium in an anisotropic hot QCD medium*, *Phys. Rev.* D88 (2013) 054022, [1212.2803]. 32
- [97] R. D. Pisarski, Damping rates for moving particles in hot QCD, Phys. Rev. D47
 (1993) 5589–5600. 32
- [98] A. Abada and N. Daira-Aifa, *Photon Damping in One-Loop HTL Perturbation* Theory, JHEP 04 (2012) 071, [1112.6065]. 32

- [99] E. Braaten and R. D. Pisarski, *Calculation of the gluon damping rate in hot QCD*, *Phys. Rev.* D42 (1990) 2156–2160. 32
- [100] E. Braaten and M. H. Thoma, *Energy loss of a heavy quark in the quark gluon plasma*, *Phys. Rev.* D44 (1991) R2625. 32
- [101] M. H. Thoma and M. Gyulassy, *Quark Damping and Energy Loss in the High Temperature QCD*, *Nucl. Phys.* B351 (1991) 491–506. 32
- [102] P. Romatschke and M. Strickland, *Energy loss of a heavy fermion in an anisotropic QED plasma*, *Phys. Rev.* D69 (2004) 065005, [hep-ph/0309093]. 32
- [103] P. Romatschke and M. Strickland, Collisional energy loss of a heavy quark in an anisotropic quark-gluon plasma, Phys. Rev. D71 (2005) 125008,
 [hep-ph/0408275]. 32
- [104] M. G. Mustafa, Energy loss of charm quarks in the quark-gluon plasma: Collisional versus radiative, Phys. Rev. C72 (2005) 014905, [hep-ph/0412402]. 32
- [105] A. Rebhan, M. Strickland and M. Attems, *Instabilities of an anisotropically expanding non-Abelian plasma: 1D+3V discretized hard-loop simulations*, *Phys. Rev.* D78 (2008) 045023, [0802.1714]. 32
- [106] M. Attems, A. Rebhan and M. Strickland, *Instabilities of an anisotropically expanding non-Abelian plasma: 3D+3V discretized hard-loop simulations*, *Phys. Rev.* D87 (2013) 025010, [1207.5795]. 32
- [107] C. Kiessig and M. Plumacher, *Hard-Thermal-Loop Corrections in Leptogenesis I:* CP-Asymmetries, JCAP 1207 (2012) 014, [1111.1231]. 32

- [108] C. Kiessig and M. Plumacher, Hard-Thermal-Loop Corrections in Leptogenesis II: Solving the Boltzmann Equations, JCAP 1209 (2012) 012, [1111.1235]. 32
- [109] V. N. Gribov, *Quantization of Nonabelian Gauge Theories*, *Nucl. Phys.* B139 (1978) 1. 32, 33, 85
- [110] D. Zwanziger, Local and Renormalizable Action From the Gribov Horizon, Nucl.
 Phys. B323 (1989) 513–544. 32, 33, 34, 85
- [111] N. Vandersickel, A Study of the Gribov-Zwanziger action: from propagators to glueballs, Ph.D. thesis, Gent U., 2011. 1104.1315. 32
- [112] J. A. Gracey, Two loop correction to the Gribov mass gap equation in Landau gauge QCD, Phys. Lett. B632 (2006) 282–286, [hep-ph/0510151]. 33
- [113] D. Zwanziger, Equation of State of Gluon Plasma from Local Action, Phys. Rev.
 D76 (2007) 125014, [hep-ph/0610021]. 33
- [114] K. Fukushima and N. Su, *Stabilizing perturbative Yang-Mills thermodynamics with Gribov quantization*, *Phys. Rev.* **D88** (2013) 076008, [1304.8004]. 33
- [115] D. E. Kharzeev and E. M. Levin, Color Confinement and Screening in the θ Vacuum of QCD, Phys. Rev. Lett. **114** (2015) 242001, [1501.04622]. 34
- [116] R. Jackiw, I. Muzinich and C. Rebbi, Coulomb Gauge Description of Large Yang-Mills Fields, Phys. Rev. D17 (1978) 1576. 34
- [117] K. G. Wilson, Nonlagrangian models of current algebra, Phys. Rev. 179 (1969)
 1499–1512. 34

- [118] M. A. Shifman, A. I. Vainshtein and V. I. Zakharov, QCD and Resonance Physics. Theoretical Foundations, Nucl. Phys. B147 (1979) 385–447. 34, 35
- [119] M. A. Shifman, A. I. Vainshtein and V. I. Zakharov, QCD and Resonance Physics: Applications, Nucl. Phys. B147 (1979) 448–518. 34, 35
- [120] V. A. Novikov, M. A. Shifman, A. I. Vainshtein and V. I. Zakharov, *Operator expansion in Quantum Chromodynamics beyond perturbation theory*, *Nucl. Phys.* **B174** (1980) 378–396. 34
- [121] W. Hubschmid and S. Mallik, Operator expansion at short distance in QCD, Nucl.
 Phys. B207 (1982) 29–42. 35
- [122] S. Mallik, Operator Product Expansion in QCD at Short Distance. 2., Nucl. Phys.
 B234 (1984) 45–60. 35, 65
- [123] E. Bagan, M. R. Ahmady, V. Elias and T. G. Steele, *Equivalence of plane wave and coordinate space techniques in the operator product expansion*, *Z. Phys.* C61 (1994) 157–170. 35
- [124] V. A. Novikov, M. A. Shifman, A. I. Vainshtein and V. I. Zakharov, Wilson's Operator Expansion: Can It Fail?, Nucl. Phys. B249 (1985) 445–471. 35, 63
- [125] V. A. Novikov, M. A. Shifman, A. I. Vainshtein and V. I. Zakharov, *Two-Dimensional Sigma Models: Modeling Nonperturbative Effects of Quantum Chromodynamics, Phys. Rept.* 116 (1984) 103. 35, 63
- [126] S. Narison, Withdrawn: QCD as a theory of hadrons from partons to confinement, hep-ph/0205006. 35

- [127] G. Cuniberti, E. De Micheli and G. A. Viano, *Reconstructing the thermal Green functions at real times from those at imaginary times*, *Commun. Math. Phys.* 216 (2001) 59–83, [cond-mat/0109175]. 43
- [128] H. A. Weldon, Simple Rules for Discontinuities in Finite Temperature Field Theory, Phys. Rev. D28 (1983) 2007. 44
- [129] H. A. Weldon, *Reformulation of finite temperature dilepton production*, *Phys. Rev.* **D42** (1990) 2384–2387. 44, 45, 46
- [130] L. D. McLerran and T. Toimela, *Photon and Dilepton Emission from the Quark -Gluon Plasma: Some General Considerations*, *Phys. Rev.* D31 (1985) 545. 44, 46
- [131] R. C. Hwa and K. Kajantie, *Diagnosing Quark Matter by Measuring the Total* Entropy and the Photon Or Dilepton Emission Rates, *Phys. Rev.* D32 (1985) 1109.
 44
- [132] K. Kajantie, J. I. Kapusta, L. D. McLerran and A. Mekjian, *Dilepton Emission and the QCD Phase Transition in Ultrarelativistic Nuclear Collisions*, *Phys. Rev.* D34 (1986) 2746. 44
- [133] K. Kajantie, M. Kataja, L. D. McLerran and P. V. Ruuskanen, *Transverse Flow Effects in Dilepton Emission*, *Phys. Rev.* D34 (1986) 811. 44
- [134] J. Cleymans, J. Fingberg and K. Redlich, *Transverse Momentum Distribution of Dileptons in Different Scenarios for the QCD Phase Transition*, *Phys. Rev.* D35 (1987) 2153. 44, 97, 135
- [135] J. Cleymans and I. Dadic, Lepton pair production from a quark gluon plasma to first order in alpha-s, Phys. Rev. D47 (1993) 160–172. 44, 80

- [136] C. Gale and J. I. Kapusta, What is interesting about dilepton production at BEVALAC / SIS/ AGS energies?, Nucl. Phys. A495 (1989) 423C–444C. 44
- [137] C. Gale and J. I. Kapusta, Dilepton radiation from high temperature nuclear matter, Phys. Rev. C35 (1987) 2107–2116. 44
- [138] F. Karsch, M. G. Mustafa and M. H. Thoma, *Finite temperature meson correlation functions in HTL approximation*, *Phys. Lett.* B497 (2001) 249–258,
 [hep-ph/0007093]. 44
- [139] P. Aurenche, F. Gelis, R. Kobes and H. Zaraket, *Bremsstrahlung and photon production in thermal QCD*, *Phys. Rev.* D58 (1998) 085003,
 [hep-ph/9804224]. 44, 55
- [140] M. G. Mustafa, A. Schafer and M. H. Thoma, *Nonperturbative dilepton production from a quark gluon plasma*, *Phys. Rev.* C61 (2000) 024902, [hep-ph/9908461].
 44, 57
- [141] H.-T. Ding, O. Kaczmarek and F. Meyer, *Thermal dilepton rates and electrical conductivity of the QGP from the lattice*, *Phys. Rev.* D94 (2016) 034504,
 [1604.06712]. 44, 55, 80, 81
- [142] C. Gale, Y. Hidaka, S. Jeon, S. Lin, J.-F. Paquet, R. D. Pisarski et al., Production and Elliptic Flow of Dileptons and Photons in a Matrix Model of the Quark-Gluon Plasma, Phys. Rev. Lett. 114 (2015) 072301, [1409.4778]. 44, 55, 80, 81
- [143] C. A. Islam, S. Majumder and M. G. Mustafa, Vector meson spectral function and dilepton rate in the presence of strong entanglement effect between the chiral and the Polyakov loop dynamics, Phys. Rev. D92 (2015) 096002, [1508.04061]. 44

- [144] N. Sadooghi and F. Taghinavaz, Dilepton production rate in a hot and magnetized quark-gluon plasma, Annals Phys. 376 (2017) 218–253, [1601.04887]. 44, 49, 103, 104
- [145] K. Tuchin, Magnetic contribution to dilepton production in heavy-ion collisions, Phys. Rev. C88 (2013) 024910, [1305.0545]. 44, 49, 103, 104, 138
- [146] D. K. Srivastava, C. Gale and R. J. Fries, Large mass dileptons from the passage of jets through quark gluon plasma, Phys. Rev. C67 (2003) 034903,
 [nucl-th/0209063]. 44
- [147] I. Kvasnikova, C. Gale and D. K. Srivastava, Production of intermediate mass dileptons in relativistic heavy ion collisions, Phys. Rev. C65 (2002) 064903,
 [hep-ph/0112139]. 44
- [148] R. Chatterjee, D. K. Srivastava, U. W. Heinz and C. Gale, *Elliptic flow of thermal dileptons in relativistic nuclear collisions*, *Phys. Rev.* C75 (2007) 054909,
 [nucl-th/0702039]. 44
- [149] M. Laine, NLO thermal dilepton rate at non-zero momentum, JHEP 11 (2013) 120,
 [1310.0164]. 44, 55, 80
- [150] I. Ghisoiu and M. Laine, *Interpolation of hard and soft dilepton rates*, *JHEP* 10 (2014) 83, [1407.7955]. 44, 55, 80
- [151] J. Ghiglieri and G. D. Moore, *Low Mass Thermal Dilepton Production at NLO in a Weakly Coupled Quark-Gluon Plasma*, *JHEP* 12 (2014) 029, [1410.4203]. 44, 55, 80

- [152] V. P. Gusynin, V. A. Miransky and I. A. Shovkovy, Dimensional reduction and catalysis of dynamical symmetry breaking by a magnetic field, Nucl. Phys. B462 (1996) 249–290, [hep-ph/9509320]. 52, 104, 110, 111, 113, 115, 121, 126, 145, 146
- [153] J. S. Schwinger, On gauge invariance and vacuum polarization, Phys. Rev. 82
 (1951) 664–679. 52, 104, 105
- [154] C. A. Dominguez, M. Loewe, J. C. Rojas and Y. Zhang, (*Pseudo*)Scalar Charmonium in Finite Temperature QCD, Phys. Rev. D83 (2011) 034033,
 [1010.4172]. 54
- [155] PHENIX collaboration, A. Adare et al., Detailed measurement of the e^+e^- pair continuum in p + p and Au+Au collisions at $\sqrt{s_{NN}} = 200$ GeV and implications for direct photon production, Phys. Rev. C81 (2010) 034911, [0912.0244]. 54
- [156] E. V. Shuryak, Quark-Gluon Plasma and Hadronic Production of Leptons, Photons and Psions, Phys. Lett. B78 (1978) 150. 55
- [157] A. Amato, G. Aarts, C. Allton, P. Giudice, S. Hands and J.-I. Skullerud, *Electrical conductivity of the quark-gluon plasma across the deconfinement transition*, *Phys. Rev. Lett.* 111 (2013) 172001, [1307.6763]. 55
- [158] G. Aarts, C. Allton, A. Amato, P. Giudice, S. Hands and J.-I. Skullerud, *Electrical conductivity and charge diffusion in thermal QCD from the lattice*, *JHEP* 02 (2015) 186, [1412.6411]. 55

- [159] A. Schaefer and M. H. Thoma, *Quark propagation in a quark gluon plasma with gluon condensate*, *Phys. Lett.* B451 (1999) 195–200, [hep-ph/9811364]. 56, 90, 91
- [160] M. G. Mustafa, A. Schaefer and M. H. Thoma, *Gluon condensate and nonperturbative quark photon vertex*, *Phys. Lett.* B472 (2000) 402–407, [hep-ph/9911398]. 56, 90, 91
- [161] A. Peshier and M. H. Thoma, Quark dispersion relation and dilepton production in the quark gluon plasma, Phys. Rev. Lett. 84 (2000) 841–844,
 [hep-ph/9907268]. 56, 57, 90, 91
- [162] P. Chakraborty, M. G. Mustafa and M. H. Thoma, Screening Masses in Gluonic Plasma, Phys. Rev. D85 (2012) 056002, [1109.1971]. 56
- [163] P. Chakraborty and M. G. Mustafa, D=2 gluon condensate and QCD propagators at finite temperature, *Phys. Lett.* B711 (2012) 390–393, [1203.2068]. 56
- [164] P. Chakraborty, *Quasiquarks in melting gluon condensate*, *JHEP* 03 (2013) 120.
 56, 89, 90, 91
- [165] G. Boyd, J. Engels, F. Karsch, E. Laermann, C. Legeland, M. Lutgemeier et al., *Thermodynamics of SU(3) lattice gauge theory*, *Nucl. Phys.* B469 (1996) 419–444, [hep-lat/9602007]. 56
- [166] M. Kitazawa and F. Karsch, Spectral Properties of Quarks at Finite Temperature in Lattice QCD, Nucl. Phys. A830 (2009) 223C–226C, [0908.3079]. 57, 89, 90, 91, 98

- [167] O. Kaczmarek, F. Karsch, M. Kitazawa and W. Soldner, *Thermal mass and dispersion relations of quarks in the deconfined phase of quenched QCD*, *Phys. Rev.* D86 (2012) 036006, [1206.1991]. 57, 89, 90, 91, 98
- [168] T. Kim, M. Asakawa and M. Kitazawa, *Dilepton production spectrum above Tc* with a lattice quark propagator, *Phys. Rev.* D92 (2015) 114014, [1505.07195].
 57, 90, 91, 98
- [169] N. Haque, M. G. Mustafa and M. H. Thoma, *Conserved Density Fluctuation and Temporal Correlation Function in HTL Perturbation Theory*, *Phys. Rev.* D84 (2011) 054009, [1103.3394]. 58
- [170] J. P. Blaizot, E. Iancu and A. Rebhan, Quark number susceptibilities from HTL resummed thermodynamics, Phys. Lett. B523 (2001) 143–150,
 [hep-ph/0110369]. 58
- [171] J. P. Blaizot, E. Iancu and A. Rebhan, Comparing different hard thermal loop approaches to quark number susceptibilities, Eur. Phys. J. C27 (2003) 433–438,
 [hep-ph/0206280]. 58
- [172] R. Kubo, Statistical mechanical theory of irreversible processes. 1. General theory and simple applications in magnetic and conduction problems, J. Phys. Soc. Jap. 12 (1957) 570–586. 58
- [173] T. Kunihiro, Quark number susceptibility and fluctuations in the vector channel at high temperatures, Phys. Lett. B271 (1991) 395–402. 58
- [174] M. Gell-Mann, R. J. Oakes and B. Renner, *Behavior of current divergences under* SU(3) x SU(3), *Phys. Rev.* 175 (1968) 2195–2199. 60

- [175] A. I. Vainshtein, V. I. Zakharov and M. A. Shifman, Gluon condensate and lepton decays of vector mesons. (In Russian), JETP Lett. 27 (1978) 55–58. 60
- [176] S. Caron-Huot, Asymptotics of thermal spectral functions, Phys. Rev. D79 (2009)
 125009, [0903.3958]. 60, 76
- [177] E. V. Shuryak, The QCD vacuum, hadrons and the superdense matter, World Sci.
 Lect. Notes Phys. 71 (2004) 1–618. 61
- [178] A. I. Bochkarev and M. E. Shaposhnikov, Spectrum of the Hot Hadronic Matter and Finite Temperature QCD Sum Rules, Nucl. Phys. B268 (1986) 220–252. 61
- [179] R. J. Furnstahl, T. Hatsuda and S. H. Lee, *Applications of QCD Sum Rules at Finite Temperature*, *Phys. Rev.* D42 (1990) 1744–1756. 61
- [180] T. H. Hansson and I. Zahed, QCD sum rules at high temperature, . 61
- [181] A. I. Bochkarev and M. E. Shaposhnikov, *The First Order Quark Hadron Phase Transition in QCD*, *Phys. Lett.* B145 (1984) 276. 61
- [182] H. G. Dosch and S. Narison, *rho meson spectrum at finite temperature*, *Phys. Lett.*B203 (1988) 155–159. 61
- [183] A. V. Smilga, Calculation of the degree corrections in fixed point gauge. (In Russian), Sov. J. Nucl. Phys. 35 (1982) 271–277. 63
- [184] L. J. Reinders, H. Rubinstein and S. Yazaki, *Hadron Properties from QCD Sum Rules*, *Phys. Rept.* 127 (1985) 1. 63
- [185] S. Mallik, Operator product expansion at finite temperature, Phys. Lett. B416
 (1998) 373–378, [hep-ph/9710556]. 65, 67

- [186] D. Antonov, Heavy-quark condensate at zero and finite temperatures for various forms of the short-distance potential, Nucl. Phys. Proc. Suppl. 152 (2006) 144–147, [hep-ph/0411066]. 65
- [187] G. Basar, D. E. Kharzeev and E. V. Shuryak, *Magneto-sonoluminescence and its signatures in photon and dilepton production in relativistic heavy ion collisions*, *Phys. Rev.* C90 (2014) 014905, [1402.2286]. 65
- [188] P. Pascual and E. de Rafael, *Gluonic Corrections to Quark Vacuum Condensate* Contributions to Two Point Functions in QCD, Z. Phys. C12 (1982) 127. 68
- [189] S. C. Generalis and D. J. Broadhurst, *The Heavy Quark Expansion and QCD Sum Rules for Light Quarks*, *Phys. Lett.* B139 (1984) 85–89. 72
- [190] D. J. Broadhurst and S. C. Generalis, Can mass singularities be minimally subtracted?, Phys. Lett. B142 (1984) 75–79. 72, 73
- [191] S. N. Nikolaev and A. V. Radyushkin, Vacuum Corrections to QCD Charmonium Sum Rules: Basic Formalism and O (G³) Results, Nucl. Phys. B213 (1983)
 285–304. 72
- [192] S. N. Nikolaev and A. V. Radyushkin, QCD charmonium sum rules up to O (G⁴) order. (In Russian), Phys. Lett. B124 (1983) 243–246. 72
- [193] S. N. Nikolaev and A. V. Radyushkin, *Method for Computing Higher Gluonic Power Corrections to QCD Charmonium Sum Rules*, *Phys. Lett.* B110 (1982) 476.
 72
- [194] A. G. Grozin, Methods of calculation of higher power corrections in QCD, Int. J.
 Mod. Phys. A10 (1995) 3497–3529, [hep-ph/9412238]. 72, 73

- [195] D. J. Broadhurst and S. C. Generalis, *Dimension eight contributions to light quark* QCD sum rules, *Phys. Lett.* B165 (1985) 175–180. 73
- [196] S. Zschocke, T. Hilger and B. Kampfer, *In-medium operator product expansion for heavy-light-quark pseudoscalar mesons*, *Eur. Phys. J.* A47 (2011) 151,
 [1112.2477]. 74
- [197] S. Nadkarni, Nonabelian Debye Screening. 2. The Singlet Potential, Phys. Rev. D34
 (1986) 3904. 85
- [198] P. B. Arnold and L. G. Yaffe, *The NonAbelian Debye screening length beyond leading order*, *Phys. Rev.* D52 (1995) 7208–7219, [hep-ph/9508280]. 85
- [199] A. Maas, Describing gauge bosons at zero and finite temperature, Phys. Rept. 524
 (2013) 203–300, [1106.3942]. 85
- [200] N. W. Ashcroft and N. D. Mermin, Solid State Physics. 1976. 96
- [201] D. E. Kharzeev, L. D. McLerran and H. J. Warringa, *The Effects of topological charge change in heavy ion collisions: 'Event by event P and CP violation'*, *Nucl. Phys.* A803 (2008) 227–253, [0711.0950]. 103, 138
- [202] K. Fukushima, D. E. Kharzeev and H. J. Warringa, *The Chiral Magnetic Effect*, *Phys. Rev.* D78 (2008) 074033, [0808.3382]. 103
- [203] D. E. Kharzeev, *Topologically induced local P and CP violation in QCD x QED*, *Annals Phys.* 325 (2010) 205–218, [0911.3715]. 103
- [204] J. Alexandre, K. Farakos and G. Koutsoumbas, Magnetic catalysis in QED(3) at finite temperature: Beyond the constant mass approximation, Phys. Rev. D63 (2001) 065015, [hep-th/0010211]. 103

- [205] V. P. Gusynin and I. A. Shovkovy, *Chiral symmetry breaking in QED in a magnetic field at finite temperature*, *Phys. Rev.* D56 (1997) 5251–5253,
 [hep-ph/9704394]. 103
- [206] D. S. Lee, C. N. Leung and Y. J. Ng, Chiral symmetry breaking in a uniform external magnetic field, Phys. Rev. D55 (1997) 6504–6513, [hep-th/9701172].
 103
- [207] G. S. Bali, F. Bruckmann, G. Endrodi, Z. Fodor, S. D. Katz, S. Krieg et al., *The QCD phase diagram for external magnetic fields*, *JHEP* 02 (2012) 044,
 [1111.4956]. 103
- [208] V. G. Bornyakov, P. V. Buividovich, N. Cundy, O. A. Kochetkov and A. Schfer, Deconfinement transition in two-flavor lattice QCD with dynamical overlap fermions in an external magnetic field, Phys. Rev. D90 (2014) 034501,
 [1312.5628]. 103
- [209] N. Mueller and J. M. Pawlowski, *Magnetic catalysis and inverse magnetic catalysis in QCD*, *Phys. Rev.* D91 (2015) 116010, [1502.08011]. 103
- [210] A. Ayala, M. Loewe, A. J. Mizher and R. Zamora, *Inverse magnetic catalysis for the chiral transition induced by thermo-magnetic effects on the coupling constant*, *Phys. Rev.* D90 (2014) 036001, [1406.3885]. 103
- [211] A. Ayala, M. Loewe and R. Zamora, *Inverse magnetic catalysis in the linear sigma model with quarks*, *Phys. Rev.* D91 (2015) 016002, [1406.7408]. 103, 104
- [212] A. Ayala, M. Loewe and R. Zamora, *Inverse magnetic catalysis in the linear sigma model*, J. Phys. Conf. Ser. 720 (2016) 012026. 103

- [213] A. Ayala, C. A. Dominguez, L. A. Hernandez, M. Loewe and R. Zamora, *Inverse magnetic catalysis from the properties of the QCD coupling in a magnetic field*, *Phys. Lett.* B759 (2016) 99–103, [1510.09134]. 103
- [214] R. L. S. Farias, K. P. Gomes, G. I. Krein and M. B. Pinto, *Importance of asymptotic freedom for the pseudocritical temperature in magnetized quark matter*, *Phys. Rev.* C90 (2014) 025203, [1404.3931]. 103
- [215] S. Fayazbakhsh and N. Sadooghi, *Phase diagram of hot magnetized two-flavor color superconducting quark matter*, *Phys. Rev.* D83 (2011) 025026,
 [1009.6125]. 103
- [216] S. Fayazbakhsh and N. Sadooghi, Color neutral 2SC phase of cold and dense quark matter in the presence of constant magnetic fields, Phys. Rev. D82 (2010) 045010,
 [1005.5022]. 103
- [217] J. O. Andersen, W. R. Naylor and A. Tranberg, *Chiral and deconfinement transitions in a magnetic background using the functional renormalization group with the Polyakov loop*, *JHEP* 04 (2014) 187, [1311.2093]. 103
- [218] M. Strickland, V. Dexheimer and D. P. Menezes, Bulk Properties of a Fermi Gas in a Magnetic Field, Phys. Rev. D86 (2012) 125032, [1209.3276]. 103
- [219] J. O. Andersen, W. R. Naylor and A. Tranberg, *Phase diagram of QCD in a magnetic field: A review*, *Rev. Mod. Phys.* 88 (2016) 025001, [1411.7176]. 103
- [220] S. Fayazbakhsh, S. Sadeghian and N. Sadooghi, *Properties of neutral mesons in a hot and magnetized quark matter*, *Phys. Rev.* D86 (2012) 085042, [1206.6051].
 103

- [221] S. Fayazbakhsh and N. Sadooghi, Weak decay constant of neutral pions in a hot and magnetized quark matter, Phys. Rev. D88 (2013) 065030, [1306.2098]. 103
- [222] G. Basar, D. Kharzeev, D. Kharzeev and V. Skokov, *Conformal anomaly as a source of soft photons in heavy ion collisions*, *Phys. Rev. Lett.* **109** (2012) 202303,
 [1206.1334]. 103
- [223] A. Ayala, J. D. Castano-Yepes, C. A. Dominguez and L. A. Hernandez, Thermal photon production from gluon fusion induced by magnetic fields in relativistic heavy-ion collisions, 1604.02713. 103
- [224] N. Sadooghi and F. Taghinavaz, Magnetized plasminos in cold and hot QED plasmas, Phys. Rev. D92 (2015) 025006, [1504.04268]. 103
- [225] K. Tuchin, *Electromagnetic radiation by quark-gluon plasma in a magnetic field*, *Phys. Rev.* C87 (2013) 024912, [1206.0485]. 103, 104, 126, 138
- [226] K. Tuchin, Particle production in strong electromagnetic fields in relativistic heavy-ion collisions, Adv. High Energy Phys. 2013 (2013) 490495, [1301.0099].
 103, 104, 138
- [227] K. A. Mamo, Enhanced thermal photon and dilepton production in strongly coupled N = 4 SYM plasma in strong magnetic field, JHEP 08 (2013) 083, [1210.7428]. 103
- [228] PHENIX collaboration, A. Adare et al., Observation of direct-photon collective flow in $\sqrt{s_{NN}} = 200 \text{ GeVAu+Au}$ collisions, Phys. Rev. Lett. 109 (2012) 122302, [1105.4126]. 103

- [229] H. Perez Rojas and A. E. Shabad, *Pplarization of relativistic electron and positron gas in a strong magnetic field. Propagation of electromagnetic waves*, *Annals Phys.* 121 (1979) 432–455. 103, 104
- [230] K. Hattori and K. Itakura, Vacuum birefringence in strong magnetic fields: (I) Photon polarization tensor with all the Landau levels, Annals Phys. 330 (2013)
 23–54, [1209.2663]. 103, 104
- [231] K. Hattori and K. Itakura, Vacuum birefringence in strong magnetic fields: (II) Complex refractive index from the lowest Landau level, Annals Phys. 334 (2013) 58–82, [1212.1897]. 103, 104
- [232] J. Chao, L. Yu and M. Huang, Zeta function regularization of the photon polarization tensor for a magnetized vacuum, Phys. Rev. D90 (2014) 045033, [1403.0442]. 103
- [233] W.-y. Tsai, Vacuum Polarization in Homogeneous Magnetic Fields, Phys. Rev. D10 (1974) 2699. 103, 104
- [234] W.-y. Tsai and T. Erber, *Photon Pair Creation in Intense Magnetic Fields*, *Phys. Rev.* D10 (1974) 492. 103, 104
- [235] J. D. Jackson, Classical Electrodynamics, 2nd Ed. 1975. 104
- [236] R. H. Dalitz and D. R. Yennie, *Pion production in electron-proton collisions*, *Phys. Rev.* 105 (1957) 1598–1615. 104
- [237] V. I. Ritus, Radiative corrections in quantum electrodynamics with intense field and their analytical properties, Annals Phys. 69 (1972) 555–582. 104

- [238] G. Calucci and R. Ragazzon, *Nonlogarithmic terms in the strong field dependence* of the photon propagator, J. Phys. A27 (1994) 2161–2166. 110, 113
- [239] E. J. Ferrer and V. de la Incera, Ward-Takahashi identity with external field in ladder QED, Phys. Rev. D58 (1998) 065008, [hep-th/9803226]. 112, 121
- [240] P. M. E. and S. D. V., An Introduction to Quantum Field Theory. 1995. 114, 116
- [241] R. D. Pisarski, Computing Finite Temperature Loops with Ease, Nucl. Phys. B309 (1988) 476–492. 117, 127
- [242] A. Das, R. R. Francisco and J. Frenkel, *Causal amplitudes in the Schwinger model at finite temperature*, *Phys. Rev.* **D86** (2012) 047702, [1206.5677]. 120
- [243] J. I. Kapusta, Finite Temperature Field Theory, vol. 360 of Cambridge Monographs on Mathematical Physics. Cambridge University Press, Cambridge, 1989. 125, 127
- [244] M. L. Bellac, Thermal Field Theory. Cambridge University Press, 2011. 125, 127
- [245] A. J. Niemi and G. W. Semenoff, *Finite Temperature Quantum Field Theory in Minkowski Space*, Annals Phys. 152 (1984) 105. 127
- [246] R. L. Kobes and G. W. Semenoff, Discontinuities of Green Functions in Field Theory at Finite Temperature and Density, Nucl. Phys. B260 (1985) 714–746. 127
- [247] M. S. N. and S. S., Hadrons at Finite Temperature. 2016. 127, 128, 131
- [248] CERES collaboration, G. Agakishiev et al., CERES results on low mass electron pair production in Pb Au collisions, Nucl. Phys. A638 (1998) 159–170. 135

- [249] HELIOS collaboration, M. Masera, Dimuon production below mass 3.1-GeV/c**2 in p W and S W interactions at 200-A/GeV/c, Nucl. Phys. A590 (1995) 93C–102C.
 135
- [250] NA50, NA38 collaboration, M. Abreu et al., NA38/NA50 results on the low mass dimuon spectra, Nucl. Phys. A638 (1998) 487–490. 135
- [251] M. H. Thoma and C. T. Traxler, Production of energetic dileptons with small invariant masses from the quark - gluon plasma, Phys. Rev. D56 (1997) 198–202, [hep-ph/9701354]. 135
- [252] J. Alexandre, Vacuum polarization in thermal QED with an external magnetic field, Phys. Rev. D63 (2001) 073010, [hep-th/0009204]. 145, 146