Nonlinear effects in the laser-assisted scattering of a positron by a muon

Wen-Yuan Du,* Bing-Hong Wang,[†] and Shu-Min Li

Department of Modern Physics, University of Science and Technology of China, Hefei, 230026, P.R. China

The scattering of a positron by a muon in the presence of a linearly polarized laser field is investigated in the first Born approximation. The theoretical results reveals: 1) at large scattering angle, an amount of multiphoton processes take place in the course of scattering. The photon emission processes predominant the photon absorption ones. 2) Some nonlinear phenomena about oscillations, dark angular windows, and asymmetry can be observed in angular distributions. We analyze the reason giving rise to dark windows and geometric asymmetry initially noted in the potential scattering. 3) we also analyze the total differential cross section, the result shows that the larger the incident energy is, the smaller total differential cross section is. The reason of these new results are analysed.

PACS numbers: 34.50.Rk, 34.80.Qb, 12.20.-m

INTRODUCTION

Nonlinear effects in the processes of interaction of an electron with a nucleus, or with other charged particles in the some optical field have become the focus of the study. The earlier study gives the two parameters which governed these nonlinear effects [1]. The first one is the classical relativistic-invariant parameter of intensity of the wave η_e , which denotes $\eta_e = \frac{eF_0}{m_e c\omega}$, here e and m_e are the charge and the mass of an electron; c is the light velocity; F_0 and ω are the strength and the frequency of the electric field in the wave. The second one is the quantum Bunkin-Fedorov parameter $\gamma_{0e} = \eta_e \frac{m_e v_e c}{\hbar \omega}$, which determines the multiplicity of a multiploton process [2– Note that a quantum Bunkin-Fedorov parameter 4]. is the principal parameter of the multiphoton processes in the nonresonant scattering (see [5, 6]), In the case of $\gamma_{0e} \ll 1$, single photon exchange channel provides the main contribution to the scattering cross-section in the external field presence. When $\gamma_{0e} \gtrsim 1$, a process of nonresonant scattering becomes a nonlinear (multiphoton) one with respect to the external field. In the work [6], the authors found the cross-section of nonresonant scattering of relativistic electron by relativistic muon in the moderately strong quasimonochromatic laser field differs substantially from the corresponding cross-section of the process in the field of plane monochromatic wave. Therefore, the multiphoton processes in the relativistic regime attracted more attention. The multiphoton processes of potential scattering in the relativistic regime has been investigated in [7]. Nonlinear Compton scattering induced by a linearly polarized laser field with high-velocity electrons has been studied by [8]. Moreover, many authors have been enthusiastically investigating some other interesting multiphoton processes, such as laser-assisted bremsstrahlung [9, 10], and pair production [11].

In this paper we investigate the relativistic scattering of a positron by a muon in the presence of a linearly polarized laser field of a medium intensity in frame of the Born approximation. After numerical calculation and mathematical analysis, the nonlinear effects in the scattering process are revealed, such as multiphoton processes, cut off characteristic phenomena, as well as dark angular windows and asymmetry effects [12, 13]. We also analyse the difference regarding to the multiphoton processes between the positron-muon scattering and the electronmuon scattering. In contrast to the electron-muon scattering, we find that the photon emission processes predominant the photon absorption ones for positron-muon scattering. For the total differential cross section, the result shows that the larger the incident energy is, the smaller total differential cross section is.

The paper is arranged as follows: in Sec. II, we derive the expression of the differential cross section of a positron by a muon in a linearly polarized laser field. In Sec. III, numerical results are presented and the dependence of the differential cross section on scattering angles, azimuthal angles and various types of parameters are discussed. Section IV is devoted to a brief summary and conclusions. Natural units $\hbar = c = 1$ and Minkowski metric tensor $g^{\mu\nu} = diag(1, -1, -1, -1)$ are used throughout this paper.

THEORY OF THE SCATTERING $e^+ + \mu^- \rightarrow e^+ + \mu^-$

We begin with the process of laser-assisted scattering of a positron by a muon in the lowest order of perturbation theory, it can be described by the lowest Feynman diagrams. The Scattering amplitude can be written as

$$S_{fi} = ie^2 \int d^4x \int d^4y \bar{\psi}^i_{e^+}(x) \gamma_\mu \psi^f_{e^+}(y) \\ \times D^{\mu\nu}(x-y) \bar{\psi}^f_{\mu^-}(x) \gamma_\nu \psi^i_{\mu^-}(y), \tag{1}$$

here, $D_F(x-y) = \int \frac{d^4k'}{(2\pi)^4} \frac{-4\pi}{k'^2+i\varepsilon} e^{-ik'(x-y)}$ is the Feynman propagator for photons [14]. The wave function of the muons can be described by Dirac function when nor-

malized in volume V,

$$\psi_{\mu^{-}}^{i}(x) = \frac{1}{\sqrt{2E_{i}V}} u(P_{i}, S_{i})e^{-iP_{i}x}.$$
(2)

$$\psi_{\mu^{-}}^{f}(y) = \frac{1}{\sqrt{2E_{f}V}} u(P_{f}, S_{f}) e^{-iP_{f}y}.$$
(3)

The laser assisted electron wave function could be described by Dirac-Volkov state [15]

$$\psi_{e^+}^i(x) = \frac{1}{\sqrt{2Q_i V}} (1 - \frac{e \not k \not A}{2kp_i}) \nu(p_i, s_i) \mathrm{e}^{iS_{p_i}[\phi(x)]}, \quad (4)$$

$$\psi_{e^+}^f(y) = \frac{1}{\sqrt{2Q_f V}} (1 - \frac{e \not k \not A}{2kp_f}) \nu(p_f, s_f) \mathrm{e}^{iS_{p_f}[\phi(y)]}, \quad (5)$$

with

$$S_{p_{i,f}}[\phi(x)] = p_{i,f}x + \int_0^{\phi} \left(e \frac{p_{i,f}A(\phi')}{kp_{i,f}} - e^2 \frac{A^2(\phi')}{2kp_{i,f}} \right) d\phi',$$
(6)

where, the under symbol *i* and *f* mark the incoming and outgoing positron (muons) wave function. The $\nu_{p_{i,f},s_{i,f}}$ are the spinors of positrons satisfying $\sum_{s} \nu(p,s)\bar{\nu}(p,s) = \sum_{s} \nu(p,s)\bar{\nu}(p,s) = \sum_{s} \nu(p,s)\bar{\nu}(p,s)$

 $p - m_{e^+}$.

For mathematical simplicity, the laser field is taken to be a monochromatic plane wave of linearly polarization with the classical four-potential.

$$\boldsymbol{A}(x) = \boldsymbol{a}\epsilon^{\mu}\cos\phi,\tag{7}$$

where $\boldsymbol{a} = \boldsymbol{\mathcal{E}}_0/\omega$, $\boldsymbol{\mathcal{E}}_0$ is the strength of a laser field. $\phi = kx$, where $k = (\omega, \boldsymbol{k})$, ω and \boldsymbol{k} are the frequency and the wave number, respectively. ϵ is the polarization four-vector satisfying $\epsilon k = 0$ and $\epsilon^2 = -1$.

The laser assisted kinetic momentum of the positron is called effective momentum q^{μ} , with the form

$$q^{\mu} = p^{\mu} - \frac{e^2 \overline{A}^2}{2(kp)} k^{\mu}.$$
 (8)

Its square is $q^2 = m_*^2 = m_{e^+}^2 + e^2 a^2/2$, where m_* acts as an "effective mass" of the positron in the laser field.

The space-time integrations in Eq.(1) can be performed by the standard method of Fourier series expansion, using the generating function of the generalized Bessel functions. Completing the coordinate integral in Eq. (1) by the ansatz of Bessel expansion

$$\begin{cases} 1\\ \cos\phi\\ \cos 2\phi \end{cases} \times e^{i\xi\sin\phi - i\eta\sin 2\phi}$$

$$=\sum_{n} e^{in\phi} \times \left\{ \begin{array}{c} B_{n}(\xi,\eta) \\ \frac{1}{2} [B_{n+1}(\xi,\eta) + B_{n-1}(\xi,\eta)] \\ \frac{1}{2} [B_{n+2}(\xi,\eta) + B_{n-2}(\xi,\eta)] \end{array} \right\}$$

where $B_n(\xi, \eta)$ stands for the generalized Bessel function,

$$B_n(\xi,\eta) = \sum_{\lambda=-\infty}^{\infty} J_{n-2\lambda}(\xi) J_{\lambda}(\eta), \qquad (9)$$

We obtain

$$S_{fi} = -i \frac{(2\pi)^4 4\pi e^2}{4V^2 \sqrt{Q_i Q_f E_i E_f}} \sum_{l=-\infty}^{\infty} \frac{M_l}{(P_i - P_f)^2 + i\epsilon} \times \delta^4 (q_f - q_i + P_f - P_i + lk), \quad (10)$$

In which,

$$M_l = \bar{\nu}(p_i, s_i)\Gamma^{\mu}\nu(p_f, s_f)\bar{u}(P_f, S_f)\gamma_{\mu}u(P_i, S_i), \quad (11)$$

with

$$\Gamma^{\mu} = \Delta_0 \gamma^{\mu} + \Delta_1 \not\!\!\! k \not\!\! \epsilon \gamma^{\mu} + \Delta_2 \gamma^{\mu} \not\!\!\! k \not\!\! \epsilon + \Delta_3 \not\!\!\! k \not\!\! \epsilon \gamma^{\mu} \not\!\! k \not\!\! \epsilon, \quad (12)$$

where

$$\Delta_0 = B_l(\xi, \eta), \tag{13}$$

$$\Delta_1 = \frac{ea[B_{l-1}(\xi,\eta) + B_{l+1}(\xi,\eta)]}{4kp_i},$$
(14)

$$\Delta_2 = - \frac{ea[B_{l-1}(\xi,\eta) + B_{l+1}(\xi,\eta)]}{4kp_f},$$
(15)

$$\Delta_3 = - \frac{e^2 a^2 [2B_l(\xi,\eta) + B_{l-2}(\xi,\eta) + B_{l+2}(\xi,\eta)]}{16k p_i k p_f} (16)$$

with

X

$$\xi = ea\left(\frac{\epsilon p_f}{kp_f} - \frac{\epsilon p_i}{kp_i}\right),\tag{17}$$

$$\eta = e^2 a^2 \left(\frac{1}{8kp_f} - \frac{1}{8kp_i} \right).$$
 (18)

Here, we do not consider the polarization effects of the positron and muon. For calculating the total scattering cross section , we sum over the final spin states and averaged over the initial spin states. On account of that the muon have a spin 1/2 such as the electron. The total cross section could be obtained as

$$\bar{\sigma} = V \int \frac{d^3 \mathbf{p}_f}{(2\pi)^3} V \int \frac{d^3 \mathbf{P}_f}{(2\pi)^3} \frac{1}{4} \sum_{s_i s_f S_i S_f} \frac{|S_{fi}|^2}{V T J_{\nu} V^{-1}}$$
$$= \sum_l \frac{e^2}{4\sqrt{(P_i q_i)^2 - m_{\mu}^2 m_{e^+}^2}} \int \frac{d^3 \mathbf{q}_f}{2Q_f} \int \frac{d^3 \mathbf{P}_f}{2E_f}$$
$$\delta^4(q_f - q_i + P_f - P_i + lk) \frac{1}{4} \sum_{s_i, s_f, S_i, S_f} \frac{|M_l|^2}{(P_i - P_f)^4} (19)$$

Here J_{ν} is the incoming current in the laboratory system given by $\sqrt{(P_i q_i)^2 - m_{\mu}^2 m_{e^+}^2}/(E_1 Q_1 V)$. The total differential cross section can be decomposed into a series of discrete partial differential cross sections for different numbers of photon transfer,

$$\frac{d\bar{\sigma}_{tot}}{d\Omega} = \sum_{l=-\infty}^{\infty} \frac{d\bar{\sigma}_l}{d\Omega}.$$
(20)

We want to calculate the total differential cross section for positron scattering into a given solid-angle element $d\Omega$ centered around the scattering angle θ . Therefore the differential quantity has to be integrated over all momentum variables expect for the direction of dp_f . We use the Jacobin determinant J to get the involve transformation of integration variable between the free positron 4-momentum p^{μ} and the positron 4-momentum shifted by the presence of the external field q^{μ} ,

$$d^{4}p = Jd^{4}q; J = \begin{vmatrix} \frac{\partial p^{0}}{\partial q^{0}} \frac{\partial p^{0}}{\partial q^{1}} \frac{\partial p^{0}}{\partial q^{2}} \frac{\partial p^{0}}{\partial q^{2}} \\ \frac{\partial p^{1}}{\partial q^{0}} \frac{\partial p^{1}}{\partial q^{1}} \frac{\partial p^{1}}{\partial q^{2}} \frac{\partial p^{0}}{\partial q^{3}} \\ \frac{\partial p^{2}}{\partial q^{0}} \frac{\partial p^{2}}{\partial q^{1}} \frac{\partial p^{2}}{\partial q^{2}} \frac{\partial p^{2}}{\partial q^{3}} \\ \frac{\partial p^{2}}{\partial q^{0}} \frac{\partial p^{3}}{\partial q^{1}} \frac{\partial p^{2}}{\partial q^{2}} \frac{\partial p^{3}}{\partial q^{3}} \\ \frac{\partial p^{3}}{\partial q^{0}} \frac{\partial p^{3}}{\partial q^{1}} \frac{\partial p^{3}}{\partial q^{2}} \frac{\partial p^{3}}{\partial q^{3}} \end{vmatrix} .$$
(21)

In finding the Jacobian of this transformation we must make use of a coordinate system in which the external field photons propagate along the y-axes, $k^{\mu} = (\omega, 0, \omega, 0)$, with the result that the free positron momentum can be written

$$p^{\mu} = q^{\mu} + \frac{e^2 a^2}{2\omega(q^0 - q^2)} k^{\mu}.$$
 (22)

The Jacobian J then reduces to

$$J = \begin{vmatrix} \frac{\partial p^{0}}{\partial q^{0}} & 0 & \frac{\partial p^{0}}{\partial q^{2}} & 0\\ 0 & 1 & 0 & 0\\ \frac{\partial p^{2}}{\partial q^{0}} & 0 & \frac{\partial p^{2}}{\partial q^{2}} & 0\\ 0 & 0 & 0 & 1 \end{vmatrix} = \frac{\partial p^{0}}{\partial q^{0}} \frac{\partial p^{2}}{\partial q^{2}} - \frac{\partial p^{0}}{\partial q^{2}} \frac{\partial p^{2}}{\partial q^{0}} = 1.$$
(23)

Therefore, the volume element can be written as $d^3 \mathbf{q}_f = |\mathbf{q}_f|^2 d|\mathbf{q}_f| d\Omega$, and $|\mathbf{q}_f| d|\mathbf{q}_f| = Q_2 dQ_2$, and with the help of $\frac{d^3 P}{2E} = \int_{l=-\infty}^{\infty} d^4 P \delta(P^2 - M_0^2) \Theta(P_0)$ and $\int dx f(x) \delta[g(x)] = [f(x)/|g'(x)|]|_{g(x)=0}$. Thus by integrating over $d|\mathbf{q}_f|$ and $d^4 P_f$, the partial differential cross section can be written as

$$\frac{d\sigma_l}{d\Omega} = \frac{e^4}{8m_{\mu}} \frac{|\mathbf{q}_f|^2}{|\mathbf{q}_i|} \frac{1}{(P_i - P_f)^4 Q_f |g'(|\mathbf{q}_f|)|} \sum_{\substack{s_i s_f S_i S_f \\ s_i s_f S_i S_f}} |M_l|^2$$
$$|_{P_f = P_i + q_i - q_f - lk; |\mathbf{q}_f| = \sqrt{\frac{A^2 C^2}{(A^2 - B^2)^2} - \frac{C^2 - B^2 m_s^2}{A^2 - B^2}} - \frac{AC}{A^2 - B^2}}, \quad (24)$$

with

$$g'(|\boldsymbol{q}_f|) = -2m_{\mu}|\boldsymbol{q}_f|/Q_f - 2Q_i|\boldsymbol{q}_f|/Q_f$$
$$+2|\boldsymbol{q}_f|/Q_fl\omega + 2|\boldsymbol{q}_i|\cos\theta - 2l\omega\sin\theta\sin\varphi, \qquad (25)$$

and $A = |\mathbf{q}_i| \cos \theta - l\omega \sin \theta \sin \varphi, B = m_\mu + Q_1 - l\omega, C = m_*^2 + m_\mu Q_i - m_\mu l\omega - Q_i l\omega + l\mathbf{q}_i \cdot \mathbf{k}$, and θ is the scattering angle of the incoming positron, and φ is the polarization angle of the outgoing positron, and

$$\sum_{\substack{s_{i,f}, S_{i,f} \\ Tr[(\not p_f + m_\mu)\gamma_\mu(\not P_i + m_\mu)\gamma_\nu],}} |M_l|^2 = \frac{1}{16m_\mu^2 m_{e^+}^2} Tr[(\not p_f - m_{e^+})\Gamma^\mu(\not p_i - m_{e^+})\Gamma^\nu],$$
(26)

The trace work can be performed with the help of FEYN-CALC.

NUMERICAL RESULTS AND DISCUSSION

In this section, we present and discuss the numerical result for cross section of the scattering of a muon and a positron in the linearly polarized laser field. We set the incident electron momentum p_i along the z axis and the incident positron momentum $-p_i$. For simplifying the calculation process, we use a fixed target in the laboratory frame. We evaluate the cross section in the rest frame of the incoming muon with the initial energy $E_i = m_{\mu}$. Considering the relativistic effect, we set the incident positron kinetic energy as $10^6 eV$.

The energy conservation relation derived from the δ function is $Q_2(m_\mu + Q_i) - (q_f \cdot q_i + lq_f \cdot k) = m_*^2 + m_\mu Q_i$. In the limit case of $Q_i \ll m_\mu$, The energy conservation relation here becomes $Q_f = Q_i + lk$. lk is the photon energy transmission from laser fields (l > 0 for emission, and l < 0 for absorption). That is the multiphoton effect for elastic scattering: redistribution of the total energy and momentum between two participating particles and external field.

Figure 1 shows the partial differential cross sections $d\overline{\sigma}_l/d\Omega$ versus the net photon number l transferred between the colliding system and the laser field. We display the partial differential cross sections at a large scattering angle ($\theta = 90^{\circ}$) both of the positron in Fig. 1(a) and the electron in Fig. 1(b). The strength and frequency of the laser field are $\varepsilon_0 = 5.18 \times 10^7 V/cm$ and $\omega = 1.17 eV$. The direction of the field wave vector k is along the yaxis, and the laser polarization is chosen to be parallel to the positron (electron) incident momentum along the zaxis. We find a large number of photons are exchanged between the laser field and the colliding system, in which multiphoton processes take place. This nonlinear phenomenon perhaps arise from the resonant state of the positron(electron) and the muon formed in the collision process. The result shown in Fig. 1(a) that the photon emission processes predominant the photon absorption ones. In this collision process, initial positron and muon formed a hydrogen-like intermediate transient state due to the Coulomb interaction. This transient state is not stable, positron and muon dissociated from this state, therefore emission lots of photons than absorbing.

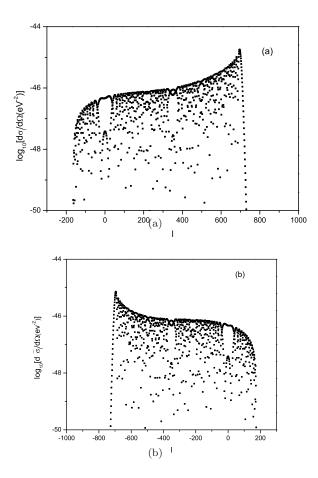


FIG. 1: The multiphoton cross section for the laser-assisted scattering of a positron (electron) by a muon at an impact energy of $T_i = 0.511 MeV$ as a function of the number of the involved photons l. (a) for the positron, (b) for the electron. The scattering angle: $\theta = 90^{\circ}$, and azimuthal angle: $\varphi = 0^{\circ}$. The laser field is linearly polarized along the incident direction of the positron. The field strength is $\varepsilon_0 = 5.18 \times 10^7 V/cm$, and the photon energy $\hbar\omega = 1.17 eV$.

Fig. 1(b) shows the opposite result, in which the photon absorption processes predominant the photon emission ones. For the electron, which has the different sign of the charge, due to the Coulomb repulsion, the number of the absorbing photons is larger than the number of the emission photons. The magnitudes for $d\overline{\sigma_l}/d\Omega$ varies in the range of few orders for different l. These oscillations take on owing to the periodical variation behavior of the generalized Bessel function $\mathbf{B}(\xi,\eta)$ [16]. Furthermore, the contribution of various l-photon processes are cut off at two edges which are asymmetric with respect to l = 0. The symmetry axis of the generalized bessel function is at $l = -2\eta$. The cutoff for positive l is a consequence of the energy conservation imposed on Eq.(18). On the other hand, the origin of the cutoff for negative values of l can be inferred by the properties of the generalized Bessel function $\mathbf{B}(\xi,\eta)$ when its arguments ξ and η satisfy the approximate relation $l = \pm |\xi| \pm 2|\eta|$. This has

already been pointed out in [16].

Nonlinear phenomena can also be observed in angular distributions: oscillations, dark angular windows, and asymmetry. These can also be better explained from the behavior of the generalized Bessel function. The reason for dark windows is similar to the cutoff phenomenon that the value of the generalized Bessel function diminishes rapidly to almost zero when its order exceeds its arguments, which causes the partial differential cross section to become so small that such events cannot be collected efficiently in some particular angular regions [12, 17].

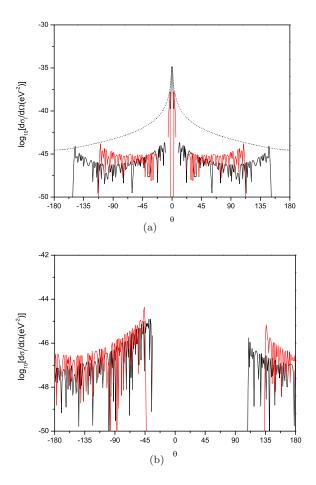


FIG. 2: Scattering angular distributions. The field strength has been chosen as $\varepsilon_0 = 5.18 \times 10^7 V/cm$ with $\omega = 1.17ev$. The incident positron kinetic energy $T_i = 1 MeV$. The black lines represent the case for photon transfer number l = 200, while the red ones are for l = 500. The dot line stands for the laser-free case. The angle to z axis of incident positron and the azimuthal angle are selected as $(a)\alpha = 0^{\circ}, \varphi = 0^{\circ}$; $(b)\alpha = 45^{\circ}, \varphi = 0^{\circ}$.

Figure 2 shows the scattering angular distributions of the partial differential cross section. In order to investigate the asymmetry phenomenon, we simulate the process choosing the polarization vector ε_0 along the x axis ($\alpha = 0^o$), the incident positron momentum parallel the wave vector k along the z axis, the polarization vector ε_0 perpendicular to k lies in the xy plane. The symmetry relevant to the z axis will hold if the partial differential cross section of spatial angular (θ, φ) is equivalent to that of $(-\theta, \varphi)$, because $(\theta, \varphi + 180^{\circ})$ and $(-\theta, \varphi)$ share the same rectangular coordinates. Fig. 2(a) shows the symmetric scattering angle distributions from -180° to 180° . The greater the number of photons transferred, the more visible the dark windows appear. Dark windows are visible in small angles and in big ones. These are easily comprehensible as the generalized Bessel function drops down sharply owing to $|l| > |\xi|$. When $\alpha = 0^{\circ}$, ξ can be represented as an even function of the scattering angle as $|(ea|q_f|\sin\theta)/(\omega Q_f - \omega |q_f|\cos\theta)|$ from Eq. (16), which is the reason for symmetric scattering angle distribution. When $\alpha \neq 0^{\circ}$ the argument ξ cannot be neglected, which causes the asymmetry effect in Fig. 2(b).

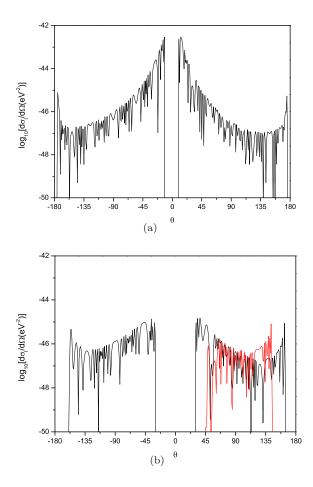


FIG. 3: Asymmetric scattering angular distributions. The parameters have been chosen as $\varepsilon_0 = 5.18 \times 10^7 V/cm, \omega = 1.17 ev, T_i = 1 MeV, \alpha = 0^\circ, \varphi = 30^\circ$. (a) The black lines represent the case for photon transfer number l = 50. (b) The black lines represent the case for photon transfer l = 200, while the red ones are for l = 500.

Figure 3 shows the asymmetric scattering angular distributions versus the different photon transfer numbers. Symmetry will not hold even at $\alpha = 0^{\circ}$ if we choose the azimuthal angle $\varphi = 30^{\circ}$. Symmetry violation extends to a lager scale as more laser photons participate in the collision process. We can see in Fig. 3(b) that the partial differential cross section only survives on the positive side when the emission photon number is selected as 500. The reason is that ξ will not stay as an even function for its denominator changes to $\omega(Q_f - |q_f| \sin \theta \cos \varphi - |q_f| \sin \theta \sin \varphi - |q_f| \cos \theta)$.

Figure 4 shows the azimuthal angle distributions of the partial differential cross section. We choose the incident positron is parallel the direction of the propagation of the laser field k along the z axis in (a) and (b). Another symmetry violation belongs to the shift of azimuthal angle distributions originating from the rotation of the polarization vector of laser fields as shown in this picture. Intuitively the partial differential cross section can be symmetric relevant to the plane formed by the momentum vector of incident positron p_i , the laser field wave vector k, and the polarization vector ϵ , if they keep in the same plane. The xz plane is such as the symmetry plane in the case of Figs. 4(a). Symmetry still holds with some horizontal shift when the polarization vector ϵ rotates around the z axis by a certain degree α [30° in Fig. 4(b)]. When we choose the laser field wave vector kis along the y axis and p_i remains along the z axis, the symmetry violates in Fig. 4(c). That is because the initial three vectors fail to be coplanar, which gives rise to the symmetry-plane vanishing. To be more specific, the symmetry of the partial differential cross section depends on the symmetry of $|\xi|$, which can be written completely as $|\xi| = |\frac{ea|q_f|\sin\theta\cos\varphi}{\omega(Q_f - |q_f|\sin\theta\sin\varphi-|q_f|\cos\theta)} + const|$, (const = 0)if $\alpha = 0^o$ or $p_i//k$. The factors bringing about symmetry violation are $|q_f| \sin \theta \sin \varphi$ in the denominator and const from the second term of ξ .

Figure 5 displays the scattering angular distributions of the total cross section versus the different kinetic energies of the incident positron. Obviously, with the increase of the incident energy, the total differential cross section is reducing. In the collision process, the greater the energy of the incident particles, the smaller the impact of the target, the smaller of the total differential cross section. This phenomenon also can be explained by the Eq.(23). Fig 5 also shows the total differential cross section is reducing with the increase of the scattering angular. When the incident energy is 0.5 MeV, there is an upward trend of the scattering cross section around $\theta = 54^{\circ}$. That is because the dependence on the scattering angle of the formula $-2Q_i|\mathbf{q}_f|/Q_f+2|\mathbf{q}_i|\cos\theta$ in the Eq. (25). There is always a scattering angle that minimizes the value of this formula while the incident energy close to the mass of the positron. The same reason applies to the case of the incident kinetic energy is 1 MeV.

CONCLUSIONS

In this paper we have investigated the elastic scattering of a positron by a muon in the presence of a linearly polarized laser field and observed the phenomena of multiphoton absorption and emission. We find the photon emission processes predominant the photon absorption ones in the large scattering angle, which is sharply contrast to the case of electron-muon scattering. The reason lie in that the initial positron and muon formed a hydrogen-like intermediate transient state due to the Coulomb interaction. This transient state is not stable, positron and muon dissociated from this state, therefore emission lots of photons than absorbing. The nonlinear phenomena of cutoff, oscillation, dark angular windows, and asymmetry are presented. We find the more number of the photons transfer with the laser field, the more obvious the dark windows are. The same phenomenon happens to symmetry violation, which results from the evanishment of the symmetry plane consisting of three coplanar vectors: the momentum vector of the incident positron p_i , the laser field wave vector k, and its polarization vector ϵ , all of which can change the symmetry of ξ as a function of scattering angle θ and azimuthal angle φ . For the total differential cross section, the result shows that the larger the incident energy is, the smaller the total differential cross section is.

ACKNOWLEDGEMENTS

This work is partially supported by National Natural Science Foundation of China (NSFC) under Grant Nos. 11275186,91024026, and FOM2014OF001, and the National Basic Research Program of China under Grants No. 2007CB925200 and No. 2010CB923301.

- * Electronic address: pmcnpx@mail.ustc.edu.cn
- [†] Electronic address: bhwang@ustc.edu.cn
- [1] A.I. Nikishov and V.I. Ritus, Trudy FIAN 111, 5 (1979).
- [2] F.V. Bunkin and M.V. Fedorov, Zh. Eksp. Teor. Fiz. 49, 1215 (1965).
- [3] M.M. Denisov and M.V. Fedorov, Zh. Eksp. Teor. Fiz. 53, 1340 (1967).
- [4] M.V. Fedorov, An Electron in a Strong Light Field (Nauka, Moscow, 1991), in Russian.
- [5] V.N. Nedoreshta, A.I. Voroshilo, and S.P. Roshchupkin, Laser Phys. Lett 4, 872 (2007).
- [6] E.A. Padusenko, S.P. Roshchupkin, and A.I. Voroshilo, Laser Phys. Lett 6, 242 (2009).
- [7] M. Klaiber, K. Z. Hatsagortsyan, and C. H. Keitel, Phys. Rev. A 75, 063413 (2007).
- [8] P. Panek, J. Z. Kamiński, and F. Ehlotzky, Phys. Rev. A 65, 022712 (2002).
- [9] E. Lötstedt, U. D. Jentschura, and C. H. Keitel, Phys. Rev. Lett. 98, 043002 (2007).
- [10] S. Schnez, E. Lötstedt, U. D. Jentschura, and C. H. Keitel, Phys. Rev. A 75, 053412 (2007).
- [11] C. Müller, K. Z. Hatsagortsyan, and C. H. Keitel, Phys. Rev. D 74, 074017 (2006); Phys. Rev. A 78, 033408 (2008); C. Müller, C. Deneke, and C. H. Keitel, Phys. Rev. Lett. 101, 060402 (2008);
- [12] J. Z. Kamiński and F. Ehlotzky, Phys. Rev. A. 59, 2105 (1999).
- [13] P. Panek, J. Z. Kamiński, and F. Ehlotzky, Phys. Rev. A 65, 033408 (2002).
- [14] W. Greiner and J. Reinhardt, Quantum Electrodynamics, 4th ed. (Springer-Verlag, Berlin/Heidelberg, 2009).
- [15] D. M. Volkov, Z. Phys **94**, 250 (1935).
- [16] Erik Lötstedt, and Ulrich D. Jentschura, Phys. Rev. E 79, 026707 (2009).
- [17] F. H. M. Faisal, Phys. Lett. A 50, 193 (1974).

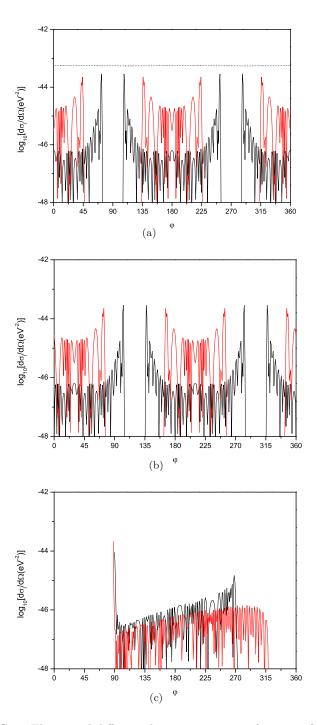


FIG. 4: The partial differential cross section as a function of azimuthal angle. The parameters: $\varepsilon_0 = 5.18 \times 10^7 V/cm, \omega = 1.17 ev, T_i = MeV, \theta = 90^\circ$. The dot line is for the laser-free case. $k//p_i//z$: (a) $\alpha = 0^\circ$, black lines: l = 200; red lines: l = 500; (b) $\alpha = 30^\circ$, black lines: l = 200; red lines: l = 500. $k//y, p_i//z$: (c) $\alpha = 45^\circ$, black lines: l = 200; red lines: l = 500.

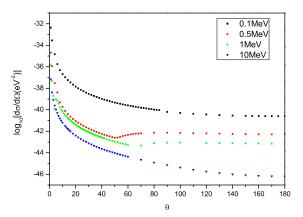


FIG. 5: Scattering angular distributions of the total differential cross section versus the different impact energies. The impact kinetic energies are $T_i = 0.1, 0.5, 1, 10 MeV$. the laser parameters are the same as in Fig. 1.