Super pulses of orbital angular momentum in fractional-order spiroid vortex-beams

A. V. Volyar*, Yu. A. Egorov

V.I. Vernadsky Crimean Federal University, Vernadsky Prospekt, 4, Simferopol, 295007, Russia *Corresponding author: <u>volyar@crimea.edu</u>

We consider optical properties of singular beams with spiral-like intensity and phase distributions that were called the spiroid beams. Their orbital angular momentum as a function of a fractional-order topological charge has a chain of supper-pulses (bursts and dips).The form of the supper-pulses can be controlled by the spiral parameters, Such a phenomenon can be used in optical switches and triggers for optical devices and communication systems. *OCIS codes:* (260.6042) Singular optics; (350.5500) Propagation; (260.1960) Diffraction theory; (350.5030) Phase

The first investigations of vortex-beams with fractional-order topological charges presented by Soskin et. al. in [1] made a lot of physicists to peer more attentively into physical features of such remarkable optical constructions. Later, a simple physical treatment of optical processes in such a complex beam structure was considered by Berry [2] that stimulated a torrent of publications on the problem (see, e.g. [3-16] and references therein). Berry showed that a fractional-order vortexbeam can be treated as an infinite number of singular beams with negative and positive integer-order topological charges but different energy distribution. Then it became clear why a fractional-order vortex beam can bear a fractional orbital angular momentum (OAM) [3,4]. In connection with it a special attention was focused on the vortex spectral content for controlling values of OAM [5-7] and for shaping a wished form of focal traps for manipulations of microparticles or for light communication systems [8,9].

The propagation properties of vector halforder vortex-beams in free space and crystals were presented in the papers [10,11]. Moreover it was revealed [12] that a circular fiber array can serve as a medium for propagation of halfinteger order super modes without their decay into integer-order beans (as it was predicted in [2]) while all other integer order ones are a superposition of half-integer-order vortexmodes.

The OAM distribution in fractional-order vortex-beams depends essentially on the beam types. The theoretical consideration of the problem was presented in the papers [13,14] for

Bessel-Gaussia and Laguerre-Gaussian - type beams. Authors remarked that the OAM follows the vortex topological charge with small oscillations for low-order vortices. This was experimentally confirmed in the paper [19]. However the detailed analysis showed [15] that there are OAM pulses with large amplitudes for higher-order vortices near integer-order values.

Note, that variations of vortex content in fractional-order vortex- beams have an influence upon a form of the bursts and dips in the OAM contour and to act as a switch in different optical devices. A similar assumption has been suggested by the authors of the paper [16] that considered a helico-conical optical beam - one of representatives of fractional-order light fields. Thev revealed experimentally that a superposition of beams with helical and conical wavefronts obtained on the base of a higherorder Bessel beam (diffracted by a spatial phase modulator) forms a complex field with the onebranch spiral intensity distribution at the beam cross-section. Variations of the beam parameters result in transformations of the spiral form.

In the letter we generalized such a representation employing the fractional-order hypergeometric-Gaussian (Hy-G) beams with variations of their parameters that enable us to reconstruct smoothly the shape of bursts and dips in the OAM contour.

Thus, the aim of our paper is to shape the fractional-order Hy-G vortex-beam and to modify its spectral vortex content so that to control the OAM distribution among the integer-order vortices.

We start with the angular spectrum of plane monochromatic waves written in the form at the initial plane z = 0

$$U = \frac{k_{\perp}^{|p|}}{2} \Big[e^{i\psi_1} + e^{-i\psi_2} \Big] e^{-\frac{k_{\perp}^2 w_0^2}{4}} = \frac{1}{2} (U_1 + U_2), \qquad (1)$$

where

$$\psi_1 = a_1 k_{\perp}^2 - p \phi, \psi_2 = a_2 k_{\perp}^2 - p \phi.$$
 (2)

 k_{\perp} is a transverse wave number, *p* is the fractional-order topological charge, ϕ stands for the azimuth angle in **k** – space. The phases $\psi_{1,2}$ describe the spiral-like (spiroid) phase

distribution in the plane wave spectrum, while parameters $a_{1,2}$ (arbitrary real numbers) define torsion of the spirals, w_0 is a beam waist radius.

1. The scalar field distribution in the polar coordinates (r, φ, z) is found by the Fourier transform

$$\Psi_{1}(r,\varphi,z,a_{1}) = \frac{1}{2\pi} \int_{0}^{\infty} k_{\perp} dk_{\perp} \int_{0}^{2\pi} U_{1} e^{ik_{\perp}r\cos(\phi-\varphi)+iz\sqrt{k^{2}-k_{\perp}^{2}}} d\phi . (3)$$

In the paraxial approximation

 $\sqrt{k^2 - k_{\perp}^2} \approx k - k_{\perp}^2 / (2k)$, where k is a wavenumber, we find

$$\Psi_{1} = -\frac{i}{\pi} \sin p\pi \, e^{-ip\pi} \sum_{m=-\infty}^{\infty} i^{m} \frac{e^{im\varphi - \frac{\rho^{-}}{\sigma_{1}} + ikz}}{p+m} \frac{\rho^{|m|}}{2^{|m|}\sigma_{1}^{\frac{|p|+|m|+2}{2}}} \times$$

$$\times \frac{\Gamma((p+2+|m|)/2)}{|m|!} {}_{1}F_{1}\left(-\alpha;\beta;\frac{\rho^{2}}{\sigma_{1}}\right),$$
(4)

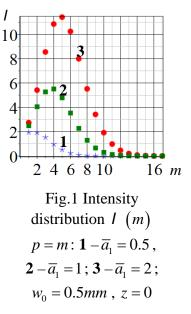
where $\alpha = \frac{|m| - P|}{2}$, $\beta = |m| + 1$, $\rho = r / w_0$, $\Gamma(x)$ is a Gamma function, ${}_1F_1(a;b;x)$ is a hypergeometric function, $\sigma_1 = 1 + i(z - 2ka_1)/z_0$, $z_0 = kw_0^2/2$.

Each tern in Eq.(4) needs normalizing because of the contribution of the Hy-G beam to the total energy flow rises quickly as the index m increases. The normalizing factor is $N_{m,a}^2 = (1 + \overline{a_1}^2)^{|m|} \Gamma(|m|+1)/2^{|m|}, a_1 = \overline{a_1} \cdot 10^7$, where we took into account that ${}_1F_1(0,\beta,x) = 1$. The normalized intensity distributions as a function of topological charges p = m illustrates **points** in Fig.1 for different values of the spiral torsion $\overline{a_1}$.

The above normalization is valid only if each term in Eq.(4) obeys the paraxial wave equation. Indeed, authors of the paper [17] showed that the Hy-G beams are the solutions to the paraxial wave

equation and analyzed different beam types while the authors of the paper [18] produced binary diffractive optical elements for generating these beams, The

intensity and phase distributions shown in Fig.2 demonstrate a



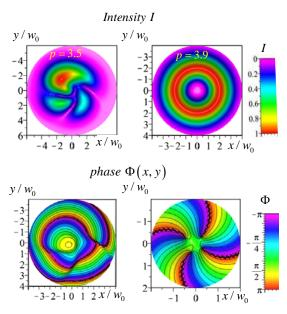
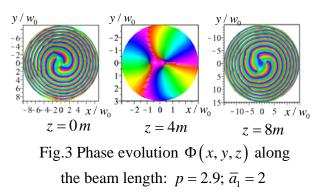


Fig.2 Intensity and phase distributions of the vortex-spiroid beam. $(w_0 = 1mm, \overline{a}_1 = 1.5, z = 0)$

complex structure of the fractional order Hy-G beams with different values of the topological charge at the plane z=0. The speckled intensity pattern for the charge p = 3.5 transforms into a regular ring structure at the charge p = 3.9forthcoming the integer-order m = 4. However, in contrast to the standard vortex beam we observe bending of the nodal lines into spiral-like (spiroid) structure. Although the hypergeometric function in Eq.(4) transforms into unit at $p \approx m$ so that radial intensity distribution tends to that of the standard vortex. The phase structure embalms nevertheless its memory about spiral-like phase structure of the angular spectrum. As we will make sure later the above beams have a line of properties unlike the standard vortex- beams. We called them the spiroid beams.

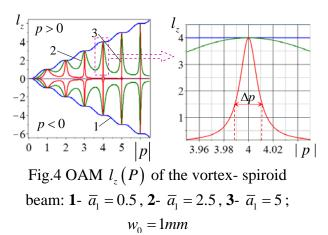
The phase evolution $\Phi(x, y, z)$ shown in Fig.3 illustrates strange phase behavior. Really, at the position z = 0 we observe the right-hand spiral twist. At the position z = 8m the spiral changes the handedness while at the position z = 4, the spiral vanishes. Instead we observe three helicoids formed



by three off-center vortices. The situation clears up if one focuses attention on the parameter σ_1 (see Eq.(4)) where the spiral torsion a_1 provokes the beam waist displacement at the distance $z = 2ka_1$.

2. Let us consider the torsion influence a_1 on the spiroid beam OAM L_z . A simple calculation shows that the specific OAM $l_z = L_z / I$ is equal to

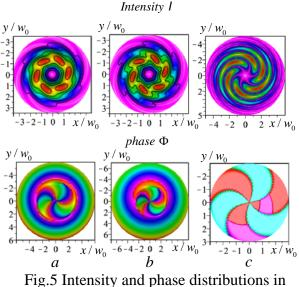
$$l_{z} = \frac{\sum_{m=-\infty}^{\infty} \frac{m}{\left(p+m\right)^{2} \left(1+a_{1}^{2}\right)^{|m|}}}{\sum_{m=-\infty}^{\infty} \frac{1}{\left(p+m\right)^{2} \left(1+a_{1}^{2}\right)^{|m|}}}.$$
 (5)



Pulsations of OAM shown in Fig.4 have been also observed in the paper [15] for the fractionalorder Bessel-Gaussian beams. When the value of the fractional topological charge p changes, there appears a chain of the OAM pulses with their maxima at the integer order values p = m. But the pulse shape did not depend on the beam parameters. In our case we can control the shape of the pulse changing the torsion parameter a_1 . At the small values of the spiral torsion a_1 , the pulse amplitude is small too (curve-1 in Fig.4). However, a little raise of the a_1 – parameter induces a chain of super-pulses – "bursts" of OAM with a great amplitude and a very narrow pulse width Δp (curve-3 in Fig.4).

3. Now we consider a total picture of the beam shaping controlling the OAM supper-pulses hidden in the expression (1). The beam field $\Psi_2(r, \varphi, z, a_2)$ can be found by the transformation of eqs (1) and (4) as $p \rightarrow -p$, $a_1 \rightarrow -a_2$ so that we obtain $\Psi(a_1, a_2) = \Psi(a_1) + \Psi(a_2)$.

Intensity and phase distributions in these beams have essential external differences in comparison with the above spiroid beams in Fig. 2. Phase distributions in Fig.5 has spiral-like form inserted into off-center curves. When difference $\Delta a = 0$ the intensity distribution takes the form of a spiral in Fig.5c where six spiral branches are divided by edge dislocations.



the gear-like beams $(w_0 = 0.5 mm, p = 2.9)$:

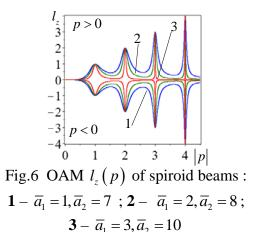
$$a - \overline{a}_1 = 1, \ \overline{a}_2 = 3; \ b - \overline{a}_1 = 1, \ \overline{a}_2 = 1.5;$$

 $c - \overline{a}_1 = \overline{a}_2 = 1$

However, the internal difference between two types of the spiroid beams is concealed in the OAM. The specific OAM l_z of the gear-like beams is

$$l_{z} = \frac{\sum_{m=-\infty}^{\infty} \left\{ \frac{m}{\left(p+m\right)^{2} \left(1+a_{1}^{2}\right)^{|m|}} + \frac{m}{\left(p-m\right)^{2} \left(1+a_{2}^{2}\right)^{|m|}} \right\}}{\sum_{m=-\infty}^{\infty} \left\{ \frac{1}{\left(p+m\right)^{2} \left(1+a_{1}^{2}\right)^{|m|}} + \frac{1}{\left(p-m\right)^{2} \left(1+a_{2}^{2}\right)^{|m|}} \right\}} .$$
 (6)

The OAM curves shown in Fig.6 illustrate sharp dips near integer numbers $p \approx m$. The burst depth is proportional to the index *m* and depends on the $a_{1,2}$ – parameters but the line width is essentially narrower than that in Fig.4. Between the neighboring bursts, the OAM value is almost zero. The dip width is controlled by the $a_{1,2}$ –



parameters so that the burst can take the form of the Dirac delta function near arbitrary $p \approx m$ including $m = \pm 1$. Note that the substitution $a_1 \rightleftharpoons a_2$ results in converting the beam OAM $l_z \rightarrow -l_z$. Such a phenomenon can be used in optical switches and triggers.

1. Basisty, M. Soskin, M. Vasnetsov, Opt. Commun. **119**, 604-612 (1995).

2. M. V. Berry, J. Optics. A 6, 259-268 (2004).

- 3. J. Leach, E. Yao, and M. J. Padgett, New J. Phys. **6**, 71 (2004).
- 4. J. Götte, S. Franke-Arnold, R. Zambrini, and S. M. Barnett, J. Mod. Opt. **54**, 1723–1738 (2007)

5. J. B. Götte, et al., Optics Express **16**, 993-1006 (2008).

- 6. J. A. Rodrigo, et al., Opt. Express **19**, 6, 5232 (2011).
- 7. L. Torner, J. Torres, S. Carrasco, Opt. Express 13, 873 (2005).
- 8. Yi-Dong Liu, C. Gao1,, Xiaoqing Qi, H. Weber, Opt. Express **16**, 7091 (2008).
- 9. S. Li, J. Wang, Opt. Express 23, 18736 (2015).

10. T. Fadeyeva, et al., Opt. Lett. **37**, 1397 (2012).

11. T. Fadeyeva, et al., J. Opt. **14**, 044020 (2012).

12. C. Alexeyev, et al., Opt. Lett. **42**, 783 (2017).

13. C. Gutiérrez-Vega, C. López-Mariscal, J. Opt. A, Pure Appl. Opt. **10**, 015009 (2008).

 Martinez-Castellanos, J. C. Gutiérrez-Vega. J. Opt. Soc. Am. A. **30**, 2395-2400 (2013).
 T. A. Fadeyeva, et al., J. Opt. Soc. Am. B

- **31**, 798 (2014).
- 16. C. A. Alonzo, P. J. Rodrigo, J. Glückstad, Opt. Express **13**, 1749 (2005)

17. E. Karimi, et al., Opt. Lett. **32**, 3053 (2007)

18. V. V. Kotlyar, et al., Applied Optics **47**, 6124 (2008).

19. S. N. Alperin, Opt. Lett. **41**, 5019 (2016).