Prediction of Stable Ground-State Lithium Polyhydrides under High Pressures

Yangmei Chen,^{1, 2} Hua Y. Geng,^{1, *} Xiaozhen Yan,^{1, 2, 3} Yi Sun,¹

Qiang Wu,^{1,} * and Xiangrong Chen^{2,} *

¹National Key Laboratory of Shock Wave and Detonation Physics, Institute of Fluid Physics, CAEP; P.O. Box 919-102, Mianyang, Sichuan, People's Republic of China, 621900

²Institute of Atomic and Molecular Physics, College of Physical Science and Technology, Sichuan University, Chengdu, Sichuan, People's Republic of China, 610065

³School of Science, Jiangxi University of Science and Technology, Ganzhou, Jiangxi, People's Republic of China, 341000

*Correspondence should be addressed to Hua Y. Geng, Qiang Wu, and Xiangrong Chen

(s102genghy@caep.cn, wuqianglsd@163.com, xrchen@scu.edu.cn)

Abstract

Hydrogen-rich compounds are important for understanding the dissociation of dense molecular hydrogen, as well as searching for room temperature Bardeen-Cooper-Schrieffer (BCS) superconductors. A recent high pressure experiment reported the successful synthesis of novel insulating lithium polyhydrides when above 130 GPa. However, the results are in sharp contrast to previous theoretical prediction by PBE functional that around this pressure range all lithium polyhydrides (LiH_n (n = 2-8)) should be metallic. In order to address this discrepancy, we perform unbiased structure search with first principles calculation by including the van der Waals interaction that was ignored in previous prediction to predict the high pressure stable structures of LiH_n (n = 2-11, 13) up to 200 GPa. We reproduce the previously predicted structures, and further find novel compositions that adopt more stable structures. The van der Waals functional (vdW-DF) significantly alters the relative stability of lithium polyhydrides, and predicts that the stable stoichiometries for the ground-state should be LiH2 and LiH9 at 130-170 GPa, and LiH2, LiH8 and LiH₁₀ at 180-200 GPa. Accurate electronic structure calculation with GW approximation indicates that LiH, LiH₂, LiH₇, and LiH₉ are insulative up to at least 208 GPa, and all other lithium polyhydrides are metallic. The calculated vibron frequencies of these insulating phases are also in accordance with the experimental infrared (IR) data. This reconciliation with the experimental observation suggests that LiH₂, LiH₇, and LiH₉ are the possible candidates for lithium polyhydrides synthesized in that experiment. Our results reinstate the credibility of density functional theory in description H-rich compounds, and demonstrate the importance of considering van der Waals interaction in this class of materials.

Introduction

High pressure stability of hydrogen-rich compounds has attracted a lot of attention because of the richness of these materials in physics and chemistry that has been revealed by recent theoretical and experimental works¹⁻¹⁸. Some of them (*e.g.*, H₃S was predicted theoretically and then confirmed by experiment) would be possible candidates of "high temperature" Bardeen-Cooper-Schrieffer (BCS) superconductors¹⁸⁻²¹, and some others (e.g., LiH_n) have important applications in the field of hydrogen storage and energy industry. Direct laboratory synthesis of hydrogen rich compound LiH_n (n > 1) is difficult, and may be hindered by kinetic barriers when LiH and H_2 are mixed together. It is well known that LiH keeps stable up to 160 GPa at 300 K, and has no chemical reaction with the molecular hydrogen²². Using laser to heat LiH+H₂ mixture in a diamond anvil cell (DAC) is helpful to overcome this barrier, and this method provided the first preliminary experimental evidence of the formation of lithium polyhydrides that containing H₂ units (referred to as LiH_x -II). It indicated that LiH_x -II was synthesized at 5 GPa and 1800 K, which is transparent up to 62 GPa²³. Nevertheless, possible chemical contamination is difficult to avoid in the heating process. Also, a recent similar experiment up to 50 GPa and 2000 K was not able to detect any polyhydrides of Li²⁴. In that experiment, however, novel NaH₃ and NaH₇ have been successfully synthesized. This indicates higher pressure is required for LiH_n synthesis. Indeed, it was reported recently that at 300 K the lithium polyhydrides containing H_2 units have also been synthesized when above 130 GPa. The new phases were detected using a noninvasive probing technique of synchrotron infrared (IR) absorption that has a high sensitivity to chemical changes²⁵. The experiment unequivocally showed that these polyhydrides remain insulating up to 215 GPa, and the shifts of vibron IR frequencies exhibit a positive pressure dependence. This experiment was inspired by previous prediction made using the density functional theory on the stability of LiH_n (n = 2-8) with the Perdew-Burke-Enzerhof (PBE) functional²⁶. The results of the theoretical calculation and experiment are consistent in the formation pressure of lithium polyhydrides. And the measured vibron frequencies also roughly coincide with the most intense frequencies calculated for LiH₂ and LiH₆. It was tentatively assumed that the synthesized polyhydrides are LiH₆ and LiH₂, which contain H₂ units in the structure, unfortunately, the observed insulative character contradicts with the predicted metallic behavior of these phases sharply. This qualitative discrepancy stimulates us

to pursue further theoretical investigations on LiH_n with more accurate exchange-correlation functionals.

It is well known that the results of density functional theory (DFT) depend on the exchange-correlation functional²⁷. Most previous structure searching and electronic structure calculations for hydrogen and alkali and alkaline earth hydrides were performed using the semi-local generalized gradient approximation (GGA), usually in the parameterization of PBE. It gives a good description of the structural stability of lithium and sodium, as well as the melting curve of hydrogen²⁸⁻³¹. However, it was found very recently that PBE is poor when describing the dissociation of H₂ molecules, and the correction from the van der Waals interaction is essential³², which was demonstrated by comparison to the most accurate quantum Monte Carlo (QMC) calculation, and the vdW-DF functional was shown to provide the most consistent bond length of the molecular phase of hydrogen with respect to QMC³². Since many hydrogen-rich compounds also contain H₂ units, and some even involve H₂ dissociation, it is expected that van der Waals interaction might play a significant role in the structural stability of these compounds. But this contribution was completely ignored in most previous DFT calculations, which could be the origination of the discrepancy between the theory and experiment on lithium polyhydrides.

In this work, we combine the unbiased structural search using the particle-swarm optimization (PSO) algorithm^{33, 34} and DFT calculation with the van der Waals functional $(vdW-DF)^{35}$ to systematically investigate the phase stability of lithium polyhydrides LiH_n (n = 2-11, 13) under high pressures. Our results reveal that the van der Waals interaction indeed alters the relative stability of lithium polyhydrides greatly. Furthermore, the electronic structure and vibrational property are also modified with respect to the PBE functional. The compounds with stoichiometry of LiH, LiH₂, LiH₇ and LiH₉ are predicted to have a band gap up to at least 208 GPa, which agrees well with the observed insulative characters in the experiment. The pressure dependence of their vibron frequencies also has a trend similar to the experimental data²⁵. These results constitute a much better theoretical interpretation of the recent experimental data.

Computational Details

We searched for high pressure structures of lithium polyhydrides using the particle swarm optimization methodology as implemented in the CALYPSO code^{33, 34}. This approach is unbiased

by any prior known structure information and has demonstrated good efficiency in predicting high pressure structures of hydrogen-rich compounds^{7-9, 15, 16, 36} and other novel materials³⁷⁻⁴¹. The size of the system in our structure searches contains 1-4 formula units per simulation cell. Each search generation contains 30-50 structures and the structure searching simulation is usually stopped after generates 900-1500 structures. The underlying *ab initio* total energy calculations and structural relaxations are carried out using the plane wave basis and projector-augmented-wave (PAW) method⁴² with the non-local dispersion corrected density functional of Dion *et al.* (vdW-DF)³⁵ as implemented in the Vienna ab-initio simulation package (VASP)⁴³. The use of a cutoff energy of 950 eV and dense enough k-point sampling grids give excellent convergence of the calculated enthalpy (<1 meV/atom). The atomic charges are obtained from Bader topological analysis⁴⁴⁻⁴⁶ using denser grids at a high level of accuracy. Lattice dynamics and phonon contributions are calculated to verify the dynamical stability of predicted phases by the small displacement method as implemented in the PHONOPY package⁴⁷.

Results and Discussion

1. Structure and convex hull

We perform structure searches for LiH_n (n = 2-11, 13) at pressures of 150 and 200 GPa using vdW-DF functional, respectively. Thermodynamic stabilities of the LiH_n compounds under various pressures are then investigated by calculating the formation enthalpy (ΔH) with respect to decomposition into LiH and H₂, as shown in Figures 1 and 2. It is necessary to point out that LiH is always the stable compound of LiH_n when n<2²⁶, therefore it is not necessary to study the stability of LiH_n with respect to the constituent elements Li and H₂. Our vdW-DF calculations predict that the stable stoichiometries of polyhydrides are LiH₂ and LiH₉ at 130-170 GPa, which then shift to LiH₂, LiH₈, and LiH₁₀ at 180-200 GPa. LiH₂ has the most negative formation enthalpy with respect to the previous PBE predictions of LiH_n (n = 2-8)²⁶, which suggested that LiH₂, LiH₆, and LiH₈ are the three most stable lithium polyhydrides at pressures between 150-200 GPa, and LiH₆ was predicted to be the most stable one. The later phase, however, is always metastable at the level of vdW-DF. Additionally, we also recalculate the formation enthalpies of LiH₁₆ with vdW-DF functional using the structure given in Ref. [48] that was predicted by PBE functional,

and find that it shifts up to above the convex hull when the van der Waals interaction is included, indicating that LiH₁₆ is actually unstable or metastable in energetics. A comparison of the phase stability of LiH_n calculated by LDA, PBE, and vdW-DF is presented in Figure 1. It can be clearly seen that the van der Waals interaction has a dramatic impact on the stability of LiH_n : It not only adds two new phases LiH₉ and LiH₁₀ to the ground states (their structures are presented in Figure 3), but also removes LiH_6 away from the convex hull. This effect of van der Waals interaction is a combination result of the better description of the electronic structure by advanced vdW-DF functional and the subsequent modification on the atomic structures. Table S1 in the Supporting Information (SI) provides the shortest bond length (H-H, Li-H and Li-Li) in lithium polyhydrides and their relative deviations of PBE with respect to the results calculated by vdW-DF functional. It is found that the vdW-DF corrections are mainly on the H-H distance that leads to shorter H₂ bond length, and this is fully in line with our initial expectation. The consequence is that the van der Waals correction leads to slightly larger lattice parameters (see Table S3 in the Supporting Information), and the formation enthalpies are significantly reduced, thus alters the relative phase stability of lithium polyhydrides greatly. Inclusion of the zero-point energy at 0 K or the finite temperature free energy at 300 K has a negligible influence on the convex hull (see Figure S2 in the Supporting Information).

It should be mentioned that although the vdW-DF functional³⁵ significantly modifies the relative stabilities of LiH₂, LiH₆, and LiH₈, the re-optimized structures of these phases using vdW-DF still have the same space groups as those obtained by PBE²⁶. The structure details of them are presented in Table S4 of the Supporting Information. In addition, it should be emphasized that it is the first time that LiH₉ and LiH₁₀ phases are predicted to be stable ground states in lithium polyhydrides. The newly discovered LiH₉ has three distinct structures, each with two formula units per cell (see Figure 3b): the first one (space group $Cmc2_1$) stabilizes at 150-196 GPa, the second one (space group Cc) is stable up to 223 GPa, and then transforms to the third one (with space group P-1) when beyond 223 GPa. LiH₁₀ stabilizes in a structure of C2/c with two formula units per cell. In order to examine the dynamical stability of the predicted LiH_n compounds, lattice dynamics are calculated with quasi-harmonic approximation. The results show that all predicted structures have no imaginary phonon modes, except for LiH₁₁ that is not on the convex hull. This indicates that these predicted compounds should be stable or at least be

meta-stable, and could be detected experimentally. In particular, LiH_7 and LiH_9 are meta-stable at 180-200 GPa, where they have a slightly higher formation enthalpy with respect to LiH_2 , LiH_8 , and LiH_{10} at this pressure range.

The structural elements in these stable or meta-stable phases can be divided into three categories (see Figure S3 in the Supporting Information): (i) Li⁺ ions and H₂ dimers; (ii) Li⁺ ions, H_2 dimers, and hydridic H⁻ anions; and (*iii*) Li⁺ ions, H_2 dimers, and asymmetric H_3^- clusters. Only the first two cases were observed in the previous PBE calculations of lithium polyhydrides²⁶, which appear in LiH_2 , LiH_6 , and LiH_8 , respectively. The newly discovered phases LiH_7 and LiH_9 also contain asymmetric H₃ units. This is analogous to the newly synthesized NaH₃ and NaH₇, where the former contains H_2 units and the latter also has H_3 motif²⁴. Both phases are insulative, similar to the experimentally observed LiH_n^{25} . The observation of asymmetric H_3^{1} anions is astonishing since it was believed that such motif cannot occur in LiH_n^{49} , though they are ubiquitous in heavy alkali polyhydrides⁴⁹⁻⁵¹. As shown in Figure 1, the vdW-DF functional brings the LiH₇ and LiH₉ phases closer to the convex hull, in which the LiH₉ phase locates exactly on the convex hull in comparison with those predicted by PBE, respectively. For lithium-rich hydrides and heavy alkali polyhydrides, van der Waals interaction might also affect their relative stabilities. For this reason, we also employ the vdW-DF functional to recalculate the formation enthalpies for the previously predicted structures of Li_nH (n=3-9) at 90 GPa⁵² and NaH_x (x=3, 6-12) at 50, 100, and 300 GPa^{24, 53}, respectively (see Figures S4 and S5 in the Supporting Information). It is found that the vdW-DF corrections in NaH_x are smaller than those in LiH_n, and keep their relative stabilities unchanged in comparison with those predicted by PBE. This is likely due to the stronger coulomb interaction between Na and H arising from the lower ionization potential and larger ionic radius of Na as compared with Li⁵³. But in lithium polyhydrides, the van der Waals interaction favors the formation of H_3 units when hydrogen content is high. Nevertheless, higher compression eventually turns LiH_7 and LiH_9 into those structures that containing only H_2 units, showing the narrow stability range of H_3 units in lithium polyhydrides. In other words, for LiH_n at this pressure range, the amount of charges donated by lithium ions are not sufficient to dissociate all H₂ dimers completely, and the van der Waals interaction enhances the localization of these charges onto some H atoms and H₂ dimers to form H⁻ and H³⁻₂ anions. The resultant increased H₂...H⁻ interaction then leads to the formation of H_3^{-} clusters. At higher pressures, however, these transferred charges delocalize further and spread out over the whole cell (becoming metallic), thus alleviate the H_2 dissociation, and H_3 units become unfavorable again. This mechanism is different from what observed in heavy alkali polyhydrides. Though in both cases the appearance of H_3^{-1} units is driven by the tendency to form multi-centered bonding⁵⁴, here it is preferred because of the enhanced van der Waals interaction between H^{-1} anions and H_2 dimers, whereas it is supposed to be because of the softness of the cations in the heavy alkali polyhydrides⁴⁹⁻⁵¹.

2. Electronic properties

The recent high-pressure experiment revealed an insulating state in the synthesized lithium polyhydrides up to at least 215 GPa^{25} . This is quite unexpected and contradicts the previous theoretical predictions made by PBE, which suggested that all phases of LiH_n (n = 2-8) are metallic from 100 to 300 GPa²⁶. One possible reason of this discrepancy is that some stable or meta-stable structures have been omitted in previous structure searches, as our newly discovered LiH₇ and LiH₉ suggested. Using the vdW-DF functional, the electronic properties of the newly predicted LiH_n are also investigated by calculating their electronic density of states and band structures. The results reveal that LiH₂, LiH₂, and LiH₂ are all insulators with a band gap of 2.21, 1.06, and 2.14 eV at 150 GPa, respectively, whereas other lithium polyhydrides exhibit metallic feature. The pressure dependence of the band gaps are given in Figure 5, wherein all of the band gaps decrease with increasing pressure. LiH was reported to keep the B1 phase up to 300 GPa^{55, 56}, and our vdW-DF calculations show that it remains an insulator with a band gap of 1.01 eV at this pressure. The meta-stable LiH₇ is predicted to undergo a pressure-induced structural transition at about 158 GPa. Both phases of LiH₇ have the same space group of P-1 (Figure 4a). At 150 GPa, their band gaps are 1.06 and 1.05 eV, which reduce to 0.30 and 0.64 eV at 220 GPa, respectively (Figure 5c). As mentioned above, LiH₉ has two sub-sequent phase transitions with three distinct structures within the pressure range of 150-230 GPa. The former two are predicted to be insulative up to at least 220 GPa (Figure 5d), and the last one is metallic within its stable pressure range.

It should be noted that the vdW-DF and PBE functionals produce different energy band structures and density of states (see Figure S6 in the Supporting Information, taking LiH₂ as an example, other cases of LiH_n are similar to that of LiH₂) determined by the distribution of the electron wave function boiling down to their bond length, which leads to different values for the

band gap. The vdW-DF functional predicts that the band gap of LiH₂ closes up at around 150 GPa, whereas the PBE predicts a metallization pressure of 50 GPa⁵⁷. At the vicinity of the Fermi level, the contribution to the density of states arises mainly from H⁻ or H₂ bonding σ states and H₂ anti-bonding σ^* states in the occupied valence bands and unoccupied conduction bands, respectively, as illustrated in Figure S7 in the Supporting Information. Specifically, adding additional hydrogen into LiH leads to charge transfer from lithium cations to H₂ dimers and removes electrons from Li 3d states⁵⁵. But in LiH₂ there still are Li 2p and Li 2s states that are partially occupied. Hybridization of them with H⁻ 1s and H₂ 1s states opens the band gap. Further addition of hydrogen removes electrons from Li 2p and Li 2s states and makes them unoccupied, they hybridize with H_2 1s only in the conduction bands. This, however, cannot open up the band gap, and just leads to a deep dip in the density of states near the Fermi level (see LiH_6 , LiH_8 , LiH_9 (P-1), and LiH₁₀). Formation of H_3^- clusters in LiH₇ and LiH₉ (that is further stabilized by the van der Waals interaction) leads to H_3 1s and H_2 1s hybridization, which eventually opens the band gaps, and the resultant empty states further hybridize with the unoccupied Li 2p and H₂ 2p states. It is evident that in H-rich lithium polyhydrides, emergence of H_3^{-1} clusters is the key to open up the band gap and to become insulative. In this respect, the bulk of the synthesized LiH_n must be one of LiH₇ and LiH₉. In fact, both PBE and vdW-DF functionals underestimate the band gap. In order to obtain an accurate estimation of the band gaps, we compute the band gap as a function of pressure by using the GW approximation⁵⁸⁻⁶¹, for which the vdW-DF wave functions and eigenvalues are used as the initial guess (vdW-DF+GW). As shown in Figure 5, it is found that pure vdW-DF calculations underestimate the band gaps of LiH, LiH₂, LiH₇, and LiH₉ by about 0.80-1.65 eV by comparison with the GW method. Moreover, the metallization pressure of LiH₂ obtained by vdW-DF+GW is increased to 208 GPa, which is much higher than the PBE+GW result of 170 GPa⁵⁷, revealing the importance of van der Waals interaction to produce a good initial wave function for GW calculation. Up to at least 200 GPa, the vdW-DF+GW calculations show that all of LiH, LiH₂, LiH₇, and LiH₉ are insulative, in which both LiH and LiH₂ are the ground states, and LiH₉ is stable between 130-170 GPa and becomes metastable beyond that pressure. This is qualitatively in accordance with the recent experimental observation in the synthesized lithium polyhydrides²⁵, and suggests that insulative LiH_n (n>2) must contain H₃ clusters.

3. Vibron frequencies

The vibron frequencies of LiH₂ and LiH₆ in previous PBE calculations for LiH_n $(n = 2-8)^{26}$ were lately employed to lithium polyhydrides, and matched the infrared spectra observed in the experiment roughly²⁵. But the poor quality of PBE when describing the structures and energetics of lithium polyhydrides greatly undermines its credibility, not to mention that the predicted metallic behavior of these two phases is completely in disagreement with the insulating feature up to 215 GPa observed in the experiment²⁵. Based on our predicted phase stability of insulating LiH (*Fm*-3*m*), LiH₂ (P_4/mbm), LiH₇ (P-1(2)), and LiH₉ ($Cmc2_1$ and Cc) in LiH_n (n = 2-11, 13), we also employ the vdW-DF functional to compute their vibron frequencies, and compare them to the experimental infrared (IR) spectra data. The vibron frequencies of metallic LiH₆ (R-3m), LiH₈ (I422) and LiH₁₀ (C2/c) are also included for comparison. As illustrated in Figure 6, the calculated vibron frequencies of LiH are in good agreement with the experimental LO and TO modes⁶², showing the adequacy of our method. It also signals that the higher vibron modes must come from other polyhydrides. In the case of LiH2, one of its IR active vibron frequencies is roughly consistent with the experimental data of the mode v_3 at high pressures. The vibron frequencies of LiH_7 and LiH_9 (*Cmc*2₁) are slightly larger than those of LiH_2 in the whole pressure range considered here. For all of the predicted phases, the experimentally measured v_3 mode is best described by LiH₉ and in the Cc structure. However, none of the predicted insulator phases have a vibron frequency that can match the observed v_1 and v_2 modes. For metallic LiH₆, LiH₈, and LiH₁₀ phases, their vibron frequencies predicted by vdW-DF functional are larger than the experimental data of v_1 and v_2 modes, and much lower than the experimental value of v_3 mode.

It should be noted that previous calculations indicated that the vibron frequencies of solid H₂ (in the phases of $P6_3/m$ and C2/c) decrease with increasing pressure⁶³, and the high-frequency regime (>3500 cm⁻¹) depends strongly on the choice of exchange-correlation functional⁶⁴. In order to examine the effect of different exchange-correlation functional on the vibron frequencies of LiH_n, we also calculate the vibron frequencies of the above mentioned polyhydrides using the PBE functional. It is found that PBE shifts down the vibron frequency by approximately 500 cm⁻¹ for LiH₂, 380 cm⁻¹ for LiH₆, 310 cm⁻¹ for LiH₇, 180 cm⁻¹ for LiH₈, 350 cm⁻¹ for LiH₉, and 240 cm⁻¹ for LiH₁₀. All of these structures contain H₂ or H₃ units. On the other hand, for LiH that has no H₂ or H₃ units, the PBE results agree well with those of vdW-DF (see Figure S8 in the

Supporting Information). This analysis indicates that the van der Waals interaction is important and significantly influences the vibrational properties in the range of high-frequency (>2500 cm⁻¹) of lithium polyhydrides that containing H_2 or H_3^- units, which is consistent with the observation that vdW-DF corrections mainly impact on the H-H bond length. The result clearly shows that the van der Waals correction removes the previous agreement of the vibron frequency of LiH_6 with the experimental data suggested by PBE calculations. It also should be noted that in solid H₂, anharmonicity and finite temperature effects shift the vibron frequencies at about several hundred cm⁻¹. This correction magnitude is at the same level of the deviation between the vibron frequencies of LiH₆ and LiH₈ and the experimental v_1 and v_2 data. Thus these two modes might contain contribution from the meta-stable LiH_6 or LiH_8 . The total amount of them, however, must be very tiny so that has negligible influence on the overall transparency of the reacted sample. Another possibility of the discrepancy might be that the experimentally observed v_1 and v_2 IR frequencies come from the influence of carbon (of DAC) on the vibron properties of LiH_n , which is still a topic requires further exploration. According to above predicted insulative characters and vibron frequencies of lithium polyhydrides with vdW-DF calculations, we conclude that the possible candidates for the majority of the lithium polyhydrides that were synthesized in the recent experiment should be LiH₂, LiH₉, or the meta-stable LiH₇, with LiH₉ has the highest possibility.

Conclusions

The phase stability of LiH_n (n = 2-11, 13) at high pressures are investigated using the particle-swarm optimization algorithm in combination with first-principles calculations using vdW-DF functional to take the van der Waals interaction into account. We found that the van der Waals correction significantly alters the relative stabilities of lithium polyhydrides, predicting that LiH₂ and LiH₉ are stable at 130-170 GPa, and LiH₂, LiH₈, and LiH₁₀ become stable at 180-200 GPa. Most importantly, we discovered that besides LiH, polyhydrides LiH₂, LiH₇, and LiH₉ also keep the insulating feature up to at least 208 GPa, which is in sharp contrast to the metallic behavior of LiH₂, LiH₆, and LiH₈ predicted by PBE, but is in good accordance with the recent experimental results. Furthermore, the calculated vibron frequencies of these insulating phases agree qualitatively with the experimental infrared (IR) data, revealing that LiH₉ could compose the major bulk of the synthesized polyhydrides, with very tiny amount of metastable LiH₆ or LiH₈.

Our calculation completely revised the phase stability of lithium polyhydrides, and brought the state-of-the-art *ab initio* predictions for the electronic properties and vibron frequencies of lithium polyhydrides to a high level with a much better agreement with the experiment than the previous theoretical assessment. It is worthwhile to note that the hydrogen content in LiH₉ reaches a significant 57 wt %, about one order higher than the industrial use requirements. Knuo's experiment hinted that this polyhydride could be synthesized at a much low pressure and high temperature²³, indicative of the attractive prospect of lithium polyhydrides in the application of hydrogen storage.

Supporting Information Available:

Phase transitions in solid H₂; formation enthalpies (Δ H) of solid LiH_n (n = 2-10, 13) with zero-point energies (ZPE) at 150 GPa; convex hull of Li_nH (n = 3-9) at 90 GPa and NaH_x (x = 3, 6-12) at 50, 100, and 300 GPa; total and projected density of states (DOS), and phonon density of states (PHDOS) of LiH_n (n = 1, 2-10); shortest bond length of LiH_n (n = 2, 6-10) and NaH_x (x = 6-12); structure details and electron localization functions of Li-H system.

Acknowledgments

This work is supported by the National Natural Science Foundation of China under Grant Nos. 11672274, 11274281, and 11174214, the CAEP Research Project under Grant No 2015B0101005, the NSAF under Grant No. U1430117, the Science Challenge project (Grant No. JCKY 2016212A501), and the Fund of National Key Laboratory of Shock Wave and Detonation Physics of China under Grant No. 6142A03010101.

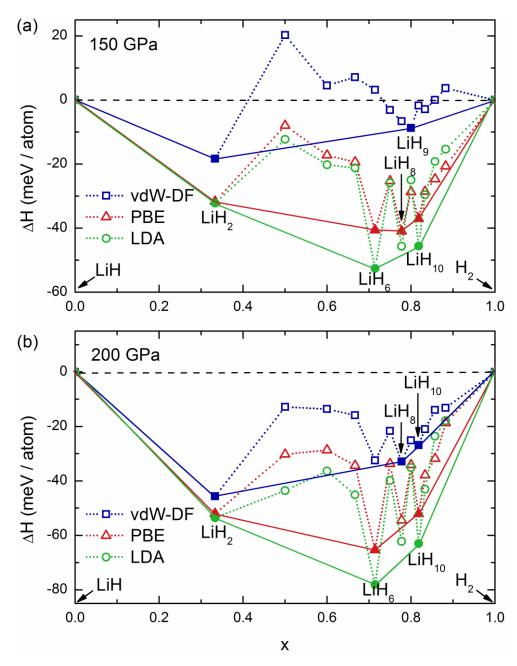


Figure 1. Formation enthalpies (Δ H) of solid LiH_n (n = 2-11, 13, 16) with respect to decomposition into LiH and H₂ using the vdW-DF, PBE, and LDA functionals at (a) 150 and (b) 200 GPa, respectively. The abscissa x is the fraction of H₂ in the structures, and the filled symbols located on the convex hull (the solid lines) represent the stable species against any type of decomposition. The B1 phase of LiH⁶⁵, and *P*6₃/m and *C*2/c structures of solid H₂⁶⁶ are used as the reference states for calculating Δ H. The vdW-DF predicts a sequence of structural transitions in solid H₂ at 100-200 GPa (see Figure S1 in the Supporting Information (SI)).

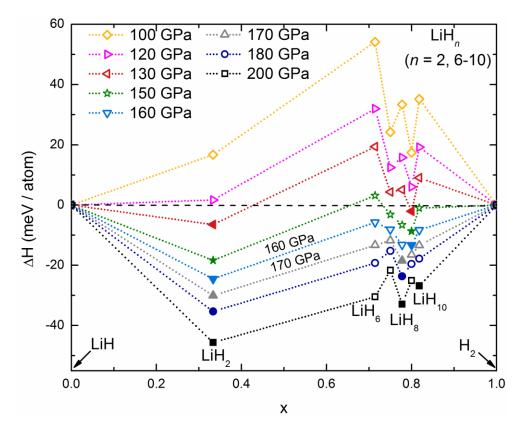


Figure 2. Formation enthalpies (Δ H) of solid LiH_n (n = 2, 6-10) with respect to decomposition into LiH and H₂ using the vdW-DF functional under various pressures. The abscissa x is the fraction of H₂ in the structures, and the filled symbols represent the stable ground-state compounds (on the convex hull) under the corresponding pressure. It can be seen that LiH₂ becomes a stable ground-state when above ~120 GPa, LiH₉ is stable between 130-170 GPa, and LiH₈ and LiH₁₀ become stable starting from 180 to 200 GPa, respectively.

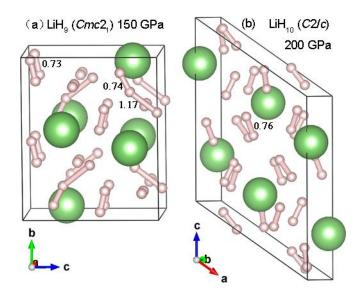


Figure 3. Thermodynamic stable structures of (a) LiH_9 at 150 GPa and (b) LiH_{10} at 200 GPa, and their bond lengths of H₂ units and asymmetric H₃⁻ clusters.

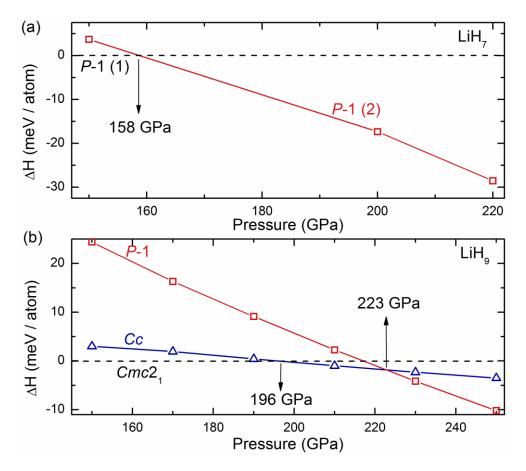


Figure 4. Phase transitions of (a) LiH₇ and (b) LiH₉ predicted by the vdW-DF functional, respectively: Two different structures with the same space group symmetry (*P*-1) appearing in LiH₇, and a transition sequence of $Cmc2_1 \rightarrow Cc \rightarrow P$ -1 occurring in LiH₉.

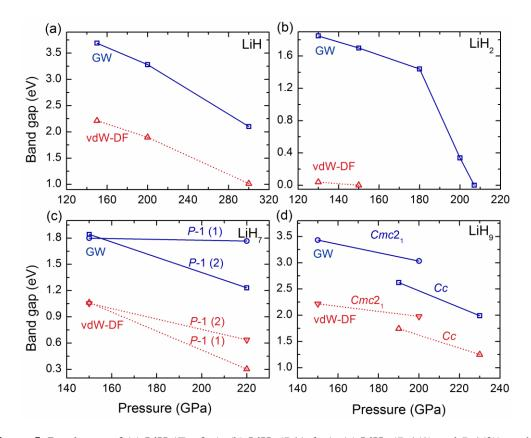


Figure 5. Band gaps of (a) LiH (*Fm*-3*m*), (b) LiH₂ (*P*4/*mbm*), (c) LiH₇ (*P*-1(1) and *P*-1(2)), and (d) LiH₉ (*Cmc* 2_1 and *Cc*) calculated with GW method (solid lines) and vdW-DF functional (dotted lines), respectively.

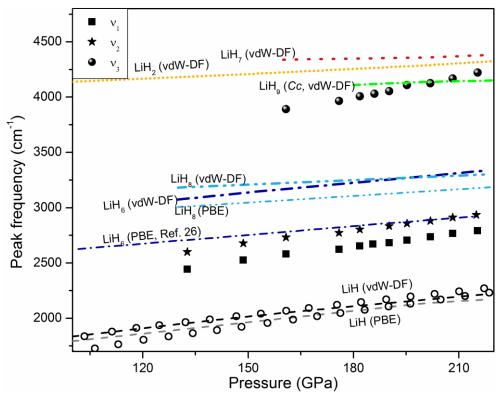


Figure 6. Selected vibron frequencies of insulating LiH (*Fm*-3*m*), LiH₂(*P*4/*mbm*), LiH₇(*P*-1(2)), and LiH₉(*Cc*), as well as the metallic LiH₆(*R*-3*m*) and LiH₈(*I*422) calculated with the vdW-DF and PBE functional, respectively. The experimental vibron frequencies v_1 , v_2 , and v_3 are from Ref. 25. The longitudinal and transverse optical (LO-TO) modes at the *X* point of solid LiH as reported in Ref. 62 are also displayed (open circles).

References

- Ashcroft, N. Hydrogen dominant metallic alloys: high temperature superconductors? Phys. Rev. Lett. 2004, 92, 187002.
- (2) Pickard, C. J.; Needs, R. Metallization of aluminum hydride at high pressures: A first-principles study. Phys. Rev. B 2007, 76, 144114.
- (3) Gao, G.; Oganov, A. R.; Bergara, A.; Martinez-Canales, M.; Cui, T.; Iitaka, T.; Ma, Y.; Zou, G. Superconducting high pressure phase of germane. Phys. Rev. Lett. 2008, 101, 107002.
- Kim, D. Y.; Scheicher, R. H.; Ahuja, R. Predicted high-temperature superconducting state in the hydrogen-dense transition-metal hydride YH₃ at 40 K and 17.7 GPa. Phys. Rev. Lett. 2009, 103, 077002.
- (5) Wang, S.; Mao, H. K.; Chen, X. J.; Mao, W. L. High pressure chemistry in the H₂-SiH₄ system. Proc. Natl. Acad. Sci. 2009, 106, 14763-14767.
- (6) Li, Y.; Gao, G.; Xie, Y.; Ma, Y.; Cui, T.; Zou, G. Superconductivity at ~100 K in dense SiH₄(H₂)₂ predicted by first principles. Proc. Natl. Acad. Sci. 2010, 107, 15708-15711.
- (7) Gao, G.; Oganov, A. R.; Ma, Y.; Wang, H.; Li, P.; Li, Y.; Iitaka, T.; Zou, G. Dissociation of methane under high pressure. J. Chem. Phys. 2010, 133, 144508.
- (8) Gao, G.; Oganov, A. R.; Li, P.; Li, Z.; Wang, H.; Cui, T.; Ma, Y.; Bergara, A.; Lyakhov, A. O.; litaka, T. High-pressure crystal structures and superconductivity of Stannane (SnH₄). Proc. Natl. Acad. Sci. 2010, 107, 1317-1320.
- (9) Li, Y.; Hao, J.; Liu, H.; Tse, J. S.; Wang, Y.; Ma, Y. Pressure-stabilized superconductive yttrium hydrides. Sci. Rep. 2014, 5, 9948-9948.
- (10) Wang, H.; John, S. T.; Tanaka, K.; litaka, T.; Ma, Y. Superconductive sodalite-like clathrate calcium hydride at high pressures. Proc. Natl. Acad. Sci. 2012, 109, 6463-6466.
- (11) Gao, G.; Wang, H.; Bergara, A.; Li, Y.; Liu, G.; Ma, Y. Metallic and superconducting gallane under high pressure. Phys. Rev. B 2011, 84, 064118.
- (12) Cui, W.; Shi, J.; Liu, H.; Yao, Y.; Wang, H.; litaka, T.; Ma, Y. Hydrogen segregation and its roles in structural stability and metallization: silane under pressure. Sci. Rep. 2015, 5, 13039.
- (13) Zhang, Y.; Wang, C.; Zheng, F.; Zhang, P. Quantum molecular dynamics simulations of thermophysical properties of fluid ethane. Phys. Rev. E 2012, 86, 061111.
- Mahdi Davari Esfahani, M.; Wang, Z.; Oganov, A. R.; Dong, H.; Zhu, Q.; Wang, S.; Rakitin, M. S.; Zhou, X.-F. Superconductivity of novel tin hydrides (Sn_nH_m) under pressure. Sci. Rep. 2016, 6, 22873.
- (15) Zhang, S.; Wang, Y.; Zhang, J.; Liu, H.; Zhong, X.; Song, H. F.; Yang, G.; Zhang, L.; Ma, Y. Phase Diagram and High-Temperature Superconductivity of Compressed Selenium Hydrides. Sci. Rep. 2015, 5, 15433.
- (16) Wang, Z.; Wang, H.; John, S. T.; litaka, T.; Ma, Y. Stabilization of H_3^+ in the high pressure crystalline structure of H_n Cl (n = 2-7). Chem. Sci. 2015, 6, 522-526.
- (17) Errea, I.; Calandra, M.; Pickard, C. J.; Nelson, J.; Needs, R. J.; Li, Y.; Liu, H.; Zhang, Y.; Ma, Y.; Mauri, F. High-pressure hydrogen sulfide from first principles: a strongly anharmonic phonon-mediated superconductor. Phys. Rev. Lett. 2015, 114, 157004.
- (18) Drozdov, A.; Eremets, M.; Troyan, I.; Ksenofontov, V.; Shylin, S. Conventional superconductivity at 203 kelvin at high pressures in the sulfur hydride system. Nature 2015, 525, 73-76.
- (19) Einaga, M.; Sakata, M.; Ishikawa, T.; Shimizu, K.; Eremets, M. I.; Drozdov, A. P.; Troyan, I. A.;

Hirao, N.; Ohishi, Y. Crystal structure of the superconducting phase of sulfur hydride. Nature Phys. 2016, 12, 835.

- (20) Duan, D.; Huang, X.; Tian, F.; Li, D.; Yu, H.; Liu, Y.; Ma, Y.; Liu, B.; Cui, T. Pressure-induced decomposition of solid hydrogen sulfide. Phys. Rev. B 2015, 91, 180502.
- (21) Duan, D.; Liu, Y.; Tian, F.; Li, D.; Huang, X.; Zhao, Z.; Yu, H.; Liu, B.; Tian, W.; Cui, T. Pressure-induced metallization of dense (H₂S)₂H₂ with high-T_c superconductivity. Sci. Rep. 2014, 4, 6968.
- (22) Howie, R. T.; Narygina, O.; Guillaume, C. L.; Evans, S.; Gregoryanz, E. High-pressure synthesis of lithium hydride. Phys. Rev. B 2012, 86, 064108.
- (23) Kuno, K.; Matsuoka, T.; Nakagawa, T.; Hirao, N.; Ohishi, Y.; Shimizu, K.; Takahama, K.; Ohta, K.; Sakata, M.; Nakamoto, Y. Heating of Li in hydrogen: possible synthesis of LiH_x. High Pressure Res. 2015, 35, 16-21.
- Struzhkin, V. V.; Kim, D. Y.; Stavrou, E.; Muramatsu, T.; Mao, H. K.; Pickard, C. J.; Needs, R. J.;
 Prakapenka, V. B.; Goncharov, A. F. Synthesis of sodium polyhydrides at high pressures. Nat.
 Commun. 2016, 7, 12267.
- (25) Pépin, C.; Loubeyre, P.; Occelli, F.; Dumas, P. Synthesis of lithium polyhydrides above 130 GPa at 300 K. Proc. Natl. Acad. Sci. 2015, 112, 7673-7676.
- (26) Zurek, E.; Hoffmann, R.; Ashcroft, N.; Oganov, A. R.; Lyakhov, A. O. A little bit of lithium does a lot for hydrogen. Proc. Natl. Acad. Sci. 2009, 106, 17640-17643.
- (27) Mehl, M. J.; Finkenstadt, D.; Dane, C.; Hart, G. L.; Curtarolo, S. Finding the stable structures of $N_{1-x}W_x$ with an ab initio high-throughput approach. Phys. Rev. B 2015, 91, 184110.
- (28) Lv, J.; Wang, Y.; Zhu, L.; Ma, Y. Predicted novel high-pressure phases of lithium. Phys. Rev. Lett. 2011, 106, 015503.
- (29) Li, Y.; Wang, Y.; Pickard, C. J.; Needs, R. J.; Wang, Y.; Ma, Y. Metallic icosahedron phase of sodium at terapascal pressures. Phys. Rev. Lett. 2015, 114, 125501.
- (30) Geng, H. Y.; Hoffmann, R.; Wu, Q. Lattice stability and high-pressure melting mechanism of dense hydrogen up to 1.5 TPa. Phys. Rev. B 2015, 92, 104103.
- (31) Geng, H. Y.; Wu, Q. Predicted reentrant melting of dense hydrogen at ultra-high pressures. Sci. Rep. 2016, 6, 36745.
- (32) McMinis, J.; Clay III, R. C.; Lee, D.; Morales, M. A. Molecular to Atomic Phase Transition in Hydrogen under High Pressure. Phys. Rev. Lett. 2015, 114, 105305.
- (33) Wang, Y.; Lv, J.; Zhu, L.; Ma, Y. Crystal structure prediction via particle-swarm optimization. Phys. Rev. B 2010, 82, 094116.
- (34) Wang, Y.; Lv, J.; Zhu, L.; Ma, Y. CALYPSO: A method for crystal structure prediction. Comput. Phys. Commun. 2012, 183, 2063-2070.
- (35) Dion, M.; Rydberg, H.; Schröder, E.; Langreth, D. C.; Lundqvist, B. I. Van der Waals density functional for general geometries. Phys. Rev. Lett. 2004, 92, 246401.
- (36) Yan, X.; Chen, Y.; Kuang, X.; Xiang, S. Structure, stability, and superconductivity of new Xe–H compounds under high pressure. J. Chem. Phys. 2015, 143, 124310.
- (37) Peng, F.; Yao, Y.; Liu, H.; Ma, Y. Crystalline LiN₅ predicted from first-principles as a possible high-energy material. J. Phys. Chem. Lett. 2015, 6, 2363-2366.
- (38) Hermann, A.; Schwerdtfeger, P. Xenon Suboxides Stable under Pressure. J. Phys. Chem. Lett. 2014, 5, 4336-4342.
- (39) Shamp, A.; Zurek, E. Superconducting High-Pressure Phases Composed of Hydrogen and

Iodine. J. Phys. Chem. Lett. 2015, 6, 4067-4072.

- (40) Liu, H.; Naumov, I. I.; Hemley, R. J. Dense Hydrocarbon Structures at Megabar Pressures. J. Phys. Chem. Lett. 2016, 4218-4222.
- (41) Yan, X.; Chen, Y.; Xiang, S.; Kuang, X.; Bi, Y.; Chen, H. High-temperature- and high-pressure-induced formation of the Laves-phase compound Xe₂S. Phys. Rev. B 2016, 93, 214112.
- (42) Blöchl, P. E. Projector augmented-wave method. Phys. Rev. B 1994, 50, 17953.
- (43) Kresse, G.; Furthmüller, J. Efficient iterative schemes for *ab initio* total-energy calculations using a plane-wave basis set. Phys. Rev. B 1996, 54, 11169.
- (44) Bader, R. F. Atoms in molecules. Accounts. Chem. Res. 1985, 18, 9-15.
- (45) Henkelman, G.; Arnaldsson, A.; Jónsson, H. A fast and robust algorithm for Bader decomposition of charge density. Comp. Mater. Sci. 2006, 36, 354-360.
- (46) Tang, W.; Sanville, E.; Henkelman, G. A grid-based Bader analysis algorithm without lattice bias. J. Phys.: Condens. Matter 2009, 21, 084204.
- (47) Togo, A.; Oba, F.; Tanaka, I. First-principles calculations of the ferroelastic transition between rutile-type and CaCl₂-type SiO₂ at high pressures. Phys. Rev. B 2008, 78, 134106.
- (48) Pickard, C. J.; Needs, R. *Ab initio* random structure searching. J. Phys.: Condens. Matter 2011, 23, 053201.
- (49) Hooper, J.; Zurek, E. High Pressure Potassium Polyhydrides: A Chemical Perspective. J. Phys. Chem. C 2012, 116, 13322-13328.
- (50) Hooper, J.; Zurek, E. Rubidium polyhydrides under pressure: emergence of the linear H₃ species. Chem. Eur. J 2012, 18, 5013-5021.
- (51) Shamp, A.; Hooper, J.; Zurek, E. Compressed cesium polyhydrides: Cs⁺ sublattices and H₃⁻ three-connected nets. Inorg. Chem. 2012, 51, 9333-9342.
- (52) Hooper, J.; Zurek, E. Lithium Subhydrides under Pressure and Their Superatom-like Building Blocks. ChemPlusChem 2012, 77, 969-972.
- (53) Baettig, P.; Zurek, E. Pressure-stabilized sodium polyhydrides: NaH_n (*n*> 1). Phys. Rev. Lett. 2011, 106, 237002.
- (54) Grochala, W.; Hoffmann, R.; Feng, J.; Ashcroft, N. W. The chemical imagination at work in very tight places. Angew. Chem. Int. Edit. 2007, 46, 3620-3642.
- (55) Chen, Y.; Chen, X.; Wu, Q.; Geng, H.; Yan, X.; Wang, Y.; Wang, Z. Compression and phase diagram of lithium hydrides at elevated pressures and temperatures by first-principles calculation. J. Phys. D: Appl. Phys. 2016, 49, 355305.
- (56) Lebègue, S.; Alouani, M.; Arnaud, B.; Pickett, W. Pressure-induced simultaneous metal-insulator and structural-phase transitions in LiH: A quasiparticle study. Europhys. Lett. 2003, 63, 562.
- (57) Xie, Y.; Li, Q.; Oganov, A. R.; Wang, H. Superconductivity of lithium-doped hydrogen under high pressure. Acta. Crystallogr. C: Struc. Chem. 2014, 70, 104-111.
- (58) Shishkin, M.; Marsman, M.; Kresse, G. Accurate quasiparticle spectra from self-consistent GW calculations with vertex corrections. Phys. Rev. Lett. 2007, 99, 246403.
- (59) Shishkin, M.; Kresse, G. Self-consistent GW calculations for semiconductors and insulators. Phys. Rev. B 2007, 75, 235102.
- (60) Fuchs, F.; Furthmüller, J.; Bechstedt, F.; Shishkin, M.; Kresse, G. Quasiparticle band structure based on a generalized Kohn-Sham scheme. Phys. Rev. B 2007, 76, 115109.

- (61) Shishkin, M.; Kresse, G. Implementation and performance of the frequency-dependent GW method within the PAW framework. Phys. Rev. B 2006, 74, 035101.
- (62) Lazicki, A.; Loubeyre, P.; Occelli, F.; Hemley, R. J.; Mezouar, M. Static compression of LiH to 250 GPa. Phys. Rev. B 2012, 85, 054103.
- (63) Singh, R.; Azadi, S.; Kühne, T. D. Anharmonicity and finite-temperature effects on the structure, stability, and vibrational spectrum of phase III of solid molecular hydrogen. Phys. Rev. B 2014, 90, 014110.
- (64) Azadi, S.; Foulkes, W. Fate of density functional theory in the study of high-pressure solid hydrogen. Phys. Rev. B 2013, 88, 014115.
- (65) Loubeyre, P.; Le Toullec, R.; Hanfland, M.; Ulivi, L.; Datchi, F.; Hausermann, D. Equation of state of ⁷LiH and ⁷LiD from x-ray diffraction to 94 GPa. Phys. Rev. B 1998, 57, 10403.
- (66) Pickard, C. J.; Needs, R. J. Structure of phase III of solid hydrogen. Nature Phys. 2007, 3, 473-476.

SUPPORTING INFORMATION

Prediction of Stable Ground-State Lithium Polyhydrides under

High Pressures

Yangmei Chen,^{1, 2} Hua Y. Geng,^{1, *} Xiaozhen Yan,^{1,2,3} Yi Sun,¹ Qiang Wu,^{1, *} and Xiangrong Chen^{2, *}

¹National Key Laboratory of Shock Wave and Detonation Physics, Institute of Fluid Physics, CAEP; P.O. Box 919-102, Mianyang, Sichuan, People's Republic of China, 621900

²Institute of Atomic and Molecular Physics, College of Physical Science and Technology, Sichuan University, Chengdu, Sichuan, People's Republic of China, 610065

³School of Science, Jiangxi University of Science and Technology, Ganzhou, Jiangxi, People's Republic of China, 341000

*Correspondence should be addressed to Hua Y. Geng, Qiang Wu, and Xiangrong Chen (s102genghy@caep.cn, wuqianglsd@163.com, xrchen@scu.edu.cn)

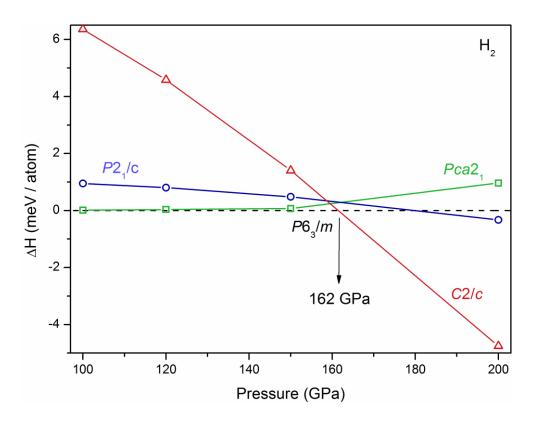


Figure S1. Phase transitions in solid H₂ calculated with the vdW-DF functional at 100-200 GPa (seeing ref. 26 for beyond 200 GPa). The transition pressure ($P6_3/m \rightarrow C2/c$) is at around 162 GPa.

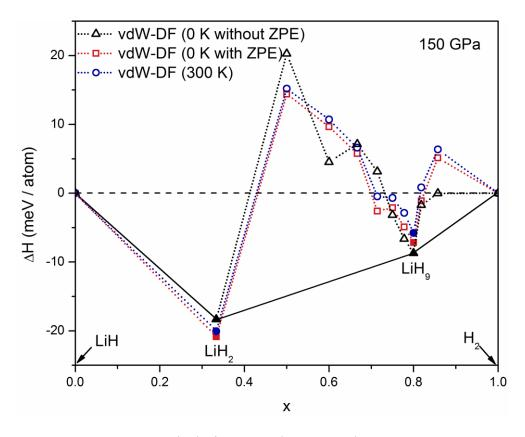


Figure S2. Formation enthalpies (Δ H) of solid LiH_n (n = 2-10, 13) with respect to decomposition

into LiH and H₂ calculated using the vdW-DF functional at 150 GPa (with and without zero-point energies (ZPE)), and the Gibbs free energy of formation of LiH_n at 300 K, respectively. The abscissa x is the fraction of H₂ in the structures, and the filled symbols represent the stable ground-state compounds under the corresponding pressure.

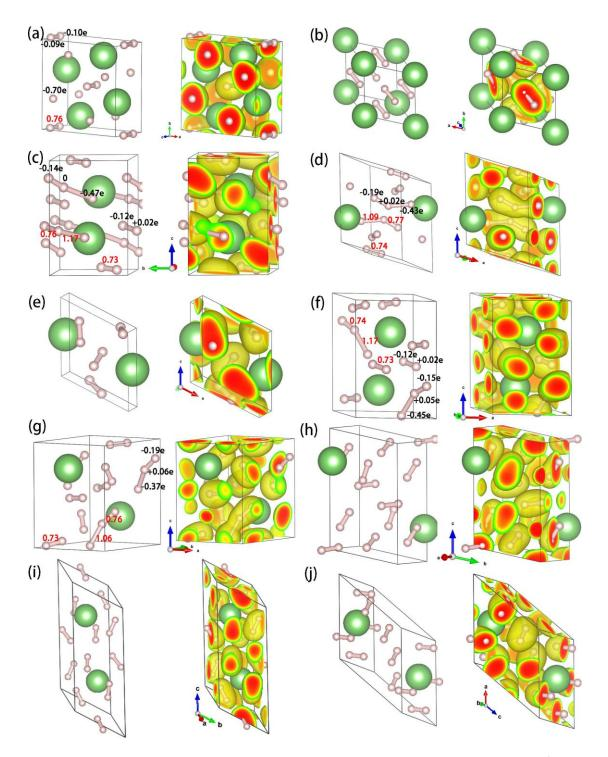


Figure S3. Structures and electron localization functions (isosurface = 0.5) of (a) LiH₂ (P4/mbm,

150 GPa), (b) LiH₆ (*R*-3*m*, 150 GPa), (c) LiH₇ (*P*-1(1), 150 GPa), (d) LiH₇ (*P*-1(2), 200 GPa), (e) LiH₈ (*I*422, 150 GPa) (f) LiH₉ (*Cmc*2₁, 150 GPa), (g) LiH₉ (*Cc*, 190 GPa), (h) LiH₉ (*P*-1, 210 GPa), (i) LiH₁₀ (*C*2/c, 200 GPa) and (j) LiH₁₆ (*I*4₂*m*, 150 GPa), respectively.

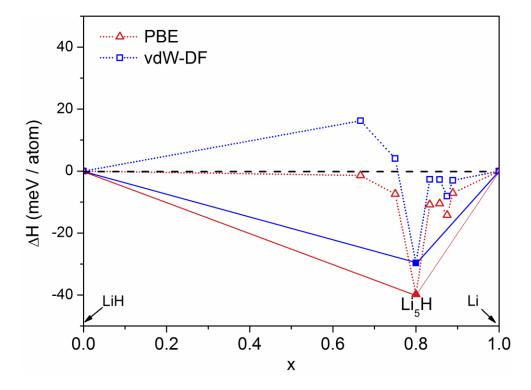


Figure S4. Formation enthalpies (Δ H) of Li_nH (n =3-9) with respect to the decomposition into Li and LiH using the vdW-DF and PBE density functionals at 90 GPa for the structures reported by Hooper *et al.*⁵² The abscissa *x* is the fraction of LiH in the structures, and the filled symbols located on the convex hull (solid lines) represent stable species against any type of decomposition. It is evident the vdW-DF reduces the formation enthalpy of Li₅H, but doesn't change the relative phase stability.

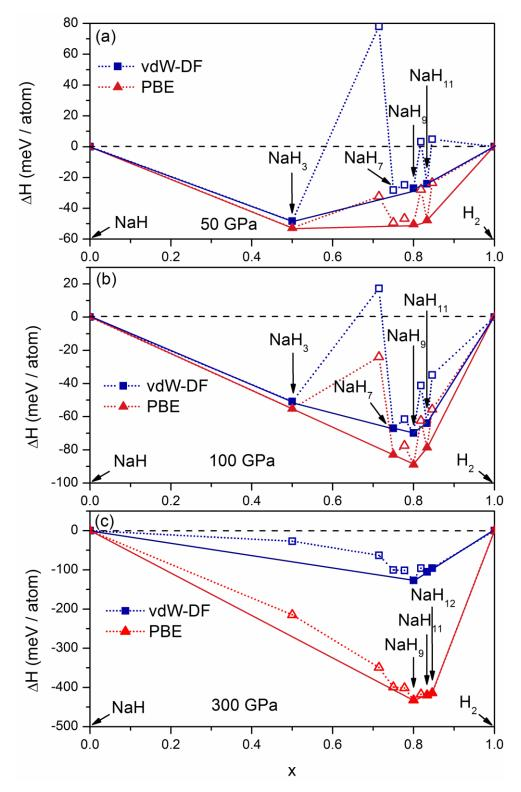
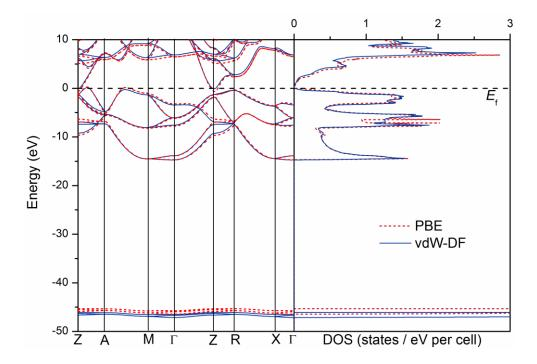


Figure S5. Formation enthalpies (Δ H) of NaH_x (x = 3, 6-12) with respect to the decomposition into NaH and H₂ using the vdW-DF and PBE density functionals for the structures reported in Ref. 24 and 53 at (a) 50 GPa, (b) 100 GPa, and (c) 300 GPa, respectively. The abscissa x is the fraction of H₂ in the structures, and the filled symbols located on the convex hull (solid lines) represent stable species against any type of decomposition. It can be seen that van der Waals interaction becomes



important at high pressures, though it still keeps the relative phase stability of PBE.

Figure S6. Energy band structures and density of states calculated by the vdW-DF (blue solid lines) and PBE (dashed lines in red) functionals for LiH₂ at 150 GPa for their respectively optimized structure. The horizontal dashed line indicates the Fermi level.

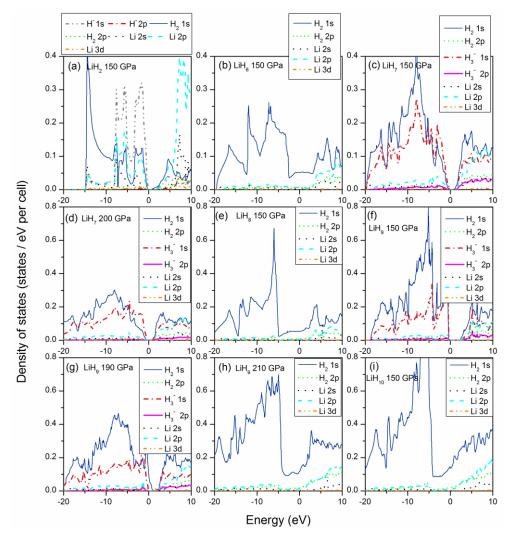


Figure S7. Total and projected density of states (DOS) of (a) LiH_2 (*P4/mbm*, 150 GPa), (b) LiH_6 (*R*-3*m*, 150 GPa), (c) LiH_7 (*P*-1(1), 150 GPa), (d) LiH_7 (*P*-1(2), 200 GPa) (e) LiH_8 (*I*422, 150 GPa), (f) LiH_9 (*Cmc*2₁, 150 GPa), (g) LiH_9 (*Cc*, 190 GPa), (h) LiH_9 (*P*-1, 210 GPa), and (i) LiH_{10} (*C*2/*c*, 150 GPa) calculated using the vdW-DF functional. The Fermi-level is at zero.

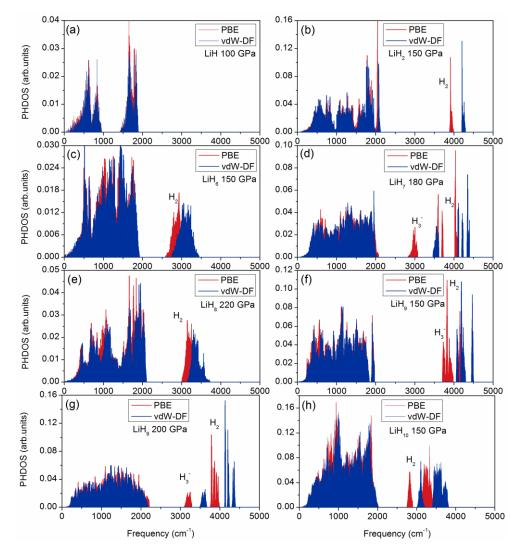


Figure S8. The phonon density of states (PHDOS) of (a) LiH (*Fm*-3*m*, 100 GPa), (b) LiH₂ (*P4/mbm*, 150 GPa), (c) LiH₆ (*R*-3*m*, 150 GPa), (d) LiH₇ (*P*-1(2), 180 GPa), (e) LiH₈ (*I*422, 220 GPa), (f) LiH₉ (*Cmc*2₁, 150 GPa), (g) LiH₉ (*Cc*, 200 GPa), and (h) LiH₁₀ (*C*2/*c*, 150 GPa) calculated using the PBE (red) and vdW-DF (blue) functionals, respectively. Both functionals yield almost the identical low frequency (<2500 cm⁻¹) phonon spectra. The frequencies of the vibron modes at the high-frequency regime (>2500 cm⁻¹) depend strongly on the choice of the exchange-correlation functional.

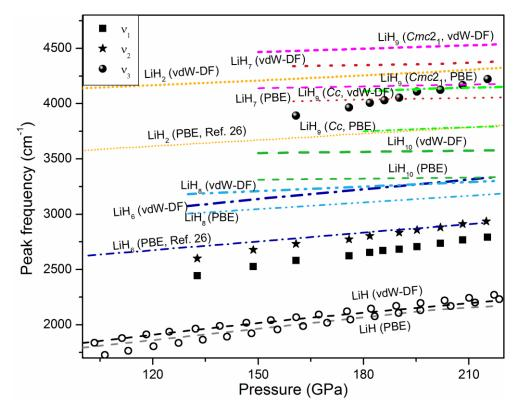


Figure S9. Selected vibron frequencies of insulating LiH (*Fm*-3*m*), LiH₂ (*P4/mbm*), LiH₇ (*P*-1(2)), and LiH₉ (*Cmc*2₁ and *Cc*), as well as the metallic LiH₆ (*R*-3*m*), LiH₈ (*I*422), and LiH₁₀ (*C*2/*c*) calculated with the vdW-DF and PBE functional, respectively. The experimental vibron frequencies v_1 , v_2 , and v_3 are from Ref. 24. The longitudinal and transverse optical (LO-TO) modes at the *X* point of solid LiH as reported in Ref. 62 are also displayed (open circles).

LiHn		H-H (Å)			Li-H (Å)			Li-Li (Å)	
150 GPa	PBE	vdW-DF	Error	PBE	vdW-DF	Error	PBE	vdW-DF	Error
			(%)			(%)			(%)
LiH ₂	0.762	0.734	3.8	1.500	1.508	-0.5	1.797	1.801	-0.2
LiH ₆	0.822	0.795	3.4	1.617	1.627	-0.6	2.569	2.589	-0.8
LiH ₇	0.764	0.734	4.1	1.513	1.520	-0.5	2.240	2.258	-0.8
LiH ₈	0.809	0.784	3.2	1.517	1.527	-0.7	2.915	2.967	-1.8
LiH ₉	0.747	0.720	3.7	1.503	1.513	-0.7	2.407	2.433	-1.1

Auxiliary Table S1. The shortest bond length in LiH_n (n = 2, 6-10) at 150 GPa and their relative errors in PBE results with respect to those of the vdW-DF functional.

LiH ₁₀ 0.790 0.763 3.5 1.516 1.521 -0.3 2.960 3.034	-2.4
--	------

NaH _x	H-H (Å)			Na-H (Å)			Na-Na (Å)		
50 GPa	PBE	vdW-DF	Error (%)	PBE	vdW-DF	Error	PBE	vdW-DF	Error
						(%)			(%)
NaH ₆	0.754	0.751	0.4	1.914	1.959	-2.3	2.817	2.971	-5.2
NaH ₇	0.757	0.734	3.1	1.900	1.912	-0.6	2.951	2.998	-1.6
NaH_8	0.756	0.734	3.0	1.904	1.909	-0.3	3.072	3.156	-2.7
NaH ₉	0.760	0.734	3.5	1.954	1.964	-0.5	3.068	3.145	-2.4
NaH_{10}	0.764	0.734	4.1	2.045	2.063	-0.9	3.294	3.333	-1.2
NaH_{11}	0.753	0.731	3.0	1.956	1.975	-1.0	3.526	3.569	-1.2
NaH ₁₂	0.757	0.740	2.3	1.954	1.976	-1.1	3.380	3.399	-0.6

Auxiliary Table S2. The shortest bond length in NaH_x (x = 6-12) at 50 GPa and their relative errors in PBE results with respect to those of the vdW-DF functional.

Auxiliary Table S3. Lattice parameters of the primitive cell of LiH_n (n = 2, 6-10) at 150 GPa optimized by using the PBE and vdW-DF functional, respectively.

Phase	Space group	Lattice parameters	Lattice parameters
		PBE	vdW-DF
LiH ₂	P4/mbm	a = b = 4.087 Å	a = b = 4.115 Å
		c = 1.961 Å	c = 1.967 Å
		$\alpha = \beta = \gamma = 90.000^{\circ}$	$\alpha = \beta = \gamma = 90.000^{\circ}$
LiH ₆	R-3m	a = b= c = 2.569 Å	a = b= c = 2.589 Å
		α = β = γ =74.987⁰	α = β = γ =75.084⁰
LiH ₇	<i>P</i> -1	a = 3.111 Å	a = 3.124 Å
		b = 3.127 Å	b = 3.158 Å
		c = 4.352 Å	c = 4.418 Å
		α = 94.804°	α = 94.981º
		β = 73.305°	β = 72.895⁰

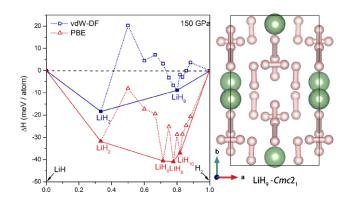
		γ = 118.896º	γ = 118.583º
LiH ₈	1422	a = b = c= 2.959 Å	a = b = c = 2.967 Å
		α = 103.758º	α = 103.669º
		β = γ = 112.729º	$\beta = \gamma = 112.448^{\circ}$
LiH9	Cmc2 ₁	a = b = 3.256 Å	a = b = 3.291 Å
		c = 4.649 Å	c = 4.694 Å
		$\alpha = \beta = 90.000^{\circ}$	$\alpha = \beta = 90.000^{\circ}$
		γ = 118.887º	γ = 118.858º
LiH ₁₀	<i>C</i> 2/c	a = b = 3.065 Å	a = b = 3.071 Å
		c = 6.830 Å	c = 6.985 Å
		α = β = 119.029º	α = β = 118.986°
		γ = 60.443°	γ = 61.347 ⁰

Auxiliary Table S4. Structure details of the conventional unit cell of LiH_n (n = 2, 6-10) obtained using the vdW-DF functional.

Phase	Pressure (GPa)	Space group	Lattice parameters	Atomic coordinates
LiH ₂	150	P4/mbm	a = b = 4.115 Å	H1(4e) 0.0000 0.0000 0.3135
			c = 1.967 Å	H2(4g) 0.8509 0.6490 0.0000
			$\alpha = \beta = \gamma = 90.000^{\circ}$	Li(4h) 0.8453 0.3453 0.5000
LiH ₆	150	R-3m	a = b = c =2.589 Å	H(6h) -0.9334 -0.4253 -0.4253
			$\alpha = \beta = \gamma = 75.084^{\circ}$	Li(1a) 0.0000 0.0000 0.0000
LiH ₇	150	<i>P</i> -1	a = 3.124 Å	H1(2i) 0.9235 0.9800 0.1552
			b = 3.158 Å	H2(2i) 0.6086 0.8858 0.5884
			c = 4.418 Å	H3(2i) 0.5268 0.2110 0.0204
			α = 94.981 º	H4(2i) 0.1560 0.9059 0.3791
			β = 72.895⁰	H5(2i) 0.1422 0.8383 0.7611
			γ = 118.583º	H6(2i) 0.2505 0.5634 0.9683
				H7(2i) 0.8387 0.5295 0.3380
				Li(2i) 0.3632 0.5472 0.3041

LiH ₇	200	<i>P</i> -1	a = 3.039 Å	H1(2i) 0.9841 0.7061 0.3294
			b = 3.070 Å	H2(2i) 0.5776 0.0313 0.2073
			c = 4.285 Å	H3(2i) 0.9281 0.3057 0.9681
			α = 108.962º	H4(2i) 0.3044 0.7103 0.0293
			β = 107.153º	H5(2i) 0.5817 0.7192 0.3818
			γ = 60.606º	H6(2i) 0.6419 0.2946 0.5770
				H7(2i) 0.3757 0.2700 0.1670
				Li(2i) 0.9822 0.8142 0.6934
LiH ₈	150	1422	a = b = 3.299 Å	H(16k) 0.3739 -0.2095 0.3428
			c = 3.666º	Li(2b) 0.0000 0.0000 0.5000
			$\alpha = \beta = \gamma = 90.000^{\circ}$	
LiH ₉	150	<i>Cmc</i> 2 ₁	a = 3.347 Å	H1(8b) 0.7598 -0.1614 -0.9082
			b = 5.667 Å	H2(8b) 0.7672 0.0354 -0.4436
			c = 4.694 Å	H3(8b) 0.6074 -0.3272 -0.1152
			$\alpha = \beta = \gamma = 90.000^{\circ}$	H4(4a) 0.5000 0.4048 -0.2709
				H5(4a) 0.5000 0.1616 -0.0025
				H6(4a) 0.5000 0.2884 -0.2001
				Li(4a) 0.5000 0.0567 -0.7061
LiH9	190	Сс	a = 3.184 Å	H1(4a) -0.9718 -0.1325 -0.7764
			b = 5.572 Å	H2(4a) -0.6324 0.0649 -0.8454
			c = 5.575 Å	H3(4a) -0.8940 -0.0832 -0.6365
			α = γ= 90.000º	H4(4a) -0.1027 0.0668 -0.9548
			β = 125.202º	H5(4a) -0.3311 -0.1160 -0.4712
				H6(4a) -0.6188 0.1176 -0.5526
				H7(4a) -0.3479 -0.0920 -0.2285
				H8(4a) -0.0176 0.1592 -0.5298
				H9(4a) -0.4028 -0.1954 -0.0159
				Li(4a) -0.4686 -0.1989 -0.7592
LiH ₉	210	<i>P</i> -1	a = 2.909 Å	H1(2i) 0.3962 0.8838 0.6905

			b = 2.989 Å	H2(2i) 0.5314 0.9452 0.1630
			c = 5.206 Å	H3(2i) 0.4394 0.5192 0.8493
			α = 102.937º	H4(2i) 0.8424 0.5005 0.7664
			β = 92.369º	H5(2i) 0.0974 0.5533 0.3769
			γ = 117.981º	H6(2i) 0.2801 0.3564 0.5682
				H7(2i) 0.7381 0.4298 0.0595
				H8(2i) 0.3677 0.1471 0.5268
				H9(2i) 0.9470 0.1022 0.0237
_				Li(2i) 0.9476 0.0158 0.7281
LiH ₁₀	150	C2/c	a = 5.283 Å	H1(8f) -0.9514 -0.7058 -1.5528
			b = 3.134 Å	H2(8f) -0.9087 -0.2054 -1.1327
			c = 6.985 Å	H3(8f) -0.8215 -0.8986 -1.3448
			$\alpha = \gamma = 90.000^{\circ}$	H4(8f) -0.8032 -0.7294 -0.9774
			β = 124.293º	H5(8f) -0.2397 -0.9585 -0.2811
				Li(4e) -0.5000 -0.8537 -0.7500



Formation enthalpies (Δ H) of solid LiH_n (n = 2-11, 13, 16) with respect to decomposition into LiH and H₂ using the vdW-DF and PBE functionals at 150 GPa, and the schematic depiction of the Cmc2₁ structure of LiH₉ at 150 GPa.