Eliminating Tight Coupling using Subscriptions Subgrouping in Structured Overlays

Muhammad Shafique Alumni Carleton University Ottawa Canada idresi@protonmail.com

ABSTRACT

Advertisements and subscriptions are *tightly coupled* to generate publication routing paths in content-based publish/subscribe systems. Tight coupling requires instantaneous updates in routing tables to generate alternative paths which prevents offering scalable and robust dynamic routing in cyclic overlays when link congestion is detected. We propose, OctopiA, first distributed publish/subscribe system for content-based inter-cluster dynamic routing using purposebuilt structured cyclic overlays. OctopiA uses a novel concept of subscription subgrouping, which divides subscriptions into disjoint sets called subscription subgroups. The purpose-built structured cyclic overlay is divided into identical clusters where subscriptions in each subgroup are broadcast to an exclusive cluster. Our advertisement and subscription forwarding algorithms use subscription subgrouping to eliminate tight coupling to offer *inter-cluster* dynamic routing without requiring updates in routing tables. Experiments on a cluster testbed with real world data show that OctopiA reduces the number of saved advertisements in routing tables by 93%, subscription broadcast delay by 33%, static and dynamic publication delivery delays by 25% and 54%, respectively.

1 INTRODUCTION

Content-based Publish/Subscribe (pub/sub) systems provide asynchronous dissemination of data in event-based distributed applications [13]. A publisher publishes the data in form of publication, while a subscriber registers its interest in form of a subscription to receive publications of interest [6][10]. In broker-based pub/sub systems, a dedicated overlay network formed by a set of brokers, is used to connect publishers and subscribers anonymously. Pub/sub is an active research area that attracts attention from industry [9, 12, 15, 16, 21, 29] and academia [2-4, 8, 18, 18-20, 24, 26, 28, 30]. In advertisement-based pub/sub systems, a publisher first broadcasts an advertisement message about the data it wants to publish. The advertisement is saved in Subscription Routing Table (SRT) at each broker to form an advertisement-tree rooted at the publisher. To form publication routing paths, a subscription is forwarded in reverse direction to brokers that forwarded advertisements matching that subscription. Subscriptions are saved in Publication Routing Table (PRT) [6, 10] (in rest of this paper, an advertisement-based pub/sub system is referred to as pub/sub).

Tight coupling indicates that an advertisement and matching subscription have to be saved in routing tables of the *same* broker to generate publication routing paths. A subscription has to be reissued when tree of the matching advertisement changes (or the advertisement is reissued) for some reason. Most pub/sub systems use acyclic topologies which provide a single routing path between a pair of publisher and subscriber. This offers limited flexibility to deal with

network condition like link congestion. Multiple paths may be available in a cyclic overlay, only one path at a time can be used for content-based routing with almost no support for dynamic routing [6]. We argue that tight coupling requires instantaneous updates in routing tables to generate new routing paths to avoid congested links in cyclic overlays [17]. Updates in routing tables generate extra traffic, cause message loss, and impede in-broker processing thus unsuitable for large networks and delay sensitive applications. Pub/sub systems that use cyclic overlays face additional challenges. (i) API calls create a large number of updates in routing tables because there are no covering techniques available for cyclic overlays - subscribe or unsubscribe calls require adding or removing the corresponding subscription in all PRTs, which may cause severe congestion [5, 7]. The worst impact is expected when a publisher calls unadvertise and not only the corresponding advertisement has to be removed from all SRTs but subscription-trees of the matching subscriptions may also be removed or pruned. (ii) An advertisement has to be unique identified to avoid message loops. (iii) Advertisement broadcast generates extra Inter-broker Message (IMs) to detect and discard duplicates. (iv) Generating routing paths of minimum lengths is difficult, and to the best of our knowledge, never addressed before (cf. Sec. 2). Indeed, a new architecture is needed to address current research challenges in pub/sub systems that use cyclic overlay.

We introduce OctopiA, a distributed pub/sub system, which offers inter-cluster dynamic routing by eliminating tight coupling. OctopiA is based on a novel concept called Subscription Subgrouping (or Subgrouping), which creates disjoint subsets of subscriptions, where each subset is known as Subscription Subgroup (or Subgroup) (cf. Sec. 5). Subgrouping requires that each subgroup should have distinct subscriptions. For example, for subgroups S1 and S2, there exists no subscription s such that $s \in S_1 \cap S_2$. To realize subgrouping, OctopiA leverages a new Structured Cyclic Overlay Topology (SCOT) to formulate clusters of brokers where the number of clusters is equal to the number of subgroups. A cluster-level subscription broadcast algorithm forwards subscriptions in a subgroup to brokers in a cluster. Advertisements are forwarded to a set of brokers, called a region, and create advertisement-trees of length 1 (these patterns of subscription and advertisement forwarding eliminate tight coupling). OctopiA does not assign identifications to advertisements and generates no extra IMs. Since subscriptions in a subgroup are confined to one cluster, subscribe or unsubscribe calls generate updates in routing tables of brokers of only one cluster without effecting network traffic in other clusters. Similarly, advertise or unadvertise generate updates in routing tables of only one region without effecting network traffic in other regions. This pattern of forwarding subscription and advertisement improves throughput of a pub/sub in face of concurrent churn events. As subscriptions are confined to only one cluster, inter-cluster publication routing may generate

false positives because some clusters may receive publications but have no interested subscribers. An added novelty in OctopiA is the use of a bit–vector to eliminate *false positives*.

This paper makes the following contributions. Sec. 2 provides details of background issues in pub/sub systems that use cyclic overlays. Sec. 3 provides a comprehensive overview of the Structured Cyclic Overlay Topology (SCOT) used by OctopiA. Additional structural properties induced in SCOT to offer dynamic routing are discussed in Sec. 4. The novel concept of Subscription Subgrouping is discussed in Sec. 5. Advertisement and subscription broadcast algorithms in clustered SCOT are discussed in Sec. 6 and 7, respectively. Sec. 8 presents our bit–vector (or Cluster Index Vector) mechanism to avoid false positives. Algorithms for static and intercluster dynamic routing of publications are discussed in Sec. 9. Evaluation and comparison with identification–based (or TID–based [22]) state–of–the–art is presented in Sec. 10.

2 BACKGROUND ISSUES

This section describes issues related to handling message loops or cycles in pub/sub systems.

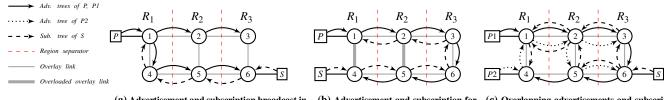
Advertisement-tree Identification: Cycles generate duplicate advertisements, subscriptions, and publications and it is important to detect and discard them. In the advertisement broadcast, each broker saves the advertisement in the form of {*advertisement, lasthop*} tuple where the lasthop indicates the last sender (publisher or broker). Fig. 1(a) shows that Broker 5 may receive the advertisement of P twice from brokers 4 and 2, which generates cycles [22]. To resolve this issue, the host brokers of publishers assign a *Unique Identification (UI)* to each advertisement, which is used by other brokers to detect duplicates [5, 17, 22]. In Fig. 1(a), broker 5 discards the advertisement of P when received from broker 2 (assuming that it has already received the advertisement from broker 4). UIs require extra in-broker processing, increase delivery delays and payload of messages [22].

Extra Inter–broker Messages (IMs): Similar to duplicates in the previous issue in Fig. 1(a), Broker 6 discards the duplicate when received from Broker 3. This indicates that despite using UIs, extra IMs still generate to detect duplicates. The number of these extra IMs could be 80% of the total network traffic generated in advertisement broadcast [22]. This considerably effects the network performance when churn rate of publishers is high.

Advertisement–tree Length: In an acyclic overlay, advertisement broadcast generates a unique advertisement–tree even if the advertisement is issued multiple times (after calling unadvertise from the same broker). Advertisement broadcast in cyclic overlays is an uncontrolled process, which selects the first available link (or broker) as the next destination. This may generate advertisement– trees of larger lengths when load on the links and brokers is uneven. Multiple advertisement calls from the same broker may generate multiple advertisement–trees with different lengths. To the best of our knowledge, no advertisement broadcast algorithm exists that guarantees advertisement–trees of shortest lengths. An overlay link in this paper is represented as l(source, destination), where the source identifies message sending broker and the destination represents the message receiving broker. As Fig. 1(b) shows that the length of the advertisement–tree of P is twice of the length in Fig. 1(a). This is due to uneven load on the overlay links l(1,4) and l(2,5) at the time P issued the advertisement. Broker 5 receives the advertisement from Broker 6 and discards a duplicate when received from Broker 2. Similarly, Broker 4 discards a duplicate received from Broker 1 (assuming that it has already received the same advertisement from Broker 5). Length of the publication routing path (or the subscription-tree) in this case is also larger than Fig. 1(a). Although P and S are hosted by brokers of R_1 , each publication is processed by brokers in the other two regions to reach Broker 4. This indicates that control over length of the advertisement-tree can reduce publication delay. Hop count to generate shortest advertisement-trees is not a suitable method because it can generate large number of updates in subscription-trees if the advertisement with least hop count is received as duplicate. Ideally, an advertisement-tree should always has the shortest length, even if some links have high loads when the advertisement is issued.

Binding UI: A subscription is bounded to UI of a matching advertisement to avoid cycles in publications routing [22]. A subscription may be bounded to more than one UIs depending on the number of matching advertisements. A broker may receive multiple copies of the same subscription bounded with multiple UIs and coming from different paths. This particular case is explained in Fig. 1(c), where S is interested in publications from P1, and P2. The subscription of S, which is received twice by Broker 2 from the last hops (Broker 3 and Broker 5), bound to UIs of advertisements of P1 and P2. Each publication has to carry UI of the corresponding advertisement–tree for routing to the next destination [22].

Single Routing Path: Only one path activated by the advertisement and subscription is available for routing publications, which poses a serious challenge in offering dynamic routing. A naive approach would suggest generating alternative routing paths instantaneously, however, this requires a large number of updates in routing tables to alter advertisement- and subscription-trees [6, 17]. In Fig. 1(a), if the link $l\langle 1,4 \rangle$ becomes unavailable, alternative routing paths can be created by removing the link $l\langle 1,4\rangle$, and adding the link $l\langle 2,5\rangle$ or l(3,6) in the advertisement-tree. This requires calling *unadver*tise to eliminate the current advertisement-tree and then generating the desired advertisement-tree using some controlled advertisement broadcast algorithm which is complex for cyclic overlays. In parallel to this, S should be informed to unsubscribe and resubscribe to receive publications from P. The whole process of removing old and adding new links requires updates in SRTs and PRTs, which is inefficient for large network settings. Dynamic routing is also supported using overlapping advertisement-trees [22]. In Fig. 1(c), advertisement-trees of P1 and P2 overlap at Broker 2, which indicates that Broker 2 can select least loaded link from $l\langle 2,3 \rangle$ and $l\langle 2,5\rangle$ to forward a publication from P1 or P2 (recall that subscription of S matches with advertisements of P1 and P2). However, this approach requires overlapping advertisement-trees, which are not always possible because subscribers and publishers are anonymous to each other. A dynamically selected path may not have more brokers with overlapping advertisement-trees. In the above example, only one broker can support dynamic routing while a number of brokers have to save the subscription twice [22].



(a) Advertisement and subscription broadcast in a cyclic overlay when load on the overlay links is normal.

(b) Advertisement and subscription forwarding when the links $l\langle 2,5\rangle$ and $l\langle 3,6\rangle$ are congested.

(c) Overlapping advertisements and subscription forwarding to support dynamic publication routing.

0

Figure 1: A cyclic overlay of six brokers is divided into three geographical regions R_1 , R_2 and R_3 . Each region contains two brokers: (R_1 contains brokers 1 and 4; R_2 has brokers 2 and 5; R_3 has brokers 3 and 6). In (a) and (b), the subscriber S is interested in receiving publications from the publisher P. In (c), S is interested in receiving publications from the publishers P1 and P2.

3 STRUCTURED CYCLIC TOPOLOGY

In this section, we describe how Structured Cyclic Overlay Topologies (SCOT) are created using Cartesian Product of Undirected Graphs (CPUG) [27].

3.1 Preliminaries

A graph is an ordered pair $G = V_G, E_G$, where V_G is a finite set of vertices and E_G is a set of edges or links that connect two vertices in *G*. The number of vertices of *G* (called *order*) is |G| (or $|V_G|$). Similarly, the number of edges in *G* is ||G|| (or $|E_G|$). A graph in which each pair of vertices are connected by an edge is called a *complete graph*. The diameter of a graph G, represented as *diam*(*G*), is the shortest path between the two most distant nodes in *G*.

A graph product is a binary operation that takes two small graph operands—for example GV_G, E_G and HV_H, E_H —to produces a large graph whose vertex set is given by V_GXV_H . Many types of graph products exist, but we find the Cartesian product most suitable for content-based routing. Other products, for example, the Direct product and the Strong product can be used but their rule-based interconnection of vertices increases node degree and makes routing complex. The *CPUG* of two graphs GV_G, E_G and HV_H, E_H is denoted by $G \Box H$, with vertex set $V_{G \Box H}$ and set of edges $E_{G \Box H}$. Two vertices $g, h \in V_{G \Box H}$ and $g', h' \in V_{G \Box H}$ are adjacent if g = g' and $hh' \in E_{G \Box H}$ or $gg' \in E_{G \Box H}$ and h = h'. Formally, the sets of vertices and edges of a CPUG are given as [14].

$$V_{G\Box H} = \{g, h | g \in V_G \land h \in V_H\}$$
(1)

$$E_{G\square H} = \{\langle g, hg', h' \rangle | g = g', hh' \in E_H \}$$

$$\forall gg' \in E_G, h = h' \}$$
(2)

The operand graphs *G* and *H* are called factors of $G\Box H$. CPUG is commutative—that is, $G\Box H = H\Box G$. Although CPUG of *n* number of graphs is possible, we are concerned with CPUG of only two graphs.

3.2 Structured Cyclic Overlay Topology

The Structured Cyclic Overlay Topology (SCOT) is a CPUG of two graphs. One graph, represented by G_{af} , is called SCOT acyclic factor, while the second graph operand, represented by G_{cf} , is called SCOT connectivity factor. A SCOT has two important properties: (i) Acyclic Property emphasizes that the G_{af} must be an acyclic graph, and (ii) Connectivity Property requires that G_{cf} must be a complete graph. These properties augment a SCOT with essential characteristics that are used for generating advertisement-trees of shortest lengths and control message cycles efficiently. V_{af} and V_{cf} are the sets of vertices of G_{af} and G_{cf} , while E_{af} and E_{cf} are the sets of edges of G_{af} and G_{cf} , respectively. For a *singleton graph* of vertex set $\{h\} \subset V_{cf}$, the graph G_{af}^h generated by $G_{af} \Box \{h\}$ is called a $G_{af}^h - fiber$ with *index* h. Similarly, for a singleton graph of vertex set $\{m\} \subset G_{af}$, the graph G_{cf}^m generated by $\{m\} \Box G_{cf}$ is called a $G_{cf}^m - fiber$ with *index* m. For each vertex of G_{cf} (and G_{af}) *CPUG* generates one replica of G_{af} (and G_{cf}). The number of distinct fibers of G_{af} and G_{cf} is equal to $|V_{cf}|$ and $|V_{af}|$ respectively. We describe the importance of using indexes in SCOT fibers in Sec. 4.

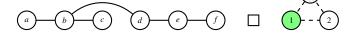


Fig. 2: Operands of CPUG: Left of \Box is G_{af} which is an acyclic graph; right of \Box is G_{cf} which is a complete graph (a triangle).

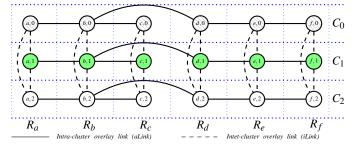


Fig. 3: Structured Cyclic Overlay Topology (SCOT) generated by CPUG of the operands in Fig. 2.

In addition to acyclic and connectivity properties, a SCOT has two more properties: (i) *Index property*, which emphasizes that the labels of nodes of G_{cf} must be a sequence of unique integers starting from zero, and (ii) *Label Order property*, which requires that the first operand (from left to right) of a *CPUG* node should be from node of G_{af} . The index property implies that the index of each fiber of G_{af} is always an integer. The label order property indicates that the first part of the label of a SCOT node comes from the corresponding vertex of V_{af} , and the second part is the label of the corresponding vertex of V_{cf} , as indicated by Eq. 1. Reversing the order of operands does not generate extra links or nodes, since CPUG is commutative. These two properties are used for clustering and routing purposes (cf. Sec. 4–9). Fig. 2 shows operands of the SCOT shown in Fig. 3.

4 STRUCTUREDNESS

This section describes a set of classifications for brokers and links to induce a *structuredness* in SCOT. The structuredness divides a SCOT into uniquely identifiable *clusters* and *regions*, which are used in routing advertisements, subscriptions, and publications.

4.1 Cluster and Region

Each $G_{af}^{i} - fiber$ in a SCOT is a separate group of brokers called a *SCOT Cluster* (or simply a cluster) and represented by C_i , where $i \in V_{cf}$ is known as *Cluster Index*. A cluster index is the label of a vertex of V_{cf} that generates the cluster (or $G_{af}^{i} - fiber$) when a CPUG is calculated. Similarly, each $G_{cf}^{j} - fiber$ is called a *Region* and is represented as R_j , where $j \in V_{af}$ is a *Region Index*. A region index is the label of a vertex of V_{cf} that generates the region (or $G_{cf}^{j} - fiber$) when a CPUG is calculated. There are $|V_{cf}|$ and $|V_{af}|$ number of clusters and regions in a SCOT, respectively. SCOT in Fig. 3 contains three clusters (horizontal layers) each identified by C_i , where $i \in \{0, 1, 2\}$, and six regions (vertical layers) each identified by a unique R_i , where $j \in \{a, b, c, d, e, f\}$.

4.2 Classifications

We assign types to clusters, brokers, and links to classify them for ease in routing advertisements, subscriptions and publications. A SCOT has two types of overlay links: (i) an intra-cluster overlay link (aLink), and (ii) an inter-cluster overlay link (iLink). aLinks connect brokers in the same cluster, while iLinks connect brokers in the same region (Fig. 3). Messaging onto aLinks and iLinks is referred to as intra-cluster and inter-cluster messaging respectively. There are two types of clusters in a SCOT: (i) a Primary or Host Cluster, and (ii) a Secondary Cluster. A cluster that contains the host broker of a *client* (publisher or subscriber) is the host or primary cluster, while all other clusters are the secondary clusters of the client. The Primary neighbours of a broker are its direct neighbours in the same cluster, while the Secondary neighbours (or Secondary brokers) are those in the same region. Host region of a client is the region that contains host broker of the client. Host cluster of a publisher is its Target Primary Cluster (or Target Cluster) if at least one matching subscription is available in that cluster. Analogously, a secondary cluster is a Target Secondary Cluster (TSC) if at least one matching subscription is available in that cluster. An edge broker has at most one primary neighbour, while an inner broker has at least two primary neighbours. All brokers in a region are the same type (i.e., are either inner or edge). A SCOT broker in this paper is represented as B(x, y), where $x \in V_{af}$, and $y \in V_{cf}$. In Fig. 4, C_0 is the host cluster, while C_1 and C_2 are secondary clusters of P_0 . Host brokers of P_1 (i.e, B(e,1)), and P_2 (i.e, B(a,2)) are inner and edge brokers respectively.

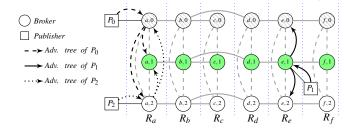
5 SUBSCRIPTION SUBGROUPING

Subscription Subgrouping (or Subgrouping) divides subscriptions into multiple disjoint sets, where each subset is known as Subscription Subgroup (or Subgroup). Subgrouping requires that each subgroup should have distinct subscriptions, that is, for subgroups $S_1, S_2, S_3, ..., S_n; S_1 \cap S_2 \cap S_3 \cap ... \cap S_n = \emptyset$. Subscriptions in a subgroup are available in the same exclusive overlay network area. This provides multiple benefits: (i) updates in routing tables due to *subscribe* or *unsubscribe* calls effect a limited area of the network, (ii) performance disruption due to any reason can be restricted to a limited network area, (iii) support for community clustering [23], and (v) locality–based QoS provisioning [1]. Importantly, subgrouping could be exploited to eliminate tight coupling to offer dynamic routing without making updates in routing tables.

OctopiA uses clustered SCOT to realize subgrouping by adopting specific patterns of subscription and advertisement broadcast (Secs. 6 & 7). The cluster-level subscription broadcast limits the availability of a subscription at a cluster. As envisioned in [1], QoS management and provisioning in large publish/subscribe systems should be based on locality considerations and could be used to determine partitions of a large overlay network into small logical units, each managing its own independent QoS control and provisioning to have multi-level QoS management. Clusters in a SCOT can be deployed in different geographical locations to connect local and remote publishers with subscribers. Each cluster (and subgroup) can have its own QoS provisioning, thus offering cluster-level demandbased multiple QoS at the same time. Finally, social networking systems like Facebook and Twitter can benefit from subgrouping to adopt community clustering, which is known to improve throughput of a pub/sub system by connecting local publishers and subscribers [23]. This paper focuses on the use of subgrouping to eliminate tight coupling to offer dynamic routing when congestion is detected.

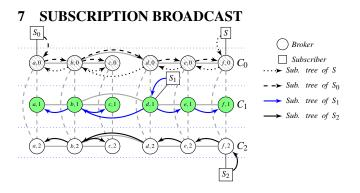
6 ADVERTISEMENT BROADCAST

In OctopiA, the Advertisement Broadcast Process (ABP) forwards an advertisement to secondary brokers in the host region of the publisher, while the secondary brokers do not forward the advertisement any further. An advertisement is saved in Cluster Link Table (or CLT) to create an advertisement-tree of length 1, which is used for inter-cluster routing of publications (cf. Sec. 9). In Fig. 4, the advertisements issued by P_0 , P_1 , and P_2 are broadcast to brokers in their respective host regions, which makes each advertisement available at most one broker of each cluster. In parallel to help in eliminating tight coupling, this approach has some additional benefits: (i) size of routing table reduced dramatically, (ii) updates in CLT generate only in host region of a publisher when advertise or unadvertise are called, and (iii) an unadvertise call does not require any possible unsubscribe calls. OctopiA assigns no identification to advertisement-trees and generates no IMs to detect and discard duplicates. When an *unadvertise* call is received, OctopiA simply



removes the advertisement from CLTs of brokers in the host region.

Advertisements forwarding by three publisher P_0 , P_1 , and P_2 . The host regions of P_0 , and P_2 is R_a , and for P_1 is R_e .

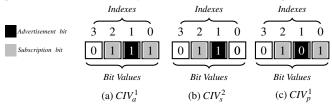


Cluster-level subscription broadcast of subscribers S, S_0 , S_1 , and S_2 . The host cluster of S and S_0 is C_0 , while for S_1 , and S_2 are C_1 , and C_2 respectively.

To realize subgrouping and eliminate tight coupling, the *Subscription Broadcast Process (SBP)* has to make sure that the subscriptions in a subgroup are confined to a single cluster. Therefore, SBP forwards a subscription to brokers in the host cluster of the subscriber, which is similar to subscription broadcast in traditional acyclic overlays [6]. As shown in Fig. 5, subscription of S_0 is confined to brokers of its host cluster C_0 to form the subscription–tree. Similarly, subscription– trees of S_1 and S_2 are formed in their host clusters. SBP does not use trees of matching advertisements to generate publications routing paths [6]. Instead, subscription– and advertisement–trees are used independently for intra– and inter–cluster routing, respectively. When a subscriber calls *unsubscribe*, the corresponding subscription is simply removed from PRTs of brokers in the host cluster. This does not generate traffic in secondary clusters, which is even more effective when churn rate of subscribers is high.

8 CLUSTER INDEX VECTOR

A publisher may have interested subscribers in multiple clusters. As subscriptions in a subgroup are broadcast to only one cluster (and not available to other clusters), knowing the presence of interested subscribers in multiple clusters to send them publications is an issue. A naive solution suggests that publications should be forwarded on each iLink of the host broker of a publisher. However, this generates a number of false positives.



(a) CIV_a^1 or CIV_a^11 indicates that the publisher is hosted by a broker of C_1 , while C_0 and C_2 are TSCs. (b) CIV_s^2 or CIV_s^22 shows that interested subscribers are hosted by C_2 . (c) CIV_p^11 of the host cluster of the publisher is always 0 and C_2 and C_0 are TSCs.

OctopiA uses a novel concept of Cluster Index Vector (CIV) to identify TSCs without forwarding subscriptions to other (non-host) clusters. CIV is a row (vector) of bits which identifies the host broker of a client, and the TSCs of a publisher. It is used to avoid false positives in static and dynamic routing of publications. Bits in CIV are indexed from right to left, with the index of the right most bit being zero (Fig. 6). Each bit of CIV, called the (cluster) index bit, is reserved for a cluster where index of the bit is same as index of the cluster it represents. Index bit of a broker is same as the index bit of the cluster it belongs to, while index of a client is the index of its host broker (or host cluster). Based on semantics, CIV has three contexts: (i) advertisement context (CIV_a^i), (ii) subscription context (CIV_s^j) , and (iii) publication context (CIV_p^i) . $i \in V_{cf}$ is the index of the host cluster, while $j \in V_{cf}$ is the index of the secondary cluster of a publisher. CIV_a^i and CIV_s^j are associated with advertisements. More specifically, CIV_a^i is the context of the advertisement at the host broker of the publisher, and changes to CIV_s^J when the advertisement reaches secondary brokers. CIV_p^i is used in dynamic routing of publications. Although maximum number of meaningful bits in CIV are equal to the number of SCOT clusters, only two index bits in CIV_s^J are meaningful. (i) $CIV_s^J i$ identifies index of the advertisement sending cluster C_i , and (ii) $CIV_s^j j$ is used by the advertisement receiving secondary cluster C_i . In Fig. 6(a), CIV_a^1 1 equal to 1 indicates that the publisher is connected with some broker of cluster C_1 . In Fig. 1(b), CIV_s^2 1 equal to 1 indicates that C_1 is the host cluster of the advertisement issuing publisher, while CIV_s^2 2 shows that C_2 is the secondary cluster that received the advertisement. CIV_p^1 in Fig. 1(c) illustrates that the publisher is hosted by a broker of C_1 , where CIV_p^1 1 (or CIV_p^i i) has to be zero to avoid message loops in dynamic routing (Sec. 9). In the following, we discuss how index bits in CIV are set and reset to avoid false positives.

CIV for Advertisement — After receiving an advertisement, the host broker of a publisher in its host cluster C_i performs fours tasks: (i) creates CIV_a^i , (ii) sets CIV_a^i to 1 and all other index bits to 0, (iii) saves the advertisement in *Cluster Link Table (CLT)* in the form of {*advertisement*, CIV_a^i , *lasthop*} tuple, and (iv) forwards the advertisement with CIV_a^i to secondary brokers. After receiving the advertisement, a secondary broker in a secondary cluster C_j performs two tasks: (i) sets CIV_s^j to 1 if one or more matching subscriptions are found at cluster C_j , (ii) saves the advertisement in CLT in form

of {*advertisement*, CIV_s^j , *lasthop*} tuple. When $CIV_s^j j$ is set to 1, a CIV_SET message is sent to the host broker of the publisher in C_i to indicate interested subscribers in C_i . The host broker sets the $CIV_a^i j$ to 1 to mark that C_i is a TSC of the publisher. In Fig. 8, when B(e, 1) receives an advertisement from P_1 , it creates CIV_a^1 , sets CIV_a^1 to 1 and all other bits to 0, and forwards the advertisement (with CIV_a^1) to secondary brokers B(e, 0) and B(e, 2). Assuming no matching subscriptions are found at clusters C_0 and C_2 , both $CIV_s^0 0$, and CIV_s^2 are set to 0. In this scenario, CIV_a^1 , CIV_s^0 , and CIV_s^2 are 010, which indicates that P_1 has no TSC. For P_2 , we assume that cluster C_0 hosts interested subscribers. Secondary broker B(a, 0) sets the CIV_s^00 to 1 and sends a CIV_SET message to B(a, 2) to indicate that C_0 is a TSC of P_2 . Upon receiving the CIV_SET message, B(a, a)2) sets CIV_a^2 0 to 1. CIV_a^2 for the advertisement issued by P_2 is 101. Algorithm 1 shows that the host broker of the publisher sets the bits and forwards CIV_a^i and the advertisement to secondary brokers (lines 2-8). Each secondary broker sends only one CIV_SET message even if multiple matching subscriptions are found (lines 14–20). The host broker of the publisher sets the $CIV_a^i j$ to 1 when a *CIV_SET* message is received from a broker in C_i cluster (line 11). Each advertisement has a unique identification (UID), which is used to identify the advertisement whose CIV_a^i should be updated (line 10). CIV for Subscription - Upon receiving a new subscription, a

Algorithm 1: scotAFPa

	6
	Input: <i>a</i> : an advertisement message;
	Output: <i>DL</i> : a list of next destinations that should receive a;
1	/* set the civ bits at the host broker of the publisher */;
2	if isHostBrokera then
3	$a.CIV_a^i i \leftarrow 1;$
4	a.hostBroker \leftarrow false;
5	foreach $n \in SecondaryNeighbours$ do
6	$a.next \leftarrow n;$
7	DL.adda;
8	CLT.inserta;
9	else if <i>a.type</i> = <i>CIV_SET</i> then
10	$savedAdv \leftarrow getAdva.UID;$
11	$savedAdv.CIV_a^i j \leftarrow a.CIV_s^j j;$
12	else
13	/* send CIV_SET message if matching subscription is found */;
14	if isMatchingSuba = true then
15	$a.next \leftarrow a.last;$
16	$a.type \leftarrow CIV_SET;$
17	$a.CIV_s^j j \leftarrow 1;$
18	DL.adda;
19	CLT.inserta;

secondary broker Ba, j of a secondary cluster C_j sends CIV_SET message to the host broker Bb, i of the publisher in it host cluster C_i iff the corresponding advertisement matches with the subscription and $CIV_s^j j$ is 0. After sending CIV_SET message, Ba, j sets $CIV_s^j j$ to 1 to stop sending CIV_SET messages when more new subscriptions matching with the advertisement are received. After receiving CIV_SET message, Bb, i sets $CIV_a^i j$ to 1 to indicate that C_j is a TSC of the publisher. CIV_SET message also carries the new subscription to avoid sending multiple CIV_SET messages when multiple matching advertisements are received from the same host broker. Subscriptions received with a *CIV_SET* messages are not saved in routing tables but used to find matching advertisements for which the index bits $CIV_a^i j$ are 0. In Fig. 8, assuming that S_2 issues the first subscription that matches with the advertisement from P_0 , B(a, 2) sets $CIV_s^2 2$ to 1 and sends a CIV_SET message (with the subscription from S_2) to the host broker B(a, 0), which sets $CIV_a^0 2$ to 1 to indicate that cluster C_2 is a TSC of P_0 . Fig. 6(a) indicates that clusters C_0 , and C_2 are TSCs of the publisher hosted by a broker of cluster C_1 . Similarly, Fig. 6(b) shows that the advertisement is received from a broker of cluster C_2 by a publisher hosted by a broker of cluster C_1 , while C_2 host one or more interested subscribers as CIV_s^2 is 1. A CIV_UNSET message is sent to the host broker of a publisher when the last interested subscriber in a TSC C_j calls *unsubscribe*. After receiving the CIV_UNSET message, the index bit $CIV_a^i j$ is set to 0 to avoid false positives.

Algorithm 2 indicates that a subscription is broadcast to brokers in its host cluster (lines 1-3). *getDistinctMatchingAdvs* returns at most one matching advertisement per iLink for which $CIV_s^j j$ is 0. CIV_SET message is sent to each secondary broker to set $CIV_a^i j$ to 1 (lines 6-10).

	Input: <i>s</i> : a subscription message;
	Output: <i>DL</i> : a list of next destinations that should receive s;
1	foreach $n \in PrimaryNeighbours - Sender do$
2	s.next \leftarrow n;
3	DL.adds;
4	PRT.inserts;
5	/* select distinct advertisements which have $CIV_s^j j 0$. */;
6	$advs \leftarrow getDistinctMatchingAdvss;$
7	foreach $a \in advs$ do
8	$CIV_SET.next \leftarrow a.last;$
9	$CIV_SET.sub \leftarrow s;$
0	DL.addCIV_SET;

9 PUBLICATIONS ROUTING

This section discusses algorithms for static and dynamic publication routing in OctopiA.

9.1 Static Routing

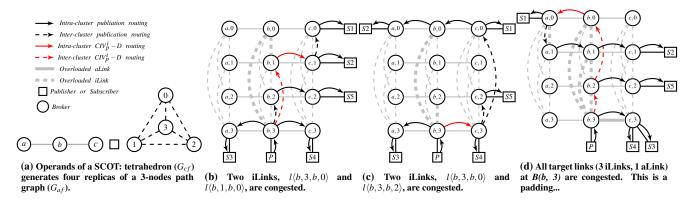
Static Publication Routing (SPR) algorithm uses advertisement–trees of length 1 and cluster–level subscription–trees for publication routing in a clustered SCOT. The algorithm deals with two scenarios. (i) When the host cluster of a publisher is the only target cluster, and lengths of the routing paths satisfy the relation:

$$max(d\langle u_1, v_1, u_2, v_2 \rangle) \leq diamG_a$$

where u_1, v_1 and u_2, v_2 are any brokers in the same cluster. No inter–cluster messaging takes place as no publication is forwarded to secondary brokers because all $CIV_a^i j$, for secondary clusters, are 0. (ii) When at least one interested subscriber is hosted by a secondary cluster and therefore lengths of the routing paths satisfy the relation:

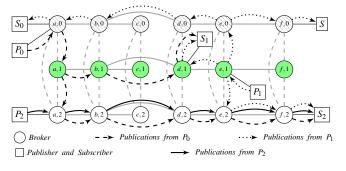
$$max(d\langle x_1, y_1, x_2, y_2\rangle) \le (diamG_{af} + 1)$$

where x_1, y_1 and x_2, y_2 are any brokers in a clustered SCOT. The host broker of a publisher forwards publications onto target iLinks (recall that a target link is part of a routing path to next destination)



A SCOT overlay of 12 brokers (4 clusters, 3 regions). The set of subscribers $\{S1, S2, S3, S4\}$ is interested in publications from a publisher P hosted by the broker B(b, 3).

for which index bits $CIV_a^i j$, where $j \in V_{cf}$, are 1. This avoids false positives by sending publications to those clusters which have interested subscribers. After the first broker of a TSC receives the publications, only intra-cluster routing is used to forward the publications to interested subscribers in a TSC. No loops appear and no path identifications are required because each cluster is an acyclic overlay. In Fig. 8, CIV_a^i for advertisements from P_0 , P_1 , and P_2 are 110, 111, and 100, respectively. For P_0 and P_2 , routing is only interand intra-cluster, respectively. Publications from P_1 result in both intra- and inter-cluster routing as the publisher has interested subscribers in all three clusters. B(e, 1) forwards publications to primary broker B(d, 1) therefore messaging onto the aLink $l\langle e, 1, d, 1 \rangle$ is intra-cluster, while publications routing to secondary brokers B(e, 0)and B(e, 2) onto the iLinks $l\langle e, 1, e, 0 \rangle$ and $l\langle e, 1, e, 2 \rangle$ is inter-cluster.



Static publication routing in clustered SCOT. The sets of interested subscribers for P_0 , P_1 , and P_2 are $\{S_1, S_2\}$, $\{S, S_0, S_1, S_2\}$, and $\{S_2\}$ respectively.

In Algorithm 3, getDistinctSubs returns a next destination based distinct list of subscriptions to route publication n. The host broker forwards n to next destination links in the same cluster (lines 2-6), and to secondary brokers of TSCs (lines 7-12).

9.2 Inter-cluster Dynamic Routing

Dynamic Routing refers to the capability of a pub/sub system to alter routing path in response to congested or failed links and/or congested or failed brokers. Multiple techniques have been proposed to handle dynamic routing in address–based networks where routing paths are

Algorithm 3: scotSPRn		
Input: <i>n</i> : a publication message;		
Output: <i>DL</i> : a list of next destinations that should receive n;		
1 i	if isHostBrokern.sender then	
2	$IS \leftarrow getDistinctSubsn;$	
3	/* intra-cluster routing of n in host cluster. */;	
4	foreach $s \in IS$ do	
5	$n.next \leftarrow s.lastHop;$	
6	DL.addn;	
7	$CIV_a^i \leftarrow getCIV_a^i n;$	
8	/* inter-cluster routing of n to TSCs. */;	
9	foreach $bit \in CIV_a^i$ do	
10	if $bit = 1 \land i \neq j$ then	
11	$n.next \leftarrow get_iLinkbit;$	
12	DL.addn;	
13 else		
14	$IS \leftarrow getDistinctSubsn;$	
15	/* intra-cluster routing of n to TSCc. */;	
16	foreach $s \in IS$ do	
17	$n.next \leftarrow s.lastHop;$	
18	DL.addn;	

calculated from a global view of a network topology graph that is saved on every network router [25]. IP addresses may be used to form clusters in a network area where same network mask can be used which requires a single table entry. However, these techniques are not applicable in pub/sub systems because brokers are aware of only their direct neighbours and destinations addressing is based on contents (i.e., subscriptions). Therefore dynamic routing decisions are decentralized and have to be made without having a global view of an overlay. This section describes *Inter–cluster Dynamic Routing (IDR)* algorithm. It deals with routing when one or more iLinks are congested and publications start queuing up, while discussion about dynamic routing when one or more brokers fail is out of scope of this paper.

OctopiA leverage the *structuredness* of SCOT to realize subgrouping and eliminate tight coupling to achieve inter–cluster dynamic routing when one or more iLinks are congested. Our approach is scalable because it does not require updates in routing tables and can reduce delivery delays when a large number of publications start accumulating in the output queues. SPR algorithm adds exclusive copies of a publication in the output queues of the target links. If a publisher generates γ number of publications in t_w interval, and there are α number of target aLinks and β target iLinks, the host broker of the publisher enqueue $\alpha + \beta \cdot \gamma$ number of copies of a publication in t_w interval. A High Rate Publisher (HRP) with a high value of γ can overwhelm brokers when SPR algorithm is used. IDR algorithm alleviates overwhelmed brokers and dynamically tries to find uncongested iLinks to forward publications to TSCs. As parallel iLinks are available in a clustered SCOT, one can be selected without making updates in routing tables. The selected iLink may not be part of a subscription-tree to the TSC. IDR algorithm adds at most one copy of a publication, when there are multiple congested output queues of the target links at a broker. For the remaining TSCs, which are not forwarded the publication due to congested output queues, the algorithm sets their index bits in CIV_p^i to 1. CIV_p^i is then added in the header of the publication that is added in the output queue. The publication that carries CIV_p^i is identified as $CIV_p^i - Dynamic$ or $CIV_p^i - D$. Using this technique, IDR algorithm keeps the length of the congested output queues of an overwhelmed broker to a minimum, and the load of forwarding the publication to the remaining TSCs, with help of their index bits in CIV_p^i , is shifted to other brokers using the heuristic that uncongested target iLinks are available down the routing path. OctopiA uses Eq. 3 to find whether an output queue is congested and IDR algorithm should be activated.

$$Q_{\ell}.1 + Q_{in}, 1 + Q_{outt_w} > \tau \tag{3}$$

 Q_{in} and Q_{out} are the number of publications that enter into or leave the output queue in the time window t_w , respectively. The term $1 + Q_{in}, 1 + Q_{out}t_w$ is the ratio of $1 + Q_{in}$ to $1 + Q_{out}$, and is known as the *Congestion Element (CE)*. *CE* > 1 indicates that the congestion is increased, while *CE* < 1 shows that congestion is decreased in the last t_w interval. An output queue is congestion–free when *CE* is 1 and the queue length Q_ℓ is 0. OctopiA saves the values of Q_{in} and Q_{out} in a *Link Status Table (LST)* on each broker, and the values are updated after each t_w interval. Dynamic routing with IDR is further explained with the help of three selected cases in the following.

Case I - Overloaded iLinks: This case describes dynamic routing when one or more (but not all) target iLinks are congested. The relation: $(1 \le |iLink|_{OL} < \beta)$, where $|iLink|_{OL}$ is the number of congested target iLinks at a broker, expresses that one or more target iLinks are congested. After detecting the congested output queues, dynamic routing is activated by forwarding $CIV_p^i - D$, where $i \in V_{cf}$ identifies index of the broker (or cluster) which detected congestion, to the other brokers down the dynamic routing path. No congested output queue of the target iLinks receives the publication. CIV_n^i is added (with $CIV_n^i - D$) into the output queue of an uncongested target iLink, and unlike to other two contexts, is not saved in any routing tables. If there are multiple uncongested target iLinks, $CIV_p^i - D$ is added into the output queue with the least value of Q_{ℓ} . The number of publications added in t_w interval is $\alpha + \theta \cdot \gamma$, where θ is the number of uncongested target iLinks, and $\theta < \beta$. Fig. 7(b) shows that after detecting the congestion using Eq. 3, B(b, 3) switches to IDR algorithm with the two candidate iLinks, $l\langle b, 3, b, 2 \rangle$, and $l\langle b, 3, b, 1 \rangle$, that can receive $CIV_p^3 - D$. Presumably, having the least value of Q_ℓ , the link $l\langle b, 3, b, 1 \rangle$ is selected to route $CIV_p^3 - D$. B(b, 3) sets the

bit CIV_p^30 to 1 (and all other bits to 0), and adds $CIV_p^3 - D$ in the output queue of $l\langle b, 3, b, 1 \rangle$. The bit pattern 0001 of CIV_p^3 indicates that C_0 is a TSC. As the target iLink $l\langle b, 1, b, 0 \rangle$ is also congested, the $CIV_p^3 - D$ is forwarded to B(c, 1) using the subscription-tree of S2. At B(c, 1), the publication is eventually forwarded to broker B(c, 0) of C_0 as the target iLink $l\langle c, 1, c, 0 \rangle$ is uncongested. Since C_0 was the only TSC, B(c, 1) removes CIV_p^3 from $CIV_p^3 - D$ and routing switches to static mode. To forward a publication to all subscribers, SPR algorithm generates 8 IMs, while IDR algorithm generated 7 IMs. The dynamic routing path generated by IDR algorithm for S1 contained one extra broker but no congested iLink.

Case II – All iLinks Overloaded: The condition $(|iLink|_{OL} =$ β) at a broker indicates that all the target iLinks are congested. We assume that at least one target aLink is uncongested and can be selected to forward $CIV_p^i - D$. If more than one aLinks are available, the one with least value of Q_{ℓ} is selected. The number of publications added to the output queues is α . γ . Fig. 7(c) illustrates that $l\langle b, 3, b, 0 \rangle$ and $l\langle b, 3, b, 2 \rangle$ are congested and alternative paths to forward the publication to TSCs C_0 and C_2 should be searched. The link l(b,3,b,1) is not useful because it forwards publications to a non–TSC cluster C_1 (Case III indicates that this generates loops). Presumably, having least value of Q_{ℓ} , $CIV_p^3 - D$ (with $CIV_p^3 0101$) is added into the output queue of l(b,3,c,3). B(c, 3) forwards the publication onto two uncongested target iLinks to TSCs C_0 and C_2 after removing CIV_p^3 . IDR generated 6 IMs and eliminated two congested target iLinks when sending a publication to S1, S2, and S5, while SPR algorithm generates 7 IMs.

Case III – All Links Overloaded: The condition $(|iLinks|_{OL} +$ $|aLinks|_{OL} = \alpha + \beta$, where $|aLinks|_{OL}$ is the number of congested target aLinks at a broker, indicates that no uncongested target link is available. $CIV_p^i - D$ is added into the congested output queue of the target iLink with least value of Q_{ℓ} . The congested target aLink, even if has the least value of Q_{ℓ} , is not selected because of the possibility of having more congested aLinks down the routing path in the same cluster. The $1 + \alpha$ number of copies of the publication in generated in t_w interval. Fig. 7(d) shows that $CIV_p^3 - D$ (CIV_p^3 is 0011) is forwarded onto the target iLink $l\langle b, 3, b, 2 \rangle$, which presumably has the least value of Q_{ℓ} . At B(b, 2), the target link $l\langle b, 2, b, 1 \rangle$ is also congested, while the target iLink $l\langle b, 2, b, 0 \rangle$, is uncongested. B(b, b, b, 0)2) sets CIV_p^3 0 to 0 and forwards $CIV_p^3 - D$ (with CIV_p^3 0010) to B(b,0). CIV_p^3 indicates that the publication should be forwarded to C_1 . However, B(b, 0) forwards $CIV_p^3 - D$ to B(a, 0) because the target iLink l(b,0,b,1) is congested and a search for uncongested target iLink is still possible at B(a, 0) because the link l(b, 0, a, 0) is part of the subscription-tree of S1, which is not sent the publication yet. At B(a, 0), the only available target iLink l(a, 0, a, 1) is also congested and there is no more aLink available in C_0 cluster (the publication cannot be sent back to B(b, 0) to avoid message loops). As a last option, B(a, 0) forwards the publication to $Ba, 1 \in C_1$ after removing CIV_{p}^{3} from the header. IDR algorithm generated 8 IMs and could eliminate only one congested iLinks, while SPR algorithm generates 7 IMs to forward a publication. Dynamic routing paths for S1 and S2 had 3 additional brokers. To prevent message loop, cluster index bit of a TSC in CIV_p^i is set to 0 after the publication is delivered to any broker of the TSC. For example, in order to avoid the congested

target iLink $\langle a, 0, a, 1 \rangle$, a loop is possible between B(b, 2), B(b, 0), B(a, 0) and B(a, 2) if the cluster index bits are not set to 0.

Algorithm 4: scotIDRn **Input:** *n* : a publication message; **Output:** *DL* : a list of next destinations that should receive n; 1 /* get distinct interested subscribers from this cluster */: 2 $IS \leftarrow getDistinctSubsn;$ for each $s \in IS$ do 3 $n.next \leftarrow s.lastHop;$ 4 DL.addn; 5 6 /* prepare CIV_n^i at the host broker of a publisher */; 7 if isHostBrokern.sender then $CIV_a^i \leftarrow getCIV_a^i n;$ foreach $bit \in CIV_a^i$ do 10 if bit = 1 then /* set the CIVⁱ_p j for overloaded link */; 11 **if** *iLinkOverloaded* j, β = *true* **then** 12 $n.CIV_p^i j \leftarrow 1;$ 13 14 else $n.next \leftarrow get_iLinkj;$ 15 DL.addn; 16 17 else $CIV_p^i \leftarrow n.CIV_p^i;$ 18 $n.CIV_n^i \leftarrow \emptyset;$ 19 foreach $bit \in CIV_p^i$ do 20 21 if $bit = 1 \land iLinkOverloaded j, \beta = false$ then 22 $n.next \leftarrow get_iLinkj;$ DL.addn: 23 24 $CIV_n^i j \leftarrow 0;$ $n.CIV_p^i \leftarrow CIV_p^i;$ 25 26 /* if there are some TSCs, which should receive n */; 27 if $n.CIV_p^i \neq 0$ then 28 $\mu 1 \leftarrow getLeastLoaded_aLink\alpha;$ $\mu 2 \leftarrow getLeastLoaded_iLink\beta;$ 29 30 /* Case I... */: **if** *isOverloaded* μ 2 = *false* **then** 31 32 ad just $CIV_p^i - DDL, \mu 2;$ 33 /* Case II... */; else if $isOverloaded\mu 1 = false$ then 34 ad just $CIV_p^i - DDL, \mu 1;$ 35 /* Case III... */; 36 else 37 *n.next* $\leftarrow \mu 1$; 38 39 $n.CIV_n^i j \leftarrow 0;$ DL.addn; 40

In Algorithm 4, the *getDistinctSubs* method follows the principle of downstream replication and all target aLinks (whether overloaded) receive a copy of publication *n* (lines 2-5). The host broker of a publisher initially adds exclusive copies of *n* for next destinations to TSCs and sets the cluster index bits for overloaded iLinks (lines 7-16). A broker checks for the unoverloaded target iLink to forwarded a copy of *n* to a TSC (lines 18-24). The method *iLinkOverloaded* takes current cluster index *j* and list of all target iLinks β to check if an iLink is overloaded. The method *get_iLink* takes index of a TSC to provide an iLink to a broker of that TSC. μ 1 and μ 2 represent least loaded aLink and iLink respectively. The method *ad justCIV*^{*i*}_{*p*} - *D* publication by adding *CIV*^{*i*}_{*p*} in the header of

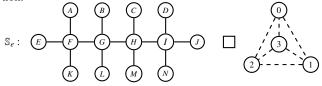
a copy of *n*. Three cases are handleled based on overloaded and unoverloaded iLinks and aLinks (lines 27-40).

IDR algorithm has two limitations: (i) no support for intra-cluster dynamic routing, and (ii) a subscription-tree of an interested subscriber is required in a cluster to search uncongested target links. For example, in Fig. 7(d), the publication has to be forwarded onto congested links at B(b, 3) although $l\langle b, 3, a, 3 \rangle$ is uncongested. Since $l\langle b, 3, a, 3 \rangle$ is not included in subscription-trees of *S4* and *S3*, it cannot be used. An extended version of IDR algorithm to handle these limitations is part of the future work.

10 EVALUATION

We implemented SPR and IDR algorithms in OctopiA, developed on top of an open source pub/sub tool PADRES [10]. For a comparison with state–of–the–art, we used TID–based routing algorithms [22]. **Setup** — Fig. 9 shows the factors of SCOT topology S_e , which we used for evaluation and comparison of SPR and IDR algorithms with *TID–based static* (*TID–S*) and *TID–based dynamic* (*TID–D*) routing algorithms. The G_{af} factor of S_e is an acyclic topology of 14 brokers, with 4 inner (*F*, *G*, *H* and *I*), and 10 edge brokers (*A*, *B*, *C*, *D*, *E*, *J*, *K*, *L*, *M* and *N*). S_e had 16 inner and 40 edge brokers for a total of 54 brokers and was deployed on a cluster of 7 computing nodes connected through one dedicated switch. Each node had 2 Intel Xeon E5–2620 CPU with total 12 cores of 2.1 GHz each, and 64 GB RAM.

Stock datasets are commonly used to generate workloads for evaluations of pub/sub systems [11]. We used a dataset of 500 stock symbols from Yahoo Finance!, where each stock publication had 7 distinct attributes. Advertisements and subscriptions were generated synthetically with 7 distinct attributes and 2% selectivity. This high dimension data require high computation for matching and routing of publications. We randomly distributed publishers and subscribers where each one of them either issued one advertisement or subscription.



CPUG operands of topology S_e .

Metrics — To demonstrate the effectiveness, experiments were run in an unclustered (for PADRES) and clustered (for OctopiA) \mathbb{S}_{e} . We used the following *metrics*.

Advertisement delay is the maximum time elapsed by an advertisement to reach every broker of a cyclic overlay. In OctopiA, advertisement delay is expected to be less because an advertisement is broadcast to brokers in a region and generates advertisement-tree of length 1.

In traditional pub/sub systems, *Subscription delay* is the maximum time elapsed as a subscription is forwarded from the subscriber to brokers with matching advertisements. OctopiA performs cluster–level subscription broadcast, without considering matching advertisement. The study of difference between subscription delays in two cases is worthwhile.

Publication delay measures end-to-end latency of a publication

delivery and is an important metric.

Matching delay is the time taken by a broker to find matching subscriptions. As number of subscriptions saved at each broker in both tools is expected to vary, this metric provides useful information about in–broker processing.

The number of *Inter–broker Messages (IMs)* depends on the number of overlay hops in routing paths. OctopiA generates routing paths of shortest lengths, therefore, investigating the number of IMs generated in both cases is important.

Size of SRT and CLT provide the number of advertisements saved in routing tables in both cases. As both tools use different approaches to forward advertisements, knowing difference of these values provide useful insight.

Size of PRT measures the number of subscriptions saved in PRTs. As both the tools use different SBP algorithms, it is important to investigate the difference between average size of PRTs.

Aggregation techniques like covering can be used to reduce size of CLTs, SRTs and PRTs. These techniques are developed for acyclic overlays and can be used at cluster–level in OctopiA. However, covering is not considered because PADRES does not support covering in cyclic overlays.

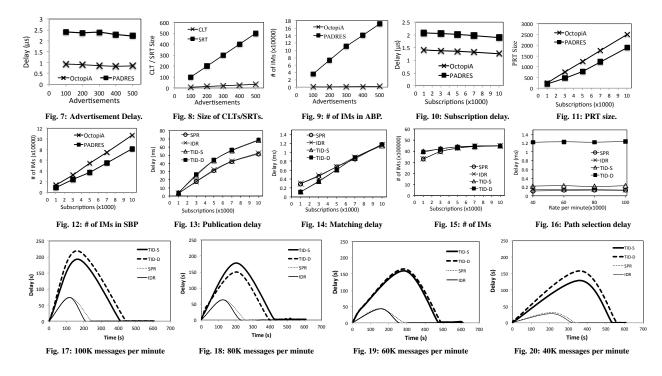
Results — The results presented in this section cover fours important aspects of evaluation: (i) *Publisher Scalability*, (ii) *Subscriber Scalability*, (iii) *End to End publication delivery*, and (iv) *Dynamic Routing*.

Publisher Scalability: We increased the number of publishers from 100 to 500 to measure impact of increasing advertisements in the systems. Fig. 7 shows that the average advertisement delay in unclustered \mathbb{S}_{e} (legend PADRES) was 266% higher than the clustered \mathbb{S}_e (legend OctopiA) and remained nearly constant. The reasons of this difference are larger lengths of advertisement-trees and extra IMs generated to detect and discard duplicates by PADRES. OctopiA generates advertisements-trees of length 1, and extra IMs are not required in ABP. Fig. 8 shows the average size of CLTs (in OctopiA) was reduced by 93% when compared with SRTs (in PADRES). PADRES broadcasts an advertisement to all brokers in an overlay, while OctopiA forwards an advertisement to the secondary brokers in the host region of a publisher, which dramatically reduced size of CLTs. Fig. 9 shows that the number of IMs generated by ABP in PADRES was 88.5 times more than OctopiA. There are two reasons of this large difference: (i) PADRES broadcast advertisement in whole overlay, while OctopiA forwards advertisement only to brokers in the host region of the publisher, and (ii) PADRES generates a large number of extra IMs (upto 80% of the total traffic [22]) to detect and discard duplicates, while ABP in OctopiA does not generate extra IMs.

Subscriber Scalability: We increased the number of subscribers from 1000 to 10000, with 100 publishers, to study impact of increasing subscriptions. Fig. 11 shows that the average size of PRTs in PADRES was 33% smaller than OctopiA. PADRES forwards subscriptions in the reverse direction of the matching advertisementtrees, while OctopiA saves more subscriptions due to cluster-level subscription broadcast. This is the reason that OctopiA generated 32.5% more IMs than PADRES in SBP (Fig. 12). Although OctopiA saved more subscriptions and generated more IMs in SBP, Fig. 10 shows that subscription delay is OctopiA was 34% less than PADRES. The reason of this difference is the less matching delay due to smaller size of CLTs than SRTs (Fig. 8).

Publication Delivery: This part compares static and dynamic routing by forcing IDR to use static routing paths. Using this approach, we computed performance penalty due to selecting dynamic routing paths in IDR. Fig. 13 indicates that the average publication delay in OctopiA was 25% less than PADRES. The reason of this difference is the additional payload due to carrying TIDs with each publications onto longer routing paths generated by PADRES. There was a minimal difference in the publication delivery delay in static and dynamic routing in both cases. The collected data indicated that the publication delay by SPR algorithm was 0.8% less than IDR algorithm, while TID-S was 0.6% less than TID-D algorithm. This slight improvement with SPR and TID-S algorithms is due to the fact that static routing does not do additional checks to find alternative routing paths. The average matching delay in OctopiA was 11% higher than PADRES (Fig. 14). PADRES performs matching at the host brokers of interested subscribers, while OctopiA does this at every broker in a routing path. Fig. 14 also illustrates that the difference in matching delay decreased when the number of subscribers increased, which decreased the number of forward-only brokers. Although OctopiA generated more IMs in SBP with larger size of PRTs (Figs. 11, 12), Fig. 15 shows that OctopiA generated 4.5% less IMs than PADRES in publications routing. This indicates that OctopiA generated shorter publication routing paths in clustered \mathbb{S}_e . The difference in IMs diminished with the increase in the number of subscribers, due to decrease in *forward-only* brokers.

Dynamic Routing: We now discuss dynamic routing and analyse stability of OctopiA when publications start queueing up due to a bursty publisher. The stability analysis demonstrate our approach by showing how quickly OctopiA converges to a normal state after an HRP finishes a burst. To activate dynamic routing, we used Eq. 3 in PADRES and OctopiA for a fair comparison. Eq. 3 has great similarity with the link utilization ratio that PADRES uses [22]. We set the value of τ to 10 and t_w to 50 milliseconds for 10000 subscribers and 100 publishers. Each publisher generated 1000 publications with varying rate of 100 to 120 publications per minute. We also evaluated static routing using SPR and TID-S with the same workload. To support dynamic routing, PADRES requires that a subscription should match with multiple advertisements to increase possibility of finding alternative routing paths [22]. To handle this limitation, we increased selectivity of each subscriber from 2% to 4% to receive publications from 4 different publishers, however, availability of 4 alternative routing paths is not guaranteed as publishers and subscribers are anonymous. To exert more load on iLinks and aLinks, all clusters of \mathbb{S}_e were the target clusters of the HRP with 0.1% matching subscriptions. No subscriber (for HRP) was hosted by the host broker of the HRP. We used varying rate of the HRP to study impact of shorter and longer bursts. The HRP sent 50K publications at rates of 100K, 80K, 60K, and 40K publications per minute. We ran each simulation 20 times, for 80 times in total. The burst continued for 30 to 75 seconds depending on the burst rate. Each point in Figs. 17-20 is a maximum delivery delay of 5000 publications received in a sequence. This approach helps in analysing the stability without graphing too many points. On average, IDR algorithm stabilized OctopiA 35 seconds before SPR algorithm and generated only 0.04% more IMs. In the first 157 seconds, the maximum publication delay was the same in the



two algorithms and no tendency toward stability was observed. This indicates that, due to the high rates of publications, the state of the system (OctopiA) did not converge to normal until the condition CE < 1 was maintained for some time (on average 60 seconds for the four simulations). The average value of Q_{ℓ} of target links at the brokers in routing paths when IDR algorithm was used is 32% less than SPR algorithm. Thanks to the bit-vector approach, which uses CIV_p^i for dynamic routing to improve performance of OctopiA by adding minimum copies of publications in the congested output queues. The analysis of the collected data indicates that 51% publications in IDR algorithm and 48% in SPR algorithm had delay less than one second. This indicates that IDR algorithm not just stabilized the system before SPR algorithm but also decreased the average delays. Figs. 17-20 indicate that static and dynamic routing in PADRES has varied performance. In some cases, static routing performed better than dynamic (Figs. 17, 20), while in other dynamic routing performed better than static routing (Fig. 18) or both had same performance (Fig. 19). For 80 simulations, TID-S performed better than TID-D in 65%, TID-D performed better than TID-S in 25%, while performance was same in 10% simulations. On average, publication delay by TID-D algorithm is 18% higher than the TID-S algorithm, which indicates that dynamic routing by PADRES when selectivity is 4% is poor than static routing. Average publication delay by OctopiA is 54% less than PADRES, which indicates an excellent improvement in burst scenario. There are multiple reasons for better performance. First, PADRES maintains subscriptions and TIDs in separate space for algorithmic reasons. When routing switches to dynamic, after finding matching subscriptions, PADRES performs a sequential search to find TIDs of the matched subscriptions to search uncongested next destination paths. As covering is not supported for cyclic overlays, linear search over a complete subscription space is expansive and dwarf improvements of

dynamic routing by increasing path selection delay. As Fig. 16 illustrates, the path selection delay in TID-D algorithm is 1230% higher than IDR and 600% higher than TID-S algorithms. On the other side, path selection delay in IDR algorithm is just 7% higher than SPR algorithm. Thanks to the bit-vector approach of IDR algorithm that exploits structuredness of \mathbb{S}_e to find next destination clusters without a linear search over saved subscriptions. Second, PADRES does not assure dynamic routing as overlapping advertisement-trees for a subscription are not guaranteed even if multiple copies of the same subscription is recorded at brokers [22]. Further, PADRES does not guarantee of having multiple brokers with overlapping advertisement-trees in a dynamic routing path. One broker may have overlapping advertisement-trees for a subscription to support dynamic routing, while other brokers, in the same dynamic routing path, may not support dynamic routing due to the unavailability of overlapping advertisement-trees. As a result, static routing performed better than dynamic routing in most of the cases. OctopiA uses structuredness of SCOT to avoid these limitations in offering inter-cluster dynamic routing. Third, longer routing paths generated by PADRES in unclustered \mathbb{S}_{e} causes higher delivery delays. Fourth, payload of a publication in PADRES is higher due to carrying TIDs. On average, TID-S stabilized PADRES almost 15 seconds before TID-D routing algorithm, while SPR and IDR algorithms stabilized OctopiA 200 seconds before PADRES.

11 RELATED WORK

Although content–based routing in broker–based pub/sub systems has been focus of many research efforts [3, 4, 8, 28], only SIENA [6] and PADRES [10] support routing in cyclic overlays. SIENA uses latency–based distance–vector algorithms for generating routing paths [5]. The system, however, does not generate advertisementtrees of shortest lengths and dynamic routing is not supported. Shuping et al [17] divides a cyclic overlay into clusters to apply contentbased inter- and intra-cluster routing of publications. The approach embeds a list of destination brokers to deliver publications, which consumes network bandwidth inefficiently. A broker has to be aware of other brokers in a cluster, which increases topology maintenance cost. Dynamic routing requires updates in routing tables, which increases network traffic and delivery delays. Li et al [22] offers dynamic routing without making updates in routing tables and their approach is closet to our work. Each advertisement-tree is uniquely identified and a large number of IMs are generated in advertisement broadcast to detected duplicates. This technique relies on intersecting advertisement-trees and does not support dynamic routing for subscriptions matching with single advertisement. Intersecting advertisement-trees are not always possible even if a subscription matches with multiple advertisements. OctopiA neither generates redundant IMs in advertisement broadcast nor requires carrying unique identification to discard duplicates. Resultantly, publications do not carry extra payload to identify routing paths to avoid message loops. Thanks to the structuredness of SCOT overlay, which inherently support subgrouping and eliminates tight coupling. OctopiA requires a minimal topology maintenance cost as SCOT brokers are decoupled and aware of their direct neighbours only. Our algorithms generate advertisement-trees of length 1 and offers inter-cluster dynamic routing without requiring updates in routing tables. All these properties make OctopiA scalable and suitable for large pub/sub systems.

12 CONCLUSION

This paper introduces the first pub/sub system, OctopiA, that offers inter-cluster dynamic routing of publications. Tight coupling in pub/sub systems is one of the main obstacle that requires updates in routing tables to generate alternative routing paths. OctopiA uses a novel concept of subgrouping, which divides subscriptions into exclusive disjoint subsets. Subgrouping is realized using the structuredness of a clustered SCOT overlay, where subscriptions in a subgroup are available in an exclusive host cluster through the cluster-level subscription broadcast. An advertisement-trees in clustered SCOT has length 1. These patterns of subscriptions and advertisements broadcast eliminate tight coupling to enable inter-cluster dynamic routing without making updates in routing tables. As subscriptions are available only in their host clusters. OctopiA uses a bit-vector to identify TSCs to avoid false positives in inter-cluster routing of publications. OctopiA does not generate extra IMs to detect and discard duplicate advertisements and requires no path identification to route publications. Evaluation with real word data indicates that SPR and and IDR algorithms scale well when compared with state-of-the-art TID-based static and dynamic routing. Support for intra-cluster dynamic routing is part of the future work.

REFERENCES

- P. Bellavista, A. Corradi, and A. Reale. Quality of service in wide scale publishsubscribe systems. *IEEE Communications Surveys Tutorials*, 16(3):1591–1616, Third 2014.
- [2] César Cañas, Kaiwen Zhang, Bettina Kemme, Jörg Kienzle, and Hans-Arno Jacobsen. Publish/subscribe network designs for multiplayer games. In *Proceedings of*

the 15th International Middleware Conference, Middleware '14, pages 241–252, New York, NY, USA, 2014. ACM.

- [3] Fengyun Cao and J.P. Singh. Efficient event routing in content-based publishsubscribe service networks. In INFOCOM 2004. Twenty-third AnnualJoint Conference of the IEEE Computer and Communications Societies, volume 2, pages 929–940 vol.2, March 2004.
- [4] Fengyun Cao and J.P. Singh. Medym: match-early and dynamic multicast for content-based publish-subscribe service networks. In *Distributed Computing Systems Workshops*, 2005. 25th IEEE International Conference on, pages 370– 376, June 2005.
- [5] Antonio Carzaniga. Architectures for an event notification service scalable to wide-area networks, phd thesis, politecnico di milano. 1998.
- [6] Antonio Carzaniga, David S. Rosenblum, and Alexander L. Wolf. Design and evaluation of a wide-area event notification service. ACM Trans. Comput. Syst., 19(3):332–383, August 2001.
- [7] Mingwen Chen, Songlin Hu, Vinod Muthusamy, and Hans-Arno Jacobsen. Congestion Avoidance with Incremental Filter Aggregation in Content-Based Routing Networks. In *IEEE 35th International Conference on Distributed Computing Systems (ICDCS)*, June 2015.
- [8] G. Cugola, Elisbetta Di Nitto, and A. Fuggetta. The jedi event-baased infrastructure and its application to the development of the opss wfms. *Software Engineering, IEEE Transactions on*, 27(9):827–850, 2001.
- [9] Cooper et al. Pnuts: Yahoo!'s hosted data serving platform. Proc. VLDB Endow., 1(2):1277–1288, August 2008.
- [10] Hans-Arno et al. The PADRES Publish/Subscribe System. In Principles and Applications of Distributed Event-Based Systems, pages 164–205. IGI Global, 2010.
- [11] Navneet et al. Minimizing the Communication Cost of Aggregation in Publish/Subscribe Systems. In 35th IEEE International Conference on Distributed Computing Systems (ICDCS), 2015.
- [12] Yogeshwer Sharma et al. Wormhole: Reliable pub-sub to support geo-replicated internet services. In NSDI 15, pages 351–366, Oakland, CA, May 2015. USENIX Association.
- [13] Patrick Th. Eugster, Pascal A. Felber, Rachid Guerraoui, and Anne-Marie Kermarrec. The many faces of publish/subscribe. ACM Comput. Surv., 35(2):114–131, June 2003.
- [14] Richard Hammack, Wilfried Imrich, and Sandi Klavzar. Handbook of Product Graphs. CRC Press, Inc., 2nd edition, 2011.
- [15] Microsoft Bing Pulse (http://pulse.bing.com/).
- [16] Google Cloud Pub/Sub (https://cloud.google.com/pubsub/).
- [17] Shuping Ji, Chunyang Ye, Jun Wei, and Hans-Arno Jacobsen. Merc: Match at edge and route intra-cluster for content-based publish/subscribe systems. In Proceedings of the 16th Annual Middleware Conference, pages 12–24, 2015.
- [18] Reza Sherafat Kazemzadeh. Overlay Neighborhoods for Distributed Publish/Subscribe Systems. PhD thesis, University of Toronto, 2012.
- [19] Reza Sherafat Kazemzadeh and Hans-Arno Jacobsen. Partition-tolerant Distributed Publish/Subscribe Systems. In 30th IEEE Symposium on Reliable Distributed Systems (SRDS 2011), pages 101–110, Madrid, Spain, October 2011. IEEE.
- [20] R.S. Kazemzadeh and H.-A. Jacobsen. Publiy+: A peer-assisted publish/subscribe service for timely dissemination of bulk content. In *Distributed Computing Systems (ICDCS), 2012 IEEE 32nd International Conference on*, pages 345–354, June 2012.
- [21] Jay Kreps, Neha Narkhed, and Jun Rao. Kafka: a distributed messaging system for log processin. *NetDB Workshop*, pages 01–07, 2011.
- [22] Guoli Li, Vinod Muthusamy, and Hans-Arno Jacobsen. Adaptive content-based routing in general overlay topologies. Middleware '08, pages 1–21, New York, NY, USA, 2008. Springer-Verlag New York, Inc.
- [23] Wei Li, Songlin Hu, Jintao Li, and H.-A. Jacobsen. Community clustering for distributed publish/subscribe systems. In *Cluster Computing (CLUSTER), 2012 IEEE International Conference on*, pages 81–89, Sept 2012.
- [24] H.A. Jacobsen R. Hull M. Sadoghi, M. Jergler and R. Vaculin. Safe distribution and parallel execution of data-centric workflows over publish/subscribe abstraction. *IEEE Transaction on Knowledge and Data Engineering*, 27(10):2824–2838, 2015.
- [25] Deepankar Medhi and Karthikeyan Ramasamy. Network Routing: Algorithms, Protocols, and Architectures. Morgan Kaufmann Publishers Inc., San Francisco, CA, USA, 2007.
- [26] Vinod Muthusamy. Flexible Distributed Business Process Management. PhD thesis, University of Toronto, 2011.
- [27] E. Parsonage, H.X. Nguyen, R. Bowden, S. Knight, N. Falkner, and M. Roughan. Generalized graph products for network design and analysis. In *Network Protocols* (ICNP), 2011 19th IEEE International Conference on, pages 79–88, Oct 2011.
- [28] Helge Parzyjegla, Daniel Graff, Arnd Schröter, Jan Richling, and Gero Mühl. From Active Data Management to Event-Based Systems and More: Papers in Honor of Alejandro Buchmann on the Occasion of His 60th Birthday, chapter Design and Implementation of the Rebeca Publish/Subscribe Middleware, pages 124–140. Springer Berlin Heidelberg, Berlin, Heidelberg, 2010.

- [29] Mohammad Sadoghi, Martin Labrecque, Harsh Singh, Warren Shum, and Hans-Arno Jacobsen. Efficient event processing through reconfigurable hardware for algorithmic trading. *Proc. VLDB Endow.*, 3(1-2):1525–1528, September 2010.
 [30] Muhammad Adnan Tariq, Boris Koldehofe, Sukanya Bhowmik, and Kurt Rothermel. Pleroma: A sdn-based high performance publish/subscribe middleware. Middleware '14, pages 217–228, 2014.