Structure Evolution in Atoms of Those Elements Executing Confined Inter-State Electron Dynamics

Mubarak Ali

Department of Physics, COMSATS University Islamabad, Park Road, Islamabad – 45550, Pakistan, E-mail: <u>mubarak74@mail.com</u>, <u>mubarak74@comsats.edu.pk</u>

Abstract: A structure evolution in original format of exerting force at electron level in atoms of gas, semi-solid and solid behaviors does not obey the conventional insights falling under the Bravais crystal systems. This study deals with structure evolutions in atoms of those elements executing confined inter-state dynamics of their electrons. A structure gets evolved on amalgamation of atoms due to significantly attained dynamics. Structures evolve in different formats of exerting forces as per mechanism of electron dynamics in their atoms. In the neutral state, atoms transform heat energy into binding energy having shapes like tick, integral or Gaussian distribution symbol. The shape of binding energy depends on the inter-state gap of filled to unfilled state, which is related to outer ring in an atom. The evolving structure of atoms having identical ground points deals with forced exertions to suitable electrons at the same level, too. In atoms of space format, the structure evolves above the suitable level of ground surface. In atoms of grounded format, the structure evolves below the suitable level of ground surface. Dimensions of evolving structure depend on the number of electrons in the outer ring (of an atom) executing dynamics. When the execution of inter-state dynamics is only for one electron, one-dimensional structure is evolved. When the execution of inter-state dynamics is for two electrons, two-dimensional structure is evolved. In the atoms of those elements where three electrons of their outer rings simultaneously execute dynamics, a bit complex mechanism of structure evolution in those atoms is observed. An atom binds to the targeted atom at the points of their generated energy. In the structure evolution of space format and grounded format, amalgamating atoms bind to the targeted atom laterally from upward and downward sides respectively. In the structure of surface format, amalgamated atoms bind to the target atom adjacently. In

This is the final copy at arXiv server

each definite format, the adhering mono layers of bound atoms is by means of involved force and engaged energy. The chemical activity of involved force and engaged energy exploits the chemical reactivity, adhering mono layers of bound atoms laterally. This fundamental revolution is related to the process in which atoms of suitable elements evolve structures by exerting force at electron level in conservative mode, and it may shed a new light in the existing state of material science.

Keywords: Structure evolution; Conservative forces; Electron dynamics; Binding energy; Adjacent binding; Lateral binding

1. Introduction

The order of solid atoms in the form of unit cell having crystal structure is mainly recognized by Bravais Lattices. However, this concept should not be related to structure evolution of atoms through natural means. Structures of differently synthesized orientationally and non-orientationally controlled materials in the form of colloids, films, particles, nano-composite and nano-structures, etc. should be discussed in a different manner as compared to materials where a structure of atoms evolves. Bravais Lattices' concepts appear to be not workable when discussing about structures on practical grounds as atoms bind by recalling their inherent nature in the evolution process. A mechanism of structural formation through artificial means is also observable under microscopic analysis, which correlates neither to Bravais Lattices' concepts nor to pure mode of intrinsic nature of atoms. Those materials mainly appear to develop structure rather than evolve structure under certain transitional states of their atoms. To develop those materials under a particular scheme, their atoms first amalgamate for significantly attained dynamics, and different amounts of photons and energy are secondly utilized to develop them [1].

A unit cell defines the basis of binding of certain atoms in the form of crystal structure. The repeating patterns in the space are said to be located at the points of Bravais Lattices, which define three-dimensional space; there are also fourteen ways involving the seven crystal systems. However, new insights and perspectives coupled with observations and visualizations of materials at atomic and nano scales enable one

to identify the behavior of on-going process under certain conditions of the process. Nonetheless, this still requires understanding of the intrinsic nature of an atom. In fact, it was not the case with evolving or developing structure of atoms belonging to various elements, but it was the matter of identifying features by tracing the nature and behavior of atoms. They are now becoming apparent in terms of attained dynamics and electron dynamics. Thus, energy and force should govern both kinds of dynamics in relation to the intrinsic nature of atoms. The employed process parameters should be more concentrated from the side of extrinsic behaviors of atoms. Developing gold tiny particles, nanoparticles and particles in different shapes and structures is subjected to the modes of customized energy and encapsulated forces [1].

With the application of advanced microscopy, atoms at work are observed revealing the charge dynamics [2]. With the help of advanced microscopy, it is now possible to observe the structure of tiny-sized particles near atomic resolution revealing different attained dynamics and electron dynamics of their atoms [1, 3, 4]. Platinum nanoparticles synthesized in solution provide means to understand the structure at nanoscale [5]. In gallium arsenide nanowires, Jacobsson et al. [6] observed that the crystal phase switched under varying growth conditions. Tuma et al. [7] discussed the physics of a phase transition of neurons from amorphous to crystal state. Zhao and Yang [8] studied the structure evolution of indium selenide by varying the pressure. Rensberg et al. [9] demonstrated phase transition in vanadium dioxide material, where optical properties changed depending on its attained state. Previous studies of gold particles [1, 3, 4, 10, 11], silver particles [4], particles of binary composition of gold and silver [4], and grains of carbon-based films [12, 13] concluded that amalgamation of atoms take place through their attained dynamics. Again, a study on the development of mono layer triangle-shaped tiny particle along with modification of arrays of atoms into structures of smooth elements has been discussed [14]. Predictor packing while developing particles of high aspect ratio shapes under tuned parameters of the process was discussed [15]. About 25 to 144 gold atoms in a cluster formed a non-face centered cubic geometric structure, whereas face centered cubic structure formed beyond this range [16]. Some of the studies have discussed and shown live visuals of amalgamating particles [17-21],

which indicate the crucial role of dynamics to regulate morphology-structure in different materials. Input source of energy in those processes is a photonic current instead of electric current [22] and analogy between photon and electron has been resolved [23]. The origin of nature in atoms of gaseous and solid behaviors was explained [24]. Atomic behavior of tiny-sized particles was considered substantial when they were used as nanomedicine [25].

Solid atoms executing electron dynamics require certain conditions to evolve structure depending on the nature of attained dynamics followed by the execution of confined inter-state electron dynamics. Atoms of semi-solid behavior bind without searching certain condition required to execute their electron dynamics. Their amalgamation per unit area is suitably tracked by the difference of available forces along the opposite poles, where engaged energies bind them. Carbon atoms in graphite state develop two-dimensional structure, which has been referred elsewhere [26]. At the instant of amalgamation of graphite atoms for two-dimensional structure, they do not require to execute electron dynamics. In fact, graphite atoms do not remain active to execute electron dynamics in the non-availability of typical energy. Therefore, in a certain electronic configuration, atoms can bind only due to attained dynamics. Such atoms attain equilibrium state prior to their amalgamation. Hence, electrons do not undertake dynamics as required filled states keep the equilibrium state of atom. In the absence of typical energy, electrons do not transfer to nearby suitable unfilled states to originate new state of a carbon atom. Graphite atoms keep the structure only under the arrested energy, which performs action having a weak force. So, the structures of atoms represent the class of soft materials. However, binding of graphite atoms for onedimensional structure executes electron dynamics but under a balanced behavior of force [26]. In this case, a typical energy should be involved at the first stage. Under varying chamber pressure in hot-filaments vapor deposition, typical energy coming near the substrate is at different rate [27]. So, atoms of semi-solid behavior have ground points at suitable level of ground surface. They require a low level of certain conditions for binding to targeted atoms as such atoms are related to elements of exerting force in surface format.

However, atoms of some elements which show a condensed or gaseous behavior having ground points above the suitable level of ground surface require certain conditions for binding to targeted atom as such atoms are related to elements of exerting force (at electron level) in space format. Atoms of some elements which show solid behavior having ground points below the suitable level of ground surface also require certain conditions for their binding to targeted atom as such atoms are related to elements of exerting force (at electron level) in grounded format. Atoms of some elements of exerting force (at electron level) in grounded format. Atoms of some elements which show highly solid behavior having ground points much below the suitable level of ground surface require intensive conditions for their binding to targeted atom as such atoms are related to elements of exerting force (at electron level) in ground points much below the suitable level of ground surface require intensive conditions for their binding to targeted atom as such atoms are related to elements of exerting force (at electron level) in highly grounded format. So, the atoms having ground point much below the suitable level of ground surface involve much varied conditions in the process of their synthesis. Atomic structure of titanium and nitrogen was described, where gas and solid atoms maintain a common ground point while dealing with the certain transition states to develop a structure of hard coating [28].

A structure plays a central role to govern many remarkable applications. It is also the source of transportation of energy in its different forms along with the propagation of photonic current from generation point to consumption point. Therefore, to study and understand structure evolution in atoms of different elements available above the suitable level of ground surface, at suitable level of ground surface and below the suitable level of ground surface are a topic of interest as well as demand. In this work, the binding mechanism of different atoms evolving structure in original format of their ground points is discussed. In original format of ground point, atoms of suitable elements dealing with the conservative forces are discussed here. A conservative force is here only 'to involve' generating the conserved amount of energy in certain shape, which is engaged to bind the atoms.

2. Results and Discussion

Due to built-in inter-state gap limitation, a carbon atom in any state does not undertake the exertion of conservative forces to electrons. Thus, a carbon atom is not eligible to

'evolve' a structure. Due to the limitation of inter-state electron gap, atoms of different carbon allotropes also do not adopt to 'develop' a structure fully. Therefore, atoms of carbon in their any allotropic form neither 'evolve' nor 'develop' the structure. They partially evolve and partially develop their structure; hence, they simply form a structure. Depending on the nature of state of a carbon atom, it goes either for exertion of partially conservative forces to suitable electrons or for exertion of non-conservative forces to suitable electrons [26]. Initially, a gas carbon atom is converted into graphite, nanotube, fullerene, lonsdaleite, diamond and graphene atoms under the exertion of balanced forces to suitable electrons, where first energy (typical energy) is involved [26]. However, structures of lonsdaleite, diamond and graphene along with glassy carbon formed under the exertion of non-conservative forces to suitable electrons [26]. Frictional forces, which are due to highly non-conservative paths, are anticipated as well while developing the hard coating of different behavior gas and solid atoms [28]. So, a hard coating of different natured atoms is deposited through the process of 'development'. However, suitable atoms should 'evolve' structures in the neutral state, where exertions of conservative forces to electrons occur, and this is the topic of study here.

A structure is utilized to express its stability in terms of application which is emerged. The stability of structure is at a different scale and is for different functioning. It should depend on inherent nature of comprised atoms along with their ordering. Atoms belonging to different elements look for different conditions of their structure evolution. They should watch different conditions based on their intrinsic nature. To evolve different structures, a goal of introducing certain conditions of the process should be to control atoms both in terms of attained dynamics (of usefulness) and electron dynamics.

Solid atoms do not bind by only Van der Waals forces, where in addition to a distinctive force, energy is also required [3, 11, 14]. Their bindings also do not comply with the electrostatic interactions (Coulomb's Law) [14]. Again, a positive or negative charge does not work towards the intriguing thought and towards achieving concept-based knowledge. None of the atoms evolving structures of different characteristics ionize [22]; they ionize neither on amalgamation (binding) nor prior to amalgamation.

However, an atom can undertake differently attained dynamics as per the set local conditions of process. A silicon atom executes confined inter-state electron dynamics transforming heat energy into photon energy shaped like a wave [23]. A solid atom when converted into liquid transition state, it decreases the potential energy of electrons under decreasing exerted gravitational force, which is not the case with a gas atom [24]. The lattice (energy knot net) of a carbon atom along with electronic configuration of different states is described in a separate study [26]. Again, hard coating developed due to the altered ground points of gas and solid atoms attained the common point of deposition [28].

These studies enlighten us about the evolution of structure in atoms and depend on their suitable level of ground surface, where forces exerting to suitable electrons in neutral state execute dynamics. Such types of atoms can be divided into three main categories: atoms having ground points above the suitable level of ground surface, atoms having ground points at suitable level of ground surface, and atoms having ground points below the suitable level of ground surface. In the case where ground points of atoms remain above the suitable level of ground surface, they are eligible to evolve different structures while exerting forces to suitable electrons in space format. In the case where ground points of atoms remain at suitable level of ground surface, they are eligible to evolve different structures while exerting forces to suitable electrons in surface format. In the case where ground points of atoms remain below the suitable level of ground surface, they are eligible to evolve different structures while exerting forces to suitable electrons in surface format. In the case where ground points of atoms remain below the suitable level of ground surface, they are eligible to evolve different structures while exerting forces to suitable electrons in grounded format.

In estimated axes of surface format, the relevant poles of exerting forces to electrons of semi-solid atoms are shown in Figure 1; atoms of semi-solid behaviors do not involve a zone of zero-force for their electrons. So, electrons in semi-solid atoms when in neutral state also deal with the exertion of force along normal lines drawn from their centers, i.e., along 0° orientation from both north and south sides as indicated by 'center point of a semi-solid atom' in Figure 1. This is related to the manner by which overt photons inter-crossed to form lattices of atoms in semi-solid elements.

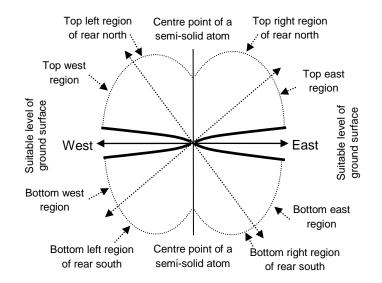


Figure 1: Estimated axes of surface format showing exertion of forces along different poles of electrons in atoms of semi-solid behavior when executing confined inter-state dynamics to generate binding energy

For structure evolution in surface format, atoms of suitable elements amalgamate due to significantly attained dynamics, where exerting forces to electrons remain along the east-west poles and sub-poles of east-west poles. When execution of inter-state dynamics is eligible for one electron, two electrons, three electrons or four electrons of the targeted atom, it evolves the structure of one-dimension, two-dimension, threedimension or four-dimension respectively.

Estimated axes of forces exerting in space format are shown in Figure 2. In atoms of space format, forces exerted along the north-side, east-side and west-side of electrons. By binding to targeted atoms from upper side, gaseous atoms evolve foggy structures.

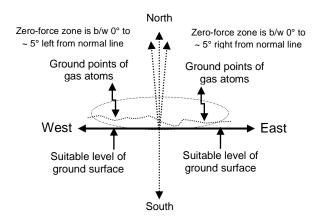


Figure 2: Estimated axes of space format showing exertion of forces along different poles of electrons in atoms of gas behaviors when executing confined inter-state dynamics to generate binding energy

Atoms of gas behaviors evolve structure in the space format. Atoms enabled binding to targeted atom having ground point above the suitable level of ground surface. The atoms of gas behaviors are amalgamated above the suitable level of ground surface, so they also keep ground point of gas behavior structure above the suitable level of ground surface. When inter-state dynamics of such atoms are in one electron or two electrons, they help in directing the evolution of the structure in one-dimension or two-dimension respectively. Nevertheless, the generated binding energy under the execution of electron dynamics has a large portion due to levitational factor of the exerted forces to relevant electrons here.

A zero-force zone does not deal with any exertion of force to electron along $\sim 5^{\circ}$ (upto 0°) orientation from its north side (both left and right sides) as shown in Figure 2. So, electrons of left-side to centre of the atom keep orientation along $\sim 5^{\circ}$ left to normal lines drawn from their centers, whereas electrons of right-side to centre of the atom keep orientation along $\sim 5^{\circ}$ right to normal lines drawn from their centers. This zero-force zone is available in atoms of all gas behaviors. This is related to the manner by which overt photons inter-crossed to form lattices of atoms in gaseous elements. Hence, electrons are positioned under the orientation in neutral state of their behavior, and so is the case for their atoms to be in neutral state.

The evolution of structure in the grounded format is in all those atoms which retain ground points below the suitable level of ground surface. When inter-state dynamics in solid atoms is for one electron or two electrons, they evolve the structure of onedimension or two-dimension respectively. Here, the forces exerted to electrons of atoms are because of gravitational behavior, and so are the forces exerted along the southside, east-side and west-side of suitable electrons of atoms. Atoms evolve structures of different dimension by generating binding energy, and atoms bind to the targeted ones from the lower side. Axes of forces exerting to electrons of solid atoms in grounded format along with the zero-force zone are shown in Figure 3. Electrons do not deal with exertion of force when the orientation is 5° (upto 0°) along the normal lines drawn from their centers. This is related to the manner by which overt photons inter-crossed to

construct lattices of atoms in solid elements. Orientation is from the south side (both left and right sides).

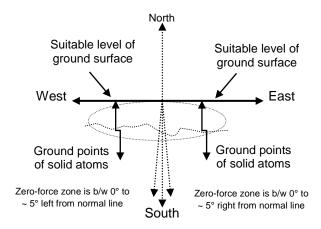
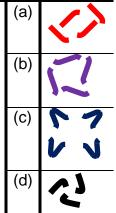


Figure 3: Estimated axes of grounded format showing exertion of force along different poles of electrons in atoms of solid when executing confined inter-state dynamics to generate binding energy

Atoms of all those elements have neutral states which are eligible to execute electron dynamics. Here, conservative forces are involved to generate conservative energy in the shape of inter-state gap in forward-back cycle of electron dynamics. Gas atoms attain neutral state when their left-positioned electrons keep orientation ~5° on left sides of normal lines drawn to their centers and when their right-positioned electrons keep orientation ~5° on right sides of normal lines drawn to their centers.

The structure evolution in atoms of different formats involves the exertion of forces to electrons along their two poles, three poles or four poles. An electron executing interstate dynamics belongs to a suitable quadrant of atom. Only electrons of the outer rings in atoms of suitable elements execute dynamics when they get unfilled states of nearby outer rings. In the case where forces exerted along two poles of electron are involved, generated energy along the trajectory is shaped like a tick symbol. It retrieves position from the original state due to limitation of built-in inter-state gap in atom. In the case where exerting forces for three poles of electron are involved, energy generated along the trajectory is shaped like an integral symbol. It retrieves its position from the original state without occupying the nearby unfilled state. In the case where exerting forces for four poles of electron are involved, energy generated along the trajectory is shaped like an integral symbol. It retrieves its position from the original state without occupying the nearby unfilled state. In the case where exerting forces for four poles of electron are involved, energy generated along the trajectory is shaped like 'Gaussian distribution of both ends turned'. Different shapes of binding energy in atoms of different formats are generated when exertion of forces along the two poles, three poles and four poles are exerted as shown in Figure 4 (a-c) respectively. Here, electrons executed the dynamics for only one forward-back cycle. So, an electron overlapped energy of the same shape (generated in the forward direction dynamics and reverse direction dynamics) of its execution. In dynamics of reverse direction cycle, an electron restores the state originally occupied in the atom. In atoms of certain elements where the dynamics executed under a bit disturbed exertion of forces along two poles, *L*-shaped energy is generated, which is also shown in Figure 4 (d). The generated binding energy due to the execution of electron dynamics by atoms of suitable elements indicate that generated photons are not only in a wave like shape, but they are also in other shapes as in the case of shape of binding energy shown in Figure 4 (a, b and d). A binding energy is forced energy of a unit photon, which is generated under the execution of one forward-back cycle of electron dynamics. Further details on photons of different shapes are given in the separate study [23].

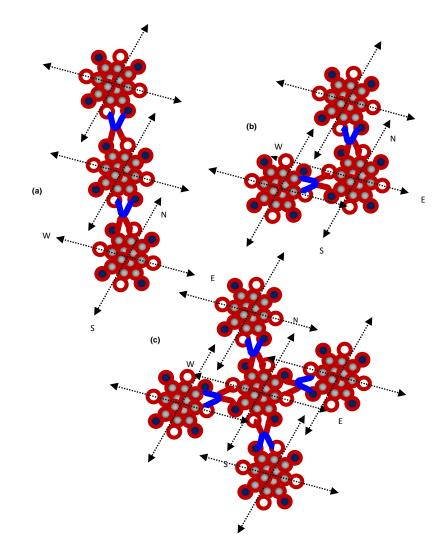
Figure 4: (a) binding energy shaped like tick symbol generated by the execution of electron dynamics in a suitable atom, where exertion of forces is along the two poles, (b) binding energy shaped like integral symbol generated by the execution of electron dynamics in a suitable atom, where exertion of forces is along the three poles, (c) binding energy shaped like 'Gaussian distribution of both ends turned' generated by the execution of electron dynamics in a suitable atom, where exertion of forces is along the three poles, the execution of electron dynamics in a suitable atom, where exertion of both ends turned' generated by the four poles and (d) binding energy shaped like '*L*' generated by the execution of electron dynamics in a suitable atom, where a bit disturbed exertion of forces is along the two poles but in a highly controlled manner

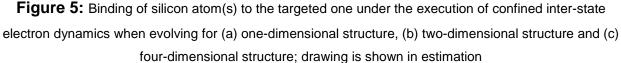


Three-dimensional structures in all those solid elements get evolved when atoms possess the ground points below the average level of ground surface. Binding energy shaped like '*L*' is generated by the execution of confined inter-state electron dynamics of those atoms as shown in Figure 4 (d). Here, one electron of the outer ring remained along the south-pole. One of them remained near the east-pole and one near the west-pole to keep the solid behavior of their atom. A suitably positioned filled state electron attempted to transfer to the suitable unfilled state, where that electron could not entirely

cross to south-pole of atom. It retrieves back without having contact with energy knot of nearby unfilled state. That electron does not visualize the forced exertion along its relevant side because of facing the certain portion of energy knot clamped to that nearby unfilled state. Certain portion of energy knot is precisely in front of faced side of that electron. This entire process of generating energy shaped like 'L' is being controlled at the centre of atom. Remaining two electrons of outer ring also execute the dynamics in a similar manner. They do not involve the crossing of east-pole and west-pole of their atom. They just attempt to cross those poles. Because of reaching suitably filled state electron near to suitably positioned unfilled state, that electron (of filled state) retrieves from original state instead of occupying that unfilled state. The exerting force to that electron is rightly nullified by the region of energy knot clamped to a positioned unfilled state. So, that electron does not position to a new state and occupies the state back under the settlement of centre of atom. Thus, that electron plots the shape of trajectory like 'L' alphabet. Each such positioned electron generates energy shaped like 'L' in the single attempt of execution. Hence, its atom evolves three-dimensional structure. Such evolved structures of atoms are expected to have a naturally finished surface and tough features. The element of ductility is minimized due to the involvement of minute level of turning force in their binding energy. Such atoms deal with a partial lateral binding and a partial adjacent binding in their structural evolution.

A neutral state atom keeps electrons with no contact with their clamping energy knots, where each of them remains in their respective energy knot. Thus, electron is being controlled by the orientationally controlled forces exerting along the fixed poles. Here, due to the equal exertion of forces to electron along the east and west sides, the exertion of forces to its north and south tips becomes equal in each case. Under suitable fabrication process, all electrons of silicon atom can work neutrally, where all four electrons of outer ring are eligible to execute confined inter-state dynamics. For shaping heat energy into binding energy under the execution of confined inter-state electron dynamics of targeted atom, the requirement of binding atoms is to amalgamate them under significantly attained dynamics.





When one amalgamated atom binds to point of generated energy of one electron in silicon atom, that amalgamating atom executed confined inter-state dynamics to evolve one-dimensional structure as shown in Figure 5 (a). When two amalgamated atoms bind to points of generated energy of two electrons, those amalgamating atoms executed confined inter-state dynamics to evolve two-dimensional structure of silicon as shown in Figure 5 (b). When four amalgamated atoms bind to points of generated energy of four electrons in silicon atom, those amalgamating atoms executed confined inter-state dynamics atoms bind to points of generated energy of four electrons in silicon atom, those amalgamating atoms executed confined inter-state dynamics to evolve four-dimensional structure of silicon as shown in Figure 5 (b).

(c). Here, a three-dimensional evolution of structure is also possible if the heat energy is not available for the electron of fourth quadrant.

A silicon atom keeps ground point at suitable level of ground surface, so inter-state dynamics of electrons mainly executed in surface format. At minute level, elements of levitational and gravitational forces involved for which a detailed study is given elsewhere [23]; when confined inter-state electron dynamics involve forces of all four poles, they generate photon energy shaped like a wave, which has the characteristics of current.

In structure evolution of atoms dealing mainly with force in surface format, amalgamated atoms bind adjacently to the targeted atom by their generated energy, where the dimensionality (and length) of structure depends on the rate (mode) of amalgamating atoms under specified orientations. This is the case in atoms of space format and grounded format. However, in structure evolution of atoms dealing mainly with force in space format, generated energy of amalgamated atoms binds laterally to generated energy of targeted atom from the upward side. In structure evolution of atoms dealing mainly with force in grounded format, generated energy of amalgamated atoms binds laterally to generated energy of targeted atom but from the downward side.

Electron dynamics is related to the changing aspects of an electron within the naturally built-in inter-state gap. Attained dynamics of atoms signify the changed aspects of amalgamated atoms. Confined inter-state electron dynamics is executed under the exertion (involvement) of conservative forces as is the case in the present study. However, non-confined inter-state electron dynamics is executed under the exertion (engagement) of non-conservative forces as is the case in lonsdaleite, diamond and graphene structures (atoms), and partially confined inter-state electron dynamics is executed under the exertion (engagement) of partially conservative forces as is the case is the case is the case is the case in dynamics is executed under the exerting (engagement) of partially confined inter-state electron dynamics is executed under the exerting (engagement) of partially conservative forces as is the case is the case is the case is the case in graphite, nanotube and fullerene structures (atoms) [26].

Atoms belonging to metals of even least solid behavior possess many rings of electrons, where their outer ring has several unfilled states including palladium. Those atoms possess unfilled states in a smaller number. Atoms of those elements are eligible to evolve structures related to grounded format. So, it is similar in the case of gold,

silver, platinum, etc. Therefore, atoms of certain elements working below the suitable level of ground surface are candidates to evolve different structures of grounded format, where the regions of forces belonging to east and west poles also play a significant role.

In those gas and solid atoms where electrons deal with exertion of force for only three poles, their atoms generate energy of shape like integral symbol. In those gas and solid atoms where electrons take over exerting forces for only two poles, their atoms generate energy of shape like tick symbol.

The bound atoms of mono layers adhere laterally by exploiting the chemical reactivity of involved force and engaged energy. The exploited chemical reactivity is due to the activity of involved force and engaged energy. Force and energy do not bypass each other in regular order, and mono layers of atoms are with a bit different orientations and alignment of electrons. So, binding of mono layers laterally is by the dot-shaped bed of involved force and engaged energy. The formation of dot-shaped bed between mono layers is because of chemical activity of force and energy, whereas binding of mono layers laterally is because of the chemical reactivity of exploited force and energy. Force and energy trapped between mono layers restore the contraction and expansion in nets of bound atoms. Force and energy utilized to adhere mono layers laterally are not related to a photon. Here, a force is related to dot force (chemical force) and energy is related to heat energy (chemical energy). Gaseous state atoms of each forming new mono layer bind from the upper side in space format. Solid state atoms of each forming new mono layer bind from the lower side in grounded format. However, it is required to investigate layer by layer adhering atoms in various elements.

The evolution of structures like simple cube, face-centered cube and body-centered cube, etc. are not possible in atoms of none of the elements and validity of the Bravais Lattices' concepts may fulfil only in the case of certain structures, where atoms amalgamated only under their attained dynamics. To express evolution of structure in different class of atoms, it is under the execution of their electron dynamics as per occupied zones of exerting forces. This is also because atoms do not obey their conventional insights to explain structure as their existence is meant for certain behavior. The amalgamations of atoms in primitive cell of face-centered cube require

order in terms of attained dynamics with respect to the atom at the center of each face. Again, amalgamated atoms bind to the central atom of the six faces while evolving primitive cell of the body-centered cube, which appears to be again illogical.

To evolve ordered structures of atoms in their binary or ternary composition, it becomes intricate due to the insertion of atoms dealing with different mode of electron dynamics. Structures of mixed (uneven) orientations involve different ordering in bound atoms. So, evolution of non-crystalline or amorphous structure is in the mixed orientation order. In the structure of mixed orientation, where atoms deal with uniform behavior of binding in the long range, they can be termed as materials of long-range order. In the structure of mixed orientations, where atoms deal with uniform behavior of binding in the short range, they can be termed as materials of short-range order. All those atoms of solid behavior, which evolve structures of suitable dimensions in any format, also evolve structures of mixed orientations as per deviation of their natural sort of conditions. However, atoms that either dissociate from their precursors or eject from their sources, amalgamate at dedicated substrates, flat interface or other kinds of surfaces, which are as per their attained dynamics. They develop (not evolve) a structure because of keeping certain transition state, which is not in neutral mode of atoms. A platform to evolve certain structures influences the ordering of atoms. Some aspects of the implications of input parameters on the localized process conditions in amalgamation of carbon atoms at such platforms are discussed [12, 13, 27]. In addition to main process parameters, developing structures pursue the control of parameters locally as well. A bit intricate process condition due to the addition of contaminants may result into the disfiguring of developing structure and repeated orders of atoms forming a structure in expanded lattice.

In a structure, where atoms do not undertake regularity in terms of attained dynamics, a mixed order structure gets developed. The evolution of a structure in mixed orientation involves non-orientated ordering of atoms either in a long range or in a short range depending on the consistency in attained orientation of amalgamated atoms. In such structures, atoms deal with frustrated dynamics of their amalgamation. In indigenously developed processes, the varied localized conditions, input parameters and platform can influence ordering of atoms in certain dimension. A mixed orientation structure develops due to frustrated amalgamation of atoms.

The structural evolution of atoms with respect to electronic structures of different atoms accommodating force and energy in a certain manner is a process of chemical reactivity. This is the case with structure evolution in all three formats for atoms of conserved force engaging a conserved energy too. To evolve master structures in neutral state of atoms dealing with the conservative forces, their certain electrons are required to exert forces for at least two poles to attain the successful dynamics. So, atoms under neutral states evolve a master structure. A master structure is an original structure related to first-hand evolved structure of atoms.

A tiny-shaped particle of mono layer represents the three-dimensional structure of surface format, where atoms of arrays elongated to develop their structures of smooth elements [14]. A modified structure is a structure where atoms are bound under certain transition states dealing with elongation or deformation. A further modified shaped structure is related to the development of structure under the forcing energy of travelling photons along the interface, where atoms of arrays are elongated first under the exertion of forces along the relevant poles of their electrons. In natural sort of environment, they (suitable atoms) deal with both force and energy in a conserved manner and their structure gets evolved.

Our investigations possess a difference between monolayer and mono layer. Mainly, a "monolayer" designates to the ordering of atoms in a single layer in the form of assembly having compactness. On the other hand, a "mono layer" mainly designates to a layer of specific shape of atoms covering for a selected area; on joining mono layers in lateral manner, they increase lateral width of their atoms.

3. Conclusion

Atoms of different elements execute electron dynamics in different formats of exerting forces. On amalgamation under significantly attained dynamics and when in the neutral state, the nature of atomic structure governs the mechanism of its binding to another atom. Here, confined inter-state electron dynamics generate (engage) conserved

(binding) energy by involving the force of conserved behavior. The shape of generated energy for forward-back cycle of electron dynamics is in accordance with the inter-state gap of atom binding to energy of identical shape generated by the amalgamated atom.

Atoms of different gas behavior elements keep ground points above the suitable level of ground surface. They involve exertion of force to one electron or two electrons of outer rings; as a result, structures of one-dimension or two-dimension evolve respectively. Solid atoms of suitable elements keep ground points below the suitable level of ground surface when evolving structures of one-dimension or two-dimension, so inter-state dynamics of their one electron or two electrons executed respectively. Atoms of certain behavior evolve structures of three-dimension as well, where they involve the exerting forces to three electrons of their outer rings in a bit disturbed manner.

Electrons in gas atoms within the orientation of 5° right to 5° left from the respective normal lines drawn from their centers deal with a zero-force zone along the north poles. Electrons in solid atoms within the orientation 5° right to 5° left from the respective normal lines drawn from their centers deal with a zero-force zone along the south poles. Atoms of gaseous and solid elements behave neutral in the zone of zero-force. Neutral electrons of semi-solid atoms only deal with the orientation of zero degree from the respective normal lines drawn from their centers.

In the case of atoms evolving structure of space format and grounded format, the generated binding energy is in the shape of tick symbol, where exerting force to suitable electron in outer ring is related to only two poles. However, in the case where an atom undertakes a bit disturbed behavior of exerting forces along two poles of electron, the generated binding energy is in the shape of '*L*' symbol. Such atoms evolve a structure of three-dimension rather than one- or two-dimension. This is because of an electron executing disturbed dynamics in extremely organized way while in an attempt to cross the pole of atom. When forces exerted to electrons are along the three poles, the generated binding energy of atoms evolving structure in space format and grounded format is in the shape of integral symbol. When forces exerted to electrons are along the to electrons are along the four poles, the generated binding energy of atoms evolving structure in surface format is in the shape of 'Gaussian distribution of both ends turned'. Here, structure

evolves in four-dimensional as all four electrons in outer ring participated to execute inter-state dynamics. This is only possible in atoms of semi-solid behavior but not in the case of carbon atom. However, atoms of semi-solid behavior do execute inter-state dynamics for one electron, two electrons or three electrons to evolve structure of one-, two- and three-dimensions respectively.

Shaped energy binds atoms of neutral behaviors to evolve structures of space format, surface format or grounded format, which is generated under the execution of confined inter-state electron dynamics. For structure evolution in surface format, generated energy between the atoms binds them adjacently. For structure evolution in space format, generated energy between the atoms binds them laterally from the upward side. For structure evolution in grounded format, generated energy of atoms binds them laterally from the downward side. For three-dimensional structure evolution, solid atoms belonging to suitable elements bind partially in the lateral manner and partially in the adjacent manner, where binding energy of *L*-shape binds atoms.

For evolution of structure in space format, atoms do not deal with exertion of forces to south sided tips of their electrons. For evolution of structure in surface format, atoms mainly deal with exertion of forces along the east and west poles of their electrons, where forces of north-south poles intervene at a less pronounced level. For evolution of structure in grounded format, atoms do not deal with the exertion of forces to north sided tips of electrons.

Binding layer by layer atoms in each specified format is by means of involving force and engaging energy between their mono layers; in grounded format, binding atoms of each new mono layer is from the lower side, whereas in space format, binding atoms of each new mono layer is from the upper side. Mono layers adhere laterally because of exploiting chemical reactivity of involved force and engaged energy. For each format of exerting force to atoms, lattice of an atom changes the nature of probing, so is the exertion behavior of force at electron level, too. These challenge the chemists, process and chemical engineers to quantify the rate of reactants and products at different scales. How is the probing of nets of atoms in space, ground and underground

environments possible, and how is the filling of matter of electron size into lattices of sketches (atoms) possible, leaving us an intriguing note?

As an outlook for future, this study recommends investigating the detailed mechanisms of structural evolution of atoms in all class of elements, their compounds and different compositions in accordance with the force and energy behaviors at their suitable level of ground surface, above the suitable level of ground surface and below the suitable level of ground surface. Understanding the attained dynamics of atoms to evolve structure of certain size and shape prior to studying electron dynamics is also essential. The mechanism of evolving structures in atoms of different formats can be developed at ground level. This requires incorporating the same hierarchies in developing a process as atoms are with suitable environments. Atoms experience exerting forces to electrons in their relevant formats. Now, it is possible to elucidate binding mechanism of evolving structure in identical and different classes of atoms. This leads the study of structure-property relationship to describe a pure and sustainable science.

References

- Ali, M., Lin, I –N. Controlling morphology-structure of gold tiny particles, nanoparticles and particles at different pulse rates and pulse polarity. *Adv. Nat. Sci: Nanosci. Nanotechnol.* **10**, 025015 (2019).
- Kisielowski, C. Observing Atoms at Work by Controlling Beam–Sample Interactions. Adv. Mater. 27, 5838-5844 (2015).
- Ali, M., Lin, I –N. Effects of the Electronic Structure, Phase Transition and Localized Dynamics of Atoms in the Formation of Tiny Particles of Gold. (2020), <u>http://arxiv.org/abs/1604.07144v17</u>
- Ali, M., Lin, I N., Yeh, C. -J. Tapping Opportunity of Tiny-Shaped Particles and Role of Precursor in Developing Shaped Particles. *NANO* 13, 1850073 (2018).
- 5. Park, J., *et al.* 3D structure of individual nanocrystals in solution by electron microscopy. *Science* **349**, 290-295 (2015).

- Jacobsson, D., *et al.* Interface dynamics and crystal phase switching in GaAs nanowires. *Nature* 531, 317-322 (2016).
- Tuma, T., Pantazi, A., Gallo, M. L., Eleftheriou, E. Stochastic phase-change neurons. *Nature Nanotech.* **11**, 693-699 (2016).
- Zhao, J., Yang, L. Structure Evolutions and Metallic Transitions in In₂Se₃ Under High Pressure. *J. Phys. Chem. C* **118**, 5445-5452 (2014).
- 9. Rensberg, J. *et al.* Active Optical Metasurfaces Based on Defect-Engineered Phase-Transition Materials. *Nano Lett.* **16**, 1050-1055 (2016).
- Ali, M., Lin, I N. Development of Gold Tiny Particles and Particles in Different Sizes at Varying Precursor Concentration. *Adv. Nat. Sci: Nanosci. Nanotechnol.* **11**, (2020) 015006.
- 11. Ali, M., Lin, I –N. Formation of tiny particles and their extended shapes: origin of physics and chemistry of materials. *Appl. Nanosci.* **9**, 1367-1382 (2019).
- Ali, M., Lin, I –N. Phase transitions and critical phenomena of tiny grains carbon films synthesized in microwave-based vapor deposition system. *Surf. Interface Anal.* 51, 389-399 (2019).
- 13. Ali, M., Ürgen, M. Switching dynamics of morphology-structure in chemically deposited carbon films –a new insight. *Carbon* **122**, 653-663 (2017).
- 14. Ali, M. Tiny-Shaped Particles Developing Mono Layer Shape Dealing with Localized Gravity in Solution Surface. (2020), <u>http://arxiv.org/abs/1609.08047v24</u>
- Ali, M., Lin, I N., Yeh, C. J., Predictor Packing in Developing Unprecedented Shaped Colloidal Particles. NANO 13, 1850109 (2018).
- Negishi, Y. *et al.* A Critical Size for Emergence of Nonbulk Electronic and Geometric Structures in Dodecanethiolate-Protected Au Clusters. *J. Am. Chem. Soc.* 137, 1206-1212 (2015).
- 17. Manoharan, V. N. Colloidal matter: Packing, geometry, and entropy. *Science* **349**, 1253751 (2015).
- Suzuki, Y., Cardone, G., Restrepo, D., Zavatteri, P. D., Baker, T. S., Tezcan, F. A. Selfassembly of coherently dynamic, auxetic, two-dimensional protein crystals. *Nature* 533, 369-373 (2016).

- Evers, C. H. J., Luiken, J. A., Bolhuis, P. G., Kegel, W. K. Self-assembly of microcapsules via colloidal bond hybridization and anisotropy. *Nature* 534, 364-368 (2016).
- 20. Epstein, I. R., Xu, B. Reaction–diffusion processes at the nano- and microscales. *Nature Nanotech.* **11**, 312-319 (2016).
- 21. Matsumoto, Y. Vascular bursts enhance permeability of tumour blood vessels and improve nanoparticle delivery. *Nature Nanotech.* **11**, 533-538 (2016).
- 22. Ali, M. Atoms of None of the Elements Ionize While Atoms of Inert Behavior Split by Photonic Current. (2020), http://arxiv.org/abs/1611.05392v24
- 23. Ali, M. Heat and Photon Energy Phenomena: Dealing with Matter at Atomic and Electronic Level. (2017), <u>https://www.preprints.org/manuscript/201701.0028/v10</u>
- 24. Ali, M. Atoms in Gaseous and Solid States and their Energy and Force Relationships under Transitional Behaviors. (2020), https://www.researchgate.net/publication/323723379
- 25. Ali, M. Nanoparticles Photons: Effective or Defective Nanomedicine. *J. Nanomed. Res.* **5**, 241-243 (2018).
- 26. Ali, M. Atomic Structure and Binding of Carbon Atoms. (2019), https://www.preprints.org/manuscript/201801.0036/v10
- 27. Ali, M., Ürgen, M. Depositing Morphology and Structure of Carbon Films under Varying Chamber Pressures. (2020), <u>https://arxiv.org/abs/1802.00730v12</u>
- 28. Ali, M., Hamzah, E., Toff, M. R. M. Hard Coating Deposits: Incompatible Working Energy and Forced Behaviors of Gas and Solid Atoms. (2019), <u>https://www.preprints.org/manuscript/201802.0040/v10</u>
- 29. Ali, M., Lin, I –N. Nucleation and Structural Identification in Gold Particles of High Aspect Ratios Developed through Mechanistic Approach. (2020), https://doi.org/10.26434/chemrxiv.11475300.v3

Author's biography:



Mubarak Ali graduated from University of the Punjab with BSc (Phys & Maths) in 1996 and MSc Materials Science with distinction from Bahauddin Zakariya University, Multan, Pakistan (1998); his thesis work completed at Quaid-i-Azam University Islamabad. He gained PhD in Mechanical Engineering from the Universiti Teknologi Malaysia under the award of Malaysian Technical Cooperation Programme (MTCP;2004-07) and postdoc in advanced surface technologies at Istanbul Technical University under the foreign fellowship of The Scientific and Technological Research Council of Turkey (TÜBİTAK, 2010). He completed another postdoc in the field of nanotechnology at the Tamkang University Taipei (2013-2014) sponsored by National Science Council now M/o Science and Technology, Taiwan (R.O.C.). Presently, he is working as Assistant Professor on tenure track at COMSATS University Islamabad (previously known as COMSATS Institute of Information Technology), Islamabad, Pakistan (since May 2008) and prior to that worked as assistant director/deputy director at M/o Science & Technology (Pakistan Council of Renewable Energy Technologies, Islamabad, 2000-2008). He was invited by Institute for Materials Research, Tohoku University, Japan to deliver scientific talk. He gave several scientific talks in various countries. His core area of research includes materials science, physics & nanotechnology. He was also offered the merit scholarship for the PhD study by the Higher Education Commission, Government of Pakistan, but he did not avail himself of the opportunity. He also earned Diploma (in English language) and Certificate (in Japanese language) in 2000 and 2001 respectively, in part-time from the National University of Modern Languages, Islamabad. He is the author of several articles available at following links; https://scholar.google.com.pk/citations?hl=en&user=UYjvhDwAAAAJ, https://www.researchgate.net/profile/Mubarak_Ali5, https://www.mendeley.com/profiles/mubarakali7/, & https://publons.com/researcher/2885742/mubarak-ali/publications/