Edges in Unique Negative Circles in Signed Graphs

Richard Behr

Department of Mathematics, Binghamton University, Binghamton, NY 13902

Abstract

We examine the conditions under which a signed graph contains an edge or a vertex that is contained in a unique negative circle. We obtain two characterizations of the structure of the graph required to make this condition possible—one in terms of bridges of a negative circle, and one in terms of Tutte's 3-decomposition. We also provide algorithms for determining if a signed graph has this structure.

Keywords: signed graph, balance, negative circle, 3-decomposition

Introduction

A signed graph is a graph in which each edge is assigned either a positive or negative sign. The sign of a circle in a signed graph is defined to be the product of the signs of its edges. In many cases, the most important feature of a signed graph is the sign of each of its circles. A signed graph that contains no negative circle is said to be *balanced*, while a signed graph that contains at least one negative circle is *unbalanced*. The purpose of this paper is to determine when a signed graph contains an edge or a vertex that is contained in a unique negative circle.

Signed graphs were invented by Harary in 1953 in order to help study a question in social psychology [1]. In 1956, Harary discovered that an edge or a vertex of a signed graph lies in some negative circle if and only if it is contained in an unbalanced block (a maximal 2-connected subgraph) [2]. Our problem is related to this fact, but the added uniqueness condition makes matters considerably more complicated.

1. Preliminaries

1.1. Graphs

A graph is $\Gamma = (V, E)$ with finite vertex set V and finite edge set E. All edges are either links—with two distinct endpoints, or loops—with two equal endpoints. We will write e:uv (or more concisely, uv) for a link with endpoints

Email address: behr@math.binghamton.edu (Richard Behr)

u and v when we wish to keep track of its endpoints. We write K_n for the complete graph on n vertices.

Let H be a subgraph of Γ . Then for $v \in V(\Gamma)$, the *degree of* v in H, denoted $\deg_H(v)$, is the number of edges in H that are incident with v (counting a loop twice). We write $\deg(v)$ for $\deg_{\Gamma}(v)$. If $\deg_H(v) = k$, we say that v is *k*-valent in H.

A path $P = v_0, e_0, v_1, e_1, ..., e_{n-1}, v_n$ is a sequence of adjacent vertices and connecting edges that never repeats an edge or a vertex. We say v_0 and v_n are endpoints of P, and $v_1, ..., v_{n-1}$ are internal vertices of P. We write P:xy for a path with endpoints x and y. If H is a subgraph of Γ , an H-path is a path with both endpoints in H, and no internal vertices in H. Two paths are internally disjoint if they have empty intersection or intersect only at endpoints.

We subdivide an edge by replacing it with a path that has at least one edge. A subdivision of Γ is a graph obtained by subdividing some of the edges of Γ .

Given a subgraph H of Γ , a *bridge* of H is a maximal subgraph B of Γ that is edge-disjoint from H, and such that all vertices of attachment of B (vertices with incident edges in both B and $\Gamma \backslash B$) are in H.

A circle $C = v_0, e_0, ..., e_{n-1}, v_0$ is a sequence of vertices and edges that starts and ends on the same vertex and never repeats an edge or a vertex (except for v_0). An arc of C is a path $P = a_0, e_0, a_1, e_1, ..., e_{k-1}, a_k$ contained in C such that $\deg_{\Gamma}(a_i) = 2$ for $i \in \{1, ..., k-1\}$.

A *bond* is a graph consisting of two vertices u and v and at least one edge between them.

A cutpoint of Γ is a vertex whose removal increases the number of connected components (or, a vertex that supports a loop and at least one other edge), and an *isthmus* is an edge whose removal increases the number of connected components. A *block* of Γ is a maximal subgraph that contains no cutpoint. Thus, blocks are either maximal 2-connected subgraphs, isthmuses, loops, or isolated vertices. We say Γ is a *block graph* if Γ is a block, but not an isthmus or an isolated vertex.

There is one more concept we will need—the concept of 2-summation. Given two graphs G_1 and G_2 , a 2-sum of G_1 and G_2 is obtained by choosing an edge from each graph $(e_1:v_1w_1 \text{ and } e_2:v_2w_2)$, identifying v_1 with v_2 and w_1 with w_2 , and then deleting e_1 and e_2 .

1.2. Signed Graphs

A signed graph Σ is a pair (Γ, σ) , where Γ is a graph (called the *underlying* graph), and $\sigma: V(\Gamma) \to \{+, -\}$ is the signature.

The sign of a circle C in Σ is defined to be the product of the signs of its edges. Thus, a signed circle can be either positive or negative. A signed graph is *balanced* if all of its circles are positive, and *unbalanced* if it contains at least one negative circle.

A *theta graph* consists of three paths with the same endpoints and no other vertices in common. The most useful thing about theta graphs in our context is the *theta property*: every signed theta graph has either 1 or 3 positive circles.

A switching function on $\Sigma = (\Gamma, \sigma)$ is a function $\zeta : V(\Gamma) \to \{+, -\}$. We can use ζ to modify σ , obtaining a new signature given by $\sigma^{\zeta}(e) := \zeta(v)\sigma(e)\zeta(w)$, where v, w are the endpoints of e. The switched signed graph is written $\Sigma^{\zeta} :=$ (Γ, σ^{ζ}) . If Σ' is obtained from Σ via switching, we say Σ' and Σ are switching equivalent, written $\Sigma' \sim \Sigma$. Switching is useful for us because of the following fact.

Lemma 1.1 (Zaslavsky [5], Sozański [3]). Let Σ_1 and Σ_2 be signed graphs on the same underlying graph. Then, $\Sigma_1 \sim \Sigma_2$ if and only if Σ_1 and Σ_2 have the same collection of positive circles. In particular, Σ is balanced if and only if it switches to an all-positive signature.

If Σ is unbalanced, a *balancing edge* is an edge *b* of Σ such that $\Sigma \setminus b$ is balanced. Thus, *b* is a balancing edge of Σ if and only if Σ can be switched so that the only negative edge is *b*. Also, *b* is a balancing edge if and only if the negative circles of Σ are precisely the circles that contain *b*.

We will also need the following theorem of Harary.

Theorem 1.2 (Harary [2]). An edge e of Σ is contained in some negative circle if and only if the block containing e is unbalanced.

2. Uniqueness

In this section, $\Sigma = (\Gamma, \sigma)$ is a signed graph. For a given edge e that is not an isthmus, the block containing e is the union of all circles containing e. Thus, we assume that Γ is a block graph (i.e., Γ is a block that is neither an isolated vertex nor an isthmus) unless stated otherwise.

Let us give a name to the main object of study in this paper. A *battery* is an edge of Σ that is contained in a unique negative circle. We write [e, C] for a battery e that is contained in the unique negative circle C. We wish to determine under what conditions a given edge is a battery.

2.1. C-paths

In this section we introduce the structure of the underlying graph Γ that is necessary for Σ to contain a battery. In the following section, we will prove that this structure is the correct structure.

Let e:uv be an edge of Γ and let C be a circle containing e. Label the vertices of C in increasing order around C, starting with u and ending with v, written $u = c_1, c_2, ..., c_k = v$. The choice of u as c_1 is arbitrary—it just as well may be v. Let $X:c_{i_1}c_{i_2}$ and $Y:c_{j_1}c_{j_2}$ be internally disjoint C-paths, where without loss of generality, $i_1 \leq j_1$, $i_1 < i_2$, and $j_1 < j_2$. We say that X and Y are *layered* with respect to e if $i_1 \leq j_1 < j_2 \leq i_2$.

We say that Γ is *C*-layered if any two internally intersecting *C*-paths have the same pair of endpoints, and there exists some edge $e \in C$ such that any two internally disjoint *C*-paths are layered with respect to *e*. Notice that if $\Gamma = C$, then Γ is *C*-layered vacuously. If Γ is *C*-layered, all *C*-paths containing a certain edge have the same pair of endpoints (any two such paths intersect internally). Thus, we associate each edge *e* of $E(\Gamma) \setminus E(C)$ with the endpoints x_e and y_e of all *C*-paths containing *e*. This association partitions the edges of $E(\Gamma) \setminus E(C)$ into sets $B_1, ..., B_n$, with *e* and *f* in the same B_i if and only if $x_e = x_f$ and $y_e = y_f$ (up to labeling). The B_i are called the *layers* of *C*. Each B_i intersects *C* in exactly two vertices, which we denote c_{i_1} and c_{i_2} .

There is an alternate characterization of C-layering in terms of 2-summation. Modify each B_i by adding to it the additional edge $e_i:c_{i_1}c_{i_2}$, writing $B_i^* := B_i \cup e_i:c_{i_1}c_{i_2}$. For each e_i created, we modify C by adding the chord $f_i:c_{i_1}c_{i_2}$, and we write $C^* := C \cup \{f_1, ..., f_n\}$. We can recover Γ from the B_i^* and C^* by 2-summing each B_i^* to C^* at e_i and f_i . Consider B_i and B_j , where $i \neq j$. Since Γ is C-layered, $i_1 \leq j_1 < j_2 \leq i_2$ (up to choice of labels). Therefore, no two of the f_k cross as chords of C, and C^* is a circle with layered chords.

Thus, Γ is C-layered if and only if Γ can be formed by 2-summing block graphs to C^* on its layered chords. This characterization of C-layering is illustrated in Figure 1.

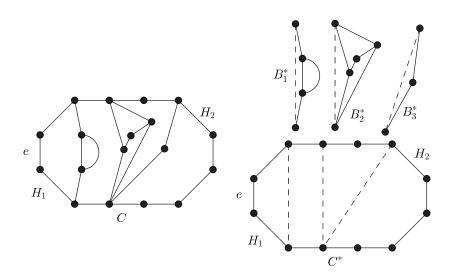


Figure 1: On the left, Γ is *C*-layered. On the right, Γ has been decomposed into C^* and B_1^* , B_2^* , and B_3^* . The handles are labeled H_1 and H_2 .

If Γ is *C*-layered, there are two arcs of *C* whose endpoints are contained in a single B_i . These are called the *handles* of *C*. Assuming Γ is *C*-layered, an edge $e \in C$ is contained in a handle of *C* if and only if any two internally disjoint *C*-paths are layered with respect to *e*. To avoid trivialities, if $\Gamma = C$ we say that both handles are *C* (to preserve the property of having two handles).

2.2. Batteries

We are now ready to prove the two main theorems of the paper. The first describes when a certain fixed edge is a battery, and the second describes the location of all of the batteries of Σ . For the rest of this section, let $\Sigma = (\Gamma, \sigma)$ be a signed graph such that Γ is a block graph, let e be an edge of Σ , and let C be a negative circle of Σ containing e. The author thanks Thomas Zaslavsky for suggesting the following lemma, which helps to simplify the proof of the first theorem.

Lemma 2.1. Every edge in a signed subdivision of K_4 lies in an even number of negative circles.

Proof. We will prove the statement for an unsubdivided signed K_4 , since it is always possible to subdivide without changing the sign of any circles (replace an edge with a path of the same sign). Let Σ be a signed K_4 , and let e be an edge of Σ . Then, e is contained in exactly 2 circles of length 3, denoted Aand B, and two circles of length 4, denoted C and D. Using the symbol Δ for symmetric difference, it is easy to see that $A\Delta B = C\Delta D$. If $A\Delta B$ is a positive circle, then A and B must have the same sign, as well as C and D (here we are using the theta property). Hence there are an even number of negative circles containing e. If $A\Delta B$ is a negative circle, then A and B have different signs, as do C and D. Hence there are two negative circles containing e.

Theorem 2.2. [e, C] is a battery if and only if Γ is C-layered, e is contained in a handle of C, and there exists a balancing edge b contained in the other handle.

Proof. If Γ is *C*-layered, *e* is contained in a handle of *C*, and there exists a balancing edge *b* contained in the other handle, then *C* is the only circle containing both *e* and *b* (any other such circle would have at least one edge in one of the B_i , and hence contain both c_{i_1} and c_{i_2} —impossible).

In the other direction, suppose [e, C] is a battery. We will first prove that Γ is C-layered, and then we will find the balancing edge. For the first item, it will by definition suffice to show that any two internally intersecting C-paths have the same pair of endpoints, and any two internally disjoint C-paths are layered with respect to e.

Write u and v for the endpoints of e. Label the vertices of C in increasing order starting at u and going around C until reaching v, written $u = c_1, ..., c_k =$ v. Let $X:c_{i_1}c_{i_2}$ and $Y:c_{j_1}c_{j_2}$ be two internally intersecting C-paths that do not have the same pair of endpoints, where without loss of generality, $i_1 < j_1$. Starting at c_{i_1} and moving along X towards c_{i_2} , let w be the first vertex at which X and Y intersect. Write Y' for the subpath $w, ..., c_{j_1}$ of Y.

Now, consider $C \cup X \cup Y'$. This is a subdivision of a signed K_4 , as shown in Figure 2. Thus, by Lemma 2.1 every edge of $C \cup X \cup Y'$ is contained in an even number of negative circles, so [e, C] cannot be a battery. Therefore, two C-paths that intersect internally and have different endpoints cannot exist.

Now, let $X:c_{i_1}c_{i_2}$ and $Y:c_{j_1}c_{j_2}$ be two internally disjoint *C*-paths, where without loss of generality $i_1 \leq j_1$, $i_1 < i_2$, and $j_1 < j_2$. Suppose that X and

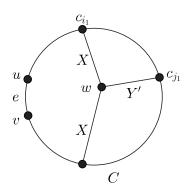


Figure 2: $C \cup X \cup Y'$, a signed subdivision of K_4 .

Y are not layered with respect to e and have no endpoints in common, so that either $i_1 < j_1 < i_2 < j_2$ or $i_1 < i_2 \leq j_1 < j_2$ (any other ordering will result in X and Y being layered with respect to e). These possibilities are illustrated in Figure 3.

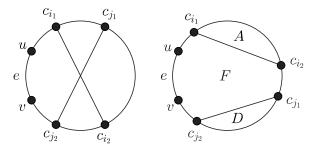


Figure 3: The two possibilities for internally disjoint chords that are not layered with respect to e. On the left, $i_1 < j_1 < i_2 < j_2$, and on the right, $i_1 < i_2 \leq j_1 < j_2$.

If $i_1 < j_1 < i_2 < j_2$, we have another signed subdivision of K_4 , and the conclusion is the same as in the previous case. Now suppose $i_1 < i_2 \leq j_1 < j_2$. Then $C \cup X \cup Y$ has 6 circles, denoted C, A, B, D, E, and F. We choose the labeling so that $e \in B, E, F$ and $e \notin A, D$ and $A\Delta B = D\Delta E = C = F\Delta A\Delta D$. This is illustrated in Figure 3. Thus, B, E, and F are positive. The theta property now implies that A is negative. However, $A\Delta F = E$, which implies that E is negative by the theta property. This contradicts the fact that [e, C] is a battery.

We have confirmed that Γ is *C*-layered, and that *e* is in a handle. All that remains is to find the balancing edge. To do this, delete the handle not containing *e*. The remaining graph is balanced (if it were not, *e* would be in a negative circle other than *C*), and hence switches to an all positive signature. Thus, every negative circle of Σ goes through the handle not containing *e*, and we can switch Σ so that any edge of this handle is a balancing edge, by Lemma 1.1.

Suppose Γ is *C*-layered, and let *H* be a handle of *C* containing a balancing edge. Clearly, every edge of *H* is a balancing edge (apply Lemma 1.1). Moreover, by the *C*-layering, no edge outside of *H* is contained in exactly the same set of circles as *H*, so there can be no other balancing edges in Σ . Thus, we call *H* the balancing handle of Γ . Note that the balancing handle is unique and contains precisely the balancing edges of Σ . This observation allows us to describe the location of all of the batteries of Σ simultaneously.

Theorem 2.3. Let $\Sigma = (\Gamma, \sigma)$ be a signed graph such that Γ is a block graph. Then:

- 1. If Σ contains a balancing handle H, the batteries of Σ are precisely the edges contained in the other handles of all circles C_i such that Γ is C_i -layered and C_i has H as a handle.
- 2. If Σ has no balancing handle, then Σ has no batteries.

Theorem 2.3 is illustrated in Figure 4.

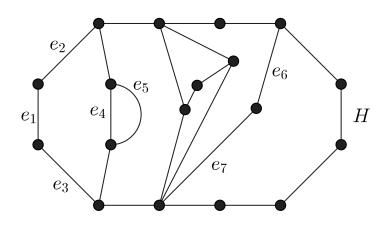


Figure 4: Here, H is the balancing handle. The batteries are labaled $e_1, ..., e_7$. Each battery is contained in a handle of a circle whose other handle is H.

2.3. Algorithms

We will now present an algorithm that allows us to detect, given a particular edge e of Σ and a negative circle C containing e, whether or not e is a battery. We make no claims as to the efficiency of this algorithm—we only show its existence.

Algorithm 2.4 (Detect whether or not e is a battery). Let e be an edge of Σ , where $\Sigma = (\Gamma, \sigma)$ and Γ is a block graph. Let C be a negative circle containing e.

- 1. Start at e, and move around C in both directions. Let x_1 be the first vertex found in one direction such that $\deg_{\Gamma}(x_1) \geq 3$. Let y_1 be first such vertex found in the opposite direction. If no such vertices are found, then $\Gamma = C$, and e is a battery.
- 2. Detect the bridges of the subgraph $\{x_1, y_1\}$. There will be at least two bridges, the bridge containing e and the bridge containing the rest of C. Let $\beta_1, ..., \beta_k$ be all bridges found that are edge-disjoint from C, and set $B_1 := \bigcup_{i=1}^k \beta_i$. If $B_1 \neq \emptyset$, then B_1 is a bridge of C, and we proceed to step (3). If $B_1 = \emptyset$, then there is no additional bridge at $\{x_1, y_1\}$, and so [e, C] must not be a battery.
- 3. Throw out B_1 (but not x_1 and y_1), and start over from step (1).
- 4. If this process exhausts all non-2-valent vertices of C and does not fail, then we have confirmed that Γ is C-layered. The i^{th} successful iteration gives the i^{th} layer, B_i . The final successful iteration will leave a bridge that is an arc of C (and does not contain e), which we denote H.
- 5. Delete any edge b of H, and check $\Sigma \setminus b$ for balance. If $\Sigma \setminus b$ is balanced, then b is a balancing edge of Σ , and so [e, C] is a battery. If $\Sigma \setminus b$ is not balanced, then [e, C] is not a battery.

It is worth noting that if we are just given Σ and e and not given C, it is relatively straightfoward to look for a suitable C. This is accomplished by the following algorithm.

Algorithm 2.5 (Find a negative circle C containing e).

- 1. Choose a spanning tree T of Σ and a root vertex v.
- 2. Switch T by the function $\zeta(w) := \sigma(T_{vw})$, where T_{vw} is the unique path in T between v and w. This switches T to all positive. If all edges in $E(\Gamma) \setminus E(T)$ are positive, Σ is balanced, and there is no negative circle. If not, there is at least one negative edge in $E(\Gamma) \setminus E(T)$.
- 3. Choose any negative edge $f:xy \in E(\Gamma) \setminus E(T)$. This edge forms a negative circle $T_{xy} \cup f := C_0$. If $e \in C_0$, set $C = C_0$. If $e \notin C_0$, then since Γ is a block graph, there is a theta graph Θ containing e and C_0 . One of the other circles $C_1 \neq C_0$ in Θ must be negative, and e must be contained in C_1 .

3. 3-decomposition

In this section we will use Tutte's 3-decomposition to give us an alternate vantage point. It turns out that a C-layered graph has a very particular form when viewed in terms of this decomposition.

Tutte's 3-decomposition is a way to encode the structure of a 2-connected graph in terms of 2-summation. Here we review the details of the 3-decomposition as presented in [4], but we use some slightly different terminology. The details of the construction are of little consequence to us—we really only care about the structure that the 3-decomposition gives us.

Let Γ be a 2-connected graph. Let $\{u, v\}$ be a 2-cut of Γ , i.e., $\Gamma \setminus \{u, v\}$ has at least two connected components. Let $G_1, ..., G_k$ be the connected components of $\Gamma \setminus \{u, v\}$, with $k \geq 2$. For each $i \in 1, ..., k$, let H_i be the subgraph induced by $V(G_i) \cup \{u, v\}$, but without the edge uv, if it exists. The H_i are referred to as the $\{u, v\}$ -components of Γ . If $uv \in E(\Gamma)$, we form the trivial $\{u, v\}$ -component, which consists of u, v, and uv.

We say that H_i is *excisable* if $\Gamma = H_i \cup \overline{H}_i$, where $|E(H_i)| \ge 2$, $|E(\overline{H}_i)| \ge 2$, $H_i \cap \overline{H}_i$ has no edges, and either H_i or \overline{H}_i is 2-connected. If $\{u, v\}$ has at least one excisable component, we say $\{u, v\}$ is a *hinge* of Γ .

Given a hinge $\{u, v\}$ and an excisable $\{u, v\}$ -component H_i , we form two graphs, $J_i := H_i \cup e_i:uv$ and $\bar{J}_i := \bar{H}_i \cup e_i:uv$. The new edges $e_i:uv$ are called *virtual edges*, and J_i and \bar{J}_i are called the *clevage graphs* of Γ at e_i . We can recover Γ from J_i and \bar{J}_i by 2-summing J_i and \bar{J}_i at the virtual edges. We refer to this as *identifying* the virtual edges. The purpose of the virtual edges is to preserve the connectivity of the components and provide a way to glue them together—they are not actual edges of Γ . An edge of the 3-decomposition that is not a virtual edge is called an *ordinary* edge.

The 3-blocks of Γ are the cleavage graphs obtained from recursively decomposing Γ until no further decomposition is possible. In order for the decomposition to be unique, we identify any two adjacent circles or bonds into a larger circle or bond. A given 3-block will be either a 3-connected graph, a circle with at least three edges, or a bond with at least three edges. This trichotomy is the main reason the Tutte 3-decomposition will be useful for our purposes.

Theorem 3.1 (Tutte's 3-decomposition [4]). If Γ is 2-connected, then there is a unique decomposition of Γ into 3-blocks.

Tutte's 3-decomposition is illustrated in Figure 5. Associated with the 3decomposition we have the 3-block tree, denoted \mathcal{T} . The vertices of \mathcal{T} correspond to the 3-blocks of the 3-decomposition; we write V_i for the 3-block of Γ corresponding to the vertex v_i of \mathcal{T} . When convenient, we will fail to distinguish V_i and v_i , so that we may talk about an edge of V_i as being contained in v_i . Two vertices v_1 and v_2 are adjacent in \mathcal{T} if and only if V_1 and V_2 are identified at a virtual edge. We say that a vertex of \mathcal{T} is a *circle vertex* if it represents a circle, a *bond vertex* if it represents a bond, and a 3-*vertex* if it represents a 3-connected 3-block. Notice that no two bond vertices are adjacent and no two

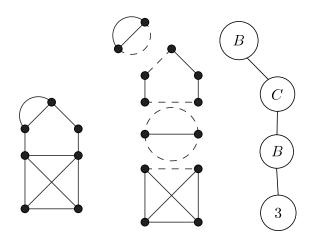


Figure 5: From left to right: A 2-connected graph, its unique decomposition into 3-blocks, and its 3-block tree. The ordinary edges are the solid edges, while the virtual edges are dashed.

circle vertices are adjacent, since any two bonds (circles) that share a virtual edge are joined. We say that a 3-block V_i has degree k if $\deg_{\mathcal{T}}(v_i) = k$.

Now, let us study the 3-block tree of Γ when Γ is *C*-layered. Here, it is advantageous to think of Γ as being formed by first starting with $C^* := C \cup$ $\{f_1, ..., f_k\}$ (*C* with layered chords added) and 2-summing block graphs B_i , $i \in \{i, ..., k\}$, to the layered chords as described in Section 2. Any B_i with more than one edge is an excisable component. Thus, upon excising all such B_i , we are left with C^* along with any B_i that contained only a single edge. Call this graph C^{**} , and note that it is still a circle with layered chords. It is easy to see that C^{**} 3-decomposes into an alternating sequence of circles and bonds (see Figure 6). Furthermore, any circle in the 3-decomposition of C^{**} has at most degree 2 in the 3-block tree. Thus, the path representing C^{**} in the 3-block tree consists of an alternating sequence of bond vertices and degree 1 or 2 circle vertices. The endpoints of this path will be either degree 1 circle vertices or bonds, which contain the handles of *C*. Thus, we have the following characterization of *C*-layered graphs in terms of the 3-block tree.

Theorem 3.2. Γ is C-layered with handles H_1 and H_2 if and only if there exists a path $P = v_1, ..., v_k$ of alternating circle and bond vertices in \mathcal{T} such that:

- 1. v_1 and v_k are either univalent circle vertices or bond vertices.
- 2. $H_1 \subseteq V_1$ and $H_2 \subseteq V_k$.
- 3. P contains no circle vertex of degree more than 2.

Proof. If Γ is *C*-layered then the above paragraph implies (1), (2), and (3). In the other direction, consider the 3-decomposition of Γ and a path *P* of the specified variety. If we 2-sum all 3-blocks of *P* at the appropriate virtual edges, we obtain a circle C^{**} with layered chords, where the handles of C^{**} are the handles of *C*. Since each circle vertex in *P* has degree 1 or 2 and there are no 3-vertices, the only place another 3-block can be attached to C^{**} is along one of its 1 chords. Thus, Γ is *C*-layered.

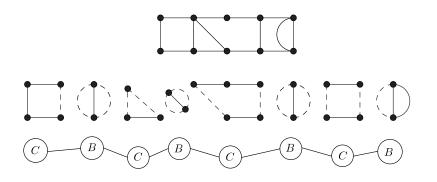


Figure 6: From top to bottom: C^{**} , its 3-decomposition, and its 3-block tree (a \mathcal{T} -path).

The path P in \mathcal{T} meeting the criteria of Theorem 3.2 is called the \mathcal{T} -path of C. Notice that C will have a \mathcal{T} -path of length 0 if $\Gamma = C$ or if C is contained in a bond.

In a \mathcal{T} -path, the only 3-blocks that can possibly contain a handle of C are degree 1 circles and bonds i.e., no degree 2 circle can contain a handle. Thus, the endpoints of any \mathcal{T} -path are either degree 1 circles or bonds (the endpoints of a \mathcal{T} -path must contain the handles). Therefore, we call a degree 1 circle or a bond a *cap*. A cap that contains a balancing handle is called a *balancing cap*. The following theorem is a restatement of Theorem 2.2 using our new terminology.

Theorem 3.3. Let $\Sigma = (\Gamma, \sigma)$ be a signed graph such that Γ is a block graph. Let e be an edge of Σ , and let C be a circle containing e. Then [e, C] is a battery if and only if both of the following conditions hold:

- 1. There exists a balancing handle $H \in C$.
- 2. There is a \mathcal{T} -path P for C with cap endpoints v_1 and v_k , such that $e \in V_1$ and $H \subseteq V_k$.

Now we wish to once again study the case where we are given Σ , and not e or C. We wish to describe the location of all of the batteries contained in Σ . If a balancing cap V_K exists, we modify \mathcal{T} by deleting all 3-vertices and 3-valent or higher circles, and call the resulting forest \mathcal{T}^* . Thus, \mathcal{T}^* consists of circles

that have degree 1 or 2 in \mathcal{T} , and bonds. Let v_K be the vertex of \mathcal{T} representing the balancing cap V_K .

Consider a cap vertex v_c of \mathcal{T} that is contained in the same connected component of \mathcal{T}^* as v_K . The unique path in \mathcal{T}^* between v_c and v_K is a \mathcal{T} -path by construction. Therefore, all edges of V_c are batteries (unless $v_c = v_K$ —in this case V_c must be a bond and all edges of V_c are batteries, except for the balancing edge). Therefore, we have a nice way to detect the location of all the batteries, similar to Theorem 2.3.

Theorem 3.4. Let $\Sigma = (\Gamma, \sigma)$ be a signed graph such that Γ is a block graph. Then:

- 1. If Σ does not contain a balancing cap, then there are no batteries.
- 2. If Σ contains a balancing cap V_K , then the batteries of Σ are precisely the edges that are contained in cap vertices of \mathcal{T} that lie in the same connected component of \mathcal{T}^* as v_K (if V_K is a bond, every edge of V_K is a battery except for the balancing edge, and if V_K is a univalent circle, no edges of V_K are batteries).
- 3.1. Algorithms

Recall that Algorithm 2.4 allows us to tell, given Σ , e, and C, whether or not [e, C] is a battery. The following algorithm will allow us to tell, given only Σ , which edges of Σ are batteries. This algorithm works by first finding a balancing edge b, and then searching for all edges that are contained in only one circle with b.

Algorithm 3.5 (Find all batteries of Σ). Let $\Sigma = (\Gamma, \sigma)$ such that Γ is a block graph.

- 1. Search for a balancing edge. If Σ has a battery, then there must be a balancing edge b that is contained in some cap. So, check each cap in the 3-block decomposition for a balancing edge. If all caps are checked and no balancing edge is found, there are no batteries. If such a balancing edge is found, call it b, and move to step (2).
- 2. Modify \mathcal{T} by deleting all 3-vertices and 3-valent or higher circle vertices to obtain the forest \mathcal{T}^* . Let κ_b be the connected component of \mathcal{T}^* that contains b, and let v_b be the vertex of \mathcal{T}^* such that V_b contains b.
- 3. Find all vertices $v_1, ..., v_k$ in κ_b that are caps in \mathcal{T} .
- 4. All ordinary edges of the V_i are batteries, unless $V_i = V_b$. In this case, the same exceptions on V_b apply as in the previous theorem.

4. Vertex Uniqueness

Now let us examine a similar question to the one discussed above—when does a vertex of Σ lie in a unique negative circle C? We will call such a vertex a vertex battery, written [v, C] when we want to keep track of which circle it is contained in. Fortunately, we have already done enough work to answer this question without too much difficulty.

We cannot assume that Γ is a block graph, since a vertex, unlike an edge, may be contained in many blocks at once (i.e., if the vertex is a cutpoint). By Theorem 1.2, it is clear that if v is a battery, it is contained in one and only one unbalanced block. This fact, along with the following lemma, allows us to reduce the problem of finding a vertex battery to the problem of finding a battery.

Lemma 4.1. Let B be an unbalanced block of Σ . If deg_B(v) ≥ 3 , then v is not a vertex battery.

Proof. Certainly v is contained in some negative circle C in B, by the vertex version of Theorem 1.2. Thus, consider the two edges incident to v, say e_1 and e_2 , that are contained in C. There is a third edge $e_3 \in B$ incident with v, and therefore there must be some theta graph $\Theta \subseteq B$ such that $C \subset \Theta$ and also $e_3 \in \Theta$. Therefore, v is contained in all three circles of Θ . Since C is negative, Θ contains an additional unbalanced circle, which contains v.

Assuming v is a vertex battery, let B be the single unbalanced block containing v, and let C be the negative circle of B containing v. By Lemma 4.1, $\deg_B(v) = 2$, so let v_1 and v_2 be the two neighbors of v in B. We can suppress v—that is, replace the edges v_1v and v_2v with the single edge $e_v:v_1v_2$, setting $\sigma(e_v) = \sigma(v_1v)\sigma(v_2v)$. We write the result of the suppression as $B \downarrow v$. Thus, there is a bijective correspondence between the signed circles of B and the signed circles of $B \downarrow v$. Therefore, we have the following theorem, which reduces the vertex problem to the edge problem.

Theorem 4.2. Let Σ be a signed graph, and let v be a vertex of Σ . Then v is a vertex battery if and only if

- 1. There is one and only one unbalanced block B of Σ containing v, and $\deg_B(v) = 2$.
- 2. e_v is a battery in $B \downarrow v$.

Moreover, if $e_v = [e_v, C \downarrow v]$, then v = [v, C].

Theorem 4.2 allows us to prepend a short algorithm to Algorithm 2.4 in order to obtain a corresponding algorithm for the the vertex problem.

Algorithm 4.3 (Determine if v is suitable to be suppressed).

- Determine the balance of all blocks containing v. If more than one block is unbalanced, or all blocks are balanced, then v will not lie in only one negative circle. If one block is unbalanced, continue, and call this block B. We ignore the rest of the graph and focus only on B.
- 2. If $\deg_B(v) \ge 3$, then v will not lie in only one negative circle. If $\deg_B(v) = 2$, replace v with e_v .
- 3. The problem is now reduced to the edge problem for the edge e_v in the graph $B \downarrow v$.

References

- F. Harary, On the notion of balance of a signed graph, Michigan Math. J. 2 (1953), no. 2, 143–146.
- F. Harary, On local balance and N-balance in signed graphs, Michigan Math. J. 3 (1955–1956), 37–41.
- [3] T. Sozański, Enumeration of weak isomorphism classes of signed graphs, J. Graph Theory 4 (1980), 127–144.
- [4] W. T. Tutte, *Graph Theory*, Encyclopedia of Mathematics, Vol. 21, Cambridge University Press, Cambridge 1984.
- [5] T. Zaslavsky, Signed graphs, Discrete Appl. Math. 4 (1982), 47–74.