A Study of an Modeling Method of T-S fuzzy System Based on Moving Fuzzy Reasoning and Its Application

Son-Il Kwak

College of Computer Science, Kim Il Sung University, Pyongyang, DPR of Korea

Gang Choe

College of Computer Science, Kim Il Sung University, Pyongyang, DPR of Korea

In-Song Kim

Electronic Library, Kim Il Sung University, Pyongyang, DPR of Korea

Gyong-Ho Jo

College of Computer Science, Kim Il Sung University, Pyongyang, DPR of Korea

Chol-Jun Hwang

Electronic Library, Kim Il Sung University, Pyongyang, DPR of Korea **Abstract-** To improve the effectiveness of the fuzzy identification, a structure identification method based on moving rate is proposed for T-S fuzzy model. The proposed method is called "T-S modeling (or T-S fuzzy identification method) based on moving rate". First, to improve the shortcomings of existing fuzzy reasoning methods based on matching degree, the moving rates for *s*-type, *z*-type and *trapezoidal* membership functions of T-S fuzzy model were defined. Then, the differences between proposed moving rate and existing matching degree were explained. Next, the identification method based on moving rate was proposed for T-S model. Finally, the proposed identification method was applied to the fuzzy modeling for the precipitation forecast and security situation prediction. Test results show that the proposed method significantly improves the effectiveness of fuzzy identification.

Keywords- fuzzy modeling; structure identification; fuzzy reasoning; security situation; pr ecipitation forecast;

1. Introduction

It has been proved that fuzzy systems are useful to simulate a nonlinear system and control. There are mainly two kinds of rule-based fuzzy models: *Mamdani* fuzzy model and *Takagi–Sugeno* (T-S) fuzzy model. The main difference between them is that the consequence parts of *Mamdani* fuzzy model are fuzzy sets while those of the T-S fuzzy model are linear functions of input variables. Compared with *Mamdani* fuzzy model, T-S fuzzy model can approximate complex nonlinear systems with fewer rules and higher modeling accuracy. Therefore, it becomes an active research area. Among the research issues in T-S fuzzy model in the consequence part, conventional linear system theory can be applied to the system analysis and synthesis accordingly. Hence, the T–S fuzzy models are becoming powerful engineering tools for modeling and control systems [2].

In identification of T-S fuzzy models, the structure determination and parameter identification

are often concerned, i.e., determination of the premise and consequence variables and identification of the premise and consequence parameters [3]. Structure identification of fuzzy model is to determine the number of rules and parameter estimation. The task of structure identification and parameter estimation of T-S fuzzy model is to partition the input space into a number of fuzzy subspaces and obtain parameters.

There are many methods of structure and parameter identification in fuzzy modeling. *Chuen-Tsai Sun* proposed a hill-climbing method based on k-d trees to solve the structure identification problem [4]. Other identification methods have also been proposed. For example, the one which combined the clustering-based fuzzy modeling method [5, 6, 7, 8, 9], the approaches of neural-fuzzy identification [10, 11, 12, 13, 14, 15], GA-based fuzzy identification approaches [16, 17, 2] and so on [18, 19, 20, 21]. However, these identification methods are mainly based on the matching degree-type fuzzy reasoning method.

The fuzzy reasoning is an important tool that should process the input information and should determine a new decision, and fuzzy rules are key factors that guarantee the stability and quality of the system. In addition, the membership function of fuzzy rules is the fundamental element influencing the result of fuzzy reasoning. *Sugeno* and *Kang* discussed the problems of structure identification of a fuzzy model in 1988 [22]. In this method, the main task is to obtain the structure and parameters of fuzzy models. So the method is widely applied in fuzzy modeling. However, there is no change in the calculation results for the grade of the membership function when the membership function of fuzzy set is changed.

There are disadvantages of matching degree-type fuzzy reasoning method that if the matching degrees are the same for the different inputs, sub reasoning results will also be the same. When it comes to the input is fuzzy singleton (crisp), the sub reasoning results will be the same if the values of membership function for the input are the same. In case that the input is a fuzzy set, if the value of matching degree for the premise is the same, it will still be the same sub reasoning results despite of different membership functions. Therefore, the validity of this method is rather low. The reason of misleading reasoning result is that the calculation of membership function is based on

considering the geometrical center as the center of fuzzy set regardless whether the membership types is symmetric or asymmetric. Therefore, it is necessary to establish new fuzzy reasoning method to overcome the limitation of the matching degree-type fuzzy reasoning.

With this aspect taken into consideration, in this paper, we define a concept of moving rate of *s*-type, *z*-type and *trapezoidal* membership function, and compare the efficiency between existing methods and the proposed method. In addition, the effectiveness of the proposed method is proved by applying the experiment for precipitation forecast and security situation.

2. The definition of moving rate and comparison with existing method

2.1. T-S fuzzy model

T-S fuzzy model is expressed with Eq. (1) [2]

$$L^{i}: if \quad x_{1} \quad is \quad A_{1}^{i}, \quad x_{2} \quad is \quad A_{2}^{i}, \dots, \quad x_{m} \quad is \quad A_{m}^{i} \quad then \quad y^{i} = a_{0}^{i} + \sum_{j=1}^{m} a_{j}^{i} x_{j}$$
(1)

where, $L^{i}(i = 1, 2, \dots, n)$ is *i*-th fuzzy rule, $x_{j}(j = 1, 2, \dots, m)$ is input variable and y^{i} is output variable obtained by L^{i} .

Given the input $x_1^0, x_2^0, ..., x_j^0, ..., x_m^0$, the final output of the fuzzy model is inferred by a weighted average defuzzification as Eq. (2)

$$\hat{y} = \frac{\sum_{i=1}^{n} w^{i} y^{i}}{\sum_{i=1}^{n} w^{i}}$$
(2)

where the weight w^i implies the overall truth value of the premise of the *j*-th implication for the input, and is calculated as Eq. (3)

$$w^{i} = \prod_{j=1}^{m} \mu_{A_{i}}(x_{j})$$
(3)

where $\mu_{A_i}(x_j)$ is the grade of the membership function (MF) of x_j in fuzzy set A_i and is characterized by a Gaussian function as Eq. (4).

$$\mu_{A_i}(x_j) = \exp(-\frac{(x_j - c_i^j)^2}{b_i^j}) \quad .$$
(4)

When desired input-output data pairs are given, which are derived or acquired from an unknown function or a system, the problem of fuzzy modeling is how to build a fuzzy model that can properly approximate the input-output relationship. Thus, the task is to design a fuzzy model that consists of finding an optimized structure (number of rules and inputs) and optimizing MF parameters so that the error between the fuzzy model output and the desired output can be minimized.

2.2. Moving rate

The moving rates for *s*-type, *z*-type and *trapezoidal* membership functions are defined. Figure 1, 2 and 3 show three types of membership function.

Given a fuzzy rule of Eq. (1), the moving rate $d_{ij}(x_{j0})$ for z-type membership function shown in Figure 1 is defined as Eq. (5).

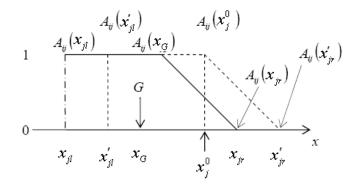


Figure 1. z-type membership function and moving rate

$$d_{ij}(x_{j}^{0}) = \begin{cases} \frac{x_{j}^{0} - x_{G}}{x_{jr} - x_{jl}}, & \text{if } x_{jr} \ge x_{j}^{0} \ge x_{G} \\ \frac{x_{G} - x_{j}^{0}}{x_{jr} - x_{jl}}, & \text{if } x_{jl} \le x_{j}^{0} \le x_{G} \\ 0 & , & \text{if } x_{j}^{0} < x_{jl}, x_{j}^{0} > x_{jr} \end{cases}$$
(5)

In Eq. (5), x_j^0 is the input and x_G is the coordinate of the weight center of *z*-type membership function. In addition, x_{jl} is the left endpoint and x_{jr} is right endpoint.

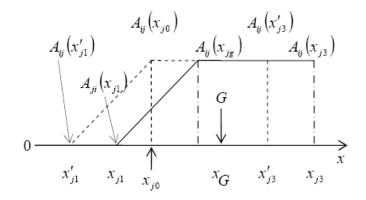


Figure 2. s-type membership function and moving rate

Given a fuzzy rule of Eq. (1), the moving rate for *s*-type membership function shown in Figure 2 is defined as Eq. (6).

$$d_{ij}(x_{j}^{0}) = \begin{cases} \frac{x_{G} - x_{j}^{0}}{x_{jr} - x_{jl}}, & \text{if } x_{G} \ge x_{j}^{0} \ge x_{jl} \\ \frac{x_{j}^{0} - x_{G}}{x_{jr} - x_{jl}}, & \text{if } x_{jr} \ge x_{j}^{0} \ge x_{G} \\ 0 & , & \text{if } x_{j}^{0} > x_{jr}, \ x_{j}^{0} < x_{jl} \end{cases}$$
(6)

In Eq. (6), x_j^0 is the input and x_G is the coordinate of the weight center of *s*-type membership function. In addition, x_{jl} is the left endpoint and x_{jr} is right endpoint.

Given a fuzzy rule of Eq. (1), the moving rate for *trapezoidal* membership shown in Figure 3 is defined as Eq. (7).

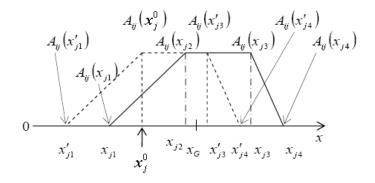


Figure 3. Trapezoidal membership function and moving rate

$$d_{ji}(x_{j}^{0}) = \begin{cases} \frac{x_{j2} - x_{j}^{0}}{x_{j4} - x_{j1}}, & \text{if } x_{j2} \ge x_{j}^{0} \ge x_{j1} \\ \frac{x_{G} - x_{j}^{0}}{x_{j4} - x_{j1}}, & \text{if } x_{j2} \le x_{j}^{0} \le x_{G} \\ \frac{x_{j}^{0} - x_{G}}{x_{j4} - x_{j1}}, & \text{if } x_{G} \le x_{j}^{0} \le x_{j3} \\ \frac{x_{j}^{0} - x_{j3}}{x_{j4} - x_{j1}}, & \text{if } x_{j3} \le x_{j}^{0} \le x_{j4} \\ 0, & \text{if } x_{j0} < x_{j1}, x_{j}^{0} > x_{j4} \end{cases}$$
(7)

In Eq. (7), x_{j0} is the input and x_G is the coordinate of the weight center of *trapezoidal* membership function. In addition, x_{j1} and x_{j4} are the coordinates of which the grade are 0, x_{j2} and x_{j3} are the coordinates of which the grade are 1. Eq. (7) shows the moving rate when the *trapezoidal* membership function $A_{ji}(x_{j1})$, $A_{ji}(x_{j2})$, $A_{ji}(x_{j3})$, $A_{ji}(x_{j4})$ are moved to new trapezoidal membership function $A_{ji}(x'_{j1})$, $A_{ji}(x'_{j0})$, $A_{ji}(x'_{j3})$, $A_{ji}(x'_{j4})$.

2.3. Comparison with existing method

Moving rate, which were defined in Eq. (5), (6) and (7), considered the center of fuzzy set as the weight center, not geometrical center, so it exactly reflects the grade of the membership function of input and the fuzzy set. But, in [22, 23], the grade of the membership function was defined as height of crossing point between input and membership function, so it doesn't exactly express the grade of the membership function in case of membership function change. For example, consider the situation in Figure 4.

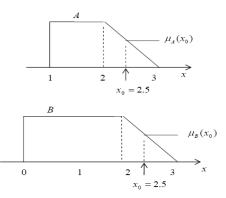


Figure 4. Relationship between grade of the membership function and moving rate

In Figure 4, the membership functions *A* and *B* are different ones. Therefore, generally speaking, the grade of the membership function may be different. But in existing method,

$$\mu_A(x_0) = \mu_A(2.5) = 0.5, \quad \mu_B(x_0) = \mu_B(2.5) = 0.5.$$

The corresponding grade of the membership function may frequently be the same for different membership functions.

On the other hand, in proposed method, weight center of membership function A is 1.777, and B is 1.266 6. The results are different. In Eq. (5), moving rate of two membership functions can be calculated as follows.

$$d_A(x_0)=0.3615, \quad d_B(x_0)=0.4111.$$

That is, by proposed method, different moving rates are calculated for different membership function. The proposed method is a reasoning method that different reasoning results from different membership function and input information are obtained.

3. T-S Fuzzy modeling based on moving rate

3.1. Fuzzy reasoning method and identification method based on moving rate

As you can see in Eq. (1), the object to identify is a multi-input single-output (MISO) system.

For input $x_1^0, x_2^0, ..., x_j^0, ..., x_m^0$, the output y^0 by *n* rules based on moving rate can be obtained by Eq. (8)

$$y^{0} = \frac{\sum_{i=1}^{n} d^{i} y^{i}}{\sum_{i=1}^{n} d^{i}}$$
(8)

where, d_i is weight of *i*-th rule defined as Eq. (9)

$$d^{i} = \prod_{j=1}^{m} d_{ji}(x_{j}^{0})$$
(9)

where, $d_{ji}(x_j^0)$ is moving rate for *j*-th membership of *i*-th rule defined by Eq. (5)-(7) y^i in Eq. (8) is a value calculated by substitution of input $x_1^0, x_2^0, ..., x_j^0, ..., x_m^0$ in the equation of consequence in Eq. (10).

$$y^{i} = a_{0}^{i} + \sum_{j=1}^{m} a_{j}^{i} x_{j}^{0}$$
(10)

The steps to identify the structure and parameters of premise and consequence based on the moving rate are shown in Figure 5.

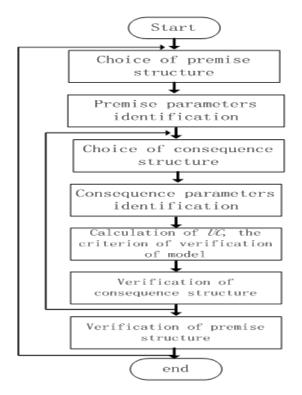


Figure 5. The identification steps of fuzzy model

The proposed method is called T-S modeling or T-S fuzzy identification method based on moving rate.

In this paper, we use unbiased criterion(UC) which is used as a proper criterion for verification of structure in GMDH [24]: a method for identifying nonlinear models. The basic idea embodied in criterion is as follows: in presence of moderate noise, the parameters of the model with true structure are the least sensitive to the observed data that are used for identifying the parameters. Input and output data for identification can be divided into two sets N_A and N_B , and it is feasible to identify the consequence parameters for each set of data separately. Then unbiased criterion UC is calculated as

$$UC = \left(\sum_{i=1}^{n_A} (y_i^{AB} - y_i^{AA})^2 + \sum_{i=1}^{n_B} (y_i^{BA} - y_i^{BB})^2\right)^{\frac{1}{2}} , \qquad (11)$$

Where n_A is number of data set N_A , y_i^{AA} is estimated output for data set N_A from the model identified by using data set N_A , and y_i^{AB} is a estimated output for data set N_A from the model identified by using data set N_B . Therefore, the first clause of Eq. (11) is the difference of estimated output using model A and B for data set N_A , and the second is the difference of estimated output for the data set N_B .

We must select the structure that UC is minimal. When the structure is proper, the accuracy of the model is the same though we use different data.

3.2. Identification method of consequence

Here, an identification method of the structure and parameter of consequence based on the moving rate is proposed.

First, supposing the structure and the parameter of premise are given, and considering the identification method of consequence structure and parameter in Figure 5.

 \hat{d}^{i} is defined as Eq. (12) to simplify Eq. (8).

$$\hat{d}^{i} = \frac{d^{i}}{\sum\limits_{i=1}^{n} d^{i}}$$
(12)

Then Eq. (8) by Eq. (9) can be written as follows.

$$y^{0} = \sum_{i=1}^{n} \hat{d}^{i} y^{i} = a_{0}^{1} \hat{d}^{1} + a_{1}^{1} \hat{d}^{1} x_{1}^{0} + \dots + a_{m}^{1} \hat{d}^{1} x_{m}^{0} + a_{0}^{2} \hat{d}^{2} + a_{1}^{2} \hat{d}^{2} x_{1}^{0} + \dots + a_{m}^{2} \hat{d}^{2} x_{m}^{0} + \dots + a_{0}^{n} \hat{d}^{n} + a_{1}^{n} \hat{d}^{n} x_{1}^{0} + \dots + a_{m}^{n} \hat{d}^{n} x_{m}^{0}$$

$$(13)$$

$$\begin{array}{ccc} z_{0}^{i} = \hat{d}^{i}, & i = 1, 2, \cdots, n \\ z_{j}^{i} = \hat{d}^{i} x_{j}^{0}, & j = 1, 2, \cdots, m \end{array}$$
 (14)

$$y^{0} = \sum_{i=1}^{n} \hat{d}^{i} y^{i} = \sum_{i=1}^{n} \left(a_{0}^{i} z_{0}^{i} + a_{1}^{i} z_{1}^{i} + \dots + a_{m}^{i} z_{m}^{i} \right)$$
(15)

In addition, when Eq. (14) is held, Eq. (15) is satisfied. That is, y^0 is a linear equation with a variable z_j^i and parameter a_j^i . The number of variables or parameters is n(m+1). In case that the

structure of consequence is given, identification of parameter a_j^i can be *LSE* (least squares estimator) problem, because Eq. (15) is linear. Of course, the pair of variable z_j^i and output y^0 in Eq. (15) is given as data. z_j^i is decided by input x_j and weight d^i , and when the premise has been already given, d^i is also given.

On the other hand, to select the consequence variables in structure identification means to obtain several z_j^i among n(m+1) variables, but it does not simply select several x_j among inputs $x_1, ..., x_m$. For example, in case n=2, m=3, considering that the z_0^1 , z_2^1 , z_1^2 , z_3^2 are selected from 8 variables. Then fuzzy model can be described as follows.

$$L^{1}: if - then \qquad y^{1} = a_{0}^{1} + a_{2}^{1}x_{2}$$
$$L^{2}: if - then \qquad y^{2} = a_{1}^{2}x_{1} + a_{3}^{2}x_{3}$$

As it is shown in Eq. (15), to select the variable z_0^{i} means that constant clause a_0^{i} is in linear equation of consequence. That is, the variable z_j^{i} is introduced to identify the structures of linear model at the same time. If the number of fuzzy rules is n, then it is necessary to select at least one z_j^{i} as the variable for any $i \in [1, n]$. In addition, the selection of consequence variable is done using the variable elimination by UC. The method of the variable elimination is the one that firstly making the model by using the whole variables and then eliminating the variables one by one by calculating UC. That is, parameter a_j^{i} must be identified for structure of each consequence whenever eliminating the variables.

Method for the variable elimination is as follows.

First, by applying the whole variables, parameters of consequence are identified, and then the value of UC for obtained model is written as UC_0 . Next, the model with one variable eliminated is made and UC_1 is calculated. In this case, the number of variables is n(m+1), so the number of models with one variable eliminated is also n(m+1). If UC_1 is greater than UC_0 , we should insert the variable again and eliminate another one, and should newly calculate UC_1 . If UC_1 is smaller than UC_0 , then eliminating other variable again, making the model and calculating UC_2 . If the value of UC_{k-1} is not smaller than UC_k , in the case that k variables are eliminated, the structure of the consequence for UC_k becomes an optimal one.

3.3. Identification of premise

The main difficulty in fuzzy modeling is identification of premise. The identification step of premise consists of the identification steps for the structure and the parameters. The identification of structure consists of selection of fuzzy variables for premise and fuzzy partition for variable space.

Before considering the identification for premise structure, firstly consider the parameter identification where the premise parameter is the coordinate of *x*-axis a_1 , a_2 , a_3 , a_4 characterizing the membership function (Figure 6).

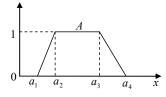


Figure 6. The parameter for the premise membership function

When the parameter values for all premise fuzzy variables are given, the output y^0 for weight d^i is obtained. Under this condition, the optimal structure and the consequence parameters are identified.

In order to decide the premise parameters, searching minimal parameter value is needed. To avoid the complexity of computation, there is no need to select the consequence structure. In this case, level 0 is used. That means all the input variables in premise parameter identification. Then, the consequence parameter can be decided using *LSE*. Namely, a_j^i is obtained by using input-output data in Eq. (15).

The standard for premise parameter identification is to select the one that the sum of square of output error in Eq. (15) is minimum or the weight coefficient is maximum. In other words, the objective function for premise parameter identification is to minimize the sum of square of output error in Eq. (15) or to maximize the weight coefficient. These do not really depend on the consequence parameter a_j^i . In general, the parameters by calculating the differentiation of objective function may be estimated. However, in Eq. (15), there exists non-differential operation for absolute and min operation. So it is better to use the simplex algorithm [25] that does not need the possibility of differential of objective function in identification of premise parameter.

3.4. Identification of consequence parameter

Represent Eq. (8) in the form of matrix.

Refer p the number of input-output pairs, and $Z \in \mathbb{R}^{p \times n(m+1)}$ is a matrix where, Z is as follows

$$Z = \begin{pmatrix} z_0^{1(1)} & \cdots & z_m^{1(1)} & z_0^{2(1)} & \cdots & z_m^{2(1)} & \cdots & z_0^{n(1)} & \cdots & z_m^{n(1)} \\ z_0^{1(2)} & \cdots & z_m^{1(2)} & z_0^{2(2)} & \cdots & z_m^{2(2)} & \cdots & z_m^{n(2)} \\ \cdots & \cdots & \cdots & \cdots & \cdots & \cdots & \cdots \\ z_0^{1(p)} & \cdots & z_m^{1(p)} & z_0^{2(p)} & \cdots & z_m^{2(p)} & \cdots & z_0^{n(p)} & \cdots & z_m^{n(p)} \end{pmatrix}$$
(16)

where the element of matrix *Z*, $z_j^{i(k)}$ (j=0, ..., m, i=1, ..., n, k=1, ..., p) is obtained by substituting the k^{th} input data pair in Eq. (14). That is, the model can be expressed in the form of matrix operation like Eq. (17), and the identification problem for fuzzy model results in the problem obtaining the parameter vector $A \in I^{n(m+1) \times I}$ in linear system expressed as Eq. (17)

$$y=ZA+\varepsilon$$
 (17)

where, $y = [y_1, y_2, \dots, y_p]^T$ is a set for p output data, $\varepsilon = [\varepsilon_1, \varepsilon_2, \dots, \varepsilon_p]^T$ is an error vector memorizing the corresponding errors. This expresses the model error, additional noise or uncertainty.

Parameter vector A in Eq. (17) can be obtained by minimizing the norm of ε . The minimization of ε norm is *LSE* problem and it is the problem obtaining \hat{A} expressed as Eq. (18)

$$\widehat{A} = \min_{A} \left\| ZA - y \right\| \tag{18}$$

where, the symbol || || means norm.

Applying LSE to Eq. (18), \hat{A} , estimation value of A, is obtained as follows.

$$\hat{A} = (Z^T Z)^{-1} Z^T y \tag{19}$$

Here, if $rank(Z)=min\{p, n(m+1)\}$ is held for the regression matrix Z, then the solution of E q. (18) is only one and can be obtained using Eq. (19).

If $rank(Z) < \min\{p, n(m+1)\}\)$, then the determinant of $Z^T Z$ is 0 and \hat{A} can not be obtained by using Eq. (19). However, the type of premise membership to estimate is *s*-type, *z*-type and *trapezoidal* type and it is high probable to have the same membership function for the different input values. So

rank shortage problem may be occurred. That is, the matrix Z may have the same rows or columns, and in this case, the determinant of Z became zero. Therefore, we may not identify the parameters using the matrix operation method with Eq. (19).

To solve this problem, we use the singular value decomposition (SVD) algorithm of regressive matrix [26]. We overcome the rank shortage arising in the consequence parameter identification by introducing the SVD algorithm for fuzzy model identification.

4. Experiment data of nonlinear object and result analysis

In order to verify the proposed method, following nonlinear system is used [22].

$$y = (1 + x_1^{0.5} + x_2^{-1} + x_3^{-1.5})^2$$
(20)

For this system, *Kondo* identified a model by using the improved GMDH method, which can construct a polynomial models with no integer degree. Table I shows input-output data pair shown in paper [27].

As shown in table I, the number of data pairs is 40. Among them, the number 1-20 are data for identification, and the number 21-40 are for verification of the model. The identified model [22] is

$$y = -3.1 + 5.2x_1^{0.5118} x_2^{-0.3044} + 3.8x_1^{0.4456} x_3^{-0.3371} + 10.2x_2^{-0.3174} x_3^{-0.5879} .$$
(21)

Table I input-output data used in experiment

№	x ₁	<i>x</i> ₂	x3	X4	У	№	x_{I}	<i>x</i> 2	x3	X4	У	N⊵	<i>x</i> 1	<i>x</i> 2	x ₃	X4	У
1	1	3	1	1	11.11	15	1	1	3	5	10.19	29	5	5	5	1	12.43
2	1	5	2	1	6.521	16	5	3	2	5	15.39	30	5	1	4	1	19.02
3	1	1	3	5	10.19	17	5	5	1	1	19.68	31	1	3	3	5	6.38
4	1	3	4	5	6.043	18	5	1	2	1	21.06	32	1	5	2	5	6.521
5	1	5	5	1	5.242	19	5	3	3	5	14.15	33	1	1	1	1	16
6	5	1	4	1	19.02	20	5	5	4	5	12.68	34	1	3	2	1	17.219
7	5	3	3	5	14.15	21	1	1	5	1	9.545	35	1	5	3	5	5.724
8	5	5	2	5	14.36	22	1	3	4	1	6.043	36	5	1	4	5	19.02
9	5	1	1	1	27.42	23	1	5	3	5	5.724	37	5	3	5	1	13.39
10	5	3	2	1	15.39	24	1	1	2	5	11.25	38	5	5	4	1	12.68
11	1	5	3	5	5.724	25	1	3	1	1	11.11	39	5	1	3	5	19.61
12	1	1	4	5	9.766	26	5	5	2	1	14.35	40	5	3	2	5	15.39
13	1	3	5	1	5.870	27	5	1	3	5	19.61						
14	1	5	4	1	5.406	28	5	3	4	5	13.65						

The fuzzy model using the identification algorithm in Figure 5 based on data shown in table I is identified. The variable x_3 and x_2 as fuzzy premise variables are selected, in the case that the number of rules is four, the fuzzy set is divided into five types as shown in Figure 7.

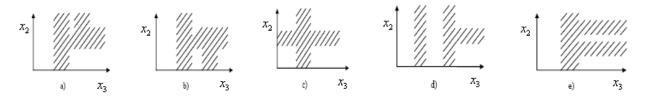


Figure 7. Five fuzzy partitions in the case that the number of rules is four Based on above experiment results, we can describe as follows.

(Stage 1) In case that the number of rules is one, the result of fuzzy modeling is y =

11.13+2.02 x_1 - 1.63 x_4 for data of table I and UC=3.82. UC in [28] is 3.8 and a linear model is obtained as follows.

$$y = 15.3 + 1.97x_1 - 1.35x_2 - 1.57x_3 \tag{22}$$

(Stage 2) In case that the number of rules is two, the result of fuzzy modeling is divided into four parts according to which variable are used as premise variable. *UC* in each case is shown in table II.

Table II Comparison of UC in case the number of rules of two

UC	x_1	<i>x</i> ₂	<i>x</i> ₃	<i>x</i> ₄
Existing method [22]	5.4	3.5	3.3	4.6
Proposed method	4.11	4.04	3.72	5.78

Because we select valuables x_1 and x_4 as premise variables in stage 2, *UC* is large. Therefore, these are not selected in later stage as premise variables. *UC*, minimum in stage 2 of 3.72 is less than 3.82 in stage 1, so it passes to the next stage.

(Stage 3) when the fuzzy set is divided at x_3 - x_2 spaces, we can consider three fuzzy partitions such as in Figure 8. The value of *UC* in this case is shown in table III. The minimum *UC* is c) of Figure 8.

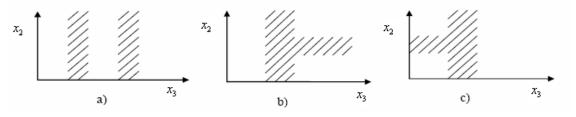


Figure 8. Fuzzy partition in the case that the number of rule is three

UC	a)	b)	c)
Existing method [22]	4.2	2.8	3.3
Proposed method	3.49	0.92	3.51

Table III comparison of UC in case of the number of rule of three

Since the value of b) in table III is minimal, this structure is selected. The minimum UC is 0.92 and it is less than 3.72 in stage 2, so it passes to the stage 4.

(Stage 4) When we divide fuzzy set in x_3 - x_2 spaces reserving the structure c) in Figure 8, we can consider five fuzzy partitions as in Figure 7. *UC* in this case are shown in table IV. Minimum *UC* is 1.24 and is greater than 0.92 in stage 3, so we select the modeling result in stage 3 as result.

Table IV comparison of UC in case of the number of rules of four

UC	a)	b)	c)	d)	e)
Existing method [22]	5.7	6.2	3.4	6.7	7.2
Proposed method	1.24	1.74	1.74	1.49	1.67

Comparing the accuracy of identified fuzzy model with various models.

In paper [22], Eq. (23) is used as index of evaluating the model accuracy E.

$$E = \frac{1}{N} \sum_{i=1}^{N} \frac{|y_i - \overline{y_i}|}{y_i} \times 100[\%]$$
(23)

Table V shows the comparison with various models.

Index model	E _{1(%)}	E _{2(%)}	UC
Linear model (Eq.(22))	12.7	11.1	3.8
Improved GMDH model(Eq.(21))	4.7	5.7	×
Sugeno's fuzzy model 1[22]	1.5	2.1	2.1
Sugeno's fuzzy model 2[22]	0.59	3.4	3.4
Proposed fuzzy model	0.258	0.267	1.24

Table V the error and UC of each model

In table V, fuzzy model *I* is identified in step 3, and fuzzy model 2 is in the third of stage 4. In [22], evaluation standard *UC* is used to evaluate the accuracy of model. In table V, E_1 is obtained using identified model for identification data, and E_2 is the result estimated the output using identified model for evaluation data. In table V, we can see that in *Sugeno*'s fuzzy model *I* the accuracy is much higher than that of the model by GMDH. The difference between E_1 and E_2 is not large for the same model. In other words, fuzzy model 2 is better than fuzzy model *I* for the value of E_1 . However, for the evaluation data, $E_2=3.4$, and the estimation accuracy is worse than $E_2=2.1$ of fuzzy model *I*. And *UC* is also greater than model 2, therefore we can see that the fuzzy model *I* is better than fuzzy model *2*.

The results of comparing the proposed method with existing methods [22] are as follows.

 E_1 is 0.258, E_2 is 0.267 and UC is 1.24 in table V in the proposed method. Therefore, we may concluded that the accuracy of the proposed method is higher than fuzzy models I and 2.

5. Application to prediction model of precipitation and security situation

5.1. Experiment data for precipitation

In this paper, mean square error (MSE) is used as the performance index in fuzzy modeling, which is defined as following

$$MSE = \frac{1}{k} \sum_{i=1}^{k} (y_k - \hat{y})^2.$$
 (24)

where y_k is k-th original system output, \hat{y} is k-th data of model output.

The measured data from 1952 to 1977 by China Tianjin city Weather Service is as table VI[29]. Table VI. Measured data for precipitation forecast model[29]

YEAR	factor 1	FACTOR 2	PRECIPITATION (_{MM})	YEAR	factor 1	FACTOR 2	PRECIPITATION (MM)
1952	0.73	-5.28	283	1965	0.46	-14.68	348
1953	-2.08	5.18	647	1966	-2.31	-1.36	644
1954	-3.53	10.23	731	1967	0.2	-5.43	431
1955	-3.31	4.21	561	1968	3.46	-19.85	179
1956	0.53	-2.46	467	1969	0.08	8.59	615
1957	2.33	7.32	399	1970	1.46	7.26	433
1958	-0.32	-10.81	315	1971	0.24	-1.1	401
1959	-2.35	3.85	521	1972	0.89	-16.94	206
1960	-0.95	2.74	472	1973	-0.5	10.46	639
1961	-0.64	6.0	536	1974	2.15	-10.06	418
1962	0.92	0.65	385	1975	-0.89	12.11	570
1963	2.98	-11.83	259	1976	1.4	-6.26	415
1964	-0.85	-2.3	657	1977	-0.59	7.15	796

The experiment result in proposed method is shown in Figure 9, 10.

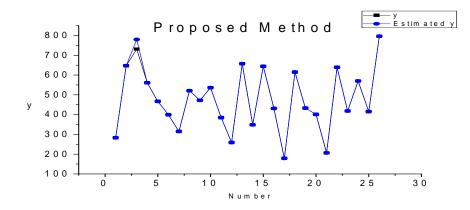


Figure 9. Experiment result in proposed method

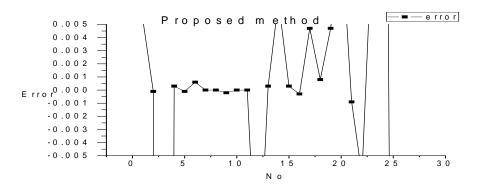


Figure 10. Errors in proposed method (MSE = 0.00094864) The fuzzy model for this structure is as follows.

```
if u_1(t-4) is [-2.808 5 -0.608 28]s then
```

y=-2 387.320 5+2.832 8 y(t-1)+306.074 8 $u_1(t-3)-711.693$ 2 $u_1(t-4)+126.809$ 8 $u_2(t-3)-45.081$ 2 $u_2(t-4)$ if $u_1(t-4)$ is [-1.059 9 -0.321 17]B, $u_1(t-3)$ is [-2.558 9 0.617 38]S then y=-1 015.134 3+2.508 y(t-1)-14.411 5 $u_1(t-3)+445.250$ 7 $u_1(t-4)-109.179$ 1 $u_2(t-3)-54.115$ 1 $u_2(t-4)$ if $u_1(t-4)$ is [-1.059 9 -0.321 17 0.015 475 1.367 3]m, $u_1(t-3)$ is [-1.963 6 1.864 8]b then y=2 597.007 8-2.369 8 y(t-1)-268.836 $u_1(t-3)$ -2 437.606 8 $u_1(t-4)+20.311$ 4 $u_2(t-3)-119.882$ 1 $u_2(t-4)$ if $u_1(t-4)$ is [0.439 2 1.939 4]S, $u_1(t-3)$ is [-1.963 6 1.864 8]B then y=-872.636 5+2.055 2 y(t-1)+748.048 9 $u_1(t-3)-845.325$ 6 $u_1(t-4)-135.626u_2(t-3)-84.747u_2(t-4)$ In this model, u1(t-i)(i=1,2,3...) is input at t-i of the first input variable, and B is s-ty pe membership(means large), S is z-type membership(means small) and M is trapezoida 1 membership function(means Medium). And the values in [...] are the axis values whe re the grade of membership function is either 0 or 1.

5.2. Experiment data for security situation

The proposed method is described through the experiment for security situation and its analysis (table VII).

Factor 1	Factor 2	Factor 3	Security state value	Factor 1	Factor 2	Factor 3	Security state value
1	2	7	13.792	2	1	8	16.354
1	6	9	14.783	9	4	2	94.707
5	1	9	37.333	8	4	8	77.354
5	2	9	37.748	6	2	3	48.992
7	6	8	62.803	8	3	7	77.11
4	2	1	29.414	6	4	5	49.447
8	6	6	77.858	9	4	6	94.408
6	9	3	50.577	4	1	6	28.408
4	2	6	28.822	4	8	4	30.328

Table VII. Observation data for security situation

5	2	1	38.414	2	6	7	17.827
1	1	4	13.5	2	4	9	17.333
3	4	7	22.378	1	3	7	14.11
1	5	2	14.943	5	6	7	38.827
1	8	9	15.162	2	7	8	17.999
9	1	1	94	7	8	6	63.237
9	3	7	94.11	4	9	6	30.408
3	9	9	23.333	1	4	6	14.408
4	7	5	30.093	3	9	1	24
3	4	9	22.333	3	7	6	23.054
5	7	1	39.646	1	7	3	15.223
4	7	7	30.024	1	1	1	14
7	8	9	63.162	5	7	7	39.024
2	4	4	17.5	8	1	7	76.378
1	8	4	15.328	4	6	8	29.803
6	7	1	50.646	2	4	7	17.378
4	1	1	29	7	4	8	62.354
9	4	1	95	1	4	1	15
6	2	1	49.414	6	6	5	49.897
3	1	8	21.354	4	1	9	28.333
5	4	5	38.447	3	2	4	21.914

Experiment result in proposed method is shown in Figure 11, 12.

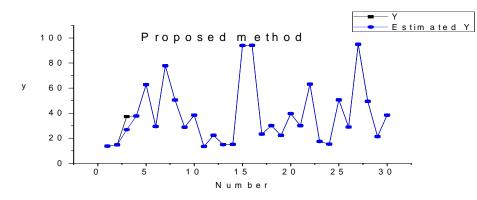
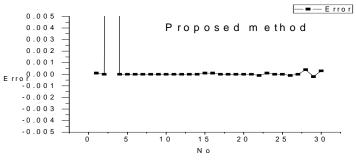


Figure 11. Experiment result for security situation by proposed method



The fuzzy model for this structure is as follows.

if $u_2(t-3)$ *is* $[-0.289 99 7.2612]s u_2(t-4)$ *is* [-1.280 5 6.316]s *then*

 $y=13.042\ 7+0.937\ 17\ y(t-1)-10.073\ 8\ u_1(t-4)+5.360\ 1u_1(t-4)+39.522\ 3u_2(t-3)-7.043\ 4u_2(t-4)-11.321\ 8u_3(t-3)-8.76u_3(t-4)$ if $u_2(t-3)$ is $[-0.289\ 99\ 7.261\ 2]s\ u_2(t-4)$ is $[1.909\ 4\ 2.157\ 7]b\ then$

 $y=15.283-1.0871y(t-1)+2.2754u_1(t-3)+9.5431u_1(t-4)-12.8378u_2(t-3)+2.6373u_2(t-4)+7.0755u_3(t-3)-0.57595u_3(t-4)$

if $u_2(t-3)$ is [3.768 18 10.553 3]b $u_2(t-4)$ is [-1.280 5 6.316]s then

 $y=13.567\ 9-3.900\ 1\ y(t-1)+23.812\ 9\ u_1(t-3)-39.493\ 1\ u_1(t-4)-20.561\ 2\ u_2(t-3)+5.133\ 5\ u_2(t-4)+11.279\ 8\ u_3(t-3)+61.300\ 3\ u_3(t-4)$ if $u_2(t-3)$ is [3.7681 8 10.553 3]b $u_2(t-4)$ is [1.909 4 2.157 7]b then

 $y=21.158+2.187 y(t-1)-7.349 \ 6 \ u_1(t-3)-19.195 \ 4 \ u_1(t-4)+24.186 \ 8 \ u_2(t-3)-4.018 \ u_2(t-4)-4.907 \ 9 \ u_3(t-3)+0.428 \ 25 \ u_3(t-4)-4.907 \ 9 \ u_3(t-4)-4.907 \ 0 \ u_3(t-4)-4.9$

Table VIII shows the performance comparison with existing models.

1	8
Model	MSE
Sugeno and Yasukawa [30]	0.079
Nozaki et al. [31]	0.008 5
Lee et al. [32]	0.014 8
Kung and Su [33]	0.019 6
Li et al. [34]	0.008 5
Our model (precipitation forecast)	0.000 948 64
Our model (security situation)	0.000 333 345

Table VIII. Comparison with existing models

The comparison between existing methods and the proposed method is as follows. As shown in table VIII, the MSE of proposed method is 0.000 948 64 for precipitation forecast model and the MSE is 0.000 333 345 for security situation model. Therefore, proposed method improves the accuracy of model compared with existing methods and the convergence to the optimal solution is better than existing methods. The reason is because the proposed method is a reasoning method that different reasoning results from different membership function and input information are obtained [35, 36, 37].

6. Conclusion

In this paper, the limitation of identification method based on existing matching degree i s considered, the moving rate of *s*-type, *z*-type and *trapezoidal* membership function are def ined and the fuzzy modeling method based on it is proposed. Then, the identification metho d using moving rate is proposed, applying simplex algorithm and SVD method to solve no n-differential operation and the rank shortage problem. Then, the proposed method is applie

d to nonlinear system and fuzzy modeling of precipitation forecast and security situation pre diction. It proves that the model accuracy of proposed method is better thans existing meth ods.

Acknowledgement

This paper is supported by the National Natural Science Foundation of China (No. 6097015), the Doctor Start Foundation of Liaoning Province (No.2081019). This paper is based on "Structure identification of fuzzy model" of *M.Sugeno* and *G.Kang*'s paper (1988), and improves it.

References

[1] Bing Zhu, Chang-Zheng He, Panos Liatsis, Xiao-Yu Li, A GMDH-based fuzzy modeling approach for constructing TS model, Fuzzy Sets and Systems, 189(1)(16 February 2012) 19-29.

[2] Haiping Du, Nong Zhang, Application of evolving Takagi–Sugeno fuzzy model to nonlinear system identification, Applied Soft Computing, 8(1)(January 2008) 676-686.

[3] J.Q. Chen, Y.G. Xi, Z.J. Zhang, A clustering algorithm for fuzzy model identification. Fuzzy Sets Syst 98 (1998) 319–329.

[4] Chuen-Tsai Sun, Rule-base structure identification in an adaptive-network-based fuzzy inference system, Fuzzy Systems, IEEE Transactions on, 2(1)(1994) 64 - 73.

[5] Xiaoguang Chang, Wei Li, Farrell, J., A C-means clustering based fuzzy modeling method,
 Fuzzy Systems, 2000. FUZZ IEEE 2000. The Ninth IEEE International Conference on, 2(2000) 937 – 940.

[6] Sugeno M., Yasukawa T., A fuzzy-logic-based approach to qualitative modeling. IEEE Trans on Fuzzy Systems, 1(1)(1993) 7-31.

[7] Yager R. R., Filev D. P., Approximation clustering via the mountain method. IEEE Trans on Systems, Man, and Cybernetics, 24(8)(1994)1279-1284.

[8] Chiu S. L., Fuzzy model identification based on cluster estimation, Journal of Intelligent and Fuzzy Systems, 2(3)(1994)267-278.

[9] Federico Montesino Pouzols, Angel Barriga Barros, Automatic clustering-based identification of autoregressive fuzzy inference models for time series, Neurocomputing, 73(10-12)(June 2010) 1937-1949.

[10] Linkens D. A., Chen M. Y., Input selection and partition validation for fuzzy modeling using neural network. Fuzzy Sets and Systems, 107(3)(1999)299-308.

[11] Iyatomi H. ,Hagiwara M., Adaptive fuzzy inference neural network, Pattern Recognition, 37(10)(2004)2049-2057.

[12] Kukolj D. ,Levi E., Identification of complex systems based on neural and Takagi-Sugeno fuzzy model, IEEE Transactions on Systems, Man, and Cybernetics: Part B: Cybernetics, 34(1) (2004) 272-282.

[13] Su M. C.,Lai E.,Tew C. Y., A SOM-based fuzzy system and its application in handwritten digit recognition, Proceedings of International Symposium on Multimedia Software Engineering, Taipei: IEEE Comput Soc.,(2000)253-258.

[14] Li Jia, Min-Sen Chiu, Shuzhi Sam Ge, A noniterative neuro-fuzzy based identification method

for Hammerstein processes, Journal of Process Control, 15(7)(October 2005) 749-761.

[15] Seniz Ertugrul, Predictive modeling of human operators using parametric and neuro-fuzzy models by means of computer-based identification experiment, Engineering Applications of Artificial Intelligence, 21(2)(March 2008) 259-268.

[16] Chaoshun Li, Jianzhong Zhou, Xiuqiao Xiang, Qingqing Li, Xueli An, T–S fuzzy model identification based on a novel fuzzy c-regression model clustering algorithm, Engineering Applications of Artificial Intelligence, 22(4-5)(June 2009) 646-653.

[17] A. F. Gómez-Skarmeta, M. Delgado, M.A. Vila, About the use of fuzzy clustering techniques for fuzzy model identification, Fuzzy Sets and Systems, 106(2)(1 September 1999)179-188.

[18] Jeoung-Nae Choi, Sung-Kwun Oh, Witold Pedrycz, Identification of fuzzy models using a successive tuning method with a variant identification ratio, Fuzzy Sets and Systems, 159(21)(1 November 2008)2873-2889.

[19] Soo Yeong Yi, Myung Jin Chung, Identification of fuzzy relational model and its application to control, Fuzzy Sets and Systems, 59(1)(11 October 1993) 25-33.

[20] Ashutosh Tewari, Mirna-Urquidi Macdonald, Knowledge-based parameter identification of TSK fuzzy models, Applied Soft Computing, 10(2)(March 2010) 481-489.

[21] Ho Pham Huy Anh, Kyoung Kwan Ahn, Identification of pneumatic artificial muscle manipulators by a MGA-based nonlinear NARX fuzzy model, Mechatronics, 19(1)(February 2009) 106-133.

[22] M. Sugeno and G. Kang, Structure identification of fuzzy model, Fuzzy Sets and Systems,(28), (Oct.1988)15-33.

[23] Liang Wang, Reza Langari. Sugeno model, fuzzy discretization, and the EM algorithm, Fuzzy Sets and Systems, 82(3)(23 September 1996) 279-288.

[24] A. G.Ivahnenko, V. N. Vysotsky and N.A.Ivaknenko, Principle versions of the minimum bias criterion for a model and an investigation of their noise immunity, Soviet Automat. Control 5 (1972) 27-45.

[25] Andrei Z. Broder, Martin E. Dyer, Alan M. Frieze, Prabhakar Raghavan, Eli Upfal, the worst-case running time of the random simplex algorithm is exponential in the height, Information Processing Letters, 27 October 1995, 56(2):79-81.

[26] Chen-Sen Ouyang, Chih-Chung Wang, Yung-Chih Chen, A recursive SVD-based self -constructing rule generation for neuro-fuzzy system modeling, Machine Learning and Cybernetics (ICMLC), 2011 International Conference on, 1(2011) 172 – 177.

[27] T. Kondo, Revised GMDH algorithm estimating degree of the complete polynomial, Trans. Soc Intrument and Control Engrs.22 (1986) 928-934(in Japanese).

[28] T. Takagi and M. Sugeno, Fuzzy identification of systems and its applications to modeling and control, IEEE Trans. Systems Man Cybernet.15(1985) 116-132.

[29] Yaochu Jin, Jingping Jiang and Jing Zhu. Neural network based fuzzy identification and its application to modeling and control of complex systems[J], Systems, Man and Cybernetics, IEEE Transactions on. 1995,25(6): 990-997

[30] M. Sugeno, T. Yasukawa, A fuzzy-logic-based approach to qualitative modeling, IEEE Trans

Fuzzy Syst 1 (1993) 7-31.

[31] Nozaki K, Ishibuchi H, Tanaka H. A simple but powerful method for generating fuzzy rules from numerical data, Fuzzy Sets Syst 86 (1997) 251-270.

[32] S. J. Lee, G. S. Ouyang, A neuro-fuzzy system modeling with selfconstructing rule generation and hybrid SVD-based learning. IEEE Trans. Fuzzy Syst 11 (2003) 341–353.

[33] C.C. Kung, J. Y. Su, Affine Takagi-Sugeno fuzzy modelling algorithm by fuzzy c-regression models clustering with a novel cluster validity criterion, IET Control Theory Appl. 1 (5) (2007) 1255–1265.

[34] Chaoshun Li, Jianzhong Zhou, Xiuqiao Xiang, Qingqing Li, Xueli An, T–S fuzzy model identification based on a novel fuzzy c-regression model clustering algorithm, Engineering Applications of Artificial Intelligence, 2009, 22:646–653.

[35] HO Cholman, Li Jingjiao, GWAK Sonil, Research of a New Fuzzy Reasoning Method By Moving of Fuzzy Membership Functions. IEEE computer society, IPTC 2010: 297-300.

[36] HO Cholman, Li Jingjiao, GWAK Sonil, Research of a New Recursive Fuzzy Reasoning Method By Move rate of membership function and it's Application. International Conference on Intelligent Control and Information Processing, August 13-15,2010 - Dalian, China, 2010: 286-289

[37] HO Cholman, Li Jingjiao, GWAK Sonil, Research On Compensation Fuzzy Reasoning And Application In DoS Attack Detection. the 2012 9th International Conference on Fuzzy Systems and Knowledge Discovery (FSKD'12),29-31 May 2012,Chongqing.