Emergent Kondo scaling in iron-based superconductors AFe_2As_2 (A = K,

Rb, Cs)

Y. P. Wu¹, D. Zhao¹, A. F. Wang¹, N. Z. Wang¹, Z. J. Xiang¹, X. G. Luo^{1,2,4}, T. Wu^{1,2,4} and X. H. Chen^{1,2,3,4}

1. Hefei National Laboratory for Physical Sciences at Microscale and Department of Physics, University of Science and Technology of China, Hefei, Anhui 230026, China

2. Key Laboratory of Strongly-coupled Quantum Matter Physics, Chinese Academy of Sciences, School of Physical Sciences, University of Science and Technology of China, Hefei, Anhui 230026, China

3. High Magnetic Field Laboratory, Chinese Academy of Sciences, Hefei, Anhui 230031, China

4. Collaborative Innovation Center of Advanced Microstructures, Nanjing University, Nanjing 210093, China

Unconventional superconductivity from heavy fermion (HF) is always observed in *f*-electron systems, in which Kondo physics between localized *f*-electrons and itinerant electrons plays an essential role. Whether HF superconductivity could be achieved in other systems without *f* electrons, especially for *d*-electron systems, is still elusive. Here, we experimentally study the origin of *d*-electron HF behavior in iron-based superconductors (FeSCs) AFe_2As_2 (A = K, Rb, Cs). Nuclear magnetic resonance on ⁷⁵As reveals a universal coherent-incoherent crossover with a characteristic temperature T*. Below T*, a so-called "Knight shift anomaly" is first observed in FeSCs, which exhibits a scaling behavior similar to *f*-electron HF materials. Furthermore, the scaling rule also regulates the manifestation of magnetic fluctuation. These results undoubtedly support an emergent Kondo scenario for the *d*-electron HF behavior, which suggests the AFe₂As₂ (A = K, Rb, Cs) as the first material realization of *d*-electron HF superconductors.

Superconductivity in heavy fermion (HF) materials is a conundrum in condensed matter physics. Conventional phonon-mediated pairing mechanism is failed in this case, suggesting an unconventional pairing mechanism similar to that in cuprates and organic superconductors (1). So far, only HF materials containing f electrons could be the hosts for unconventional superconductivity. Whether unconventional superconductivity could be achieved in HF materials without f electrons is still unknown. In f-electron HF materials, Kondo lattice has been widely accepted as the starting point for discussing the underlying physics (2). In two-fluid model of Kondo lattice (3, 4, 5), coherent state emerges below a characteristic temperature T* as the localized f-electrons collectively reduce their entropy by hybridizing with the itinerant electrons to form a new state of matter, an itinerant heavy-electron Kondo liquid (KL) that displays scaling behavior. The emergent KL coexists with the hybridized spin liquid that describes the lattice of local moments whose magnitude has been reduced by hybridization. "Hybridization effectiveness" has been proposed as the organizing principle responsible for the emergence of low-temperature order in HF systems, including unconventional superconductivity (5). Although Kondo picture for HF has achieved a great success in *f*-electron materials, the fate of Kondo picture in HF materials without *f* electrons, especially for *d*-electron systems, is still controversial. Besides Kondo scenario (6), many alternative scenarios, such as lightly doped Mott insulator (7), geometrical frustration via antiferromagnetic interactions (8) and spin-orbital fluctuations (9), have been proposed to responsible for HF behavior in *d*-electron systems. In addition, searching for unconventional superconductivity in the existing *d*-electron HF materials is still not successful.

Recently, a remarkable mass enhancement was observed in heavily hole-doped Fe-based superconductors (FeSCs) AFe_2As_2 (A = K, Rb, Cs). As shown in Fig. 1, an apparent particle-hole asymmetry for effective mass (m*) appears in doped BaFe₂As₂ (10, 11, 12, 13). In heavily hole-doped KFe₂As₂, the value of Sommerfeld coefficient (γ) has reached to 98 $mJ \cdot mol \cdot K^2$ (10). Quantum oscillation and angle-resolved photoemission spectroscopy (APRES) experiments also support the mass enhancement (14, 15). Furthermore, the m* become even heavier by replacing K⁺ by larger alkaline ions of Rb⁺ ($\gamma \sim 127 \text{ mJ} \cdot \text{mol} \cdot \text{K}^2$) (11) and Cs^+ ($\gamma \sim 184 \text{ mJ} \cdot \text{mol} \cdot \text{K}^2$) (12). In FeSCs, the Hund's coupling is highly important for correlation effect instead of on-site Coulomb interaction (16), which has strong effect on band renormalization in FeSCs (17). However, recent theoretical calculation suggests that the remarkable mass enhancement in AFe_2As_2 (A = K, Rb, Cs) is beyond naive band renormalization (18). On the other hand, a coexistence of itinerant and local characters for 3delectrons has been widely recognized as an elementary feature in FeSCs (19), which hints a possible Kondo scenario for the mass enhancement in AFe_2As_2 (A = K, Rb, Cs). In fact, a coherent-incoherent crossover similar to f-electron HF has been already proposed for FeSCs (16), which is recalled by recent bulk magnetic susceptibility and thermal expansion experiments on KFe₂As₂ (20). However, there is still no consensus on Kondo picture experimentally. Here, we systematically perform ⁷⁵As nuclear magnetic resonance (NMR) experiment to study the hole-doped FeSCs AFe_2As_2 (A = K, Rb, Cs). Our results strongly support Kondo scenario for HF in AFe₂As₂ (A = K, Rb, Cs) and indicate that AFe₂As₂ (A = K, Rb, Cs) are *d*-electron HF superconductors under the frame of Kondo scenario.

In Fig.2, one of main findings in present work is a universal electronic crossover observed in both temperature-dependent Knight shift (K) and resistivity in AFe₂As₂ (A = K, Rb, Cs). In general, K = K_{orb} + K_s, where K_{orb} is the orbital contribution and K_s is the spin contribution. K_s is usually temperature-dependent, while K_{orb} is always temperature-independent in FeSCs. K_s is proportional to local spin susceptibility (χ_{loc}) at the nearest-neighbour Fe atoms through transferred hyperfine coupling tensor (K_s = A χ_{loc}). In a uniform paramagnetic state, since χ_{loc} is proportional to χ_{bulk} , K_s must be scaled with bulk magnetic susceptibility (χ_{bulk}). Therefore, the temperature-dependent Knight shift could be expressed as K_s(*T*) = A χ_{bulk} (*T*) + K_{orb}. As shown in Fig.2, the temperature-dependent part of Knight shift above T* can be fitted by a Curie-Weiss formula for all samples, suggesting a local-moments dominated behavior. Similar behavior has also been confirmed in bulk magnetic susceptibility measurements (See supplementary information). As temperature decreases below T*, Knight

shift undergoes a crossover to deviate from the high-temperature Curie-Weiss behavior. There is a roughly 10% decreasing in the values of Knight shift for all samples. Finally, the temperature-dependent Knight shift becomes saturated at low temperature. The T* for AFe₂As₂ (A = K, Rb, Cs) shows a continuous suppression with replacing K⁺ (T* ~ 165 \pm 25 K) by larger alkaline ions of Rb^+ (T* ~ 125±20 K) and Cs⁺ (T* ~ 85±15 K). Although the broad linewidth made the crossover behavior indistinguishable in Knight shift in earlier experiments on KFe₂As₂ (21), bulk magnetic susceptibility and thermal expansion experiments showed a similar crossover behavior in KFe₂As₂ (20), consistent with the present NMR results. Surprisingly, the T* (~ 100 K) determined by the maximum of χ_{bulk} is much lower than that determined from Knight shift measurement ($T^* \sim 165\pm25$ K). Besides KFe₂As₂, similar discrepancy of T* is also observed for RbFe₂As₂ and CsFe₂As₂. Impurity effect might be a reason for this discrepancy. In fact, a clear Curie-Weiss tail due to impurity effect is observed in the bulk magnetic susceptibility (See supplementary information), while it is absent in the Knight shift. A possible explanation for this difference is that NMR is a local probe for spin susceptibility and trivial impurities do not affect the Knight shift measured by ⁷⁵As nuclei away from impurities. However, even if we try to subtract the Curie-Weiss tail from χ_{bulk} , the discrepancy for T* is not improved at all (See supplementary information). It suggests an intrinsic "Knight shift anomaly" which would be further discussed later.

On the other hand, similar electronic crossover behavior also appears in charge transport as shown in Fig. 2. Temperature-dependent resistivity shows a crossover behavior at T*. Below T*, the positive slope of resistivities for all samples shows a significant change. We try to use the cross point of two *T*-linear trends to determine T* in resistivity. It is evident that both temperature-dependent Knight shift and resistivity have a consistent crossover behavior at nearly the same T*. We would like to emphasize that such similar crossover behavior in both Knight shift and resistivity has been widely observed in *f*-electron HF materials (*4, 22*). The great similarity to *f*-electron materials strongly suggests a possible Kondo scenario for AFe₂As₂ (A = K, Rb, Cs). Indeed, such a coherent-incoherent crossover for 3*d* electrons has already been proposed in theory for FeSCs (*16, 17*), and our work clearly manifests such a case. However, these results are still not enough to settle the microscopic origin of *d*-electron HF behavior in AFe₂As₂ (A = K, Rb, Cs), especially for Kondo scenario.

In order to further understand the microscopic origin of *d*-electron HF behavior, we explore the possible Kondo scaling behavior in AFe₂As₂ (A = K, Rb, Cs). As we mentioned, an intrinsic "Knight shift anomaly" is revealed by comparing the temperature-dependent Knight shift and bulk magnetic susceptibility. In Fig.3A, the K- χ_{bulk} plot for all samples shows a clear deviation from linear behavior around T*. It suggests that Knight shift is no longer scaled with bulk magnetic susceptibility below T*. Similar phenomenon has been widely found in *f*-electron HF materials (22). In a so-called two-fluid model of heavy fermions (23, 24), "Knight shift anomaly" is ascribed to the coexistence of itinerant KL and local spin liquid. The total bulk magnetic susceptibility could be expressed as $\chi = f(T)\chi_{KL} + [1-f(T)]\chi_{SL}$, where f(T) is an order parameter to characterize the emergent KL component. The corresponding Knight shift is K = K₀ + A $f(T)\chi_{KL}$ + B[1-f(T)] χ_{SL} , in which the spin liquid component is coupled to the probe nucleus by a transferred hyperfine coupling constant B,

while the itinerant KL component is coupled by a direct hyperfine coupling A. K₀ is a constant offset from orbital contribution. Then, the emergent anomalous part of Knight shift is $K_a = K - K_0 - B\chi = (A-B)f(T)\chi_{KL}$, which is proportional to χ_{KL} and shows a universal T* scaling behavior in f-electron HF materials. In current case, we also adopt the two-fluid model to analyze the "Knight shift anomaly". In Fig.3B, the extracted K_a for AFe₂As₂ (A = K, Rb, Cs) shows a perfect T* scaling behavior similar to the f-electron HF systems. In f-electron HF systems, $f(T) \sim (1-T/T^*)^{3/2}$ and $\chi_{KL} \sim 1+\ln(T^*/T)$. The corresponding scaling behavior of K_a is proportional to $(1-T/T^*)^{3/2}(1+\ln(T^*/T))$. It shows a divergent behavior as T \rightarrow 0, which is regulated by the divergence in Sommerfeld coefficient ($\gamma \sim \gamma_{KL}$). For AFe₂As₂ (A = K, Rb, Cs), the scaling curve shows a saturation behavior below a characteristic temperature T_0 instead of divergent behavior as $T \rightarrow 0$. Since specific heat measurement for AFe_2As_2 (A = K, Rb, Cs) shows a temperature-independent Sommerfeld coefficient at low temperature (See supplementary information), the saturation of K_a indicates that f(T) reaches to upper limit and becomes to a constant below T₀. These results imply that the KL component in two-fluid description is completely dominated, while the local spin liquid component disappears below T₀. Similar saturation behavior is also observed in *f*-electron HF materials, e.g. CeSn₃ and URu₂Si₂ (23, 24). In this case, a Landau Fermi-liquid behavior would emerge at lower temperature as expected in two-fluid model (5). This is also consistent with the previous observation of a T^2 behavior in charge transport, a temperature-independent Sommerfeld coefficient and a Wilson ratio close to unity at low temperature (20). Therefore, these observations strongly support a consistent Kondo scenario under two-fluid model.

In addition, we also studied the low-energy magnetic fluctuation for AFe_2As_2 (A = K, Rb, Cs). As shown in Fig. 3C, we measured the temperature-dependent spin-lattice relaxation rate $(1/T_1)$ which is related to the dynamical magnetic susceptibility $Im\chi_{\perp}(q,\omega_n)$ with $\frac{1}{T_1} = 2\gamma_n^2 T \sum_q A_{\perp}^2(q) Im \chi_{\perp}(q, \omega_n) / \omega_n$, where $A_{\perp}(q)$ is the transferred hyperfine coupling tensor perpendicular to the external field direction at ⁷⁵As sites and $\omega_n = \gamma_n H$ is the NMR frequency. Usually, 1/T1 in Landau Fermi-liquid state follows a Korringa-type behavior with $1/T_1T \sim N^2(E_F)$, where N(E_F) is the density of state at the Fermi level and is temperature-independent. If local moments dominates the low-energy magnetic fluctuation, $1/T_1$ would obey a Curie-type behavior with $1/T_1T \sim T^{-1}$. In Fig.3C, the temperature-dependent $1/T_1$ for AFe₂As₂ (A = K, Rb, Cs) exhibits a similar crossover behavior at T* as Knight shift and resistivity shown in Fig.2. Above T*, 1/T₁ shows a temperature-independent behavior, suggesting a local-moments dominated behavior. With decreasing temperature below T*, a well-defined power-law behavior emerges with $1/T_1 \sim$ $T^{0.75}$. Similar crossover behavior in $1/T_1$ has been observed in *f*-electron HF materials (4), in which the power index is different and strongly dependent on the type of quantum criticality nearby, such as 0 for $YbRh_2Si_2$ (25), 0.25 for $CeCoIn_5$ (26) and 1 for URu_2Si_2 (27). The observed $T^{0.75}$ power-law behavior in AFe₂As₂ (A = K, Rb, Cs) might be ascribed to a specific quantum criticality but it is still not very clear at present stage (18, 28), which needs further investigation. In Fig. 3D, we also plot $1/T_1$ as a function of the renormalized temperature (T/T*) for AFe₂As₂ (A = K, Rb, Cs), and a universal scaling behavior for $1/T_1$ is observed. It suggests that the same scaling rule in "Knight shift anomaly" also dominate the low-energy magnetic fluctuation below T*. By T* scaling, we can extract a universal $1/T_1$

formula in the coherent state, $\frac{1}{T_1} = C \times \left(\frac{T}{T^*}\right)^{0.75}$, where $C = 238 \pm 2 \text{ s}^{-1}$.

Recent high-resolution ARPES experiment has observed a temperature-dependent hybridization gap between d_{xy} and d_{xz} bands in iron chalcogenides superconductors (29). Meanwhile, a considerable band renormalization effect was also revealed for d_{xy} band. This result might be treated as a possible microscopic picture for the Kondo scenario proposed in present study. The d_{xy} band would play the role of local moments as *f*-electrons did in HF materials. The first principle calculation also supports the local character for d_{xy} band in KFe₂As₂ (20), which is consistent with quantum oscillation (14) and APRES experiment (15). Further high-resolution ARPES experiment to explore the hybridization gap and Kondo coherent peak would be required to complete the microscopic picture for Kondo scenario in AFe₂As₂ (A = K, Rb, Cs).

In various f-electron HF superconductors, the T_c is always less than the order of 0.1T* (30). In Fig. 4, we show a summary plot for the relationship among T_c , T^* and γ . Although T_c is hard to exceed the order of 0.1T*, it's very clear that higher T* favors higher T_c. In Kondo lattice systems, T* follows an empirical scaling behavior with $T^* = cJ^2\rho$ (4), in which J is the local Kondo coupling, and p is the density of states of the conduction electrons coupled to the local spins and c is a constant determined by the details of the hybridization and the conduction electron Fermi surface. The relationship between T_c and T* (in Fig. 4) suggests that the unconventional superconductivity in HF superconductors is correlated to local magnetic coupling (30). Based on the present NMR results, it's reasonable to classify the AFe_2As_2 family (A = K, Rb, Cs) as new HF superconductors without *f*-electrons. As expected under Kondo scenario, the AFe₂As₂ family (A = K, Rb, Cs) exhibit a consistent tendency with the f-electron HF superconductors as shown in Fig.4. The systematic evolution of local magnetic coupling due to modification of Fe-Fe distance by the alkali metal with different ionic radius might be responsible for the variation of T^* in AFe₂As₂ family (A = K, Rb, Cs) (28). On the other hand, T* is also expected to be related to Sommerfeld coefficient with $\gamma^{-1} \sim$ T* in two-fluid model of heavy fermions as KL component becomes dominated at low temperature (5). As shown in Fig.3B, the observed KL component in AFe_2As_2 family (A = K, Rb, Cs) also becomes dominated below T₀. Therefore, we would expect that the Sommerfeld coefficients at low temperature should be correlated to T*. As shown in Fig. 4, the Sommerfeld coefficients of AFe_2As_2 family (A = K, Rb, Cs) do follow the same T* dependent behavior as the *f*-electron HF superconductors. All these results further support AFe_2As_2 family (A = K, Rb, Cs) as the first material realization of *d*-electron HF superconductors under the frame of Kondo scenario.

A novel route to achieve high- T_c superconductivity in HF superconductors is to search for high-T* HF materials (*30*). Here, in *d*-electron HF materials, the T* would be expected higher than that of *f*-electron HF materials due to stronger hybridization effect. Whether the newly discovered high- T_c superconductivity in FeSCs could be understood in this way would be an interesting issue. This would be helpful to build a universal picture for unconventional superconductivity in both FeSCs and HF superconductors.

Methods:

1. Sample growth

High-quality AFe₂As₂ (A = K, Rb, Cs) single crystals are grown by the self-flux technique. The K/Rb/Cs chunks, Fe and As powders were weighted according to the ratio of K/Rb/Cs:Fe:As=6:1:6. Typically, 1.5 grams of the mixture of Fe and As powders were loaded into a 10-mm diameter alumina crucible, and freshly cut K/Rb/Cs pieces were placed on top of the mixture. Then the alumina crucible with a lid was sealed in a stainless steel container assembly. The whole preparation process was carried out in a glove box in which high pure argon atmosphere wasfilled (O $_2$ content is less than 1 ppm). The sealed stainless steel assembly was then sealed inside an evacuated quartz tube. The quartz tube was placed in a box furnace and slowly heated up to 200 °C. It was kept at 200 °C for 400 minutes, which allows full reaction of K/Rb/Cs and the mixture. Then the sample was heated up to 950 °C in 10 hours. The temperature was kept still for 10 hours and then slowly cooled to 550 °C at a rate of 3 °C/h. After cooling down to room temperature by switching off the furnace, shiny platelike crystals can be easily picked up from the alumina crucible. The single crystals are stable in air or alcohol for several days.

2. Nuclear magnetic resonance

Standard NMR spin-echo techniques were used with a commercial NMR spectrometer from Thamway Co. Ltd. The external magnetic field was generated by a 12 Tesla magnet from Oxford Instruments. The NMR coils were made by copper wires. The ²⁷Al NMR signal from 0.8 µm-thick aluminum foils (99.1% purity) was used to calibrate the external field. ⁷⁵As NMR spectra were obtained by sweeping the frequency at fixed magnetic field values and then integrating the spin-echo signal for all frequency values. Spin-lattice relaxation time (T₁) measurement was extracted from fitting spin-echo decay with formula I(t) = I₀ + I₁ × $\left[0.1 \times \exp(-(\frac{t}{T_1})^r) + 0.9 \times \exp(-(\frac{6t}{T_1})^r)\right]$ for NMR measurement on central line and I(t) = I₀ + I₁ × $\exp(-(\frac{3t}{T_1})^r)$ for NQR measurement.

3. Electronic transport, magnetization and XRD characterization

The magnetic susceptibility was measured using a vibrating sample magnetometer (VSM) (Quantum Design). The direct current (dc) resistivity was measured by the conventional four-probe method using the PPMS-9T (Quantum Design). XRD was performed on a SmartLab-9 diffractometer (Rikagu) from 10° to 70° with a scanning rate of 4° per minute.

References:

- 1. Monthoux, P., Pines, D. & Lonzarich, G. G. Superconductivity without phonons. *Nature* **450**, 1177 (2007).
- 2. Gegenwart, P., Si, Q. & Steglich, F. Quantum criticality in heavy-fermion metals. *Nat. Phys.* **4**, 186-197 (2008).
- 3. Nakatsuji, S., Pines, D. & Fisk, Z. Two Fluid Description of the Kondo Lattice. *Phys. Rev. Lett.* **92**, 016401 (2004).
- 4. Yang, Y.-F. et al. Scaling the Kondo lattice. Nature 454, 611 (2008).
- 5. Yang, Y.-F. & Pines, D. Emergent states in heavy-electron materials. *Proc. Natl. Acad. Sci.* USA **45**, E3060–E3066 (2012).
- 6. Anisimov, V. I. *et al.* Electronic Structure of the Heavy Fermion Metal LiV₂O₄. *Phys. Rev. Lett.* **83**, 364–367 (1999).
- 7. Arita, R., Held, K., Lukoyanov, A. V. & Anisomov, V. I. Doped Mott Insulator as the Origin of Heavy-Fermion Behavior in LiV₂O₄. *Phys. Rev. Lett.* **98**, 166402 (2007).
- 8. Hopkinson, J. & Coleman, P. LiV₂O₄: Frustration Induced Heavy Fermion Metal. *Phys. Rev. Lett.* **89**, 267201 (2002).
- Yamashita, Y. & Ueda, K. Spin-orbital fluctuations and a large mass enhancement in LiV₂O₄. *Phys. Rev. B* 67, 195107 (2003).
- 10. Kim, J. S. *et al.* Specific heat in KFe₂As₂ in zero and applied magnetic field. *Phys. Rev. B* **83**, 172502 (2011).
- 11. Zhang, Z. *et al.* Heat transport in RbFe₂As₂ single crystals: Evidence for nodal superconducting gap. *Phys. Rev. B* **91**, 024502 (2015).
- Wang, A. F. *et al.* Calorimetric study of single-crystal CsFe₂As₂. Phys. *Rev. B* 87,214509 (2013).
- 13. Hardy, H. *et al.* Doping evolution of superconducting gaps and electronic densities of states in Ba(Fe_{1-x}Co_x)₂As₂ iron pnictides. Europhys. *Lett.* **91**, 47008 (2010).
- 14. Terashima, T. *et al.* Fermi surface in KFe₂As₂ determined via de Haas-van Alphen oscillation measurements. *Phys. Rev. B* **87**, 224512 (2013).
- 15. T. Sato. *et al.* Band Structure and Fermi Surface of an Extremely Overdoped Iron-Based Superconductor KFe₂As₂. *Phys. Rev. Lett.* **103**, 047002 (2009).
- 16. Haule, K. & Kotliar, G. Coherence–incoherence crossover in the normal state of iron oxypnictides and importance of Hund's rule coupling. *New J. Phys.* **11**, 025021 (2009).
- 17. Yin, Z. P., Haule, K. & Kotliar, G. Kinetic frustration and the nature of the magnetic and paramagnetic states in iron pnictides and iron chalcogenides. *Nat. Mater.* **10**, 932 (2011).
- 18. Eilers, F. *et al.* Quantum criticality in AFe_2As_2 with A = K, Rb, and Cs suppresses superconductivity. *arXiv*:1510.01857 (2015).
- 19. Dai, P. C., Hu, J. P. & Dagotto, E. Magnetism and its microscopic origin in iron-based high-temperature superconductors. *Nat. Phys.* **8**, 709 (2012).
- 20. Hardy, F. *et al.* Evidence of Strong Correlations and Coherence-Incoherence Crossover in the Iron Pnictide Superconductor KFe₂As₂. *Phys. Rev. Lett.* **111**, 027002 (2013).
- Fukazawa, H. *et al.* Possible Multiple Gap Superconductivity with Line Nodes in Heavily Hole-Doped Superconductor KFe₂As₂ Studied by ⁷⁵As Nuclear Quadrupole Resonance and Specific Heat. *J. Phys. Soc. Jpn.* **78**, 083712 (2009).
- 22. Curro, N. J. Nuclear magnetic resonance in the heavy fermion superconductors. *Rep. Prog. Phys.* **72**, 026502 (2009).

- 23. Curro, N. J. *et al.* Scaling in the emergent behavior of heavy-electron materials. *Phys. Rev. B* **70**, 235117 (2004).
- 24. Yang, Y. -F. & Pines, D. Universal Behavior in Heavy-Electron Materials. *Phys. Rev. Lett.* **100**, 096404 (2008).
- 25. Ishida, K. *et al.* YbRh₂Si₂: Spin Fluctuations in the Vicinity of a Quantum Critical Point at Low Magnetic Field. *Phys. Rev. Lett.* **89**, 107202 (2002).
- 26. Kohori, Y. *et al.* NMR and NQR studies of the heavy fermion superconductors CeTIn₅ (T=Co and Ir). *Phys. Rev. B* 64, 134526 (2001).
- 27. Kohara, T. *et al.* Numerical renormalization study of a tunneling atom with Kondo spin. *Solid State Communication.* **59**, 603-606 (1986).
- 28. Mizukami, Y. *et al.* Evolution of quasiparticle excitations with critical mass enhancement in superconducting AFe₂As₂ (A = K, Rb, and Cs). *arXiv*:1510.02273 (2015).
- 29. Yi, M. *et al.* Observation of universal strong orbital-dependent correlation effects in iron chalcogenides. *Nat. Comm.* **6**, 7777 (2014).
- 30. Pines, D. Finding new superconductors: the spin-fluctuation gateway to high T_c and possible room temperature superconductivity. *J. Phys. Chem. B* **117**, 13145(2013).

Acknowledgments

The authors are grateful for the stimulating discussions with Z. P. Yin, G. Kotliar, Y.-F. Yang, G. M. Zhang, D. H. Lee, F. C. Zhang, M.-H. Julien, S. Y. Li and Z. Sun. This work is supported by the National Natural Science Foundation of China, the "Strategic Priority Research Program (B)" of the Chinese Academy of Sciences, the Fundamental Research Funds for the Central Universities and the Chinese Academy of Sciences. T. W. acknowledges the Recruitment Program of Global Experts and the CAS Hundred Talent Program.

Author contributions

T.W. and X.H.C. conceived and designed the experiments. T.W. and X.H.C. are responsible for the infrastructure and project direction. Y.P.W. and D.Z. performed NMR measurements with the assistance from T.W.. A.F.W., N.Z.W., Z.J.X., X.G.L. and X.H.C. performed sample growth, bulk magnetic susceptibility and transport characterization. Y.P.W. and T.W. analyzed and interpreted the NMR results. T.W. and X.H.C. wrote the manuscript. All authors discussed the results and commented on the manuscript.

Additional Information

The authors declare no competing financial interests. Correspondence and requests for materials should be addressed to T. W. (wutao@ustc.edu.cn) or X.H.C. (chenxh@ustc.edu.cn).

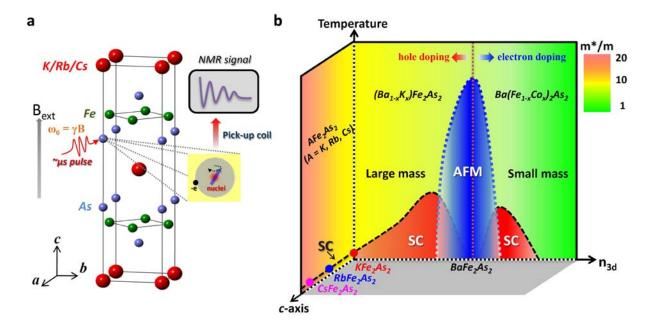


Fig.1. Crystal structure, sketch of NMR experiment and schematic phase diagram of FeSCs with 122 structure. a. Crystal structure of heavily hole-doped FeSCs AFe₂As₂ (A = K, Rb, Cs) and sketch of NMR experiment. The local symmetry of the As site is tetragonal with four nearest-neighbour Fe atoms. We performed NMR measurements on ⁷⁵As nuclei. The nuclei spin number of ⁷⁵As is 3/2. The applied external magnetic field (B_{ext}) in this study is along c axis of crystal lattice. ω_0 is the Larmor frequency of nuclei spin under B_{ext}. γ is gyromagnetic ratio for nuclei spin. After a pulse with several microseconds, a NMR signal is observed through pick-up coil. b. Schematic phase diagram of FeSCs with 122 structure tuned by the number of 3d electrons (n_{3d}) at Fe sites. The color in phase diagram depicts effective mass m* relative to that from band theory. SC denotes superconducting phase. AFM denotes antiferromagnetic phase.

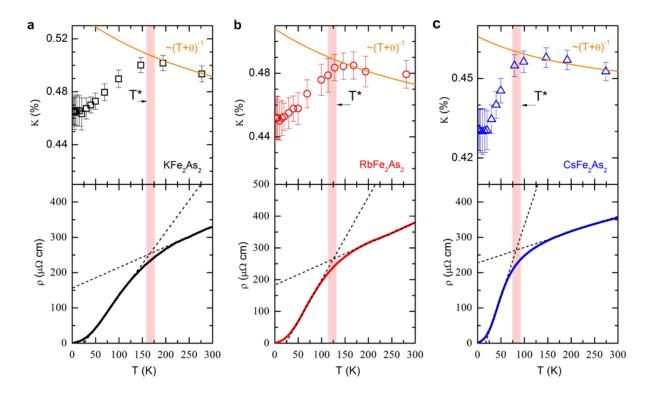


Fig. 2. Universal coherent-incoherent crossover behavior in Knight shift and resistivity of AFe₂As₂ (A = K, Rb, Cs). Top panels: Temperature-dependent Knight shift (K) for a. KFe₂As₂; b. RbFe₂As₂; c. CsFe₂As₂. External magnetic field (H_{ext}) was applied parallel to the c-axis with a magnitude of 12 Tesla. Error bars were determined by the full width at half maximum (FWHM) of central line. Solid lines represent Curie-Weiss fittings for K(T) above T*. The values of θ are extracted from a similar Curie-Weiss fitting on bulk magnetic susceptibility (See supplementary information). Bottom panels: Temperature- dependent resistivities for a. KFe₂As₂; b. RbFe₂As₂; c. CsFe₂As₂. The dash lines are two tentative *T*-linear trends to extract the value of T* from resistivity. The bold pink lines mark nearly the same T* determined by Knight shift and resistivity.

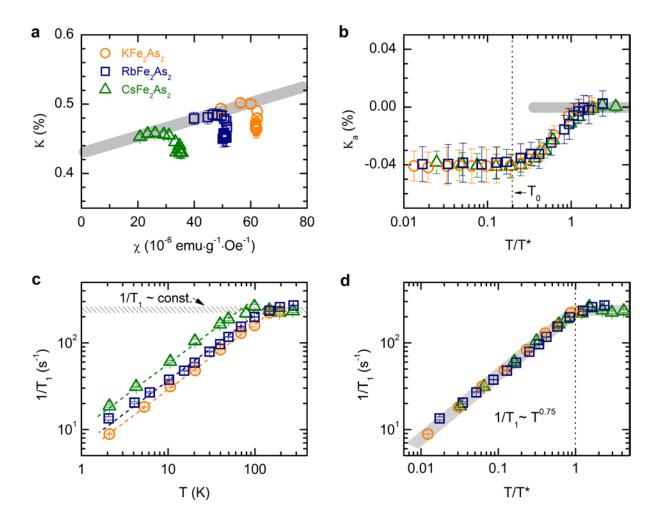


Fig. 3. Emergent Kondo Scaling in AFe₂As₂ (A = K, Rb, Cs). a. K- χ plot for AFe₂As₂ (A = K, Rb, Cs). The Knight shift data used here is the same as that in Fig. 2. The grey bold line is guide for eyes. It points out a clear deviation from linear behavior around T*. Here, Curie-Weiss tail contribution on bulk magnetic susceptibility (χ) has already been subtracted (See supplementary information). **b**. Scaling behavior for anomalous Knight shift (K_a). The definition of K_a is described in the main text. The dotted line represents another characteristic temperature T₀, below which the anomalous Knight shift becomes saturated. Here, T₀ is about 0.2T*. **c**. Temperature-dependent 1/T₁ for AFe₂As₂ family (A = K, Rb, Cs). The experimental details for 1/T₁ see supplementary information. Above T*, 1/T₁ exhibits a temperature independent behavior. Below T*, all samples exhibit a similar temperature dependence with $1/T_1 \sim T^{0.75}$. Error bars were determined by least squares fits to the nuclear relaxation curves. **d**. Scaling behavior for temperature-dependent 1/T₁ in AFe₂As₂ (A = K, Rb, Cs). The grey bold line represents a universal scaling behavior with $1/T_1 \sim (T/T^*)^{0.75}$.

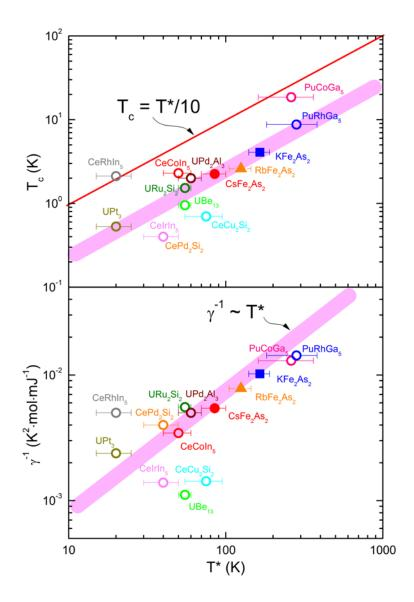


Fig. 4. Universal relationship of T_c and Sommerfeld coefficient with T^* in heavy fermion superconductors. Top panel: the correlation between the superconducting temperature T_c and the characteristic Kondo temperature T^* for *f*-electron HF superconductors and AFe₂As₂ (A = K, Rb, Cs). The red line is an empirical upper limit for the maximum of T_c for f-electron HF superconductors with a given T^* . The grey bold line is a guide for eyes. It represents a universal tendency for the evolution of T_c with T^* . The T_c values for AFe₂As₂ (A = K, Rb, Cs) are 4.08 K, 2.60 K, and 2.25 K, respectively (See supplementary information). Bottom panel: the correlation between Sommerfeld coefficient (γ) and T^* for *f*-electron HF superconductors and AFe₂As₂ (A = K, Rb, Cs). The grey bold line represents a universal relationship with $\gamma^{-1} \sim$ T*. It's clear that the reciprocal of Sommerfeld coefficient in AFe₂As₂ (A = K, Rb, Cs) follows the grey bold line for most of *f*-electron HF superconductors. All data used in Fig. 4 is listed in supplementary information.

Supplementary Information:

Emergent Kondo scaling in iron-based superconductors AFe₂As₂ (A = K,

Rb, Cs)

Y. P. Wu¹, D. Zhao¹, A. F. Wang¹, N. Z. Wang¹, Z. J. Xiang¹, X. G. Luo^{1,2,4}, T. Wu^{1,2,4} and X. H. Chen^{1,2,3,4}

1. Hefei National Laboratory for Physical Sciences at Microscale and Department of Physics, University of Science and Technology of China, Hefei, Anhui 230026, China

2. Key Laboratory of Strongly-coupled Quantum Matter Physics, Chinese Academy of Sciences, School of Physical Sciences, University of Science and Technology of China, Hefei, Anhui 230026, China

3. High Magnetic Field Laboratory, Chinese Academy of Sciences, Hefei, Anhui 230031, China

4. Collaborative Innovation Center of Advanced Microstructures, Nanjing University, Nanjing 210093, China

Outline:

- 1. XRD characterization for AFe_2As_2 (A = K, Rb, Cs)
- Superconducting transition in temperature-dependent resistivity for AFe₂As₂ (A = K, Rb, Cs)
- 3. ⁷⁵As NMR spectrum for AFe_2As_2 (A = K, Rb, Cs)
- 4. Temperature-dependent bulk magnetic susceptibility for AFe₂As₂ (A = K, Rb Cs)
- 5. T₁ decay for NMR and NQR measurement in CsFe₂As₂
- 6. Temperature-dependent stretch in T₁ fitting procedure for KFe₂As₂ and RbFe₂As₂
- 7. List of T*, Tc and γ for different heavy fermion superconductors
- 8. Specific heat measurement on CsFe₂As₂

1. XRD characterization for AFe_2As_2 (A = K, Rb, Cs)

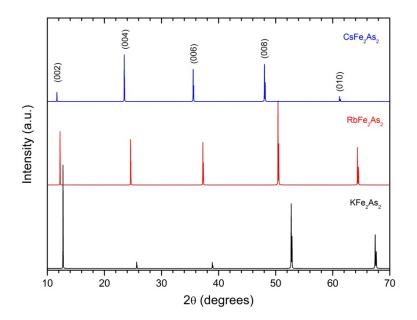


Fig. S1. XRD patterns for AFe_2As_2 (A = K, Rb, Cs). The c-axis lattice parameter is estimated to be c = 13.88 Å for KFe_2As_2, c = 14.45 Å for RbFe_2As_2, c = 15.13 Å for CsFe_2As_2, respectively. Only (001) reflections can be recognized, indicating that the crystals are well orientated along the c axis.

2. Superconducting transition in temperature-dependent resistivity for AFe₂As₂ (A = K, Rb, Cs)

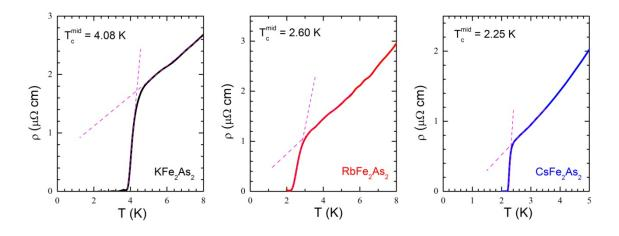


Fig. S2. Superconducting transition in temperature-dependent resistivity for AFe₂As₂ (A = K, Rb, Cs). The superconducting transition temperature T_c is defined by the mid-point of the superconducting transition. In this way, the T_c and transition width for AFe₂As₂ (A = K, Rb, Cs) is 4.08 K and 0.60 K for KFe₂As₂, 2.60 K and 0.70 K for RbFe₂As₂, 2.25 K and 0.10 K for CsFe₂As₂, respectively. The extremely narrow superconducting transition width for CsFe₂As₂ is quite consistent with NMR satellite shown in Fig. S3, in which CsFe₂As₂ shows a much narrower satellite than KFe₂As₂ and RbFe₂As₂. This suggests a better sample quality

for CsFe₂As₂.

3. ⁷⁵As NMR spectrum for AFe_2As_2 (A = K, Rb, Cs)

The central line and satellite of NMR spectrum for AFe_2As_2 (A = K, Rb, Cs) are shown in Fig. S3. There is no significant change for NMR spectrum for AFe_2As_2 (A = K, Rb, Cs).

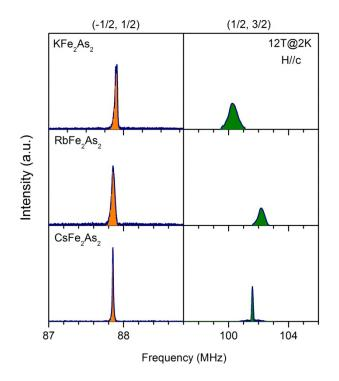


Fig. S3. ⁷⁵**As NMR spectrum for AFe₂As₂ (A = K, Rb, Cs).** The nuclear spin (I) for ⁷⁵As is 3/2. (-1/2, 1/2) represents the central transition of ⁷⁵As NMR. (-3/2, -1/2) and (1/2, 3/2) represent satellite transitions of ⁷⁵As NMR. Due to quadrupole interaction, the central and satellite transitions show different frequency from central transition with splitting frequency $v_{\alpha\alpha} = \frac{3e^2 Q V_{\alpha\alpha}}{2I(I-1)h}$ ($\alpha = a, b, c$), Q is electric quadrupole moment for ⁷⁵As nuclei and $V_{\alpha\alpha}$ is electric field gradient on ⁷⁵As sites. The measuring temperature is at 2 K and the applied external field is 12 T along c axis.

4. Temperature-dependent bulk magnetic susceptibility for AFe₂As₂ (A = K, Rb Cs)

As shown in Fig. S4, the temperature-dependent bulk magnetic susceptibilities show a Curie-Weiss type behavior $(\chi = \frac{C}{T+\theta})$ above T*, consistent with a local-moment dominated behavior as observed in Knight shift measurement. An additional Curie-Weiss tail at the lowest temperature is also observed in bulk magnetic susceptibility, especially for KFe₂As₂ and RbFe₂As₂. This is an clear evidence for impurity effect. We try to subtract the Curie-Weiss tail from the bulk magnetic susceptibility. For CsFe₂As₂, the Curie-Weiss tail is not very clear and we adopt a M-H method to subtract impurity effect as shown in Fig. S5.

The impurity contribution extracted from this method is also proved to be Curie-Weiss type, which is consistent with that in KFe_2As_2 and $RbFe_2As_2$.

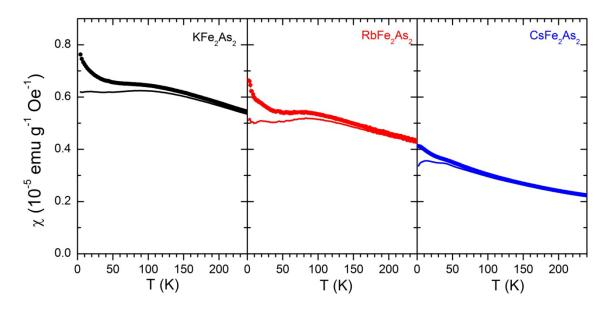


Fig. S4. Temperature-dependent bulk magnetic susceptibility for AFe_2As_2 family (A = K, **Rb**, **Cs**). The measurement is conducted with external field (H_{ext}) along c-axis. The solid line is the extracted intrinsic bulk magnetic susceptibility with subtracting a Curie-Weiss tail contribution.

Table S1. Curie-Weiss fitting parameters for AFe ₂ As ₂ (A = K, Rb, Cs). The Curie-Weiss
fitting procedure is conducted above 150 K for all samples.

	θ(K)	μ_{eff} (μ_B per Fe site)*
KFe ₂ As ₂	427	1.48
RbFe ₂ As ₂	455	1.45
CsFe ₂ As ₂	290	0.97

*The effective magnetic moment is calculated from *C* in Curie-Weiss formula.

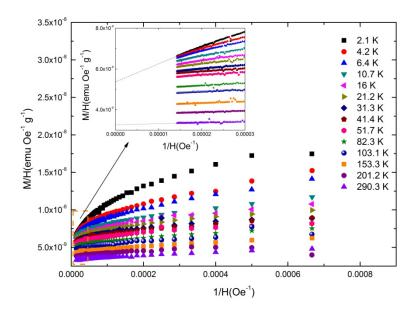


Fig. S5. Field-dependent magnetization for $CsFe_2As_2$. The measurement is conducted with external field (H_{ext}) along c-axis. A linear extrapolation was used to extract intrinsic bulk magnetic susceptibility as shown in the inset plot.

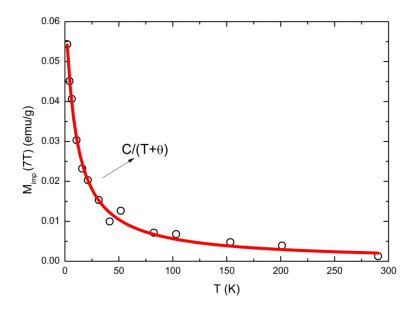


Fig. S6. Curie-Weiss tail in CsFe₂As₂. The impurity contribution on bulk magnetic susceptibility was extracted from M-T curve in Fig. S4 by subtracting intrinsic bulk magnetic susceptibility extracted from Fig. S5. It's evident that the impurity contribution also follows a Curie-Weiss behavior.

5. T₁ decay for NMR and NQR measurement in CsFe₂As₂

Below 20 K, there is a stretched T₁ decay observed for CsFe₂As₂ samples. Such stretched T₁

decay could be fitted by two-component T_1 formula instead of single component formula as shown in Fig. S7. We found that such two-component behavior in T_1 decay disappears in T_1 decay measured by NQR. It suggests a possible field-induced stretch in T_1 . Usually, this could be ascribed to impurity effect. However, considering the narrow linewidth of CsFe₂As₂ as shown in Fig. S8, we believe that above field-induced two-component behavior in T_1 decay should be an intrinsic property. Here, we would leave such issue in future study and only take the value of T_1 from NQR measurement at low temperature in Fig. 3. Since the principle axis of the electric field gradient tensors in tetragonal structure is along the c-axis, it is expected that the T_1 from NMR measurement for external magnetic field along c-axis are equivalent to that from NQR measurement (1). In fact, the NMR and NQR measurements do give a same T_1 in present study as the two-component behavior disappears above 20 K.

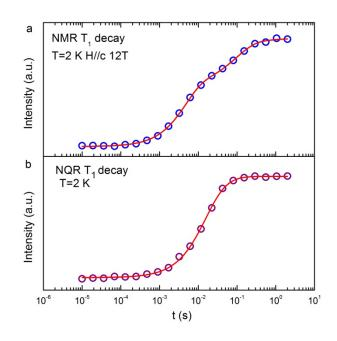


Fig. S7. T_1 decay of NMR and NQR measurement for CsFe₂As₂. a) The two-component fittings for T_1 decay for NMR measurement under magnetic field of 12 T at 2 K. The open circles stand for experimental data. The red solid lines stand two-component fitting resultwith

formula: $I(t) = I_0 + I_s \times \left[0.1 \times \exp(-(\frac{t}{T_{1s}})) + 0.9 \times \exp(-(\frac{6t}{T_{1s}}))\right] + I_L \times \left[0.1 \times \exp(-(\frac{t}{T_{1L}})) + 0.9 \times \exp(-(\frac{6t}{T_{1L}}))\right]$. **b**) A perfect single-component fitting for T₁ decay for NQR measurement under zero field at 2 K. The open circles stand for experimental data. The red solid line is single-component fitting result with formula: $I(t) = I_0 + I_1 \times \exp(-(\frac{3t}{T_1})^r)$.

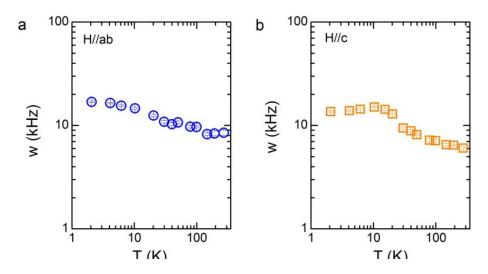


Fig. S8. Temperature-dependent linewidth of central line in ⁷⁵As NMR spectrum of $CsFe_2As_2$ single crystal. a) Temperature-dependent linewidth of central transition with H//ab = 12 T. b) Temperature-dependent linewidth of central transition with H//c = 12 T.

6. Temperature-dependent stretch in T₁ fitting procedure for KFe₂As₂ and RbFe₂As₂

Although we observed a stretched T_1 decay for KFe₂As₂ and RbFe₂As₂, there is still no clear two-component feature as that in CsFe₂As₂. We only use stretched single T_1 formula to fit the T_1 decay for KFe₂As₂ and RbFe₂As₂. As shown in Fig. S9, a clear deviation from unity in stretch appears below 20 K with a smaller value of the stretch. Usually, such smaller stretch could be ascribed to inhomogeneity or a distribution of T_1 values (2). Above 20 K, the stretch recovers to a constant value close to unity.

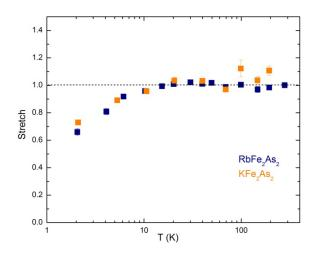


Fig. S9. Temperature-dependent stretch in T_1 fitting for KFe₂As₂ and RbFe₂As₂. The NMR measurement is conducted with H//c = 12T. The single component formula is $I(t) = I_0 + I_1 \times \left[0.1 \times \exp(-(\frac{t}{T_1})^r) + 0.9 \times \exp(-(\frac{6t}{T_1})^r)\right]$, where r represents stretch.

	T* (K)	Tc (K)	$\gamma (mJ/mol K^2)$
CeRhIn ₅	20±5 ⁽³⁾	2.12 (5)	200 (7)
CeCoIn ₅	50±10 ⁽³⁾	2.3 (5)	290 (7)
CePd ₂ Si ₂	40±10 ⁽³⁾	0.4 (5)	250 ⁽⁸⁾
CeIrIn ₅	40±10 ⁽³⁾	0.4 (5)	720 ⁽⁵⁾
CeCu ₂ Si ₂	75±20 ⁽³⁾	0.7 (5)	700 (7)
URu ₂ Si ₂	55±5 ⁽³⁾	1.53 (5)	180 (12)
UPd_2Al_3	60±10 ⁽³⁾	2 (5)	200 (5)
UBe ₁₃	55±5 ⁽³⁾	0.95 (5)	900 ⁽⁷⁾
UPt ₃	20±5 ⁽³⁾	0.53 (5)	420 (7)
PuCoGa ₅	260±100 ⁽⁴⁾	18.5 ⁽⁴⁾	77 ⁽⁵⁾
PuRhGa ₅	280±100 ⁽⁴⁾	8.7 (4)	70 (5)
KFe ₂ As ₂	165±25 *	4.08 *	98 ⁽⁹⁾
RbFe ₂ As ₂	125±20 *	2.60 *	127 ⁽¹⁰⁾
CsFe ₂ As ₂	85±15 *	2.25 *	127 184 ⁽¹¹⁾

7. List of T*, Tc and γ for different heavy fermion superconductors

*from present work

8. Specific heat measurement on CsFe₂As₂

As shown in Fig. S9, specific heat measurement on $CsFe_2As_2$ sample suggests a temperature-independent Sommerfeld coefficient at low temperature. There is no clear divergent behavior as that in heavy fermion materials. This is consistent with our previous specific heat measurement (*11*). Specific heat result definitely supports a Landau Fermi liquid at low temperature. Here, we did not measure specific heat for KFe_2As_2 and $RbFe_2As_2$ in present study. Since both of them have even smaller Sommerfeld coefficient than that of $CsFe_2As_2$, it is quite reasonable to consider a similar temperature-independent Sommerfeld coefficient for KFe_2As_2 and $RbFe_2As_2$.

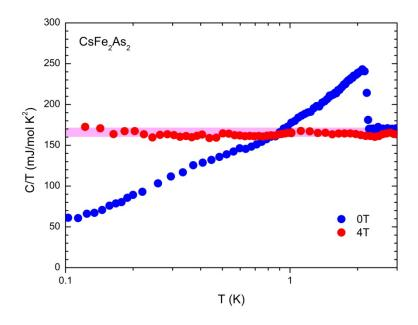


Fig. S9. Temperature-dependent specific heat measurement for CsFe₂As₂. The external field is applied along c-axis. The specific heat jump due to superconducting transition is completely suppressed under 4 Tesla external field.

References:

- 1. Baek, S. –H. *et al.* ⁷⁵As NMR-NQR study in superconducting LiFeAs. *Eur. Phys. J. B* **85**, 159 (2012).
- Mitrović, V.F. *et al.* Similar glassy features in the ¹³⁹La NMR response of pure and disordered La_{1.88}Sr_{0.12}CuO₄. *Phys. Rev. B* 78, 014504 (2008).
- 3. Yang, Y.-F. et al. Scaling the Kondo lattice. Nature 454, 611 (2008).
- Sarrao, J. L. & Thompson, J. D. Superconductivity in Cerium- and Plutonium-Based '115' Materials. J. Phys. Soc. Jpn. 76, 051013 (2007).
- 5. Pfleiderer, C. Superconducting phases of f-electron compounds. *Rev. Mod. Phys.* **81**, 1551 (2009).
- 6. Tafti, F. F. *et al.* Universal V-shaped temperature-pressure phase diagram in the iron-based superconductors KFe₂As₂, RbFe₂As₂, and CsFe₂As₂. *Phys. Rev. B* **91** 054511 (2015).
- Curro, N. J. *et al.* Scaling in the emergent behavior of heavy-electron materials. *Phys. Rev.* B 70, 235117 (2004)
- 8. Stockert, O. *et al.* Superconductivity in Ce- and U-Based "122" Heavy-Fermion Compound. J. Phys. Soc. Jpn **81**, 011001 (2012).

- 9. Kim, J. S. *et al.* Specific heat in KFe₂As₂ in zero and applied magnetic field. *Phys. Rev. B* 83, 172502 (2011).
- 10. Zhang, Z. *et al.* Heat transport in RbFe₂As₂ single crystals: Evidence for nodal superconducting gap. *Phys. Rev. B* **91**, 024502 (2015).
- Wang, A. F. *et al.* Calorimetric study of single-crystal CsFe₂As₂. *Phys. Rev. B* 87,214509 (2013).
- 12. Yang, Y.-F. & Pines, D. Emergent states in heavy-electron materials. *Proc. Natl. Acad. Sci.* USA **45**, E3060–E3066 (2012).