The Branchings of the Main *s*-process: Their Sensitivity to α -induced Reactions on ¹³C and ²²Ne and to the Uncertainties of the Nuclear Network

S. Bisterzo^{1,2*}, R. Gallino¹, F. Käppeler³, M. Wiescher⁴, G. Imbriani⁵,

O. Straniero⁶, S. Cristallo^{6,7}, J. Görres⁴, R. J. deBoer⁴

¹Dipartimento di Fisica, Università di Torino, Italy

²INAF - Astrophysical Observatory Turin, Turin, Italy

³Karlsruhe Institute of Technology, Campus Nord, Institut für Kernphysik, Karlsruhe, Germany

⁴ Joint Institute for Nuclear Astrophysics (JINA), Department of Physics, University of Notre Dame, IN, USA

⁵ Dipartimento di Scienze Fisiche, Università di Napoli Federico II, Italy

⁶INAF - Osservatorio Astronomico di Collurania, 64100 Teramo, Italy

⁷ INFN Sezione Napoli, Napoli, Italy

Accepted 1988 December 15. Received 1988 December 14; in original form 1988 October 11

ABSTRACT

This paper provides a detailed analysis of the main component of the *slow* neutron capture process (the *s*-process), which accounts for the solar abundances of half of the nuclei with $90 \leq A \leq 208$. We examine the impact of the uncertainties of the two neutron sources operating in low-mass asymptotic giant branch (AGB) stars: the ${}^{13}C(\alpha, n)^{16}O$ reaction, which releases neutrons radiatively during interpulse periods ($kT \sim 8 \text{ keV}$), and the ${}^{22}Ne(\alpha, n)^{25}Mg$ reaction, partially activated during the convective thermal pulses (TPs). We focus our attention on the branching points that mainly influence the abundance of *s*-only isotopes.

In our AGB models, the ¹³C is fully consumed radiatively during interpulse. In this case, we find that the present uncertainty associated to the ${}^{13}C(\alpha, n){}^{16}O$ reaction has marginal effects on *s*-only nuclei. On the other hand, a reduction of this rate may increase the amount of residual (or unburned) ${}^{13}C$ at the end of the interpulse: in this condition, the residual ${}^{13}C$ is burned at higher temperature in the convective zone powered by the following TP.

The neutron burst produced by the ²²Ne(α , n)²⁵Mg reaction has major effects on the branches along the *s* path. The contributions of *s*-only isotopes with 90 $\leq A \leq 204$ are reproduced within solar and nuclear uncertainties, even if the ²²Ne(α , n)²⁵Mg rate is varied by a factor of two. Improved β -decay and neutron capture rates of a few key radioactive nuclides would help to attain a comprehensive understanding of the solar main component.

Key words: Stars: AGB – Stars

1 INTRODUCTION

The classical analysis of the s process (the *slow* neutron capture process) has provided a first phenomenological approach to interpret the solar s distribution by means of analytical tools (Clayton & Ward 1974; Käppeler et al. 1989), but it was soon clear that the solar s process requires a multiplicity of neutron exposures, intuitively associated to different astrophysical sites.

The existence of the main component of the s-process was advanced by the classical analysis to reproduce the solar abundances of s isotopes between $90 < A \leq 204$. Low-mass Asymptotic Giant Branch (AGB) stars ($M \leq 3 M_{\odot}$) were recognised to be a most promising site for the main component (Ulrich 1973; Iben & Renzini 1983). The contribution of two additional s-process components was required to reproduce the solar s-process distribution, the so-called weak and strong components. The weak component is partly responsible for the nucleosynthesis of s nuclei with $A \leq 90$ during the hydrostatic evolutionary phases of massive stars

^{*} E-mail: bisterzo@ph.unito.it; sarabisterzo@gmail.com

(Arnett & Thielemann 1999; Limongi, Straniero & Chieffi 2000; Rauscher et al. 2002). The strong component was postulated by Clayton & Rassbach (1967) to explain about half of solar ²⁰⁸Pb, despite the astrophysical site was not identified. Successively, the strong component found a natural explanation in AGB stars with low metallicity ([Fe/H] ≤ -1) and low initial mass (Gallino et al. 1998; Travaglio et al. 2001).

This paper is focused on the study of the main component.

Compared to the classical analysis, the development of the first AGB stellar models has provided a more adequate description of the dynamic environment in which the main component takes place. The *s*-process nucleosynthesis in AGB stars occurs during the late stages of the stellar evolution, when the star has a degenerate C-O core, a thin radiative layer (He-intershell) and an expanded convective envelope. During the AGB phase, the star experiences a series of He-shell flashes called Thermal Pulses (TPs) triggered by the sudden activation of the 3α process at the base of the He-intershell. In such a region, free neutrons are released by two key reactions, ${}^{13}C(\alpha, n){}^{16}O$ and ${}^{22}Ne(\alpha, n){}^{25}Mg$.

The ${}^{13}C(\alpha, n){}^{16}O$ reaction is the main neutron source in low mass AGB stars. The $^{13}\mathrm{C}$ forms in a thin zone (the $^{13}\mathrm{C}$ pocket) via proton captures on the abundant ${}^{12}C$ (${}^{12}C(p,$ γ)¹³N($\beta^+\nu$)¹³C). The most favorable conditions for the formation of the ¹³C pocket occur during the period immediately following a Third Dredge-Up (TDU) episode. During a TDU, the H-burning shell is switched off and, thus, the convective envelope can penetrate inward and carry to the surface the heavy elements previously synthesised in the He-intershell. The mechanism triggering the formation of the ¹³C pocket is far from being understood: extant models assume that a partial amount of protons may be diffused from the convective envelope into the He- and C-rich radiative He-intershell (see discussion by Straniero et al. 2006), otherwise ¹³C would be further converted to ¹⁴N via proton captures, mainly acting as a neutron poison of the sprocess via the ${}^{14}N(n, p){}^{14}C$ reaction. Different mechanisms proposed to explain the formation of the ¹³C pocket are objects of study¹. When the temperature becomes larger than 0.8×10^8 K (kT ~ 8 keV, which corresponds to $T_8 \sim 0.9$), ${}^{13}C(\alpha, n){}^{16}O$ burns radiatively for an extended time scale (some 10⁴ yr), releasing a neutron density $N_n \sim 10^7$ cm⁻³ with a large neutron $exposure^2$ (Straniero et al. 1995). The second neutron source, the ${}^{22}Ne(\alpha, n){}^{25}Mg$ reaction,

is partially activated at the bottom of the convective shells generated by the TPs. Starting from the large amount of ¹⁴N left in the H-burning shell ashes, ²²Ne is produced via the ¹⁴N(α , γ)¹⁸F($\beta^+\nu$)¹⁸O(α , γ)²²Ne nuclear chain. At a temperature of $T_8 = 2.5 - 3$ ($kT \sim 23$ keV corresponds to $T_8 \sim 2.7$), the ²²Ne(α , n)²⁵Mg reaction starts releasing neutrons, giving rise to a small neutron exposure with a high peak neutron density (N_n (peak) $\sim 10^{10}$ cm⁻³). Although this second burst accounts only for a few percent of the total neutron exposure, it regulates the final abundances of the *s*-only isotopes nearby to important branch points of the *s* process.

Arlandini et al. (1999) provided a first interpretation of the solar main component by adopting an average between two AGB stellar models with initial masses of 1.5 and 3 M_{\odot} , half-solar metallicity, and a specific ¹³C-pocket choice (called *case ST*). The case ST was calibrated by Gallino et al. (1998) in order to reproduce the solar abundances of *s*-only isotopes between $96 \leq A \leq 204$ with halfsolar metallicity models. The two 1.5 and 3 M_{\odot} models were chosen as they represent the stellar mass range that better reproduces the observations of peculiar *s*-rich disk stars (Busso et al. 1995).

The complex dependence of the *s* process on the initial chemical composition of the star was investigated by Gallino et al. (1998). They found that the strong component derives from AGB stars of low metallicity. Indeed, for any ¹³C-pocket strength the number of free neutrons per iron seed increases with the ¹³C/⁵⁶Fe ratio, and the neutron fluence progressively overcomes the first two *s* peaks at neutron magic numbers N = 50 and 82, directly feeding ²⁰⁸Pb (explaining the previously introduced strong component).

The heterogeneity of the *s* process is also evidenced by spectroscopic observations in different stellar populations: the discovery of the first three lead-rich low-metallicity stars confirms that ²⁰⁸Pb may be strongly produced in peculiar objects of the Galactic halo (Van Eck et al. 2001). Moreover, the *s* elements observed in peculiar *s*-rich stars (e.g., MS, S, C, Ba, and Post-AGB stars, planetary nebulae, and lead-rich stars, later called CEMP-s stars) show a scatter at a given metallicity. This scatter has been recognised since the first studies by Smith & Lambert (1990), Busso et al. (2001), and Abia et al. (2002), (for recent analysis see the review by Sneden et al. 2008; Käppeler et al. 2011; Karakas & Lattanzio 2014, and references therein).

At present, stellar models are not able to reproduce the observed scatter without employing a free parametrisation in modelling the formation of the ¹³C-pocket (Herwig et al. 1997, 2003; Karakas & Lattanzio 2007; Cristallo et al. 2009; Piersanti, Cristallo, & Straniero 2013). Most uncertainties of stellar models are indeed related to the treatment of convective/radiative interfaces (Iben & Renzini 1983; Frost & Lattanzio 1996), which influence the extension and the ¹³C profile of pocket, as well as the occurrence and deepness of the TDU.

Another key uncertainty of AGB stellar models results from the unknown efficiency of the mass loss rate, which regulates the number of thermal pulses and the AGB lifetime. This is particularly challenging in intermediate-mass AGB (Ventura & D'Antona 2005; Ventura & Marigo 2010). Despite the solar *s* distribution between 90 < $A \leq$ 204 receives a dominant contribution by low-mass AGB models of disc metallicity, intermediate-mass or low-metallicity AGB models are crucial to study the chemical evolution of dwarf galaxies and globular clusters showing a clear *s* process

¹ See, e.g., the opacity-induced overshooting at the base of the convective envelope obtained by Cristallo et al. (2009) by introducing in the model an exponentially decaying profile of the convective velocity. Other models investigate the effects of diffusive overshooting, rotation, magnetic fields or gravity waves (Herwig et al. 1997, 2003; Langer et al. 1999; Denissenkov & Tout 2003; Siess et al. 2004; Piersanti, Cristallo, & Straniero 2013; Busso et al. 2012, see also Maiorca et al. 2012 for results in young open clusters).

² The neutron exposure τ is the time-integrated neutron flux, $\tau = \int N_n v_{th} dt$, where N_n is the neutron density and v_{th} the thermal velocity.

signature (Tolstoy, Hill & Tosi 2009; Straniero et al. 2014, and references therein), or the spectroscopic observation of peculiar Galactic stars (e.g., Rb-rich stars, van Raai et al. 2012; Karakas, García-Hernández, & Lugaro 2012; low-metallicity *s*-enhanced stars as e.g., CH, CEMP-s, post-AGB stars, Bisterzo et al. 2011; Lugaro et al. 2012; De Smedt et al. 2014).

Besides the aforementioned uncertainties, nuclear and solar abundance uncertainties affect the *s* process. Their impact may be substantially reduced by using the unbranched *s*-only 150 Sm as a reference isotope of the *s* distribution (because it has well known solar abundance and accurately determined neutron capture cross sections of nearby nuclei; see Arlandini et al. 1999).

The s-process abundances observed in the Sun are the result of the complex Galactic chemical evolution, which accounts of the contribution of different stellar generations, with various masses, metallicities and sprocess strengths. A Galactic chemical evolution (GCE) model is therefore needed to interpret the dynamics of the s process over the Galactic history up to the present epoch (see, e.g., Travaglio et al. 2004; Romano et al. 2010; Nomoto, Kobayashi, & Tominaga 2013, and references therein).

Travaglio et al. (2004) have shown that in the GCE context low mass AGB stars in the range of 1.5 to 3 M_{\odot} provide the dominant contribution to the solar system main and strong components.

The impact of intermediate AGB stars (IMS; $M_{\rm ini}^{\rm AGB} \sim$ 4 to 8 M_{\odot}) on solar abundances is marginal, with the exception of a few neutron-rich isotopes (86 Kr and 87 Rb due to the branches at 85 Kr and 86 Rb; 96 Zr affected by the branch at ⁹⁵Zr; see also Bisterzo et al. 2014). Indeed, the He-shell of IMS stars reaches higher temperatures than low mass AGB stars, and the ${}^{22}Ne(\alpha, n){}^{25}Mg$ reaction is efficiently activated, producing higher peak neutron densities ($T_8 \sim 3.6\text{--}3.7$; $N_n \sim 10^{11-13} \text{ cm}^{-3}$). Under these conditions, the ²²Ne(α , n)²⁵Mg reaction becomes the major neutron source (Truran & Iben 1977; Karakas et al. 2006; Longland et al. 2012; van Raai et al. Karakas, García-Hernández, & Lugaro 2012;2012: D'Orazi et al. 2013; Straniero et al. 2014; Doherty et al. 2014). Otherwise, in the more massive AGB models the formation of the ¹³C pocket and the occurrence of efficient TDUs may be inhibited by hot bottom burning and hot third dredge-up events (Karakas & Lattanzio 2003; Herwig 2004; Goriely & Siess 204). This significantly reduces the overall IMS contribution to the solar s distribution.

GCE s predictions yield a plausible agreement with the solar abundances of the s-only isotopes between ^{134,136}Ba and ²⁰⁸Pb. The solar distribution between 90 $\leq A <$ 140 is instead underestimated by our GCE model: an additional (unknown) 20–30% contribution is required (Travaglio et al. 2004). The light element primary process (LEPP) postulated for this contribution is different from the s process in AGB stars and from the weak s-process component occurring in massive stars. Its origin is largely debated in literature (see, e.g., Frischknecht et al. 2012 and Pignatari et al. 2013 for a primary s component in massive stars, Arcones & Thielemann 2013 and

Hansen, Andersen, & Christlieb 2014 for νp process or weak r process induced by explosive stellar nucleosynthesis).

For an exhaustive discussion about the *s*-process nucleosynthesis we refer to the reviews by Wallerstein et al. (1997), Busso et al. (1999), Herwig (2005), Straniero et al. (2006), Käppeler et al. (2011) and Karakas & Lattanzio (2014).

It is evident from the above considerations that the main component approach does not provide a realistic interpretation of the whole solar s abundances, because it does not account of all complex aspects of the s process over the Galactic evolution.

Nevertheless, it is noteworthy that the solar *s* contributions predicted by main component and GCE model are comparable in the atomic mass region between $140 \leq A \leq 204$ (see Bisterzo et al. 2011, 2014). Moreover, despite the remarkable discrepancy estimated by GCE and main component between $90 \leq A < 140$, fairly similar *s* contributions are derived by looking at the relative isotopic predictions of a given element. The only exceptions are the rarest neutronrich isotopes (⁸⁶Kr, ⁸⁷Rb, ⁹⁶Zr), which may be significantly produced in intermediate-mass AGB stars.

Therefore, the study of the main component can be considered a useful tool to investigate the nuclear aspects and the sensitivity of the solar s predictions between $90 \leq A \leq 204$, focusing on s isotopes close to the major branches of the s path.

The main goal of this paper is to analyse how the uncertainties of the α -induced reactions on ¹³C and ²²Ne may affect the main component.

Both ${}^{13}C(\alpha, n){}^{16}O$ and ${}^{22}Ne(\alpha, n){}^{25}Mg$ reaction rates may be affected by contributions of sub-threshold states and resonances, making the extrapolation of the laboratory cross section measurements down to the energy range of stellar burning a complex task (Wiescher, Käppeler & Langanke 2012).

The ${}^{'13}C(\alpha, n)^{16}O$ rate may be influenced by the unknown contribution of the sub-threshold resonance at 6.356 MeV (owing to the $J^{\pi} = 1/2^+$ state in ${}^{17}O$). Up to a factor of three uncertainty was evaluated by Angulo et al. (1999). Over the years, several analyses have been dedicated to this neutron source (Drotleff et al. 1993; Denker et al. 1995; Hale 1997; Kubono et al. 2003; Keeley et al. 2003; Johnson et al. 2006; Pellegriti et al. 2008). Recent investigations have significantly improved the accuracy (down to ~20–30%; Heil et al. 2008b; Guo et al. 2012). Lately, the above resonance has been detected by La Cognata et al. (2013) with the Trojan horse method.

The ²²Ne(α , n)²⁵Mg rate is dominated by the well studied resonance at 832 keV. The ²²Ne(α , n)²⁵Mg uncertainty at T_8 = 3 is mainly due to the unknown influence of a resonance at 633 keV. The large upper limit estimated by Angulo et al. (1999) (up to a factor of fifty) has been reduced by more than a factor of ten with the experimental measurement by Jaeger et al. (2001). Remarkable experimental and theoretical works were carried out by Käppeler et al. (1994), Koehler (2002), Karakas et al. (2006), Ugalde et al. (2007) and Longland et al. (2012).

The study of the main component is useful to investigate the effects of the major nuclear network uncertainties on AGB s predictions, especially close to the branch points.

A branch in the s path occurs when neutron captures compete with β decays at unstable isotopes with half-lives of a few weeks to a few years, so that the *s* path branches partly by β decays following the usual path in the stability vallev and partly by neutron captures feeding the neutron-rich isotopes. The strength of the branching is described by the branching factor $f_{\beta} = \lambda_{\beta}/(\lambda_{\beta} + \lambda_n)$, where $\lambda_{\beta} = 1/\tau = \ln 2/t_{1/2}$ is the β -decay rate corresponding to the half-life $t_{1/2}$ (or to the mean lifetime τ). The decay pattern may include the β^- , β^+ and electron capture channels. The neutron capture rate $\lambda_n = N_n < \sigma v > = N_n v_T < \sigma >$ is given by the neutron density N_n , the mean thermal velocity v_T , the relative velocity between neutron and target v, and the Maxwellian-averaged cross section (MACS) defined as $\langle \sigma \rangle = \langle \sigma v \rangle / v_T$. The neutron capture strength of the branching point is defined as $f_n = \lambda_n / (\lambda_\beta + \lambda_n)$.

The uncertainties in the experimental (n, γ) rates have been highly reduced in recent years reaching in some cases a precision smaller than one or two percents (see, e.g., Käppeler et al. 2011). However, the high *s*-process temperatures allow the low-lying excited states to be populated by the intense and energetic thermal photon bath. Because only the ground state is accessible by experiment, the effect of neutron captures in excited states has to be evaluated theoretically and suffers from large uncertainties (Rauscher & Thielemann 2000; Rauscher 2012; Reifarth, Lederer, & Käppeler 2014). Even major uncertainties are associated to unstable nuclei for which no experimental measurement is available at the present time.

In addition, the β -decay rates of some radioactive isotopes may be largely affected by variations of temperature and electron density. Although the laboratory β -decay rates are accurately known (Cyburt et al. 2010), the contribution of thermally populated excited levels and the effects of unknown transitions in a strongly ionised plasma can largely modify the β -decay rates at stellar temperatures. Takahashi & Yokoi (1987) investigated the β -decay rates of unstable heavy isotopes at temperatures and electron densities typical of stellar interiors $(5 \times 10^7 \le T \le 5 \times 10^8 \text{ K}; 10^{26} \text{ K})$ $\leq n_e \leq 3 \times 10^{27} \text{ cm}^{-3}$), finding large deviations from the terrestrial values. The temperature dependence of branchings is even more complex, if they have isomeric states that are thermalised at high temperatures through transitions via mediating states at higher excitation energy. Consequently, the abundances of the affected s-only isotopes carry direct information on the physical conditions occurring during the s process, i.e., neutron density, temperature, and density (Käppeler et al. 1989).

In this context, the branch point isotopes ¹⁵¹Sm, ¹⁶³Dy, ¹⁷⁹Hf, ¹⁷⁶Lu are remarkable examples. The β^- -decay rate of ¹⁵¹Sm increases strongly at He-shell flash temperature and regulates the abundances of the pair ^{152,154}Gd (Marrone et al. 2006; Wisshak et al. 2006). ¹⁶³Dy and ¹⁷⁹Hf are terrestrially stable, but start to decay at temperatures typical of TPs producing a non-negligible *s*-process contribution to ¹⁶⁴Er and ¹⁸⁰Ta^m, both usually bypassed by the *s* path (Jaag & Käppeler 1996; Wisshak et al. 2001, 2004). Because of its long half-life, ¹⁷⁶Lu was long considered as a cosmo-chronometer until the decay rate was found to exhibit a very strong temperature dependence (Klay et al. 1991; Heil et al. 2008c; Mohr et al. 2009).

The β -decay rates calculated in stellar environments are sub-

ject to nuclear uncertainties difficult to estimate. Goriely (1999) recomputed the calculations of Takahashi & Yokoi (1987) by assuming a typical uncertainty of $\Delta \log ft =$ ± 0.5 for the decay rates of unknown transitions and showed that the final stellar rates may vary by up to a factor of three at typical s-process conditions $(T_8 = 3 \text{ and } n_e$ = 10^{27} cm⁻³). Recently, the nuclear NETwork GEN erator (NETGEN; Xu et al. 2013) extrapolated the β -decay rates by Takahashi & Yokoi (1987) and their uncertainties (Goriely 1999) to an extended range of temperature and electron density. In a few cases the β -decay properties of excited states have been measured in laboratory experiments, e.g. for long-lived isomeric states (¹⁸⁰Ta^m determined by Belič et al. 2002; or the key branch for the weak s process in massive stars ⁷⁹Se^m studied by Klay & Käppeler 1988) or for isotopes with small Q-values, which are sensitive to the bound-state β -decay mechanism (examples are ¹⁶³Dy and ¹⁸⁷Re studied by Jung et al. 1992 and by Bosch et al. 1996, respectively). In general, however, measurements of such data remain a big experimental challenge (Reifarth, Lederer, & Käppeler 2014).

The paper is organised as follows. We start with a description of the solar main component, updated with a neutron capture network that includes the most recent cross section measurements as well as the solar abundance data by Lodders et al. (2009), (Section 2). The AGB models employed in this work have been outlined by Bisterzo et al. (2010, 2014).

In Sections 3 and 4, we discuss the impact of the ${}^{13}C(\alpha, n)^{16}O$ and ${}^{22}Ne(\alpha, n)^{25}Mg$ uncertainties on the branches of the main component.

Relevant branches of the s path and their influence on the snuclides are analysed in Section 5. We distinguish the s-only isotopes in different classes, according to the characteristics of the related branchings. First, unbranched *s*-only isotopes (e.g., 100 Ru, 104 Pd, 110 Cd, 116 Sn, 124 Te, 150 Sm, 160 Dy, and ¹⁹⁸Hg) are useful to constrain the main component (Section 5.1). Second, we address branchings where the decay of the unstable branch point isotopes exhibits no effect of the s-process temperature (e.g., 96 Mo, which is sensitive to the branch at 95 Zr) or where the half-lives are essentially independent of temperature. These branchings may provide information on the s-process neutron density (e.g., 170 Yb, partially regulated by ¹⁶⁹Er; ¹⁴²Nd, marginally affected by $^{142}\mathrm{Pr};\,^{186}\mathrm{Os},$ which mainly depends on the branch at $^{185}\mathrm{W};$ ¹⁹²Pt, influenced by ¹⁹²Ir; see Section 5.2). Third, branchings initiated by decays with pronounced dependencies on temperature and/or electron density may be interpreted as s-process thermometers (e.g., ¹³⁴Ba, owing to the branch at 134 Cs; 152,154 Gd, strongly sensitive to 151 Sm and 154 Eu; ¹⁷⁶Lu, which has a short lived isomer; ²⁰⁴Pb, because of the branch at 204 Tl; Section 5.3) or indicators of the turnover timescale of convective mixing during TP (e.g., ^{128,130}Xe, ¹⁶⁴Er, ¹⁸⁰Ta^m; Section 5.4). Each of the three classes is illustrated in detail by a few selected examples: ¹⁵⁰Sm, adopted to normalise the s distribution (Section 5.1.1), as well as 96 Mo and 170 Yb (Sections 5.2.1 and 5.2.2), 134 Ba (Section 5.3.1), and 180 Ta^m (Section 5.4.1), which are most sensitive to uncertainties related to the cross sections and β -decay rates of the involved branch point nuclei. Other branchings

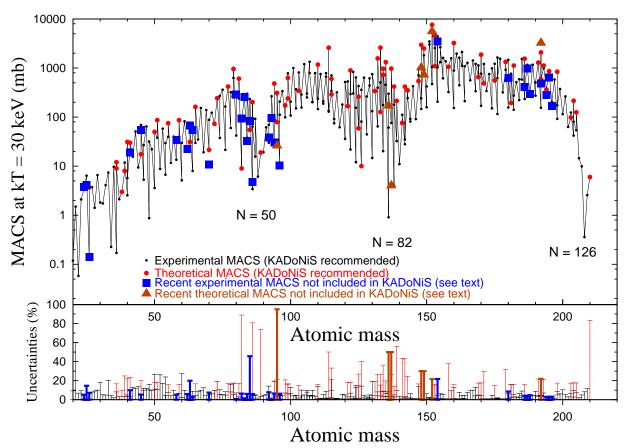


Figure 1. Top panel: stellar (n, γ) cross sections at 30 keV for nuclides with $A \ge 20$. The compilation is taken from the KADoNiS database (v0.3): small dots and big circles refer to experimental and theoretical MACS, respectively. Recent MACS not included in KADoNiS, but considered in this work are indicated by squares (experimental measurements) and triangles (theoretical evaluations); see text for details. Neutron-magic numbers at N = 50, 82 and 126 are highlighted. Bottom panel: MACS uncertainties at 30 keV. Colors of error bars are the same as in the top panel.

are briefly summarised, referring to the complete discussion in Section B (Supporting Information).

In Section C (Supporting Information), we describe the effect of the ¹³C(α , n)¹⁶O, ²²Ne(α , n)²⁵Mg and ²²Ne(α , γ)²⁶Mg uncertainties on two AGB models (a 3 M_{\odot} model at [Fe/H] = -1 and a half-solar metallicity 5 M_{\odot} model), which are selected as representative of a more extended range of stars than usually adopted for the main component. An overview of the results is provided in Section 6.

2 UPDATED SOLAR MAIN COMPONENT

Despite the main component does not provide a realistic description of the solar s distribution between A = 90 and 204, it still represents a useful approximation to investigate the effect of nuclear uncertainties of s isotopes in this atomic mass range.

As shown by Arlandini et al. (1999), the "stellar" main component is obtained as the averaged yields between two AGB models with initial masses of 1.5 and $3 M_{\odot}$ at half-solar metallicity. The *s*-process nucleosynthesis is computed with the post-process method described by Gallino et al. (1998), which is based on input data of full evolutionary FRANEC models by Straniero et al. (1997, 2003), like the temporal history of the temperature and density gradients during the convective TPs, the number of TPs, the mass of the H shell and He intershell, the overlapping factor, and the residual mass of the envelope.

In both AGB models, the ²²Ne(α , n)²⁵Mg reaction operates in a similar range of temperatures ($T_8 \sim 2.5$ –3). However, the $M = 3 M_{\odot}$ model achieves $T_8 \sim 3$ for the last 16 TPs, while the $M = 1.5 M_{\odot}$ model for the last 8 TPs. The marginal activation of the ²²Ne(α , n)²⁵Mg neutron burst mainly occurs in the advanced TPs for a rather short timescale (~ 6 yr).

Most of the s-process nucleosynthesis takes place radiatively during the interpulse phases via the ${}^{13}C(\alpha, n){}^{16}O$ neutron source, which lasts for $3{-}6{\times}10^4$ yr (this time decreases with increasing pulse number). We assume a single ${}^{13}C$ -pocket profile close to case ST described by Gallino et al. (1998). The case ST ${}^{13}C$ -pocket contains $5{\times}10^{-6} M_{\odot}$ of ${}^{13}C$ and $2{\times}10^{-7} M_{\odot}$ of ${}^{14}N$, and extends in mass for ${\sim}1{\times}10^{-3} M_{\odot}$ (${\sim}1/10$ of the typical mass involved in a TP).

The mass loss is estimated with the Reimers formula (Reimers 1977) with the parameter $\eta = 0.3$ for 1.5 M_{\odot} and $\eta = 1$ for 3 M_{\odot} . This allows the occurrence of 19 and 25 TPs with TDU, respectively. Updated opacities and a revised luminosity function of Galactic carbon stars (Lederer et al. 2009; Guandalini & Cristallo 2013) suggest a more efficient

mass loss than the one adopted in our models. This significantly reduces the number of TDUs (e.g., ~15 TDU for the above models; Cristallo et al. 2011). To this purpose, note that the overall s yields of our AGB models are marginally influenced by the contribution of the s abundances predicted in the envelope for TDU numbers higher than 15. Moreover, the normalisation of the average s yields to that of ¹⁵⁰Sm allows us to overcome some of the major uncertainties of AGB stellar models (e.g., the efficiency of the TDU, the mass loss, the number of TPs), which would otherwise dominate the s-process predictions (see Section 1).

For major details on the AGB models employed we refer to Bisterzo et al. (2010, 2014).

The neutron capture cross section network is based on KADoNiS³. Different MACS are adopted for 20,21,22 Ne by Heil et al. (2014), 24,25,26 Mg by Massimi et al. (2012), 41 K and 45 Sc by Heil et al. (2009), 58,62,63 Ni by Žugec et al. (2014) and Lederer et al. (2013, 2014), 64,70 Zn by Reifarth et al. (2012), 80,82,83,84,86 Kr by Mutti et al. (2005), 85 Kr by Raut et al. (2013), 92,94,96 Zr by Tagliente et al. (2010, 2011,a), 93,95 Zr by Tagliente et al. (2013) and Lugaro et al. (2014), 136,137 Cs by Patronis et al. (2004), 148,149 Pm by Reifarth et al. (2003), 152,154 Eu by Best et al. (2001), the p-only 180 W by Marganiec et al. (2010), 186,187,188 Os by Mosconi et al. (2010), 192,194,195,196 Pt by Koehler & Guber (2013), and their theoretical evaluation of the 192 Ir MACS.

For a few heavy isotopes, the stellar temperatures are high enough for a significant population of low-lying nuclear excited states, which modify the neutron capture cross sections measured in laboratory. These effects are considered in the stellar MACS with the so-called stellar enhancement factor (SEF), which accounts of the stellar average over the thermally populated states and the laboratory cross section. The SEF estimated by Bao et al. (2000) are updated with those recommended by KADoNiS. An exception is ¹⁸⁷Os, for which we have adopted Fujii et al. (2010), who studied the inelastic channel of the neutron capture cross section of ¹⁸⁷Os and employed a Hauser-Feshbach statistical model theory (HFSM) to obtain a reliable estimate of the SEF.

The state of the art of all MACS at kT = 30 keV versus atomic mass is shown in Fig. 1 (top panel). We distinguish between experimental measurements (small dots) and theoretical evaluations (big circles). Updated MACS with respect to KADoNiS are indicated by big squares (experimental measurements) or triangles (theoretical evaluations). The lower panel of Fig. 1 represents the related percentage MACS uncertainties.

As outlined by Käppeler et al. (2011), most of the MACS involved in the nucleosynthesis of stable isotopes heavier than $A \sim 90$ are known with an accuracy $\lesssim 5\%$. Uncertainties of $\sim 10\%$ are evaluated for ¹⁰⁴Pd (10%), ¹³⁹La (9.6%), ¹⁵⁹Tb (9.5%; near the *s*-only isotope ¹⁶⁰Dy), ^{166,167,168}Er (10 to 13%), ²⁰⁰Hg (10%), ²⁰⁹Bi (11.7%).

Among the unstable isotopes, the largest MACS uncertainties are quoted for 85 Kr (~50%; recently evaluated from the inverse 86 Kr(γ , n) 85 Kr reaction and from the 86 Kr(γ , γ') measurement by Raut et al. 2013), 86 Rb (~80%), 95 Zr (up

Mass average; case ST; [Fe/H] = -0.3

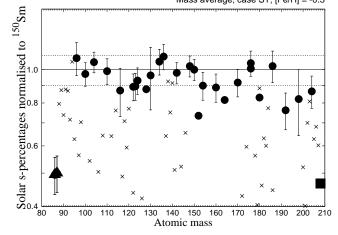


Figure 2. The solar main component versus atomic mass is reproduced by assuming a ST ¹³C-pocket, and by averaging between AGB models with initial masses of M = 1.5 and $3 M_{\odot}$ at half solar metallicity. In this Figure, the s-production factors are normalised to that of the unbranched s-only nucleus 150 Sm. The s-production factors in the He-intershell (given in mass fraction ' X_i ' over the solar-scaled initial values) correspond to the material cumulatively mixed with the envelope by the recurrent TDU episodes and eventually dispersed in the interstellar medium by efficient stellar winds. Different symbols are used for ^{86,87}Sr (which receive additional s contributions, e.g., the weak component in massive stars), and for 208 Pb, $\sim 50\%$ of which is produced by low-mass, low-metallicity AGB stars (strong s process). The error bars displayed for the s-only isotopes account for the uncertainties of the solar abundances by Lodders et al. (2009). Note that the solar uncertainties are not shown for ¹²⁸Xe, ¹⁵²Gd, ¹⁶⁴Er, and ¹⁸⁰Ta^m because they receive additional non-negligible contributions from the $(\nu)p$ -process by SNIa and SNII (e.g., Travaglio et al. 2014; Rauscher et al. 2002; Pignatari et al. 2013a). The solid line corresponds to a 100% contribution from main component, dashed lines represent 10% of uncertainty.

to a factor of two uncertainty, Lugaro et al. 2014), ¹⁴¹Ce and ¹⁴²Pr (~40%). Other unstable isotopes with uncertainties from 15% to 25% are ⁷⁹Se (important for the weak *s*-process component), ⁸¹Kr, ⁹⁹Mo, ¹⁰³Ru, ¹¹⁰Ag, ¹¹⁵Cd, ¹⁴⁷Nd, ¹⁶⁰Tb, ¹⁷⁰Tm, ^{179,182}Ta, ¹⁸¹Hf, ¹⁸⁶Re, ¹⁹¹Os, ¹⁹²Ir, ¹⁹³Pt, ¹⁹⁸Au, ²⁰³Hg, ²⁰⁴Tl, ²⁰⁵Pb.

The solar main component is shown in Fig. 2. We examine the s-production factors in the He-intershell (corresponding to the overabundances with respect to the solar-scaled initial values given in mass fractions X_i) of isotopes with A > 80 normalised to the unbranched *s*-only nucleus ¹⁵⁰Sm. A plausible reproduction of s-only isotopes heavier than A= 90 (full circles) is obtained within the solar abundance uncertainties quoted by Lodders et al. (2009). Variations with respect to previous results by Bisterzo et al. (2011) and Käppeler et al. (2011) partly derive from new solar abundances by Lodders et al. (2009) and partly from updates in the nuclear reaction network. Among the nuclides with A >90, a noteworthy variation is the increased solar abundance of Hg estimated by Lodders et al. (2009) (+35%), which reduces the 198 Hg solar *s*-contribution by Käppeler et al. (2011) from $\sim 100\%$ to 82%. The slightly larger solar Sn uncertainty estimated by Lodders et al. (2009) (from 10% by Anders & Grevesse 1989 to 15%) agrees better with the s prediction for ¹¹⁶Sn, although the solar abundance is still

³ Karlsruhe Astrophysical Data Base of Nucleosynthesis in Stars, web site http://www.kadonis.org/, version KADoNiSv0.3.

13% higher. Note that the solar Nb and Xe values estimated by Kashiv et al. (2006) and Reifarth et al. (2002) were already considered in Käppeler et al. (2011).

The updated network produces small variations (<5%) among the *s*-only isotopes. Differences larger than $\sim10\%$ are obtained for ¹⁶⁴Er and ¹⁸⁰Ta^m, where the already ascertained dominant *s*-process contributions (Best et al. 2001; Wisshak et al. 2001) have been increased:

• The s contribution of solar 164 Er is enhanced by 8% (from 74% to 82%), because a smaller SEF is evaluated for the MACS of 164 Er (the old SEF = 1.24 at 30 keV estimated by Bao et al. 2000 is reduced to 1.08 by KADoNiS).

• 180 Ta^m increases from 75% to 82% (+7%), mostly due to a decreased SEF of the MACS for 180 Ta^m (from SEF = 0.96 at 30 keV by Bao et al. 2000 to 0.87 by KADoNiS).

Starting from these updated results, we analyse in the following sections the effect of the two AGB neutron source uncertainties on the s distribution and discuss the consequences of the MACS and β -decay rate uncertainties of the most relevant branching points of the main component.

Recently, theoretical analyses by Rauscher et al. (2011) and Rauscher (2012) showed that the SEF correction can cause larger MACS uncertainties than assumed so far. This holds especially for cases, where the (experimentally measured) ground state cross section constitutes only a minor fraction of the MACS. If the ground state contribution, expressed by a new factor X, is close to unity, the uncertainty of the stellar rate is directly connected to the experimental one; otherwise, the uncertainty of stellar rate may be larger than that of the experimental measurement.

The theoretical uncertainties discussed by Rauscher et al. (2011) are not included in the present work, because they should be considered as upper limits of future more realistic analyses, which need to be carried out individually for each nucleus, by accounting of all available nuclear details. The situation is even more challenging when the experimental rate is inferred from the inverse neutron capture reaction, (γ, n) (e.g., the case of ¹⁸⁵W; Rauscher 2014). On the base of the branches analysed in Section 5 and in Section B (Supporting Information), we highlight outstanding isotopes that would need specific theoretical investigations in Section 6.

3 UNCERTAINTY OF THE ¹³C(α, n)¹⁶O NEUTRON SOURCE

As anticipated in Section 1, the ${}^{13}C(\alpha, n){}^{16}O$ rate is the dominant neutron source in low mass AGBs and shapes the overall s-abundance component. It burns radiatively during the interpulse periods in the top layers of the Heintershell when the temperature reaches $T_8 \sim 0.8$ –1.0. Under these conditions, the ${}^{13}C(\alpha, n){}^{16}O$ rate is extremely small $(10^{-14}-10^{-13} \text{ cm}^3/\text{mol s})$ and, therefore, not yet accessible to direct measurements in terrestrial laboratories, owing to the high background signals induced by cosmic γ -rays. Current reaction rates have been determined by extrapolation of direct measurements performed at energies higher than 270 keV, far from the Gamow window at 140– 230 keV where the ${}^{13}C(\alpha, n){}^{16}O$ reaction is effective (see, e.g., Drotleff et al. 1993). This entails an unknown influence of broad sub-threshold states. A major impact is expected

Table 1. The ¹³C(α , n)¹⁶O rate at $T = 1 \times 10^8$ K (in units of 10^{-14} cm³/mol s) determined by Caughlan & Fowler (1988), Denker et al. (1995), Kubono et al. (2003), Johnson et al. (2006), Heil et al. (2008b), Guo et al. (2012), NACRE II (Xu et al. 2013a) and La Cognata et al. (2013). Additional studies are not listed explicitly, but found ¹³C(α , n)¹⁶O rates within these ranges.

Reference		Lower Limit	Upper Limit
Caughlan & Fowler (1988)	2.58	_	-
Kubono et al. (2003)	2.02	1.49	2.54
Johnson et al. (2006)	2.64	2.11	3.30
NACRE II	4.86	3.62	6.48
Denker et al. (1995)	4.32	_	_
Heil et al. (2008b)	4.6	3.6	5.6
Guo et al. (2012)	4.19	3.46	4.90
La Cognata et al. $\left(2013\right)$	6.20	5.32	7.13

from the contribution of the sub-threshold resonance due to the $J^{\pi} = 1/2^+$ state in ¹⁷O at 6.356 MeV ($E^{lab}_{\alpha} = -3$ keV), while minor effects are expected due to sub-threshold resonances at 5.939 MeV ($J^{\pi} = 1/2^-$; $E^{lab}_{\alpha} = -547$ keV) and 5.869 MeV ($J^{\pi} = 3/2^+$; $E^{lab}_{\alpha} = -641$ keV).

Past analyses showed large uncertainties at 8 keV (up to a factor of three) owing to the unexplored contribution of the 6.356 MeV state (see e.g., Caughlan & Fowler 1988 and Angulo et al. 1999). More recent evaluations by Heil et al. (2008b) and Guo et al. (2012) are in reasonable agreement and provide a significantly reduced uncertainty (down to $\sim 20-30\%$, in the AGB energy range of interest). Later, La Cognata et al. (2013) attained an accuracy of 15% for the ${}^{13}C(\alpha, n){}^{16}O$ rate by means of the Trojan horse method, which allows one to study reactions of astrophysical interest free of Coulomb suppression and electron screening at astrophysical energies with no need for extrapolation. This method clearly displays the presence of the sub-threshold resonance corresponding to the 6.356 MeV $^{17}\mathrm{O}$ state. Their rate is about 35% higher than that by Heil et al. (2008b), still in agreement within uncertainties with most of the results in literature at $T_8 \sim 1$.

In Table 1, we provide a summary of the most relevant ${}^{13}C(\alpha, n){}^{16}O$ rates found in literature at $T_8 = 1$.

In our AGB models we adopt the ${}^{13}C(\alpha, n){}^{16}O$ rate by Denker et al. (1995), which is pretty close to the results by Heil et al. (2008b) and Guo et al. (2012).

We carried out two extreme tests in order to analyse the effect of the ${}^{13}C(\alpha, n){}^{16}O$ uncertainty on the main component:

• Test 1 – Adopted ¹³C(α , n)¹⁶O rate multiplied by a factor of two, close to the upper limit by La Cognata et al. (2013);

• Test 2 – Adopted ¹³C(α , n)¹⁶O rate divided by a factor of three, close to the lower limit by Kubono et al. (2003).

The results of the two tests are shown in Fig. 3 for isotopes with A > 80. We focus on *s*-only isotopes for clarity (*circles*). The ratio of the results obtained in the tests and with the adopted ${}^{13}C(\alpha, n){}^{16}O$ rate are plotted in the *upper* and *lower panels* together with the 10% limits indicated by dashed lines.

We see that the main component is marginally affected

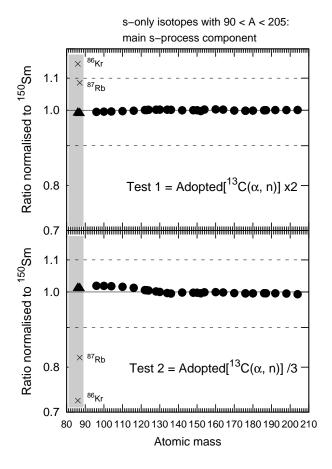


Figure 3. Ratios between the main component obtained with a two times higher and a three times lower ${}^{13}C(\alpha, n){}^{16}O$ rate than our adopted rate shown in Fig 2 (Test 1 and Test 2 corresponding to the *top* and *bottom panels*). We focus on *s*-only isotopes for clarity. The shaded area between $80 < A \leq 90$ indicates the atomic mass region affected by additional *s* contributions (e.g., the weak *s* process in massive stars; IMS AGB stars, see Section B and C, Supporting Information). The two neutron-magic nuclei 86 Kr and 87 Rb, which exhibit the largest variations, are marked by crosses (see text). A complete version of this Figure (which includes all isotopes from $90 \leq A \leq 210$) is given in Section A (Supporting Information).

by both tests: variations are smaller than 1% for the s-only isotopes with A > 90 and smaller than 3% between A = 80 and 90.

Significant changes were obtained, however, for the two neutron-magic nuclei 86 Kr and 87 Rb (represented by *crosses*), because the branching at 85 Kr is partially activated during the 13 C(α , n) 16 O phase. For a comprehensive discussion see Section B (Supporting Information). We note, however, that both isotopes receive a small contribution from AGB stars: only $\sim 16\%$ and $\sim 18\%$ of solar 86 Kr and 87 Rb are produced by the main component, respectively.

In our AGB models with initial masses 1.5 and 3 M_{\odot} and half solar metallicity the amount of ¹³C in the pocket assumed for case ST burns radiatively during the interpulse even by reducing the ¹³C(α , n)¹⁶O rate by a factor of three. Only a ¹³C mass fraction negligible for the *s* process is ingested in the next convective TP.

Otherwise, when a substantial amount of ¹³C is ingested in the subsequent TP, it burns at the bottom of the convective shell (at $T_8 \sim 1.6$) in a very short time scale (of the order of few years), producing enhanced neutron densities of up to $\sim 10^{10-11}$ cm⁻³. A new generation of AGB models available at the FRUITY database by Cristallo et al. (2009, 2011) experiences a partial convective burning of ¹³C during the first (and second) TP(s). This mainly occurs in low-mass metalrich AGB models and influences the abundances of a few neutron-rich isotopes during the first TPs (e.g., ⁸⁶Kr, ⁸⁷Rb, ⁹⁶Zr; and radioactive nuclides as ⁶⁰Fe, see Cristallo et al. 2006, 2011).

Actually, the recent measurement by La Cognata et al. (2013) suggests that the ${}^{13}C(\alpha, n){}^{16}O$ rate adopted in our models must be increased by 40%, rather than decreased (see Table 1). In this case, the ingestion of ${}^{13}C$ into TPs is strongly reduced.

Despite the main component presented in this work is marginally influenced by the uncertainty of the ${}^{13}C(\alpha, n){}^{16}O$ rate, AGB predictions in general may show larger sensitivity, when e.g., a different amount of 13 C is assumed in the pocket, or a lower initial metallicity is adopted. Moreover, the physical characteristics of different stellar models employed in the nucleosynthesis calculations may influence the effect of the ${}^{13}C(\alpha, n){}^{16}O$ rate. For instance, recent lowmass AGB models are characterized by more efficient TDU episodes (see the discussion in Straniero et al. 2006^4). In particular, the first TDU occurs at the very beginning of the TP-AGB phase, when the core mass is rather small and, in turn, the temperature developed in the He-rich intershell during the interpulse period is lower (Cristallo et al. 2009). In this case, a not negligible amount of ¹³C that survives after the interpulse is engulfed in the convective zone generated by the subsequent TP and burns at relatively high temperature. For example, in 1.8 M_{\odot} models by Lugaro et al. (2012) and Guo et al. (2012), the convective burning of the partial 13 C ingested in the TPs affects s predictions up to Pb. This effect may even become dominant for lower mass AGB models (e.g., in $M_{\rm ini}^{\rm AGB} = 1.25~M_{\odot}$ models of half-solar metallicity the ¹³C neutron source burns convectively rather than radiatively; Raut et al. 2013).

4 UNCERTAINTY OF THE ²²Ne(α , n)²⁵Mg NEUTRON SOURCE AND THE ²²Ne(α , γ)²⁶Mg RATE

While the ¹³C(α , n)¹⁶O neutron source determines the overall shape of the main component, the contribution of the ²²Ne(α , n)²⁵Mg reaction affects the *s*-only isotopes close to branching points.

For the 22 Ne $(\alpha, n)^{25}$ Mg reaction, the center-of-mass energy region of interest to the *s* process is $E_{\rm c.m.} = 300$ to 900 keV. At these low energies, direct 22 Ne $(\alpha, n)^{25}$ Mg measurements are limited by cosmic γ -ray background because the

⁴ A more efficient TDU is required to reproduce the observed luminosity function of the Carbon stars in the Milky Way and in the Magellanic Clouds (Cristallo et al. 2011; Guandalini & Cristallo 2013).

cross section rate is extremely small. The lowest well studied $J^{\pi} = 2^+$ resonance at ~832 keV, which dominates the ²²Ne(α , n)²⁵Mg rate (Drotleff et al. 1993), lies above the relevant astrophysical energies. Theoretical extrapolations of the ²²Ne(α , n)²⁵Mg reaction measured at higher energies may be affected by the unknown influence of low-energy resonances just below the neutron threshold.

The resonances affecting the (α, n) and (α, γ) rates of ²²Ne correspond to different levels in the compound nucleus. First investigations derived a large 22 Ne $(\alpha, n)^{25}$ Mg uncertainty because of the influence of a possible resonance at ~ 635 keV with assigned natural spin-parity $J^{\pi} = 1^{-}$ (e.g., NACRE, Angulo et al. 1999; Käppeler et al. 1994; Jaeger et al. 2001; and Koehler 2002). Successively, Longland et al. (2009) determined the energy and quantum numbers of excited states in ²⁶Mg through a nuclear resonance fluorescence experiment and demonstrated that the corresponding level at an excitation energy of $E_x = 11\ 154\ \text{keV}$ has unnatural parity $J^{\pi} = 1^+$, contrary to the previous spin-parity assignment. Because both ²²Ne and ⁴He have $J^{\pi} = 0^+$, by angular momentum selection rules only natural-parity $(0^+, 1^-, 2^+, \text{etc.})$ states in ²⁶Mg can participate in the ²²Ne(α , n)²⁵Mg reaction, thus excluding the $J^{\pi} = 1^+$ resonance. Nevertheless, the 22 Ne $(\alpha, n)^{25}$ Mg rate may be affected by the possible contribution of other unknown low-threshold states of natural parity (Ugalde et al. 2007; deBoer et al. 2010). Moreover, if yet unknown low-energy resonances have a strong influence on the ²²Ne(α, γ)²⁶Mg rate, the ²²Ne(α, γ)²⁶Mg and ²²Ne(α, γ) n)²⁵Mg reactions may compete during TPs, further affecting the neutron production in AGB stars (see, e.g., IMS stars, Karakas et al. 2006).

The recent theoretical estimate by Longland et al. (2012) based on a Monte Carlo evaluation suggests a much smaller 22 Ne(α , n) 25 Mg uncertainty ($\sim 20\%$).

In previous AGB models (e.g., Bisterzo et al. 2010, 2011), we have adopted the lower limit of the 22 Ne(α , n)²⁵Mg and 22 Ne(α , γ)²⁶Mg rates by Käppeler et al. (1994). These rates were evaluated by neglecting the resonance contribution at 633 keV. At $T_8 = 3$, the 22 Ne(α , n)²⁵Mg rate was about 50% higher than that recommended by Jaeger et al. (2001), close to the upper limit by Longland et al. (2012).

In Table 2, we summarise some of the most significant results achieved in the estimate of the 22 Ne $(\alpha, n)^{25}$ Mg and 22 Ne $(\alpha, \gamma)^{26}$ Mg rates for the maximum temperature at the bottom of the advanced TPs in the AGB models adopted here $(T_8 = 3)$.

We have calculated the rates of the $^{22}Ne(\alpha, n)^{25}Mg$ and $^{22}Ne(\alpha, \gamma)^{26}Mg$ reactions ("This work" in Table 2; see also Fig. 4) by accounting for the most recent studies of all known (directly and/or indirectly detected) resonances as well as nuclear data available in literature.

In particular, we adopted the rates calculated on the basis of experimentally detected levels, i.e. mainly on the basis of the values of Jaeger et al. (2001). For the ²²Ne(α , γ)²⁶Mg rate we added the states which have an indirect determination of the α width using the ²²Ne(⁶Li, d) reaction (Giesen et al. 1993). In the temperature range of low mass AGB stars ($T_8 = 2.5$ –3), the ²²Ne(α , n)²⁵Mg recommended value is about a factor of two lower than that adopted in our models so far, while the recommended ²²Ne(α , γ)²⁶Mg rate is essentially unchanged.

Table 2. The ${}^{22}\mathrm{Ne}(\alpha, n){}^{25}\mathrm{Mg}$ and ${}^{22}\mathrm{Ne}(\alpha, \gamma){}^{26}\mathrm{Mg}$ rates at 3×10^8 K (in unit of 10^{-11} cm³/mol s) estimated by Caughlan & Fowler (1988), NACRE (Angulo et al. 1999), Käppeler et al. (1994), Jaeger et al. (2001), Longland et al. (2012). The newly evaluated values are labelled with "This work" (see text for explanations). We distinguish between experimental measurements (*exp*) and theoretical evaluations (*th*).

Reference	Recommended Rate $(10^{-11} \text{ cm}^3/\text{mol s})$		Upper Limit
$^{22}\mathrm{Ne}(\alpha,\mathrm{n})^{25}\mathrm{Mg}$ rate:			
Caughlan & Fowler (1988); (th) NACRE; (th) Käppeler et al. (1994); (exp) Jaeger et al. (2001); (exp) Longland et al. (2012); (th) This work; (th) 22 Ne(α , γ) ²⁶ Mg rate:	1.86 4.06 9.09 2.69 3.36 2.24	3.37 4.14 2.63 2.74 1.99	192.0 14.4 3.20 4.15 2.92
Caughlan & Fowler (1988); (th) NACRE; (th) Käppeler et al. (1994); (exp) Longland et al. (2012); (th) This work; (th)	0.46 2.56 1.22 1.13 0.80	0.59 0.81 0.93 0.72	20.30 1.63 1.38 2.62

We have also determined *lower* and *upper values* of both rates considering additional resonances in order to investigate their potential impact (see Fig. 4, bottom panel). The *lower limit* is determined by the lower experimental limit of the 703 keV resonance (11%). This reduces the recommended rates by about 10% at all temperatures. For the upper rate we introduced all the known (but not directly measured) states below the 703 keV resonance, adopting a spectroscopical factor of 0.01, which represents a conservative upper limit. Moreover we have estimated a possible larger effect due to one of the low energy states. We then concentrated on the lower energy states, which give substantial contributions to the reaction rate for T < 0.3 GK. This was done to investigate the influence of possible α cluster states in 26 Mg. These states could have spectroscopic factors as large as 0.1. Larger values are unlikely because they should have been observed in α transfer reactions. For the (α, γ) reaction we identified two states, one above (568 keV) and one below (433 keV) the neutron threshold. Also for the (α, n) reaction there are two states: one at 497 and another at 548 keV. This corresponds to an increase of the recommended ²²Ne(α , n)²⁵Mg recommended rate by a factor of two at $T_8 = 2.5$ and by +30% at $T_8 = 3$. The recommended 22 Ne $(\alpha, \gamma)^{26}$ Mg rate increases up to a factor of seven at T_8 = 2.5 and by a factor of three at $T_8 = 3$ (see dashed lines in Fig. 4, bottom panel). Note that in network calculation one should not use the upper rate for both $^{22}Ne(\alpha, n)^{25}Mg$ and ${}^{22}\text{Ne}(\alpha, \gamma){}^{26}\text{Mg}$ reactions at the same time because the change of spectroscopic factors has influence on both rates.

Based on the above results, we have updated the solar main component discussed in Section 2 with the recommended ²²Ne(α , n)²⁵Mg and ²²Ne(α , γ)²⁶Mg rates (see Fig. 5; *filled circles*). By comparing these revised results with the previous s-distribution displayed in Fig. 2, major variations are shown close to the branches of the s path. The impact of the uncertainties evaluated for the recommended ²²Ne(α , n)²⁵Mg and ²²Ne(α , γ)²⁶Mg rates (Fig. 4) has a rather small effect on the s-distribution (see thick bars

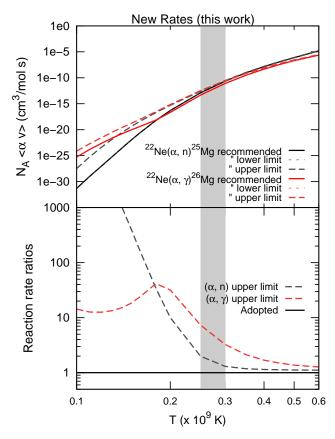


Figure 4. Top panel: new evaluated values of the ²²Ne(α , n)²⁵Mg and ²²Ne(α , γ)²⁶Mg rates with black and red lines respectively. The difference between lower and recommended rates are almost unnoticeable (about 10% at all temperatures; dotted lines). Our upper rates are shown by dashed lines. See text for details on the computed uncertainties. Bottom panel: The uncertainty bands for the ²²Ne(α , n)²⁵Mg and ²²Ne(α , γ)²⁶Mg reactions. The uncertainties are the result of upper limit resonance contributions and of resonance strength uncertainties. The shaded areas at $T_8 = 2.5$ –3 indicates the temperature range reached during TPs by low mass AGB stars. Explicit values of both rates at $T_8 = 3$ are given in Table 2.

in Fig. 5). The abundances of s-only isotopes are reproduced within the solar uncertainties.

However, it should be noted that the several ambiguities remaining in the nuclear data for the ²²Ne + α reaction rates need to be resolved. Indeed, the theoretical ²²Ne(α , n)²⁵Mg and ²²Ne(α , γ)²⁶Mg rates presented in this work (and all estimations given in literature as well) are based on old experimental measurements (e.g., Jaeger et al. 2001) and the uncertainties may be underestimated. The presence of low energy unknown states, which have been identified in several indirect experiments, makes the evaluation at relevant energy still uncertain. New direct experimental investigations are needed to measure the resonances with higher accuracy. Future investigations are in progress to shed light on this issue (e.g., via indirect measurements at n_TOF-EAR2, Chiaveri et al. 2012, Massimi et al. 2014; or at accelerator facilities deep underground where the cosmic-ray back-

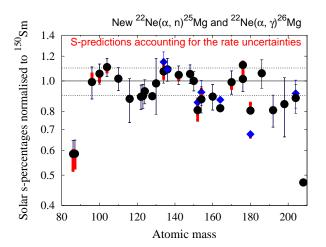


Figure 5. The solar main component versus atomic mass (as shown in Fig. 2) obtained with the recommended $^{22}\text{Ne}(\alpha, n)^{25}\text{Mg}$ and $^{22}\text{Ne}(\alpha, \gamma)^{26}\text{Mg}$ rates (see Fig. 4). We focus on s-only isotopes for clarity (*filled circles*). Also 86,87 Sr (which receive additional s contributions) and 208 Pb (not an s-only nuclide) are displayed for completeness. Thin error-bars account for the uncertainties of the solar abundances by Lodders et al. (2009). Thick bars are obtained by including the uncertainties of the recommended rates discussed in the text (lower and upper limits) and shown in Fig. 4. We indicate the results of an improved treatment of the half-life of a few key isotopes strongly sensitive to temperature (and electron density), which influence the nearby isotopes (134,136 Ba, 152,154 Gd, 164 Er, 180 Ta^m and 204 Pb; *filled diamonds*, see text).

ground into detectors is reduced by several orders of magnitude, $LUNA^5$ and $DIANA^6$).

Our post-process AGB models generally adopt constant β -decay rates, which are based on a geometric average of the rates given by Takahashi & Yokoi (1987) at different temperatures (and electron densities) over the convective pulse. Note that this approximation does not affect the prediction of most of the s-only branched isotopes, because the β -decay rates of close unstable nuclei are almost constant in the temperature range of the TP, or they do not compete with neutron capture rates. Relevant exceptions are ¹³⁴Ba, ^{152,154}Gd, 164 Er, 176 Lu/ 176 Hf, 180 Ta^m, 204 Pb: in these cases, the β decay rates of close unstable isotopes (e.g., ¹³⁴Cs, ¹⁵¹Sm and ¹⁵⁴Eu, ¹⁶⁴Ho, ¹⁷⁶Lu, ¹⁸⁰Ta^m, ²⁰⁴Tl, respectively) vary by order(s) of magnitude over the large temperature and density gradients that characterise the convective zone (0.2 $\lesssim T_8 \lesssim$ 3 and $10 \leq \rho \leq 10^4 \text{ g/cm}^3$), competing with neutron captures. The above branches require an improved treatment of the β -decay rates over the TP.

The treatment of the branches close to 176 Lu/ 176 Hf and 180 Ta^m was already refined in recent AGB models (see Heil et al. 2008c; Wisshak et al. 2006a). We extend the improvement to the branches close to 134 Ba, 152,154 Gd, 164 Er and 204 Pb. We further implement the *s* prediction of 180 Ta^m, by including the same treatment to nearby branched isotopes (179 Ta and 179 Hf).

We provide detailed calculations by dividing each TP in 30

 $^{^5}$ See Costantini et al. (2009) and references therein; web http://luna.lngs.infn.it/.

⁶ See Lemut et al. (2011).

convective meshes of constant mass. In each mesh temperature (and density) can be considered constant during each time step. We follow the production and destruction of the unstable isotopes close to the above s-only nuclides in each mesh with the β -decay rates computed at each mesh temperature. The neutron density resulting from the 22 Ne(α , $n)^{25}Mg$ reaction is computed in the various meshes at each time step. Neutron densities for an efficient s process are only reached in the bottom region of the convective zone (see Fig. A1, Section A, Supporting Information). The abundances resulting in each zone after neutron irradiations are periodically mixed to account for the turnover time of the convective zone (of the order of a few hours).

As shown in Fig. 5, 134 Ba, 152,154 Gd, 164 Er and 180 Ta^m are mainly affected by the improved treatment of the β -decay rates (see *filled diamonds*); a variation smaller than 5% is displayed by ²⁰⁴Pb. We will provide a more detailed discussion on these branches in Section 5 and Section B (Supporting Information).

Tests of the ${}^{22}Ne(\alpha, n){}^{25}Mg$ and ${}^{22}Ne(\alpha, n){}^{25}Mg$ 4.1 γ)²⁶Mg rates

As discussed in Section 4, future direct experimental measurements of the 22 Ne $(\alpha, n)^{25}$ Mg and 22 Ne $(\alpha, \gamma)^{26}$ Mg reaction rates may evidence the presence of low energy unknown states. Also the contribution of known resonances needs to be determined with high precision.

These considerations encourage us to work in a more conservative range of uncertainty than that estimated in Section 4: starting from our recommended ${}^{22}Ne(\alpha, n){}^{25}Mg$ and 22 Ne $(\alpha, \gamma)^{26}$ Mg rates (hereafter adopted to compute the reference s distribution; see Fig. 5), we investigate the effects of the following tests on the solar main component:

• Test A – Recommended ${}^{22}Ne(\alpha, n){}^{25}Mg$ rate multiplied by a factor of four, close to the recommended value by Käppeler et al. (1994), while the ${}^{22}Ne(\alpha, \gamma){}^{26}Mg$ rate is almost unchanged.

• Test B – Recommended lower limits of the ${}^{22}Ne(\alpha,$ n)²⁵Mg and ²²Ne(α , γ)²⁶Mg rates.

• Test C – Recommended $^{22}Ne(\alpha, n)^{25}Mg$ rate and upper limit for the 22 Ne $(\alpha, \gamma)^{26}$ Mg rate. This test evaluates the competition between (α, γ) and (α, n) rates in AGB models of low initial mass.

In Fig. 6, we show the effect of **Test A** (upper panel) and Test B (lower panel) on the solar main component of s-only isotopes with A > 80. In both panels, a 10% uncertainty is indicated by dashed lines. A detailed list of the results of both tests that includes all isotopes with $A \ge 70$ is given in Table A1, (Supporting Information).

Values are obtained by normalising the s-production factors to that of ¹⁵⁰Sm in both tests. Note that for ¹⁵⁰Sm we obtain an s-production factor of $X(^{150}Sm)/X_{ini}(^{150}Sm) =$ 1133.9 with the recommended ${}^{22}Ne(\alpha, n){}^{25}Mg$ and ${}^{22}Ne(\alpha, n){}^{25}Mg$ γ)²⁶Mg rates. **Test A** provides X(¹⁵⁰Sm)/X_{ini}(¹⁵⁰Sm) = 1275.5 (+12.5%), and **Test B** yields $X(^{150}Sm)/X_{ini}(^{150}Sm)$ = 1128.4 (-1.0%). The s production of 150 Sm increases by +12.5% with increasing the 22 Ne(α , n) 25 Mg by a factor of four. This difference is independent of any branch (see Section 5.1.1) and affects the entire *s*-process distribution in the same way.

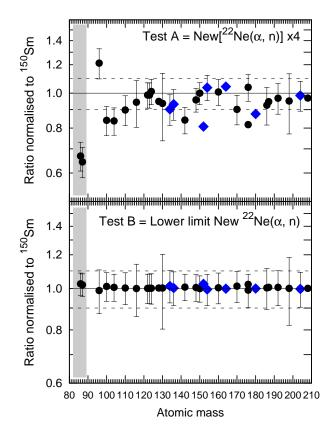


Figure 6. Ratios between the main component obtained with Tests A and B and our results obtained with the recommended $^{22}\mathrm{Ne}(\alpha,\,\mathrm{n})^{25}\mathrm{Mg}$ and $^{22}\mathrm{Ne}(\alpha,\,\gamma)^{26}\mathrm{Mg}$ rates (Fig 4). We focus on sonly isotopes for clarity (filled circles). An improved treatment of the branches close to 134 Ba, 152,154 Gd, 164 Er, 180 Ta^m and ²⁰⁴Pb is included (*filled diamonds*). A complete version of this Figure (which includes all isotopes from $90 \leq A \leq 210$) is given in Section A (Supporting Information). As in Fig. 3, the shaded area between 80 < A < 90 indicates the atomic mass region affected by additional s contributions.

As displayed by Test A, the ${}^{22}Ne(\alpha, n){}^{25}Mg$ rate mainly affects 86,87 Sr, which decrease by $\sim 30\%$ being regulated by the branches at 85 Kr and 86 Rb. We remind that the main component synthesises about half of solar ^{86,87}Sr (see discussion in Section B and C, Supporting Information). Noteworthy variations ($\sim 10-20\%$) are obtained for ⁹⁶Mo, 134 Ba, 142 Nd, 152 Gd, 170 Yb, and 176 Lu. The *s* prediction to 96 Mo is affected by the branch at 95 Zr (Sections 5.2.1); the large sensitivity of the branch at ¹³⁴Cs to neutron density modifies the ${}^{134}\text{Ba}/{}^{136}\text{Ba}$ ratio (up to 10%; Section 5.3.1); ¹⁴²Nd is regulated by the branch at ¹⁴¹Ce (Section B, Supporting Information); the branches at 151 Sm and 154 Eu influence the s production of 152,154 Gd (e.g., variations of 20% of ¹⁵²Gd; Section B, Supporting Information); ¹⁷⁰Yb is affected by the branch at 170 Tm (10%; Section 5.2.2); finally, the branch at 176 Lu modifies the 176 Lu/ 176 Hf ratio (see discussion in Section B, Supporting Information).

Note that the s contribution to 100 Ru and 104 Pd also shows

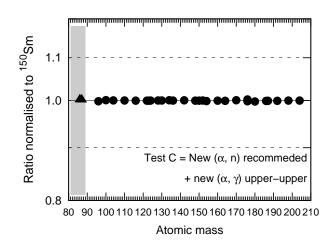


Figure 7. Ratios between the main component obtained with the recommended ${}^{22}\text{Ne}(\alpha, n){}^{25}\text{Mg}$ and ${}^{22}\text{Ne}(\alpha, \gamma){}^{26}\text{Mg}$ rates compared to **Test C** in which the upper limit for the ${}^{22}\text{Ne}(\alpha, \gamma){}^{26}\text{Mg}$ rate is adopted, while the ${}^{22}\text{Ne}(\alpha, n){}^{25}\text{Mg}$ reaction is unchanged. Symbols are the same as Fig. 6. A complete version of this Figure (which includes all isotopes from $90 \leq A \leq 210$) is given in Section A (Supporting Information).

important variation, although the branches at $^{99}\mathrm{Mo}$ and $^{103}\mathrm{Ru}$ (with strongly reduced half-lives at stellar temperatures) are only marginally open. In both cases, the ${\sim}16\%$ variation is mainly explained by the cumulative effect of a different s contribution to $^{150}\mathrm{Sm}$, adopted to normalise the s distribution.

Other *s*-only isotopes show differences of less than 5%. A comprehensive description of the most important branchings of the main component is provided in Section 5.

Note that the variations shown by **Test B** are marginal because our recommended ²²Ne(α , n)²⁵Mg rate lies close to a plausible lower limit ($\sim -10\%$; Section 4). Indeed, the dominant effect of the resonance at 800 keV indicates that smaller values are unlikely.

In our AGB models with initial masses 1.5 and 3 M_{\odot} and half-solar metallicity, the competition between the $^{22}\text{Ne}(\alpha, \gamma)^{26}\text{Mg}$ and $^{22}\text{Ne}(\alpha, n)^{25}\text{Mg}$ reactions is marginal: in spite of the rather generous margins considered for the $^{22}\text{Ne}(\alpha, \gamma)^{26}\text{Mg}$ rate, **Test C** confirms that the effect of the $^{22}\text{Ne}(\alpha, \gamma)^{26}\text{Mg}$ rate for the *s*-abundance distribution is negligible (see Fig. 7).

Appreciable variations are only seen for ²⁶Mg, directly involved in the (α , γ) reaction. Due to its very small MACS (0.126 \pm 0.009 mb at 30 keV, Bao et al. 2000), ²⁶Mg is accumulated in the *s* process.

In stellar models with higher initial mass (e.g., IMS stars), where the temperature at the bottom of the TP increases sufficiently to efficiently activate both ²²Ne(α , n)²⁵Mg and ²²Ne(α , γ)²⁶Mg reactions, their competition becomes important for the nucleosynthesis of Mg isotopes (see e.g., Karakas et al. 2006, Longland et al. 2012). Above all, the ²²Ne(α , n)²⁵Mg rate plays a key role in the production of s isotopes, as the ¹³C(α , n)¹⁶O neutron source is expected to

have small or negligible effects in IMS stars (see Section 1). In Section C (Supporting Information), we discuss the impact of the 22 Ne $(\alpha, n)^{25}$ Mg and 22 Ne $(\alpha, \gamma)^{26}$ Mg rates on two AGB models: a 5 M_{\odot} model at half-solar metallicity taken as example of IMS stars and a 3 M_{\odot} model at [Fe/H] = -1 chosen as representative of low-metallicity models.

In a 5 M_{\odot} model at half-solar metallicity, the maximum temperature at the bottom of the convective TPs is $T_8 \sim$ 3.6. In this condition, the ²²Ne(α , n)²⁵Mg neutron burst efficiently operates, reaching a neutron density of $N_n \sim 10^{11}$ cm⁻³. The whole *s* distribution increases by up to a factor of ~2 by including the upper limit of the recommended ²²Ne(α , n)²⁵Mg rate, and by one order of magnitude with **Test A** (recommended [²²Ne(α , n)²⁵Mg]×4). Key neutronrich isotopes (⁸⁶Kr, ⁸⁷Rb, ⁹⁶Zr) are largely produced being the branches at ⁸⁵Kr and ⁹⁵Zr easily open. The impact of the ²²Ne(α , γ)²⁶Mg rate on *s* isotopes remains rather small ($\leq 6\%$).

In low-mass AGB stars with [Fe/H] < -0.3 the ²²Ne(α , n)²⁵Mg uncertainty also produces a larger impact on *s* predictions than that observed on the solar main component. For instance, in a 3 M_{\odot} model at [Fe/H] = -1 the maximum temperature at the bottom of the advanced TPs reaches $T_8 = 3.5$. In this case, both ²²Ne(α , n)²⁵Mg and ¹³C(α , n)¹⁶O neutron sources operate efficiently. In addition, the *s* distribution is largely modified by the lower initial metallicity: as discussed in Section 1, by decreasing the metallicity the abundances of isotopes with neutron magic numbers N = 50 and 82 are progressively overcome (thus reducing the whole distribution between 90 $\leq A \leq 130$ and 140 $\leq A \leq 204$, respectively), while ²⁰⁸Pb is mainly produced.

We refer to Section C (Supporting Information) for major details.

5 UNCERTAINTIES OF MAJOR BRANCHES OF THE MAIN COMPONENT

We distinguish the *s*-only isotopes in three classes, according to their related unstable branch point isotopes:

• unbranched s-only isotopes (Section 5.1), with unstable isobars having half-lives shorter than a couple of days (thus forbidding neutron captures during TPs);

• s-only isotopes sensitive to neutron density only (Section 5.2), with unstable isobars having half-lives (almost) constant in stellar environments;

• s-only isotopes affected by branch point with unstable isobars having β -decay rates quickly changing under stellar conditions: we distinguish between nuclides sensitive to both neutron density and stellar temperature (and/or electron density; Section 5.3) and nuclides less affected by neutron density, but dominated by stellar temperature and/or electron density gradients during TP (Section 5.4).

5.1 Unbranched s-only isotopes

As mentioned in Section 2, a few s-only isotopes of the s path (¹⁰⁰Ru, ¹¹⁰Cd, ¹¹⁶Sn, ¹²⁴Te, ¹⁵⁰Sm, ¹⁶⁰Dy, see Arlandini et al. 1999; as well as ¹⁰⁴Pd and ¹⁹⁸Hg) are marginally affected by nearby branch points with short half-lives. Thus, only a few percent of the s path (<3%) bypasses

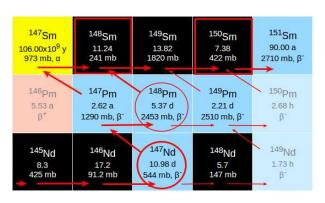


Figure 8. Schematic representation of the branches close to the s-only isotopes 148,150 Sm (red squares). Thick lines represent the s-process nucleosynthesis during the 13 C(α , n)¹⁶O neutron irradiation, while thin lines correspond to the neutron capture channels open by the marginal activation of the 22 Ne(α , n)²⁵Mg reaction during TPs. Major branches at 147 Nd and 148 Pm, which regulate the s contribution to 148 Sm, are highlighted by circles. All branches of the s path join at 150 Sm, which is adopted to normalise the overall s distribution. (*This and the following Figures* are adapted from http://www.kadonis.org/. See the electronic edition of the Journal for a colour version of the Figures.)

the above s-only nuclides, which become useful constraints for the main component.

5.1.1 The s-only isotope ^{150}Sm

 $^{150}\mathrm{Sm}$ is one of the few s-only isotopes that is exposed to the full s flow, because all branches in the Nd-Pm-Sm region join at $^{149,150}\mathrm{Sm}$ (see Fig. 8). Indeed, the short half-lives of $^{149}\mathrm{Nd}$ ($t_{1/2}=2.21$ d) and $^{150}\mathrm{Pm}$ ($t_{1/2}=2.68$ h) leave $^{150}\mathrm{Sm}$ virtually unbranched.

As anticipated in Section 2, ¹⁵⁰Sm is particularly suited to normalise the overall *s*-process predictions. We select ¹⁵⁰Sm because, besides being an unbranched *s*-only isotope, ¹⁵⁰Sm has very well known MACS (~1% uncertainty, σ [¹⁵⁰Sm(n, γ)] = 422 ± 4 mbarn; KADoNiS) and solar abundance (5% uncertainty, 0.265 ± 0.013 number of atoms per 10⁶ Si atoms; Lodders et al. 2009).

Unlike 150 Sm, the 148 Sm abundance and, thus, the 148 Sm/ 150 Sm ratio are otherwise regulated by the branches at 147 Nd, 147 Pm, and 148 Pm.

During the ¹³C-pocket phase, the neutron density is not sufficient to bypass ¹⁴⁸Sm at the branching points ¹⁴⁷Nd ($t_{1/2} = 11$ d) and ¹⁴⁸Pm ($t_{1/2} = 5.37$ d) efficiently, whereas the branch at ¹⁴⁷Pm ($t_{1/2} = 2.62$ yr) is partially activated (at $N_n = 1 \times 10^7$ cm⁻³, ~20% of the *s* path feeds ¹⁴⁸Pm, bypassing the long-lived ¹⁴⁷Sm).

On the other hand, the ¹⁴⁷Nd and ¹⁴⁸Pm neutron capture channels are activated during the ²²Ne(α , n)²⁵Mg irradiation. At the beginning of the TP, the neutron density strongly increases and ¹⁴⁸Sm is largely bypassed by the *s* path. Under these conditions, the amount of ¹⁴⁸Sm produced during the previous ¹³C-pocket phase is progressively depleted but starts to recover as the neutron density falls during the TP and is almost completely restored at the end of the TP (~94% of the value produced at the end of the previous interpulse is reestablished). In Fig. 9, we plot the temporal evolution of the neutron density and of the isotopic

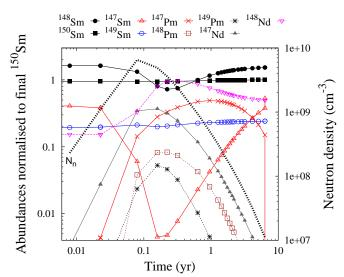


Figure 9. Temporal evolution of the neutron density and of the isotopic abundances of 147,148,149,150 Sm, 147,148 Nd and 147,148,149 Pm during the 15th He shell flash in an AGB star with 1.5 M_{\odot} and half-solar metallicity. The abundance values are given as number fractions normalised to 150 Sm at the end of the He shell flash. The time-scale starts when the temperature at the bottom of the convective TP reaches $T_8 = 2.5$, which corresponds to the onset of the 22 Ne(α , n) 25 Mg reaction. The initial abundances are those left from the previous 13 C-pocket phase.

abundances of ^{147,148,149,150} Sm, ^{147,148}Nd and ^{147,148,149} Pm during the 15th He shell flash for an AGB model with 1.5 M_{\odot} and half-solar metallicity. The final ¹⁴⁸Sm abundance is predominantly determined by the freeze-out of the neutron supply, intuitively defined by the time when an isotopic abundance reaches 90% of its final value (Arlandini et al. 1999; Cosner et al. 1980). The abundance of a branched nucleus is frozen when the probability of further neutron captures (for the nearby unstable isotope) is marginal. Thus, the starting moment of the freeze-out depends on the MACS of the unstable isotope: the larger the MACS is, the later the freeze-out occurs.

The branch at ¹⁴⁷Pm ($t_{1/2} = 2.62$ yr, which following Takahashi & Yokoi 1987 is reduced to 1.2 yr at $T_8 = 3$) mainly affects the production of ¹⁴⁷Sm. The remaining ¹⁴⁷Pm abundance decays eventually into ¹⁴⁷Sm at the end of the TP.

The main component reproduces the solar abundance of 148 Sm (+5% with respect to solar), in agreement within the solar uncertainty.

As for 150 Sm, also the MACS of 148 Sm is accurately known (241 ±2 mbarn at 30 keV, KADoNiS; <1%).

While the short half-lives of ¹⁴⁷Nd and ¹⁴⁸Pm are prohibitive for measuring their (n, γ) cross sections with present techniques, the MACS of ¹⁴⁷Pm could be successfully determined via the activation method (709 ± 100 mbarn, 14%; Reifarth et al. 2003; KADoNiS). Uncertainties of ~17% have been estimated for the calculated MACS values of ¹⁴⁷Nd and ¹⁴⁸Pm (at 30 keV, σ [¹⁴⁷Nd(n, γ)] = 544 ± 90 mb, KADoNiS; σ [¹⁴⁸Pm(n, γ)] = 1014 ± 175 mbarn, Reifarth et al. 2003). The MACS uncertainties of the branch point isotopes ¹⁴⁷Nd, ¹⁴⁷Pm and ¹⁴⁸Pm have small effects on ¹⁴⁸Sm (<4% in total).

Table 3. The s-production factors of 148 Sm and 150 Sm and their relative ratio (which corresponds to the s contribution to solar 14	⁸ Sm)
for different choices of the 22 Ne(α , n) 25 Mg rate.	,

<i>s</i> -production factors	Recomm. ${}^{22}Ne(\alpha, n){}^{25}Mg$ rate (^a)	TEST A Recomm. ${}^{22}Ne(\alpha, n) \times 4$	TEST B Recomm. ${}^{22}Ne(\alpha, n) \times 0.9$	$[^{22}Ne(\alpha, n)^{25}Mg]=0 (^{b})$
$^{148}{ m Sm}$ $^{150}{ m Sm}$	1194.1 1133.9	$\begin{array}{c} 1286.9 \ (+7.8\%) \\ 1275.5 \ (+12.5\%) \end{array}$	$\begin{array}{c} 1195.4 \ (<\!1\%) \\ 1128.4 \ (<\!1\%) \end{array}$	$\begin{array}{c} 1258.5 \ (+5.4\%) \\ 1088.4 \ (-4\%) \end{array}$
148 Sm/ 150 Sm (in %)	1.05	1.01 (-4%)	1.06 (+1%)	1.156 (+10.1%)

(^b) Results with the contribution of the ${}^{13}C(\alpha, n){}^{16}O$ neutron source alone.

Although ¹³C(α , n)¹⁶O is the major source of neutrons in low-mass AGB stars, the ^{148,150}Sm *s* abundances are slightly influenced by the efficiency of the ²²Ne(α , n)²⁵Mg reaction: the *s* production of ¹⁵⁰Sm increases by 4% by including the recommended ²²Ne(α , n)²⁵Mg rate, and rises up to +12.5% with Test A, while the relative contribution ¹⁴⁸Sm/¹⁵⁰Sm shows up to ~4% variations (see Table 3). This variation reflects a more (or less) efficient *s*-process contribution during the TPs neutron burst independently of any branch, and affects the entire *s*-process distribution. On the other hand, the ²²Ne(α , n)²⁵Mg neutron source is crucial for regulating the ^{148,150}Sm abundances: the solar ¹⁴⁸Sm/¹⁵⁰Sm ratio would be overestimated by ~16% by excluding its additional neutron irradiation (see column 5 of Table 3).

5.1.2 Additional unbranched isotopes

Besides ¹⁵⁰Sm (Section 5.1.1), ¹⁰⁰Ru, ¹⁰⁴Pd, ¹¹⁰Cd, ¹¹⁶Sn, ¹²⁴Te, ¹⁶⁰Dy, and ¹⁹⁸Hg are noteworthy *s*-only isotopes essentially unaffected by branches, and therefore also important for characterising the entire *s*-process distribution.

At TP temperatures, the β -decay half-lives of their potential branch point isotopes are of the order of a couple of days, so that their decay rates clearly dominate over the respective neutron capture rates (compare e.g., the stellar half-lives of ⁹⁹Mo, ¹⁰³Ru, ¹¹⁰Ag, ¹¹⁵Cd, ¹²²Sb, ¹⁶⁰Tb, and ¹⁹⁸Au; Takahashi & Yokoi 1987).

Accordingly, the variations of the *s* contributions to 100 Ru, 104 Pd, and 110 Cd in Fig. 6 include the cumulative effect of the normalisation to 150 Sm (Section 5.1.1). The most well known isotopes are 110 Cd, 124 Te, and 150 Sm, which have 5–7% solar uncertainty and MACS values are known at ~1%. Less accurate MACS data with uncertainties of 6 and 10% are affecting the *s* prediction of 100 Ru and 104 Pd, although their solar abundances are well determined.

Utsunomiya et al. (2013) have indirectly determined the 99 Mo MACS via the inverse (γ , n) reaction. Although their estimated value at 30 keV is significantly larger than the theoretical MACS recommended by KADoNiS (410 instead of 240 mb), the effect on the *s* prediction for 100 Ru is only $\sim 1\%$.

The s abundances of 116 Sn and 124 Te are reproduced in agreement within the solar uncertainties (15 and 7%, respectively; Lodders et al. 2009).

The s abundances of 160 Dy and 198 Hg are difficult to determine as discussed in detail in Section B (Supporting Information).

About 10% of solar ¹⁶⁰Dy is missing. This dearth may be reconciled within the uncertainties: although the (n, γ)

cross section of ¹⁶⁰Dy is very well determined in laboratory $(\sigma[^{160}Dy(n, \gamma)] = 890 \pm 12$ mbarn at 30 keV, 1.4%; KADo-NiS), the MACS remains rather uncertain in this case due to a significant stellar enhancement factor (SEF = 1.12 at 30 keV; KADoNiS). This correction may provide the 10% missing *s*-process contribution to solar ¹⁶⁰Dy. The solar abundance of Dy is instead well determined (5% by Lodders et al. 2009).

The s contribution to solar $^{198}{\rm Hg}$ is very uncertain, mainly because Hg is a volatile element, and its solar abundance is affected by 20% uncertainty (Lodders et al. 2009). An additional 8.7% uncertainty derives from the $^{198}{\rm Hg}$ MACS (173 \pm 15 mbarn; dated back to Beer and Macklin 1985; KADo-NiS).

Note that the large uncertainties associated to the 116 Sn and 198 Hg *s*-contributions derive from the poorly known Sn and Hg solar abundances.

5.2 The s-only isotopes sensitive to the neutron density

In this Section, we analyse the *s* contribution to ⁹⁶Mo, which is influenced by the branch at ⁹⁵Zr. This branching depends only on the neutron density because the β -decay rate of ⁹⁵Zr remains constant at the relevant *s*-process temperatures. The *s*-only isotopes ¹⁷⁰Yb, ¹⁴²Nd, ¹⁸⁶Os and ¹⁹²Pt belong to this class of branchings as well. Although the half-lives of their related branch point nuclides exhibit a marginal sensitivity to stellar temperature, the respective MACS uncertainties still dominate over the temperature effects.

5.2.1 The s-only isotope ${}^{96}Mo$ (the branch at ${}^{95}Zr$)

In this atomic mass region, the long-lived ⁹³Zr behaves as a stable isotope during the main *s* process $(t_{1/2} = 1.5 \times 10^6 \text{ yr};$ Fig. 10). The *s* path directly feeds ⁹⁴Zr, bypassing ^{92,94}Mo (two *p*-only isotopes, mainly destroyed during AGB nucleosynthesis). The radioactive decay of ⁹³Zr into ⁹³Nb occurs after the end of the TP-AGB phase, when the *s*-process nucleosynthesis stops (e.g., Wallerstein & Dominy 1988). This decay produces a decrease of the relative [Zr/Nb] ratio. Similarly to the discovery of Tc in the spectrum of an AGB star of spectral type S (Merrill 1952; Lambert et al. 1995), the [Zr/Nb] ratio supplies spectroscopic information about the synthesis of heavy elements in evolved stars (see, e.g., Ivans et al. 2005; Kashiv et al. 2010).

The abundance of ⁹⁶Mo is dominated by the branch point at ⁹⁵Zr ($t_{1/2} = 64.03$ d). At the low neutron density reached during the ¹³C-pocket phase ($\sim 10^7$ cm⁻³) most of

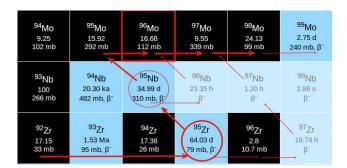


Figure 10. The same as Fig. 8, but for the s-path region close to the s-only isotope 96 Mo (red rectangle). While 93 Zr is practically stable on the time scale of the s process, 95 Zr acts as the main branching point.

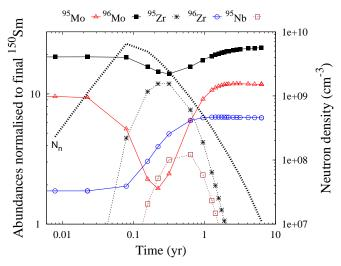


Figure 11. The same as Fig. 9, but for the isotopic abundances of 95,96 Mo, 95,96 Zr and 95 Nb.

the s flow proceeds towards 95,96 Mo, but moderate neutron captures on 95 Zr are allowed at the peak neutron density achieved during TPs ($N_n \gtrsim 1 \times 10^9$ cm⁻³; $f_n \gtrsim 0.1$). Under these conditions the s path feeds the neutron-rich 96 Zr (about 3% of solar Zr), and 95,96 Mo are partially bypassed. Fig. 11 shows the temporal evolution of the neutron density and of the isotopic abundances of 95,96 Mo, 95,96 Zr and 95 Nb during the 15th He shell flash in an AGB star with 1.5 M_{\odot} and half-solar metallicity. At the peak neutron density 96 Mo is depleted, but as soon as the neutron density decreases, 96 Mo starts rising again to exceed the values at the end of the previous interpulse by 18%.

While 96,97 Mo and 96 Zr are only influenced by the branch at 95 Zr, 95 Mo is mostly bypassed by the *s* path owing to the branch at 95 Nb ($t_{1/2} = 34.99$ d; $N_n > 4 \times 10^9$ cm⁻³, $f_n > 0.5$).

The 95 Zr MACS is largely uncertain, and discrepant values are found in literature: KADoNiS recommends the value estimated by Bao et al. (2000) (79 ± 12 mb at 30 keV), with a rather small uncertainty (15%), whereas Toukan & Käppeler (1990) estimated a value of 50 mb at kT = 30 keV. Recently, Lugaro et al. (2014) provided a value that was 50% lower than that of Toukan & Käppeler (1990) and about three times lower than in KADoNiS. Accordingly,

the MACS of $^{95}\mathrm{Zr}$ is still affected by an uncertainty of about a factor of two.

In our AGB models, a value close to that suggested by Toukan & Käppeler (1990) was adopted so far for the $^{95}{\rm Zr}$ MACS.

In Table 4, we list the *s* contributions to isotopes from ${}^{94}\text{Zr}$ to ${}^{98}\text{Mo}$. By including the old ${}^{22}\text{Ne}(\alpha, n){}^{25}\text{Mg}$ rate, the *s* contribution to solar ${}^{96}\text{Mo}$ was overestimated by +4% (column 2; which include our guess on the ${}^{95}\text{Zr}$ MACS); this value slightly increases to +8% by adopting the new theoretical ${}^{95}\text{Zr}$ MACS evaluated by Lugaro et al. (2014), (column 3).

Updated s predictions (which include the recommended ²²Ne(α , n)²⁵Mg rate and the ⁹⁵Zr MACS by Lugaro et al. 2014) reproduce 99% of solar ⁹⁶Mo. Note that the solar ⁹⁶Mo is largely overestimated (+20%) with increasing the recommended ²²Ne(α , n)²⁵Mg rate by factor of four (Test A). This exceeds the solar Mo uncertainty (10%; Lodders et al. 2009) and the ⁹⁶Mo MACS uncertainty (7%; 112 ± 8 mbarn at 30 keV; KADoNiS), which dated back to an earlier measurement by Winters & Macklin (1987).

Major changes are shown by 96 Zr. Although 96 Zr is a neutron-rich isotope, it receives an important *s* contribution during the 22 Ne(α , n) 25 Mg neutron burst in AGB stars: once built-up by the activation of the branch at 95 Zr, 96 Zr is only marginally destroyed by neutron captures owing to its small MACS (10.3 ± 0.5 mb at 30 keV; Tagliente et al. 2011a). Starting from Arlandini et al. (1999), the main component was known to produce about half of the solar 96 Zr. Present calculations obtained with the recommended 22 Ne(α , n) 25 Mg rate reduce this contribution from 50% to 14%. This value is extremely sensible to the 22 Ne(α , n) 25 Mg rate: **Test A** yields an increase by a factor 6 (87%). Moreover, a factor of two uncertainty is still associated to the theoretical 95 Zr MACS.

We remind that ${}^{96}\text{Zr}$ is a well known indicator of the initial AGB mass. An additional *s* contribution to ${}^{96}\text{Zr}$ comes from IMS AGB stars (Travaglio et al. 2004). Indeed, although IMS stars marginally produce heavy *s* isotopes, the strong neutron density reached during TPs $(N_n \sim 10^{11} \text{ cm}^{-3})$ may significantly increase the abundance of ${}^{96}\text{Zr}$ (see Section C, Supporting Information).

5.2.2 The s-only isotope 170 Yb (the branches at ^{169}Er and $^{170}Tm)$

The abundance of ¹⁷⁰Yb is regulated by the branches at ¹⁷⁰Tm and to a minor extent at ¹⁶⁹Er (whose terrestrial half-life $t_{1/2} = 9.4$ d decreases to $t_{1/2} \sim 7.5$ d at $T_8 = 3$; Takahashi & Yokoi 1987). Neutron captures on ¹⁶⁹Er are only relevant at high neutron densities ($N_n \gtrsim 3 \times 10^9$ cm⁻³; $f_n \gtrsim 0.3$).

The s contribution to ¹⁷⁰Yb is essentially determined by the branch at ¹⁷⁰Tm due to its comparably long half-life $(t_{1/2}(\beta^-) = 128.59 \text{ d}, \text{ almost independent of temperature}).$ ¹⁷⁰Yb is efficiently bypassed $(f_n \gtrsim 0.5)$ by the s-process flow for neutron densities larger than about $1.3 \times 10^8 \text{ cm}^{-3}$ when neutron captures prevail over β decays. Fig. B13 shows the temporal evolution of the neutron density and of the isotopic abundances of ^{170,171}Yb, ^{169,170}Tm and ^{168,169,170}Er during the 15th He shell flash in a 1.5 M_{\odot} model and halfsolar metallicity. ¹⁷⁰Yb is strongly depleted during the peak

Table 4. Old solar main component isotopic percentage contributions from 94 Zr to 98 Mo (column 2; computed with our estimated 95 Zr MACS, close to that recommended by Toukan & Käppeler (1990); "OLD"), compared with our previous calculations (column 3; which include the 95 Zr MACS by Lugaro et al. 2014; "L14") and with *s* predictions obtained by assuming the 95 Zr MACS by KADoNiS (column 4; "KAD"). In column 5 we list the updated main component obtained with the recommended 22 Ne(α , n) 25 Mg rate (Fig. 5). In column 6 we provide the results of Test A in Section 4.1, in which we multiplied by a factor of four the recommended 22 Ne(α , n) 25 Mg rate. Only variations larger than 5% are given in brackets.

				⁸⁶ Kr MACS	
Isotope	OLD	L14 l ²² Ne(a	KAD	L14 [Recomm. ²² Ne(α ,n)]	L14 [Recomm. ²² Ne(α ,n)×4
	[010	1 146(0	x,11)]		
$^{94}\mathrm{Zr}$	105.4	105.5	105.4	107.4	104.2
96 Zr	50.0(1.40)	35.6	84.3(2.37)	14.3(0.40)	87.4 (2.46)
$^{93}\mathrm{Nb}$	71.5	71.5	71.6	69.2	73.5
^{95}Mo	60.8	62.8	56.2(0.90)	60.4	61.7
^{96}Mo	104.0	108.0	94.8(0.88)	99.2 (0.92)	120.5(1.12)
$^{97}\mathrm{Mo}$	55.0	56.3	51.9(0.92)	53.4	65.3 (1.16)
^{98}Mo	69.6	70.3	67.8	74.7(1.06)	71.0

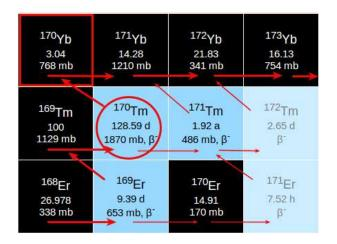


Figure 12. The same as Fig. 8, but for the s path close to the sonly isotope 170 Yb (red rectangle). The branch at 170 Tm (marked by the circle) is activated mainly during TPs.

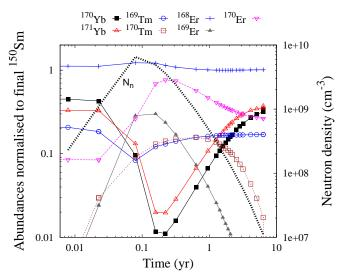


Figure 13. The same as Fig. 9, but for the isotopic abundances of 170,171 Yb, 169,170 Tm and 168,169,170 Er.

neutron density, when both ¹⁶⁹Er and ¹⁷⁰Tm branches are activated and the *s* path proceeds mainly via ¹⁷¹Tm ($t_{1/2}$ = 1.92 yr), thus bypassing ¹⁷¹Yb as well. Most of ¹⁷⁰Yb is restored as the neutron density decreases (~74% of the ¹⁷⁰Yb abundance produced during the previous ¹³C pocket is reestablished). Note that the ¹⁷⁰Tm β^+ -decay channel to ¹⁷⁰Er is negligible (Takahashi & Yokoi 1987).

The main component reproduces 99% of solar ¹⁷⁰Yb. About 10% of solar ¹⁷⁰Yb is missing with increasing the recommended ²²Ne(α , n)²⁵Mg rate by a factor of four. The MACS of ¹⁷⁰Yb is very well determined with less than 1% uncertainty (768 ± 7 at 30 keV; KADoNiS). The major uncertainty that affects the abundance of ¹⁷⁰Yb is related to its SEF (~1.08 at kT = 23 keV; KADoNiS). Other uncertainties derive from the theoretical MACS of

¹⁷⁰Tm (1870 ± 330 at 30 keV; 17.6%), which produces up to 6% variation on the ¹⁷⁰Yb *s*-predictions, and from the ¹⁷⁰Tm β^{-} -decay rate, for which Goriely (1999) estimated up to a factor of 1.7 uncertainty at $T_8 = 3$, affecting the *s* contribution to ¹⁷⁰Yb by ~4%.

5.2.3 Additional branches sensitive to the neutron density

Besides ⁹⁶Mo and ¹⁷⁰Yb, we underline ¹⁴²Nd, ¹⁸⁶Os and ¹⁹²Pt among the isotopes mainly sensitive to the ²²Ne(α , n)²⁵Mg neutron burst.

Similar to the branch at 95 Zr, the β -decay rates of 85 Kr and 86 Rb are constant at stellar temperature, and the *s* contributions to 86,87 Sr are mainly sensitive to the neutron density reached during the 22 Ne(α , n) 25 Mg irradiation. The effect of the above branchings on the abundances of 86,87 Sr as well as on the neutron-magic nuclei 86 Kr and 87 Rb during the 13 C-pocket and TP phases are discussed in Section B (Supporting Information).

The solar abundance of the neutron-magic isotope ¹⁴²Nd is affected by the branches at ¹⁴¹Ce and ¹⁴²Pr (partially open during TP), and decreases by ~15% with increasing the recommended ²²Ne(α , n)²⁵Mg rate by a factor of four.

While the solar abundances of 96 Mo, 170 Yb and 142 Nd are plausibly represented by the main component, the interpretation of solar 186 Os and 192 Pt is more problematic.

The studies carried out by Mosconi et al. (2010) and Fujii et al. (2010) have substantially increased the accuracy

of the 186 Os MACS (4.1%). The *s* abundance of 186 Os is mainly influenced by the branch at ¹⁸⁵W, while smaller variations are produced by the branch at $^{186}\mathrm{Re}$ (β decay rather constant at stellar temperatures). Although the halflife of ¹⁸⁵W is slightly sensitive to temperature and electron density ($t_{1/2}$ = 75.10 d decreases to 50 d at T_8 = 3; Takahashi & Yokoi 1987) the s abundance of 186 Os is dominated by the uncertainty of the theoretical MACS of ¹⁸⁵W. The present ¹⁸⁵W(n, γ) cross section overestimates the solar ¹⁸⁶Os abundance by 20–30%, hardly to be reconciled with the 8% uncertainty of the solar abundance (Lodders et al. 2009). The accuracy of the ¹⁸⁵W MACS recommended by KADoNiS (9%) could be largely underestimated (see Rauscher 2014), being based on an average among inverse (γ, n) reactions (Sonnabend et al. 2003; Mohr et al. 2004; Shizuma et al. 2005). In order to reproduce the solar abundance with our AGB models, we adopt a MACS for ¹⁸⁵W which is about 80% higher than recommended in KADoNiS.

Present calculations underestimate the solar ¹⁹²Pt abundance by $\sim 20\%$. The abundance of ¹⁹²Pt is mainly determined by the branch at 192 Ir. Similar to 186 Os, the *s* contribution of ¹⁹²Pt is also dominated by the uncertainty of the neutron capture channel rather than by the β -decay branch (slight reduction of the half-life of 192 Ir from 77.54 d to 55.33 d at $T_8 = 3$; Takahashi & Yokoi 1987). The MACS measurements on the Pt isotopes by Koehler & Guber (2013) included also a new calculation of the values for 192 Ir. The discrepancy is reduced by accounting of a 20% uncertainty of the theoretical 192 Ir MACS, which increases the 192 Pt sprediction to $\sim 85\%$. However, a 15% missing contribution scarcely agrees with the much improved accuracy of the 192 Pt MACS measured by Koehler & Guber (2013) (4%), and with an 8% solar uncertainty (Lodders et al. 2009). A more detailed theoretical analysis of the branch at ¹⁹²Ir would help to improve the ^{192}Pt *s*-prediction.

In Section B (Supporting Information), the uncertainties affecting the s predictions of 142 Nd, 186 Os and 192 Pt are analysed in detail.

While the *s* contribution of ¹⁹²Pt is marginally influenced by the ²²Ne(α , n)²⁵Mg uncertainty, the present *s* contributions to solar ⁹⁶Mo and ¹⁷⁰Yb better agree with our newly evaluated ²²Ne(α , n)²⁵Mg rate. However, the MACS of ¹⁷⁰Yb is affected by a non-negligible SEF correction (1.15 at 30 keV; KADoNiS) although its neutron capture cross section is well determined experimentally (see also Rauscher et al. 2011).

5.3 The s-only isotopes strongly sensitive to stellar temperature (and/or electron density) and neutron density

The β -decay rates of several unstable isotopes exhibit a strong dependence on temperature and electron density (Takahashi & Yokoi 1987). As anticipated in Section 5, the uncertainty affecting the stellar β -decay rate of a few branches may produce wide variations of the *s* predictions.

The branches at issue are 134 Cs (affecting the *s* contribution to solar 134 Ba), 151 Sm and 154 Eu (which influence the 152,154 Gd abundances), 176 Lu (making it an *s*-process thermometer rather than a cosmic clock), and 204 Tl (with consequences for the *s* contribution of 204 Pb).

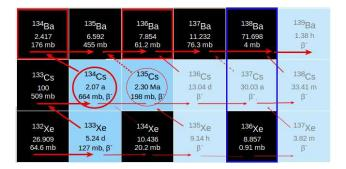


Figure 14. The same as Fig. 8, but for the *s* path close to the *s*-only isotopes ¹³⁴Ba and ¹³⁶Ba (red squares). The main branch point occurs at ¹³⁴Cs. The electron-capture (EC) channel of ¹³⁴Cs is negligible. The long-lived ¹³⁵Cs can be considered almost stable during the *s* process, and its radiogenic contribution to ¹³⁵Ba occurs after the TP-AGB phase (thick dashed arrow); the abundance of ¹³⁷Cs stored during TPs β^- decays to ¹³⁷Ba during interpulse periods (thin dashed arrow). The neutron-magic nuclei at N = 82 are indicated by a blue box.

5.3.1 The s-only pair $^{134,136}Ba$ (the branch at ^{134}Cs)

The production of the two *s*-only isotopes 134,136 Ba occurs via both neutron irradiations, in the 13 C pocket and during TPs.

Most of solar ¹³⁴Ba is produced in the ¹³C pocket, when the s path proceeds via ¹³²Xe and ¹³³Cs directly to ¹³⁴Ba, because the low neutron density does not allow neutron captures on ¹³³Xe and ¹³⁴Cs (Fig. 14). In this way the solar ¹³⁴Ba/¹³⁶Ba ratio would be overestimated by about a factor of two. The additional ²²Ne(α , n)²⁵Mg neutron burst partially activated during TP is essential to regulate the ^{134,136}Ba predictions in order to reproduce the solar abundances. The main component is expected to reproduce the s contribution of the s-only pair ¹³⁴Ba and ¹³⁶Ba so that ¹³⁴Ba:¹³⁶Ba = 1:1 within solar and nuclear uncertainties.

The dominant uncertainty affecting the ¹³⁴Ba/¹³⁶Ba ratio derives from the β^- -decay rate of ¹³⁴Cs: the terrestrial half-life of ¹³⁴Cs ($t_{1/2} = 2.07$ yr) is strongly reduced under stellar conditions (Takahashi & Yokoi 1987): it decreases by a factor of three at $T_8 = 1$ (0.67 yr) and by two orders of magnitude at $T_8 = 3$ (3.8 d). Note that λ^- (¹³⁴Cs) does not change with electron (or mass) density.

In previous AGB models (see filled circles in Fig. 5), we have adopted a constant β^- -decay rate for ¹³⁴Cs, which was based on a geometric average of the rates given by Takahashi & Yokoi (1987) at different temperatures over the convective pulse ($\lambda^{-}(^{134}\text{Cs}) = 1.6 \times 10^{-7} \text{ s}^{-1}$, $t_{1/2} = 50$ d; see Bisterzo et al. 2011; Liu et al. 2014). This value reproduces the solar ¹³⁴Ba/¹³⁶Ba ratio, and the predicted *s* contributions exceed the solar abundances of ¹³⁴Ba and ¹³⁶Ba by only 6 and 9%, respectively, well within the uncertainties quoted for the solar abundances (6% for Ba, 5% for Sm; Lodders et al. 2009) and for the MACS values of barium (3.2% at 30 keV; KADoNiS).

The strong temperature dependence of the half-life of 134 Cs is now considered by an improved treatment of the β -decay rate as a function of the temperature gradient within the TPs. The maximum temperature reached by a given AGB model at the bottom of the convective intershell rises from pulse to pulse. The convective TP itself is characterised

by a very large gradient in temperature and density, which decreases from $T_8 \sim 3$ and $\rho = 2 \times 10^4$ g/cm³ at the bottom of the advanced TP to $T_8 \sim 0.1$ and $\rho = 10$ g/cm³ in the top layers. Under these conditions, the ¹³⁴Cs half-life varies from 2 yr in the top layers of the convective TP (where no neutrons are available) down to 3.8 d in the region of highest neutron density at the bottom. Accordingly, the production of ¹³⁴Cs depends strongly on the locus inside the TP: for $T_8 \sim 3$ one finds $t_{1/2} = 3.8$ d, and at $N_n \sim 4 \times 10^9$ cm⁻³ only ~25% of the *s* flow bypasses ¹³⁴Ba. Slightly further outward, at $T_8 \sim 2.7$, neutrons are still produced via ²²Ne(α , n)²⁵Mg, but the half-life of ¹³⁴Cs has increased to 50 d: under these conditions, neutron captures dominate over β decays starting from $N_n \sim 10^9$ cm⁻³ ($f_n \sim 0.5$), and ¹³⁴Ba is more efficiently bypassed.

We have interpolated (with a cubic-spline method) the β^{-} decay rates given by Takahashi & Yokoi (1987) as a function of the stellar temperature in the range from $T_8 = 0.5$ to 5. The adopted rate results very close to that recommended by NETGEN⁷. ¹³⁴Cs is freshly produced in the thin bottom layers of the TP, but even in this hot environment ¹³⁴Cs has half-life of a few days, much larger than the turnover time, so that it is quickly brought to the outer and cooler layers of the TPs. Here, the ¹³⁴Cs half-life increases up to 2 yr, but the lack of neutrons does not allow further neutron captures and it decays into 134 Ba. Because a small amount of 134 Cs is converted to 135 Cs during the peak neutron density at the bottom of the TPs, 134 Ba is temporarily reduced (by $\sim 30\%$). The initial amount of ¹³⁴Ba is almost fully reestablished as soon as the neutron density decreases. Consequently, almost the entire s flow is directed towards 134 Ba, resulting in a large overestimation of solar 134 Ba (+30%).

This problem with the branching at ¹³⁴Cs can be somewhat relaxed if one considers the uncertainty in the temperaturedependent half-life. Goriely (1999) estimated a possible decrease of the decay rate by a factor of ~ 3 at $T_8 = 2 - 3$. Assuming twice that change as 2σ -uncertainty would reduce the overestimation of the solar 134 Ba (see *filled diamond* in Fig. 5). In this case, ¹³⁴Ba is largely depleted at the beginning of the advaced TPs (see, e.g., Fig. 15, which shows the temporal evolution of the isotopic abundances during the 15th TP in a 1.5 M_{\odot} model at half-solar metallicity). As the neutron density decreases, the β^- -decay channel is favoured and the ¹³⁴Ba abundance is increasing again (N_n) $\lesssim 2 \times 10^8 \text{ cm}^{-3}$; $f_n \leq 0.1$). About 76% of ¹³⁴Ba produced during the previous ¹³C pocket is restored at the tail of the neutron density. The resulting s contributions to ¹³⁴Ba and 136 Ba exceed the solar abundances by +12% and +9%, respectively. This may suggest that the stellar $^{134}\mathrm{Cs}\;\beta^-\mathrm{decay}$ rate by Takahashi & Yokoi (1987) has been overestimated. Further investigations on this topic are advised.

An additional important effect concerning the *s* predictions for the Ba isotopes derives from the ${}^{22}\text{Ne}(\alpha, n){}^{25}\text{Mg}$ rate. The above *s* contributions to ${}^{134}\text{Ba}$ and ${}^{136}\text{Ba}$ may be reduced to +4% and +2% with increasing the recommended ${}^{22}\text{Ne}(\alpha, n){}^{25}\text{Mg}$ rate by a factor of four (Test A).

A marginal impact on the $^{134,136}{\rm Ba}~s\mbox{-}{\rm predictions}$ derives from the branches at $^{133}{\rm Xe}$ and $^{135,136}{\rm Cs}.$ The short

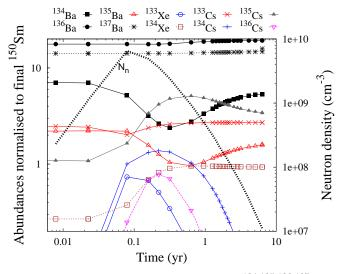


Figure 15. The same as Fig. 9, but for 134,135,136,137 Ba, 133,134 Xe and 133,134,135,136 Cs isotopic abundances.

half-life of ¹³³Xe ($t_{1/2} = 5.24$ d) does not allow efficient neutron captures (less than 2% of the *s* flow feeds ¹³⁴Xe).

Although the terrestrial half-life of the long-lived ¹³⁵Cs $(t_{1/2} = 2.3 \text{ Myr})$ is reduced by four orders of magnitude at $T_8 = 3$ (e.g., $t_{1/2} = 267$ yr at $\rho = 3000 \text{ g/cm}^3$; Takahashi & Yokoi 1987), it is practically stable compared to the 6 year timescale of the ²²Ne $(\alpha, n)^{25}$ Mg irradiation with a TP. Therefore, once the *s* flow feeds ¹³⁵Cs, it proceeds towards ¹³⁶Cs, and ¹³⁵Ba may be easily bypassed (see Fig. 15). The abundance of the long-lived ¹³⁵Cs stored during TPs β^- decays into ¹³⁵Ba at the end of the TP-AGB phase.

The *s* flow at ¹³⁶Cs ($t_{1/2} = 13.04$ d) continues mainly via β^- decay to ¹³⁶Ba, where the two *s* branches formed at ¹³⁴Cs join again. Accordingly, the *s* contribution to ¹³⁶Ba keeps increasing during the entire ²²Ne(α , n)²⁵Mg irradiation, thus enhancing the abundance from the previous ¹³C pocket by +10%.

The ¹³⁴Cs MACS has been estimated semi-empirically by Patronis et al. (2004), who provide a rather small uncertainty of 9% (KADoNiS), resulting in a ~2.5% variation of the ¹³⁴Ba abundance. The uncertainties of the theoretical MACS values of ¹³³Xe (KADoNiS) and ^{136,137}Cs (Patronis et al. 2004) are presently estimated between 30 and 50%, but have almost no impact (<2%) on ^{134,136}Ba.

5.3.2 Additional branches strongly sensitive to stellar temperature (and/or electron density) and neutron density

A few branches behave as thermometers of the s process in AGB stars because their β -decay rates deeply rise (or drop) with the large temperature and electron density gradients that characterise a convective TP (Takahashi & Yokoi 1987). In a few cases, this β -decay behaviour is responsible for crucial uncertainties.

Similar to the way 134 Cs affects the *s* contribution to 134 Ba, the decay rates of 151 Sm and 154 Eu depend strongly on temperature and electron density during TPs with corresponding consequences for the *s* abundances of 152 Gd and

¹⁵⁴Gd, respectively.

The *s* predictions to ^{152,154}Gd have been improved by including in AGB models an appropriate treatment of the nearby β -decay rates over the full convective TPs (see *filled diamonds* in Fig. 5): about 85% and 92% of solar ¹⁵²Gd and ¹⁵⁴Gd are produced by AGB stars. According to Goriely (1999) both rates may vary up to a factor of three at $T_8 = 3$. This would produce an extreme impact on the ¹⁵²Gd *s*-prediction (up to a factor of 2), and up to 10-15% variations of the ¹⁵⁴Gd *s*-contribution. The dominant effect of the ¹⁵¹Sm half-life prevents the *s* contribution to solar ¹⁵²Gd from being accurately assessed. Additional uncertainties may derive from the ¹⁵¹Sm and ¹⁵⁴Eu MACS (see Rauscher et al. 2011).

Certainly, the *s* predictions of the above isotopes are largely influenced by the uncertainties of the 22 Ne(α , n) 25 Mg rate. A detailed analysis of these aspects is given in Section B (Supporting Information).

Two other isotopes are worth mentioning, where the AGB contributions depend strongly on temperature: the long-lived 176 Lu (more properly classified as an *s*-process thermometer rather than a cosmic clock), and 204 Tl (which regulates the *s* contribution of solar 204 Pb).

At present, the discrepancy between experimental data and the astrophysical treatment of the branch at 176 Lu remains to be solved (Heil et al. 2008c; Mohr et al. 2009; Cristallo et al. 2010). The solution may be found in the nuclear coupling scheme between thermally populated levels in 176 Lu (Gintautas et al. 2009; Dracoulis et al. 2010; Gosselin et al. 2010). Besides the branch at 176 Lu, the 22 Ne(α , n) 25 Mg rate and the SEF estimate of the 176 Hf mACS are directly influencing the predicted 176 Lu/ 176 Hf ratio.

Although the MACS of ^{204}Pb is accurately known (3%), the present $^{204}\text{Pb}~s$ prediction is jeopardised by the uncertainty of the theoretical ^{204}Tl neutron capture cross section and by the evaluation of its stellar β^- -decay rate (~10% variations). An additional 10% uncertainty from the solar Pb abundance (Lodders et al. 2009) has to be considered as well.

The impact of the present uncertainties is discussed in Section B (Supporting Information).

5.4 The s-only isotopes mainly sensitive to stellar temperature (and electron density)

The branches at issue are 179 Hf (responsible for the *s* contribution to 180 Ta^m; see, e.g., Käppeler et al. 2004; Wisshak et al. 2004), 164 Dy (which produced about half of solar amount of the proton-rich isotope 164 Er; Jaag & Käppeler 1996), and 128 I (which regulates the *s* production to 128 Xe, Reifarth et al. 2004).

Because of their low sensitivity to the neutron density, the branches at ¹⁸⁰Ta^m and ¹²⁸I have provided information on the convective mixing time scale. However, the large uncertainties of the β -decay rates of the respective branch point nuclei have led to problems in the interpretation of the branchings towards ¹⁶⁴Er and ¹⁸⁰Ta^m.

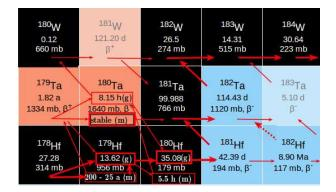


Figure 16. The same as Fig. 8, but for the *s* path close to $^{180}\text{Ta}^{\text{m}}$. During the $^{13}\text{C}(\alpha, \text{ n})^{16}\text{O}$ neutron irradiation ^{179}Hf is stable and the *s* path follows the thick red lines; during $^{22}\text{Ne}(\alpha, \text{ n})^{25}\text{Mg}$ neutron burst (thin red lines) the isomeric state of ^{179}Hf becomes unstable (with half-life strongly temperature dependent; (Takahashi & Yokoi 1987)), allowing the branch of the *s* flow towards ^{179}Ta , and the stable $^{180}\text{Ta}^{\text{m}}$. The long-lived ^{182}Hf ($t_{1/2} = 8.9 \text{ Myr}$) can be considered almost stable during the *s* process, and its radiogenic contribution to ^{182}Ta occurs after the TP-AGB phase (red dashed-thick line).

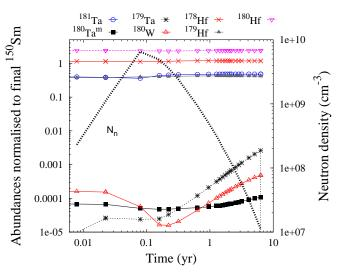


Figure 17. The same as Fig. 9, but for the isotopic abundances of 180 Ta^m, 179,181 Ta, 180 W and 178,179,180 Hf.

5.4.1 The s contribution to 180 Ta^m (the branches at 179 Hf, 179 Ta and 180 Hf)

In the solar system, ¹⁸⁰Ta occurs only in its stable isomer $(t_{1/2} > 10^{15} \text{ yr})$. ¹⁸⁰Ta^m is the rarest stable isomer in Nature and constitutes 0.012% of solar Ta. The ground state of ¹⁸⁰Ta is unstable and decays with a half-life of 8.15 h by β^- and β^+ emission to ¹⁸⁰W and ¹⁸⁰Hf, respectively.

The origin of ¹⁸⁰Ta^m has been a challenge for years. Being proton-rich, the expected contributions from $p(\gamma)$ - and ν p-processes have been largely investigated (e.g, Rayet et al. 1995; Rauscher et al. 2002; Heger et al. 2005). As illustrated in Fig. 16, the *s* flow is bypassing ¹⁸⁰Ta^m because ^{179,180}Hf are stable during the ¹³C(α , n)¹⁶O irradiation. At the higher temperatures during TPs, however, higher lying nuclear states in ¹⁷⁹Hf and ¹⁸⁰Hf are thermally populated, opening two branches towards ¹⁸⁰Ta^m: (i) via β^- decay of the thermally populated ¹⁷⁹Hf state at 214 keV, which β^- decays to ¹⁷⁹Ta and produces ¹⁸⁰Ta^m via neutron captures, and (ii) via the ¹⁷⁹Hf partial neutron capture cross section towards the weakly populated ¹⁸⁰Hf isomer, which β^- decays quickly to ¹⁸⁰Ta^m.

Several studies have been dedicated to the *s*-process nucleosynthesis of $^{180}\text{Ta}^{\text{m}}$ (e.g., Nemeth et al. 1992; Käppeler et al. 2004; Wisshak et al. 2004, 2006b; Mohr et al. 2007).

Briefly, about half of the s contribution to $^{180}\text{Ta}^{\text{m}}$ is produced via the branch at 179 Hf^m. At $T_8 = 3$, the 179 Hf halflife becomes sensitive to temperature and electron density (e.g., $t_{1/2}$ from 85 to 25 yr; Takahashi & Yokoi 1987), feeding ¹⁷⁹Ta in small amounts. Neutron captures on ¹⁷⁹Ta are dominating over the small β^+ decay back to 179 Hf (the terrestrial ¹⁷⁹Ta half-life increases by a factor of two at TP temperature), producing mainly ¹⁸⁰Ta^g, which β^+ - and $\beta^$ decays into ¹⁸⁰Hf and ¹⁸⁰W, respectively. This channel yields about 5% of the solar *p*-rich 180 W. A minor amount of 179 Ta (IR = 0.04) feeds the stable isomer ¹⁸⁰Ta^m, contributing 44% of its solar abundance. At the end of the TP, the residual ¹⁷⁹Ta abundance β^+ decays to its stable Hf isobar (Fig. 17). An additional 39% s contribution to ¹⁸⁰Ta^m derives from the β^- decay of ¹⁸⁰Hf^m. The production of the ¹⁸⁰Hf^m isomeric state is weak: only ${\sim}1.3\%$ of the total $^{179}{\rm Hf}$ MACS feeds ${}^{180}\text{Hf}^{\text{m}}$ (at 30 keV $\sigma[{}^{179}\text{Hf}(n, \gamma){}^{180}\text{Hf}] = 922 \pm 8$ mbarn; $\sigma[^{179}\text{Hf}(n, \gamma)^{180}\text{Hf}^{m}] = 11.4 \pm 0.6$ mbarn; KADo-NiS). ¹⁸⁰Hf^m has short half-life ($t_{1/2} = 5.5$ h), and decays directly to ¹⁸⁰Ta^m. This contribution is independent of temperature and is completely determined by the partial cross section to ¹⁸⁰Hf^m.

The final s abundance of 180 Ta^m is largely sensitive to temperature and electron density (Takahashi & Yokoi 1987), and needs to be properly evaluated by accounting of the temperature and density gradients over the convective He flashes. Belič et al. (1999, 2002) carried out a photoactivation experiment of ¹⁸⁰Ta^m to study the probability for connecting isomer and ground state in ¹⁸⁰Ta via thermally induced transitions to higher lying mediating states. Whereas the direct internal decay of the isomer to the ground state is highly forbidden by selection rules, thermal excitations of such mediating states are allowed under stellar conditions. They found that the two states are fully thermalised at $T_8 = 3$: thus, ¹⁸⁰Ta^m should be destroyed in the bottom layers of the advanced TPs, where such temperatures are reached. Instead, the fast convective mixing (of the order of a few hours) occurring during TP prevents the destruction of 180 Ta^m (see Fig. 17).

Starting from Wisshak et al. 2004)(2001,and Käppeler et al. (2004), our AGB models account for the thermally induced destruction of ¹⁸⁰Ta^m obtained by the photoactivation measurement by Belič et al. (1999, 2002), by following the strong half-life variation with temperature and density gradients together with convective mixing at each TP. This method firstly pointed out that ¹⁸⁰Ta^m receives a dominant contribution from the main component, increasing the previous estimate from $\sim 49\%$ (Arlandini et al. 1999) to $\sim 80\%$ (Käppeler et al. 2004; Wisshak et al. 2004). In addition, it provides information on the convective turnover time during He-shell flashes, and underlines that temperature gradient and neutron freezeout effects are not sufficient to analyse the abundances of such peculiar isotopes correctly.

The main component reproduces about 83% of solar 180 Ta^m (see *filled circle* in Fig. 5). This prediction is affected by a number of uncertainties, however. Therefore, the fraction of ~20%, which have to be contributed by other sources, could well be significantly larger.

In order to improve the estimated s contribution to ¹⁸⁰Ta^m, we have included the same treatment to the ¹⁷⁹Ta β^+ -decay and ¹⁷⁹Hf β^- -decay rates over the full convective zone. The s contribution to ¹⁸⁰Ta^m is reduced from ~83% to ~68% (see *filled diamond* in Fig. 5). This value remains strongly sensitive to the uncertain β -decay rate of ¹⁷⁹Hf estimated by Goriely (1999) who suggested that the ¹⁷⁹Hf β^- -decay rate may decrease by a factor of three, resulting in a strong impact on the contribution to solar ¹⁸⁰Ta^m (-30%). The smaller ¹⁷⁹Ta β^+ -decay uncertainty estimated by Goriely (1999) does not affect ¹⁸⁰Ta^m.

As a consequence, AGB stars remain to be the major nucleosynthesis sites for ¹⁸⁰Ta^m, but leave a larger fraction for abundance contributions by other processes.

In light of this result, we suggest that an investigation of the ¹⁷⁹Hf half-life under stellar conditions would be important in order to assess the contribution to ¹⁸⁰Ta^m from AGB stars more reliably.

We examine additional uncertainties associated to the $^{180}\mathrm{Ta}^{\mathrm{m}}$ s prediction. Although the $^{180}\mathrm{Ta}^{\mathrm{m}}$ MACS is rather well known with 6.8% uncertainty (1465 \pm 100 mbarn at 30 keV; Wisshak et al. 2004), it is affected by a non negligible stellar enhancement factor (SEF = 0.87 at 30 keV; KADoNiS). Moreover, the $^{179}\mathrm{Ta}$ MACS is only estimated theoretically with $\sim 30\%$ uncertainty (1334 \pm 422 at 30 keV; KADoNiS), producing $\sim 10\%$ variations of the $^{180}\mathrm{Ta}^{\mathrm{m}}$ s abundance.

Finally, the ¹⁸⁰Ta^m s-prediction decreases by ~12% with increasing the ²²Ne(α , n)²⁵Mg rate by a factor of four (see Table A1, Supporting Information).

5.4.2 Updated s contributions to ^{182}W and the short-lived ^{182}Hf

The s and r process contributions to solar ^{182}W and ^{182}Hf are mainly regulated by the branch at ¹⁸¹Hf (see Fig. 16). Present AGB predictions marginally produce the short-lived 182 Hf ($t_{1/2} = 8.9$ Myr), because the terrestrial half-life of ¹⁸¹Hf is strongly reduced during TPs (from $t_{1/2} = 42.39$ d to 1.26 d at $T_8 = 3$; Takahashi & Yokoi 1987) and the s path mainly feeds 182 W. We estimate that 65% of solar 182 W is synthesised by the main component (see Table A.1, Appendix A, Supporting Information), which corresponds to a residual 35% r contribution, in agreement with previous calculations by Wisshak et al. (2006b) and Vockenhuber et al. (2007). This value includes the radiogenic contribution of ¹⁸²Hf at the end of the TP-AGB phase. Indeed, no β -decay occurs during TPs because the decrease of the $^{182}\mathrm{Hf}$ half-life is not sufficient to compete with neutron captures $(t_{1/2} =$ 22 yr at $T_8 = 3$; Takahashi & Yokoi 1987).

Lugaro et al. (2014a) have recently demonstrated that the present AGB contributions to 182 Hf and 182 W have so far been underestimated. Starting from the experimental work by Bondarenko et al. (2002), who did not find any evidence for the existence of the 181 Hf levels responsible for the strong

enhancement of the β -decay rate (at 68 keV, 170 keV, and 298 keV), Lugaro et al. (2014a) argued that the terrestrial $\beta\text{-decay}$ rate of $^{181}\mathrm{Hf}$ remains rather unchanged in stellar condition. This favours the neutron capture channel towards 182 Hf, which increases the abundance of 182 W after the TP-AGB phase. By assuming a constant ¹⁸¹Hf β -decay rate, we find a negligible r contribution to solar ^{182}W , which would be fully produced by AGBs. On the other hand, Lugaro et al. (2014a) estimated a new ¹⁸¹Hf β -decay rate by removing the 68 keV level (see their Fig. S2; top panel, blue line). By including this value in our calculations, the scontribution of 182 W increases from 65% to 80%, reducing the r component by a factor of two. The lower limit given by the authors (obtained by removing the three levels; top panel, red line) further increases the solar s abundance of 182 W to 86%. The 182 W s prediction shows -3% variations within the 22 Ne $(\alpha, n)^{25}$ Mg rate uncertainties.

This result is of great relevance to the chronometry of the early solar system (see Wasserburg et al. 2006 for a review on short-lived isotopes), or in presolar stardust grains (Avila et al. 2012).

In addition, it provides another key to explain the apparent anomaly in the *r*-process residuals at A = 182, together with the uncertainty associated to the neutron capture cross sections advanced by Vockenhuber et al. (2007).

5.4.3 Additional branches mainly sensitive to stellar temperature (and/or electron density)

Similarly to ¹⁸⁰Ta^m, also the *p*-rich isotope ¹⁶⁴Er receives a dominant contribution from the *s* process owing to the activation of the branch at ¹⁶³Dy (which becomes unstable in stellar environment).

About 80% of solar ¹⁶⁴Er is produced during TPs (*filled circle* in Fig. 5). This value rises to 87% by including an improved treatment of the β -decay rates of nearby unstable isotopes over the convective TPs (see *filled diamond* in Fig. 5). Unfortunately, the *s* contribution to ¹⁶⁴Er can not be accurately assessed, being largely sensitive to the competition between the β^- and β^+ -decay rates of ¹⁶⁴Ho, and in particular to the uncertainty of the ¹⁶⁴Ho β^- -decay rate estimated under stellar conditions (10–20%). We discuss in Section B (Supporting Information) the main uncertainties affecting the *s* contribution to ¹⁶⁴Er.

Reifarth et al. (2004) provided a test for the convective mixing time scale during TPs, by examining the branch at 128 I, which regulates the production of the *s*-only pair 128,130 Xe. The *s* predictions of 128,130 Xe exhibit a weak dependence on neutron density owing to the short half-lives of ¹²⁷Te $(t_{1/2} = 9 \text{ h})$ and ¹²⁸I $(t_{1/2} = 25 \text{ min})$, and the competition between ¹²⁸I β -decay and electron captures may constrain the convective mixing timescale during the He shell flash. While the β^- -decay channel of ¹²⁸I shows only a weak dependence on temperature, the electron capture rate is strongly temperature-dependent: from $t_{1/2}(EC) \sim 6$ h at $T_8 = 0.5$ up to ~ 8 d at $T_8 = 3$. By assuming a sufficiently short turnover mixing timescale, the ¹²⁸I produced via neutron captures in the hot bottom layers of the TP is promptly brought to the cooler external layers of the convective zone, allowing a partial activation of the EC channel with the result that ~ 5 to 6% of the *s*-process flow is by passing ¹²⁸Xe. The corresponding s predictions for 128 Xe and 128 Xe are in

agreement with the 128,130 Xe ratio observed in SiC grains and confirm the results of Reifarth et al. (2004), (see Section B, Supporting Information). The 128,130 Xe *s*-predictions are rather well determined, because the branching is completely regulated by the decay of 128 I, so that the influence of uncertain theoretical MACS values of nearby unstable isotopes is negligible at stellar temperatures.

6 SUMMARY AND CONCLUSIONS

Despite a Galactic chemical evolution model would provide a more realistic description of the abundances observed in the solar system, the main component is still a useful tool to investigate the *s*-process nucleosynthesis of nuclei with atomic mass between 90 and 204.

We have studied the major uncertainties affecting the nuclear network. The analysis has been carried out with the most recent neutron capture cross sections and with updated solar abundance data.

We have examined the impact of the present uncertainties of the two neutron sources operating in AGB stars, the ${}^{13}C(\alpha, n){}^{16}O$ and ${}^{22}Ne(\alpha, n){}^{25}Mg$ reactions, focusing on the *s*-only isotopes sensitive to the most important branch points of the main component.

The overall s distribution of isotopes heavier than A~ 90 shows negligible variations (up to ~1%) by changing the ${}^{13}C(\alpha, n){}^{16}O$ rate by about factor of two. Only the two neutron-magic nuclei ⁸⁶Kr and ⁸⁷Rb are influenced by the $^{13}C(\alpha, n)^{16}O$ neutron irradiation, because of the marginal activation of the branch at ⁸⁵Kr. Note, however, that in the AGB models we adopt to reproduce the solar main component (M = 1.5 and 3 M_{\odot} at half solar metallicity), the ¹³C abundance in the pocket is exhausted radiatively during the interpulse period (only a negligible amount of ^{13}C is engulfed in the subsequent TP). Thus, our AGB models do not experience a partial convective burning of ^{13}C during the first TPs, which could affect the production of a few neutron-rich isotopes (e.g., $^{86}\mathrm{Kr}$ and $^{87}\mathrm{Rb},$ or $^{96}\mathrm{Zr}$ as well, see Cristallo et al. 2006). The new measurement by La Cognata et al. (2013) suggests that the ${}^{13}C(\alpha, n){}^{16}O$ rate adopted in our models should be increased by 40%, rather than decreased. In this case, the convective $^{13}\mathrm{C}$ burning during TPs is significantly reduced.

However, beside the undeniable progress made by means of indirect measurements (La Cognata et al. 2013), the existence of a sub-threshold state makes the evaluation of the rate at astrophysical energies still uncertain. A further increase of this rate would likely have marginal consequences on the main component, a substantial reduction may increase the amount of ¹³C engulfed in the convective pulse and burned at relatively high temperature.

The present uncertainty of 22 Ne $(\alpha, n)^{25}$ Mg (e.g., Käppeler et al. 1994; Jaeger et al. 2001; Longland et al. 2012) mainly influences the isotopes close to and within the branchings of the *s* path.

We have provided new evaluated values of the 22 Ne(α , n)²⁵Mg and 22 Ne(α , γ)²⁶Mg rates that account for all known and potential resonances as well as all nuclear data available. In the temperature range of AGB stars ($T_8 = 2.5$ –3), the recommended 22 Ne(α , n)²⁵Mg value is about a factor of two lower than that adopted in our models so far, while the recommended 22 Ne $(\alpha, \gamma)^{26}$ Mg rate is essentially unchanged. The recommended rates are in agreement within the errors with the recent values presented in literature (Jaeger et al. 2001; Longland et al. 2012).

However, the $^{22}\mathrm{Ne}(\alpha, \mathbf{n})^{25}\mathrm{Mg}$ and $^{22}\mathrm{Ne}(\alpha, \gamma)^{26}\mathrm{Mg}$ rates are mainly based on the knowledge of the 832 keV resonance. As discussed for the $^{13}\mathrm{C}(\alpha, \mathbf{n})^{16}\mathrm{O}$ neutron source, the presence of unknown low-energy states, which have been identified in several indirect experiments, makes the $^{22}\mathrm{Ne}(\alpha, \mathbf{n})^{25}\mathrm{Mg}$ and $^{22}\mathrm{Ne}(\alpha, \gamma)^{26}\mathrm{Mg}$ recommended values uncertain at stellar energy. A direct determination of these reaction rates at temperatures below the present experimental limits will shed light on the actual efficiency of the AGB neutron sources. Because the available low-energy measurements were mainly limited by a significant neutron background, deep underground laboratories are the most promising places to plan future experimental investigations on the two AGB neutron sources (LUNA, DIANA).

For this reason we have analysed the solar main component within a more cautious range of uncertainty, corresponding to variations by a factor of four starting from our recommended 22 Ne $(\alpha, n)^{25}$ Mg rate.

Major variations are shown by the *s*-only nuclides close to the branchings, which are most sensitive to neutron density as 96 Mo, 142 Nd, and 170 Yb (due to the branch points at 95 Zr, 141 Ce, 170 Tm), 134 Ba and 152 Gd (which also depend on the 134 Cs and 151 Sm half-lives, respectively, both strongly reduced in stellar environments), and 176 Lu (affected by the contribution of isomeric mediating states, see Mohr et al. 2009).

In low mass AGB stars (which are the major contributors to the solar *s* abundances; Travaglio et al. 2004; Bisterzo et al. 2014), the ²²Ne(α , γ)²⁶Mg reaction is not efficiently activated during TPs owing to the rather small temperature reached at the bottom of the advanced convective He flashes. Thus, the competition between ²²Ne(α , γ)²⁶Mg and ²²Ne(α , n)²⁵Mg reactions is marginal and does not influence the solar *s* distribution.

A larger impact of the ²²Ne(α , γ)²⁶Mg and ²²Ne(α , n)²⁵Mg rates is expected from intermediate AGB stars, where the ²²Ne(α , n)²⁵Mg is the major neutron source, or from lowmetallicity AGB models. The study of these models provides information about the *s*-process nucleosynthesis in, e.g., globular clusters, dwarf galaxies, intrinsic or extrinsic peculiar stars showing *s* enhancement. To this purpose, we have analysed the rate uncertainties in a 3 M_{\odot} model at [Fe/H] = -1 and a half-solar metallicity 5 M_{\odot} model chosen as representative of an extended range of AGB stars.

The status of the (n, γ) stellar cross sections has been significantly improved in the last decade, with accuracies of less than 5% for a number of isotopes in the mass region 120 < A < 180. On the other hand, the accuracy of neutron capture and β -decay rates of isotopes that act as important branching points of the *s* path plays a crucial role in the production of a few *s*-only nuclides. First, because the MACS of unstable isotopes are barely accessible to direct measurements, only theoretical estimates (with large uncertainty) are available in most cases. Second, because the stellar β -decay rates are poorly known for branch point nuclei, in particular if they are extremely sensitive to temperature and electron density. Moreover, Rauscher et al. (2011) and Rauscher (2012) highlighted that the (experimentally measured) ground state cross section may constitute only a minor fraction of the MACS. Thus, the theoretical uncertainties associated to the MACS may be in a few cases underestimated (note that Rauscher et al. 2011 provide upper limits of MACS uncertainties; specific theoretical investigations carried out individually for each nucleus are strongly needed for a few isotopes⁸).

In this study, we have discussed the present major nuclear uncertainties that affect the *s*-only isotopes. We have distinguished the *s*-only nuclei in different classes, according to the type of information that can be deduced from their abundances with respect to the physical conditions in AGB stars: unbranched nuclides (useful to constrain the *s* distribution), isotopes mainly affected by neutron density, and isotopes strongly sensitive to temperature and electron density (which help to address the characteristics of stellar models). For each class, the specific problems and suggestions for a possible improvement are given. We suggest that an investigation of the β -decay rates as a function of the stellar environment would be important for ¹³⁴Cs, ¹⁵¹Sm, ¹⁷⁹Hf, and ¹⁶⁴Ho in order to improve the *s* contributions of ¹³⁴Ba, ¹⁵²Gd, ¹⁸⁰Ta^m, and ¹⁶⁴Er.

In conclusion, we find that the solar main component may still reproduce the *s*-only isotopes within the present uncertainties.

ACKNOWLEDGMENTS

We are indebted to I. Dillmann and T. Rauscher for sharing information concerning the nuclear network and the theoretical analysis that significantly improved the present discussion in many ways.

This work has been supported by JINA (Joint Institute for Nuclear Astrophysics, University of Notre Dame, IN) and by KIT (Karlsruhe Institute of Technology, Karlsruhe, Germany).

REFERENCES

- Abia, C., Domínguez, I., Gallino, R., et al. 2002, ApJ, 579, 817
- Anders E., Grevesse N., 1989, GCA, 53, 197
- Angulo, C., Arnould, M., Rayet, M., et al. 1999, Nucl. Phys. A, 656, 3
- Aoki W., Ryan, S. G., Iwamoto, N., et al. 2003, ApJ, 592, L67
- Arcones, A., & Thielemann, F.-K. 2013, J. Phys. G: Nucl. Part. Phys., 40, 013201
- Arlandini, C., Käppeler, F., Wisshak, K., Gallino, R., Lugaro, M., Busso, M., Straniero, O. 1999, ApJ, 525, 886
- Arnett, W. D., Thielemann, F.-K. 1985, ApJ, 295, 589
- Avila, A. N., Lugaro, M., Ireland, T. R., et al. 2012, ApJ, 744, 49

 $^{^8}$ Specific cases are $^{134}\rm{Cs},\,^{151}\rm{Sm}$ and $^{154}\rm{Eu},\,^{164}\rm{Ho},\,^{179}\rm{Hf},\,^{185}\rm{W},\,^{192}\rm{Ir},$ in order to improve the s contributions of $^{134}\rm{Ba},\,^{152,154}\rm{Gd},\,^{164}\rm{Er},\,^{180}\rm{Ta}^m,\,^{186}\rm{Os},\,^{192}\rm{Pt},$ as well as $^{160}\rm{Dy},\,^{164}\rm{Er},\,^{170}\rm{Yb},\,^{176}\rm{Hf},\,^{180}\rm{Ta}^m,$ which are directly influenced.

- Bao, Z. Y., Beer, H., Käppeler F., Voss, F., Wisshak, K. 2000, Atomic Data & Nuclear Data Tables, 76, 70
- Beer, H., and Macklin, R. L., 1985, Phys. Rev. C, 32, 738
- Belič, D., Arlandini, C., Besserer, J., et al., 1999, Phys. Rev. Lett., 83, 5242
- Belič, D., Arlandini, C., Besserer, J., et al., 2002, Phys. Rev. Lett., 65, 035801
- Best, J., Stoll, H., Arlandini, C., et al. 2001, Phys. Rev. C, 64, 015801
- Bisterzo, S., Gallino, R., Straniero, O., Cristallo, S., Käppeler F., 2010, MNRAS, 404, 1529
- Bisterzo, S., Gallino, R., Straniero, O., Cristallo, S., Käppeler F., 2011, MNRAS, 418, 284
- Bisterzo, S., Travaglio, C., Gallino, R., Wiescher, M., Käppeler F., 2014, ApJ, submitted
- Bondarenko, V., Berzins, J., Prokofjevs, P., et al. 2002, Nucl. Phys. A, 709, 3
- Bosch, F., Faestermann, T., Friese, J., et al. 1996, Phys. Rev. Lett., 77, 5190
- Busso, M., Lambert, D. L., Beglio, L., Gallino, R., Raiteri, C. M., Smith, V. V. 1995, ApJ, 446, 775
- Busso, M., Gallino, R., & Wasserburg, G. J. 1999, ARA&A, 37, 239
- Busso, M., Gallino, R., Lambert, D. L., Travaglio, C., Smith, V. V. 2001, ApJ, 557, 802
- Busso, M., Palmerini, S., Maiorca, E., Trippella, O., Magrini, L., & Randich, S. 2012, 12th Symposium on Nuclei in the Cosmos, August 5 - 12, Cairns, Australia, 20
- Caughlan, G. R., & Fowler, W. A. 1988, At. Data Nucl. Data Tables, 40, 283
- Chiaveri, E., Calviani, M., Vlachoudis, V. et al. 2012, EPJ Web of Conferences 21, 03001
- Chieffi, A., Limongi, M. 2013, ApJ, 764, 21
- Clayton, D. D., & Rassbach, M. E. 1967, ApJ, 148, 69
- Clayton, D. D., & Ward, R. A. 1974, ApJ, 193, 397
- Cosner, K., Iben, I. I, & Truran, J. W. 1980, ApJ, 238, L91
- Costantini, H., Formicola, A., Imbriani, G., Junker, M.,
- Rolfs, C., Strieder, F. 2009, Rep. Prog. Phys. 72, 086301
 Cristallo, S., Gallino, R., Straniero, O., Piersanti, L., Domínguez, I., 2006, Mem. S.A.It. 77, 774
- Cristallo, S., Straniero, O., Gallino, R., Piersanti, L., Domínguez, I., Lederer, M. T., 2009, ApJ, 696, 797
- Cristallo, S., Piersanti, L., Gallino, R., Straniero, O., Käppeler, F., Domínguez, I., Mohr, P., 2010, Journal of Physics: Conference Series, 202, 012033
- Cristallo, S., Piersanti, L., Straniero, O., Gallino, R., Domínguez, I., Abia, C., Di Rico, G., Quintini, M., Bisterzo, S., 2011, ApJS, 197, 17
- Cyburt, R. H., Amthor, A. M., Ferguson, R., et al. 2010, ApJSS, 189, 240
- deBoer, R. J., Wiescher, M., Görres, J., Longland, R., Iliadis, C., Rusev, G., Tonchev, A. P. 2010, Phys. Rev. C, 82, 025802
- Denker, A., Drotleff, H. W., Grosse, M., et al. 1995, AIP, 327, 255
- Denissenkov, P. A., & Tout, C. A. 2003, MNRAS, 340, 722
- De Smedt, K., Van Winckel, H.,Kamath, D., Karakas, A. I., Siess, L., Goriely, S., Wood, P. 2014, A&A, 563, 5
- Doherty, C. L., Gil-Pons, P., Lau, H. H. B., Lattanzio, J. C., Siess, L. 2014, MNRAS, 437, 195
- Domingo-Pardo, C., Abbondanno, U., Aerts, G., et al. 2007, Phys. Rev. C, 75, 015806

- Dracoulis, G. D., Kondev, F. G., Lane, G. J., et al. 2010, Phys. Rev. C, 81, 011301R
- Doll, C., Borner, H., Jaag, S., & Käppeler, F. 1999, Phys. Rev. C, 59, 492
- D'Orazi, V., Lugaro, M., Campbell, S. W., Bragaglia, A., Carretta, E., Gratton, R. G., Lucatello, S., D'Antona, F. 2013, ApJ, 776, 59
- Drotleff, H. W., Denker, A., Knee, H., et al. 1993, ApJ, 414, 735
- Frischknecht, U., Hirschi, R., Thielemann, F.-K., 2012, A&A, 538, L2
- Frost, C.A., Lattanzio, J. C. 1996, ApJ, 473, 383
- Fujii, K., Mosconi, M., Mengoni, A. et al. 2010, Phys. Rev. C, 82, 015804
- Gallagher, A. J., Ryan, S. G., Hosford, A., García Pérez, A. E., Aoki, W., Honda, S. 2012, A&A, 538, 118
- Gallino, R., Arlandini, C., Busso, M., Lugaro, M., Travaglio, C., Straniero, O., Chieffi, A., Limongi, M. 1998, ApJ, 497, 388
- Giesen, U., Browne, C. P., Görres, J., et al. 1993, Nuclear Physics A, 561, 95
- Gintautas, V., Champagne, A. E., Kondev, F. G., Longland, R., 2009, Phys. Rev. C, 80 015806
- Gonzalez, G. 2014, MNRAS 443, L99
- Gosselin, G., Morel, P., & Mohr, P., 2010, Phys. Rev. C, 81, 055808
- Goriely, S., 1999, A&A, 342, 881
- Goriely, S., Siess, L. 2004, A&A, 421, L25
- Guandalini, R., & Cristallo, S. 2013, A&A, 555, 120
- Guo B., Li, Z. H., Buntain, J., et al. 2012, ApJ, 756, 193
- Hansen, C. J., Andersen, A. C., Christlieb, N. 2014, A&A, 568, 47
- G. Hale, G. 1997, Nucl. Phys. A, 621, 177
- Hayakawa, T., Shizuma, T., Kajino, T., Chiba, S., Shinohara, N., Nakagawa, T., Arima, T., 2005, ApJ, 628, 533
- Heger, A., Kolbe, E., Haxton, W. C., Langanke, K., Martinez-Pinedo, G., Woosley, S. E. 2005, Phys. Lett. B, 606, 258
- Heil, M., Käppeler, F., Uberseder, E., Gallino, R., Bisterzo, S., Pignatari, M., 2008a, Phys. Rev. C, 78, 025802
- Heil, M., Detwiler, R., Azuma, R. E., et al. 2008b, Phys. Rev. C, 78, 025803
- Heil, M., Winckler, N., Dababneh, S., et al. 2008c, ApJ, $673,\,434$
- M. Heil, M., Juseviciute, A., Käppeler, F., Gallino, R., Pignatari, M., Uberseder, E., 2009, PASA, 26, 243
- Heil, M., Plag, R., Uberseder, E., et al. 2014, Phys. Rev. C, 90, 5804
- Herwig, F., Blöcker, T., Schönberner, D., El Eid, M. 1997, A&A, 324, L81
- Herwig F. Langer N., Lugaro M., 2003, ApJ, 593, 1056
- Herwig, F. 2004, ApJ, 605, 425
- Herwig, F., 2005, ARA&A, 43, 435
- Iben, I. J., Renzini, A. 1983, ARA&A, 21, 271
- Ivans, I. I., Sneden, C., Gallino, R., Cowan, J. J., Preston, G. W. 2005, ApJ, 627, 1450
- Jaag, S., & Käppeler, F. 1996, ApJ, 464, 874
- Jaeger, M., Kunz, R., Mayer, A., Hammer, J. W., Staudt, G., Kratz, K. L., Pfeiffer, B. 2001, Phys. Rev. Lett., 87, 202501
- Johnson, E. D., Rogachev, G. V., Mukhamedzhanov, A. M., et al. 2006, Phys. Rev. Lett., 97, 192701

- Jung, M., Bosch, F., Beckert, H., et al. 1992, Phys. Rev. Lett., 69, 2164
- Käppeler, F., Beer, H., & Wisshak, K. 1989, Rep. Prog. Phys., 52, 945
- Käppeler, F., Wiescher, M., Giesen, U., Goerres, J., Baraffe, I., El Eid, M., Raiteri, C. M., Busso, M., Gallino, R., Limongi, M., Chieffi, A. 1994, ApJ, 437, 396
- Käppeler, F., Arlandini, C., Heil, M., et al. 2004, Phys. Rev. C, 69, 055802
- Käppeler, F., Gallino, R., Bisterzo, S., Aoki, W., 2011, Rev. Mod. Phys., 83, 157
- Kashiv, Y., Davis, A. M., Cai, Z., Lai, B., Sutton, S. R., Lewis, R. S., Gallino, R., Clayton, R. N. 2006, Lunar Planet. Sci. XXXVII, 2464
- Kashiv, Y., Davis, A. M., Gallino, R., Cai, Z., Lai, B., Sutton, S. R., Clayton, R. N. 2010, ApJ, 713, 212
- Karakas, A. I., Lattanzio, J. 2003, PASA, 20, 279
- Karakas, A. I., Lugaro, M. A., Wiescher, M., Görres, J., Ugalde, C. 2006, ApJ, 643, 471
- Karakas, A. I., Lattanzio, J. 2007, PASA, 24, 103
- Karakas, A. I., García-Hernández, D. A., & Lugaro, M. 2012, ApJ, 751, 8
- Karakas, A. I., & Lattanzio, J. C. 2014, PASA, 31, 30
- Keeley, P., Kemper, K., Khoa, D. T. 2003, Nucl. Phys. A, 726, 159
- Klay, N., Käppeler, F., 1988, Phys. Rev. C, 38, 295
- Klay, N., Käppeler, F., Beer, H., & Schatz, G. 1991, Phys. Rev. C, 44, 2839
- Koehler, P. E., 2002, Phys. Rev. C, 66, 055805
- Koehler, P. E., & Guber, K. H. 2013, Phys. Rev. C., 88, 035802
- Kubono, S., Abe, K., Kato, S., et al. 2003, Phys. Rev. Lett., 90, 062501
- La Cognata, M., Spitaleri, C., Trippella, O., et al. 2013, ApJ, 777, 143
- Lambert, D. L., Smith, V. V., Busso, M., Gallino, R., & Straniero, O. 1995, ApJ, 450, 302
- Langer, N., Heger, A. Wellstein, S., Herwig, F. 1999, A&A, 346, L37
- Lederer, M. T., Aringer, B. 2009, A&A, 494, 403
- Lederer, C., Massimi, C., Altstadt, S., et al. 2013, Phys. Rev. Lett., 110, 022501
- Lederer, C., Massimi, C., Berthoumieux, E., et al. 2013, Phys. Rev. C, 89, 025810
- Lemut, A., Couder, M., Winklehner, D., et al. 2011, Physical Review Special Topics - Accelerators and Beams, 14, 100101
- Limongi, M., Straniero, O., Chieffi, A. 2000, ApJSS, 129, 625
- Liu, N., Savina, M. R., Davis, A. M., et al. 2014, ApJ, 786, 66
- Lodders, K. 2003, ApJ, 591, 1220
- Lodders, K., Palme, H., Gail, H.-P. 2009, in Trümper J. E., ed., Landolt- Börnstein Group VI Astronomy and Astrophysics Numerical Data and Functional Relationships in Science and Technology, 4B: Solar System, 4.4. Springer-Verlag, Berlin (doi:10.1007/978-3-540-88055-4-34)
- Longland, R., Iliadis, C., Rusev, G., Tonchev, A. P., Deboer, R. J., Görres, J., Wiescher, M., 2009, Phys. Rev. C, 80, 055803
- Longland, R., Iliadis, C., & Karakas, A. I. 2012, Phys. Rev. C, 85, 065809

- Lugaro, M., Davis, A. M., Gallino, R., Pellin, M. J., Straniero, O., Käppeler, F., 2003, ApJ, 593, 486
- Lugaro, M., Karakas, A. I., Stancliffe, r. J., Rijs, C., 2012, ApJ, 747, 2
- Lugaro, M., Tagliente, G., Karakas, A. I., Milazzo, P. M., Käppeler, F., Davis, A. M., Savina, M. R. 2014, ApJ, 780, 95
- Lugaro, M., Heger, A., Osrin, D., et al. 2014a, Science, 345, 650
- Maiorca, E., Magrini, L., Busso, M., Randich, S., Palmerini, S., Trippella, O. 2012, ApJ, 747, 53
- Marganiec, J., Dillmann, I., Domingo Pardo, C., Käppeler, F., Walter, S., 2010, Phys. Rev. C, 82, 035806
- Marrone, S., Abbondanno, U., Aerts, G., et al. 2006, Phys. Rev. C., 73, 034604
- Mashonkina, L., & Christlieb, N. 2014, A&A, 565, 123
- Massimi, C., Koehler, P., Bisterzo, S., et al. 2012, Phys. Rev. C, 85, 044615
- Massimi, C. 2014, Nuclei in the Cosmos XIII, Debrecen, Hungary, 7-11 July, Proceedings of Science (PoS), submitted
- Merrill, P. W., 1952, Science, 115, 484
- Mohr, P., Shizuma, T., Ueda, H., et al. 2004, Phys. Rev. C, 69, 032801
- Mohr, P., Käppeler, F., Gallino, R. 2007, Phys. Rev. C., 75, 012802R
- Mohr, P. 2008, Nuclei in the Cosmos X, Proceedings of Science (PoS), 81
- Mohr, P., Bisterzo, S., Gallino, R., Käppeler, F., Kneissl, U., Winckler, N., 2009, Phys. Rev. C., 79, 045804
- Mosconi, M., Fujii, K., Mengoni, A., et al. 2010, Phys. Rev. C, 82, 015802
- Mowlavi, N., Goriely, S., & Arnould, M. 1998, A&A, 330, 206
- Müller, S., Kretschmer, A., Sonnabend, K., Zilges, A., Galaviz, D., 2006, Phys. Rev. C, 73, 025804
- Mutti, P., Beer, H., Brusegan, A., Corvi, F., Gallino, R. 2005, AIP Conf. Proc., 769, 1327, INTERNATIONAL CONFERENCE ON NUCLEAR DATA FOR SCIENCE AND TECHNOLOGY, 26 September – 1 October 2004, Santa Fe, New Mexico (USA)
- Németh, Zs., Käppeler, F., Reffo, G., 1992, ApJ, 392, 277
- Nomoto, K., Kobayashi, C., Tominaga, N. 2013, ARA&A, 51, 457
- Patronis, N., Dababneh, S., Assimakopoulos, P. A., et al. 2004, Phys. Rev. C, 69, 025803
- Pellegriti, M. G., Hammache, F., Roussel, P., et al. 2008, Phys. Rev. C, 77, 042801
- Piersanti, L., Cristallo, S., & Straniero, O. 2013, ApJ, 774, 98
- Pignatari, M., Gallino, R., Heil, M., Wiescher, M., Käppeler, F., Herwig, F., Bisterzo, S., 2010, ApJ, 710, 1557
- Pignatari, M., Hirschi, R., Wiescher, M., Gallino, R., Bennett, M., Beard, M., Fryer, C., Herwig, F., Rockefeller, G., Timmes, F. X., 2013, ApJ, 762, 31
- Pignatari, M., Herwig, F., Hirschi, R., et al. 2013a, ApJS, arXiv:1307.6961
- Rayet, M. Arnould, M., Hashimoto, M., Prantzos, N., Nomoto, K., 1995, A&A, 298, 517
- Ratzel, U., Arlandini, C., Käppeler, F., et al. 2004, Phys. Rev. C, 70, 065803

- Rauscher, T., Thielemann, F-K. 2000, Atomic Data & Nuclear Data Tables, 75, 1
- Rauscher, T., Heger, A., Hoffman, R., Woosley, S. 2002, ApJ, 576, 323
- Rauscher, T., Mohr, P., Dillmann, I., Plag, R. 2011, ApJ, 738, 143
- Rauscher, T. 2012, ApJL, 755, 10
- Rauscher, T. 2014, AIP ADVANCES 4, 041012
- Raut, R., Tonchev, A. P., Rusev, G., et al. 2013, Phys. Rev. Lett., 111, 112501
- Reifarth, R., Heil, M., Käppeler, et al. 2002, Phys. Rev. C, 66, 064603
- Reifarth, R., Arlandini, C., Heil, M., et al. 2003, ApJ, 582, 1251
- Reifarth, R., Käppeler, F., Voss, F., Wisshak, K., Gallino, R., Pignatari, M., Straniero, O., 2004, ApJ., 614, 363
- Reifarth, R., Dababneh, S., Heil, M., Käppeler, F., Plag, R., Sonnabend, K., Uberseder, E. 2012, Phys. Rev. C, 85, 035802
- Reifarth, R., Lederer, C., & Käppeler, F. 2014, Journal of Physics G: Nuclear and Particle Physics, 41, 053101
- Reimers, D. 1977, A&A, 61, 217
- Roederer I. U., Lawler, J. E., Sneden, C., Cowan, J. J., Sobeck, J. S., Pilachowski, S. A. 2008, ApJ, 675, 723
- Romano, D., Karakas, A. I., Tosi, M., Matteucci, F. 2010, A&A, 522, 32
- Shizuma, T., Utsunomiya, H., Mohr, P., et al., 2005, Phys. Rev. C, 72, 025808
- Siess L., Goriely S., Langer N., 2004, A&A, 415, 1089
- Smith, V. V., Lambert, D. L. 1990, ApJS, 72, 387
- Sneden, C., Cowan, J. J., Gallino, R., 2008, ARA&A, 46, 241
- Sonnabend, K., Mohr, P., Vogt K., et al. 2003, ApJ, 583, 506
- Straniero, O., Gallino, R., Busso, M., Chieffi, A., Raiteri, C. M., Limongi, M., Salaris, M. 1995, ApJ, 440, L85
- Straniero, O., Chieffi, A., Limongi, M., Busso, M., Gallino, R., Arlandini, C. 1997, ApJ, 478, 332
- Straniero, O., Domínguez, I., Cristallo, S., Gallino, R. 2003, PASA, 20, 389
- Straniero, O., Gallino, R., Cristallo, S., 2006, Nucl. Phys. A, 777, 311
- Straniero, O., Cristallo, S., Piersanti, L. 2014, ApJ, 785, 77
- Tagliente, G., Milazzo, P. M., Fujii, K., et al. 2010, Phys. Rev. C, 81, 055801
- Tagliente, G., Milazzo, P. M., Fujii, K., et al. 2011, Phys. Rev. C, 84, 015801
- Tagliente, G., Milazzo, P. M., Fujii, K., et al. 2011a, Phys. Rev. C, 84, 055802
- Tagliente, G., Milazzo, P. M., Fujii, K., et al. 2013, Phys. Rev. C, 87, 014622
- Takahashi, K., Yokoi, K., At. Data Nucl. Data Tables, 1987, 36, 375
- Tolstoy, E., Hill, V., Tosi, M. 2009, ARA&A, 47, 371
- K. Toukan & F. Käppeler, 1990, ApJ, 348, 357.
- Travaglio, C., Gallino, R., Busso, M., Gratton, R. 2001, ApJ, 549, 346
- Travaglio, C., Gallino, R., Arnone, E., Cowan, J., Jordan, F., Sneden, C., 2004, ApJ, 601, 864
- Travaglio, C., Gallino, R., Rauscher, T., Roepke, F. K., Hillebrandt, W. 2014, ApJ, arXiv:1411.2399
- Truran, J. W., & Iben, I., Jr. 1977, ApJ, 216, 797

- Ugalde, C., Champagne, A. E., Daigle, S., et al. 2007, Phys. Rev. C, 76, 025802
- Ulrich, R. K. 1973, "The s-Process in Stars", in Explosive Nucleosynthesis, ed. D.N. Schramm, and D. W. Arnett, Austin: Texas Univ. Press, 139
- Utsunomiya, H., Goriely, S., Kondo, T., et al. 2013, Phys. Rev. C, 88, 015805
- Van Eck, S., Goriely, S., Jorissen, A., Plez, B. 2001, Nature, 412, L23
- van Raai, M. A., Lugaro, M., Karakas, A. I., García-
- Hernández, D. A., Yong, D. 2012, A&A, 540, 44
- Ventura, P., DAntona, F. 2005, A&A, 439, 1075
- Ventura, P., Marigo, P. 2010, MNRAS, 408, 2476
- Vockenhuber, C., Dillmann, I., Heil, M., et al. 2007, Phys. Rev. C, 75, 015804
- Wallerstein, G., Dominy, J. F., 1988, ApJ, 330, 937
- Wallerstein, G., Iben, I. J., Parker, P., et al. 1997, Rev. Mod. Phys., 69, 4
- Wasserburg, G. J., Busso, M., Gallino, R., Nollett, K. M. 2006, Nucl. Phys. A, 777, 5
- Ward, R. A. 1977, ApJ, 216, 540
- Wiescher, M., Käppeler, F., & Langanke, K. 2012, ARA&A, 50, 165
- Winters, R. R., & Macklin, R. L. 1987, ApJ, 313, 808
- Wisshak, K., Voss, F., Arlandini, C., et al. 2001, Phys. Rev. C, 66, 025801
- Wisshak, K., Voss, F., Arlandini, C., Käppeler, F., Heil, M., Reifarth, R., Krticka, M., Becvar, F., 2004, Phys. Rev. C, 69, 055801
- Wisshak, K., Voss, F., Käppeler, F., Krticka, M., Raman, S., Mengoni, A., Gallino, R., 2006, Phys. Rev. C, 73, 015802
- Wisshak, K., Voss, F., Käppeler, F., Kazakov, L. 2006a, Phys. Rev. C, 73, 015807
- Wisshak, K., Voss, F., Käppeler, F., Kazakov, L., Becvar, F., Krticka, M., Gallino, R., Pignatari, M., 2006b, Phys. Rev. C, 73, 045807
- Xu, Y., Goriely, S., Jorissen, A., Chen, G. L., Arnould, M. 2013, A&A, 549, A106
- Xu, Y., Takahashi, K., Goriely, S., Arnould, M., Ohta, M., Utsunomiya, H. 2013, Nucl. Phys. A, 918, 61
- Zinner, E. 2007, in: Treatise on Geochemistry Vol. 1 (eds. A. M. Davis, H. D. Holland, & K. K. Turekian), 17, Oxford
- Žugec, P., Barbagallo, M., Colonna, N., et al. 2014, Phys. Rev. C, 89, 014605

SUPPORTING INFORMATION

Additional Supporting Information may be found in the online version of this article:

Appendix A. The results for the updated main component obtained in the analysis described in Section 2 are listed in Table A1 for the isotopes with A > 70. We also report the effects of the tests discussed in Section 4.1.

Appendix B. This Appendix completes the information about the most important branches of the main component discussed in the paper. Following the classification given in Section 5, we analyse here the additional branchings of each category, which are only briefly outlined in the text.

Appendix C. In this Appendix we have analysed the uncertainties of the neutron sources in a 3 M_{\odot} model at [Fe/H] = -1 and a half-solar metallicity 5 M_{\odot} model chosen as representative of an extended range of AGB stars.

APPENDIX A: THE MAIN COMPONENT OF THE SOLAR SYSTEM

The results for the updated main component shown in Fig. 5 are listed in Table A1 for the isotopes with A > 70. The recommended ${}^{22}\text{Ne}(\alpha, n){}^{25}\text{Mg}$ and ${}^{22}\text{Ne}(\alpha, \gamma){}^{26}\text{Mg}$ rates described in Section 4 have been adopted.

We also report the effects of a conservative range of uncertainty associated to the ${}^{22}Ne(\alpha, n){}^{25}Mg$ and ${}^{22}Ne(\alpha, \gamma){}^{26}Mg$ rates (see discussion in Section 4.1).

The main component is listed in column 2. All values are normalised to 150 Sm (see Section 5.1.1). In columns 3 to 6 we list the results of two tests on the 22 Ne(α , n) 25 Mg rate discussed in Section 4.1: **Test A** corresponds to column 3 (recommended 22 Ne(α , n)×4, top panel of Fig. 6), **Test B** corresponds to column 5 (lower limit estimated in Section 4, bottom panel of Fig. 6). The *s*-only isotopes are highlighted in bold, while *s*-only nuclides (80 Kr, 86 Sr, 128 Xe, 152 Gd) and *s* isotopes (90 Zr, 96 Zr, 164 Er, 180 Ta^m) with significant *p*-process contributions are written in italic. Isotopes with negligible *s*-process contribution (<5%) are excluded from this Table. Uncertainties (in %) listed for *s*-only isotopes in column 7 refer to solar abundances by Lodders et al. (2009).

A complete version of Figs. 3, 6 and 7 is displayed in Figs. A1, A2, and A3, respectively.

Isotope	Main component (in %)	Test A (in %)	Ratio	Test B (in %)	Ratio	Solar
10000000	Recomm. $^{22}Ne(\alpha, n)$	Recomm. $^{22}Ne(\alpha, n) \times 4$	(3)/(2)	Recomm. $^{22}Ne(\alpha, n) \times 0.9$	(5)/(2)	uncertainty (in %)
70 Ge	6.0	4.9	.81	6.1	1.02	10
72 Ge	7.5	6.2	.82	7.6	1.01	-
73 Ge	7.3	6.2	.84	7.4	1.00	
$^{74}\mathrm{Ge}$	8.4	7.4	.89	8.4	1.00	
^{75}As	5.9	5.3	.90	5.9	1.00	
76 Se	13.2	11.7	.88	13.3	1.01	7
$^{77}\mathrm{Se}$	6.5	5.6	.87	6.5	1.01	
$^{78}\mathrm{Se}$	14.3	12.7	.88	14.4	1.00	
80 Se	8.0	7.6	.95	8.0	1.00	
$^{79}\mathrm{Br}^*$	7.9	7.5	.96	7.8	.99	
$^{81}\mathrm{Br}^*$	10.3	9.1	.88	10.5	1.01	
80 Kr	9.9	5.7	.58	10.5	1.06	_
82 Kr	23.3	19.5	.84	23.5	1.01	-
83 Kr	8.2	7.0	.85	8.3	1.00	
84 Kr	10.5	10.4	.99	10.4	.99	
$^{86}\mathrm{Kr}$	16.4	25.8	1.57	16.1	.98	
85 Rb	12.0	15.2	1.27	11.7	.97	
87 Rb	18.3	41.1	2.25	17.2	.94	
^{86}Sr	58.5	39.1	.67	60.0	1.03	7
87 Sr	58.5	37.7	.64	59.7	1.02	7
88 Sr	82.6	72.3	.87	83.0	1.00	
^{89}Y	85.8	85.6	1.00	85.5	1.00	
^{90}Zr	76.0	69.1	.91	76.3	1.00	
91 Zr	85.4	86.0	1.01	84.9	.99	
92 Zr	83.3	89.5	1.07	82.8	.99	
$^{94}\mathrm{Zr}$	107.4	103.5	.96	107.8	1.00	
^{96}Zr	14.3	86.8	6.06	12.0	.84	
$^{93}\mathrm{Nb}^*$	69.2	74.3	1.07	69.0	1.00	
^{95}Mo	60.4	61.7	1.02	59.7	.99	
^{96}Mo	99.2	120.3	1.21	98.2	.99	10
$^{97}\mathrm{Mo}^*$	53.4	65.1	1.22	53.4	1.00	
^{98}Mo	74.1	70.5	.95	74.8	1.01	
$^{99}\mathrm{Ru}^*$	27.2	25.0	.92	27.5	1.01	
100 Ru	105.5	88.6	.84	106.7	1.01	6
101 Ru	16.8	14.1	.84	17.0	1.01	
^{102}Bu	57.2	48.1	.84	57.6	1.01	
103 Rh	15.6	13.0	.84	15.7	1.01	
104 Pd	110.7	92.7	.84	111.5	1.01	5
105 Pd	14.2	12.0	.84	14.3	1.01	
¹⁰⁶ Pd	52.4	45.0	.86	52.7	1.00	
108 Pd	66.4	58.4	.88	66.7	1.00	
$^{107}Ag^{*}$	15.1	13.0	.86	15.2	1.01	
^{109}Ag	29.7	26.2	.88	29.8	1.00	
^{110}Cd	101.7	91.3	.90	102.0	1.00	7
^{111}Cd	32.7	29.5	.90	32.7	1.00	
^{112}Cd	65.1	60.0	.92	65.1	1.00	
^{113}Cd	37.1	34.3	.92	37.2	1.00	
^{114}Cd	76.6	72.2	.94	76.5	1.00	

Table A1.

Continued on next page

Table A1 -- Continued from previous page

		Table A1 $$ Contin	iueu jiom			
Isotope	Main component (in $\%$)	Test A $(in \%)$	Ratio	Test B (in %)	Ratio	Solar
	Recomm. ²² Ne(α , n)	Recomm. ${}^{22}Ne(\alpha, n) \times 4$	(3)/(2)	Recomm. $^{22}Ne(\alpha, n) \times 0.9$	(5)/(2)	uncertainty (in %)
¹¹⁶ Cd	8.6	20.0	2.33	7.7	.89	
115 In	38.6	36.4	.94	38.6	1.00	
¹¹⁶ Sn	87.7	82.8	.94	87.7	1.00	15
117 Sn						15
¹¹⁷ Sn	48.9	47.2	.97	48.9	1.00	
118 Sn	69.3	70.0	1.01	69.1	1.00	
119 Sn	58.5	58.7	1.00	58.4	1.00	
120 Sn	76.2	76.3	1.00	76.1	1.00	
^{122}Sn						
	32.6	64.3	1.97	31.2	.96	
$^{121}\mathrm{Sb}$	37.6	37.2	.99	37.7	1.00	
¹²² Te	89.1	88.1	.99	89.1	1.00	7
¹²³ Te	89.5	88.4	.99	89.6	1.00	7
124 Te	92.7	93.7	1.01	92.8	1.00	7
125 Te	20.6	20.6	1.00	20.7	1.00	
126 TE						
¹²⁶ Te	42.7	41.4	.97	42.7	1.00	
^{128}Xe	89.4	84.8	.95	89.6	1.00	—
130 Xe	98.2	92.0	.94	98.5	1.00	_
$^{131}\mathrm{Xe}$	7.4	7.0	.94	7.4	1.00	
¹³² Xe						
133 C	27.5	27.9	1.01	27.4	.99	
¹³³ Cs	13.9	14.0	1.01	13.8	1.00	
¹³⁴ Ba	115.0	103.8	.90	116.6	1.01	6
$^{135}Ba^{*}$	26.3	29.6	1.13	26.0	.99	
¹³⁶ Ba	108.9	101.5	.93	109.2	1.00	6
¹³⁷ Ba	60.3	70.0	1.16	60.1	1.00	Ŭ
¹³⁸ Ba						
	93.5	89.9	.96	93.5	1.00	
^{139}La	76.2	73.3	.96	76.3	1.00	
$^{140}\mathrm{Ce}$	95.3	85.2	.89	95.8	1.00	
$^{142}\mathrm{Ce}$	9.5	37.5	3.97	8.1	.86	
141 Pr	50.4	49.6	.98	50.0	.99	
$^{142}Nd^{**}$						_
	104.5	88.0	.84	105.4	1.01	5
143 Nd	33.4	32.1	.96	33.4	1.00	
144 Nd	52.8	51.1	.97	52.8	1.00	
145 Nd	26.4	25.8	.98	26.4	1.00	
¹⁴⁶ Nd	67.3	63.5	.94	67.6	1.00	
¹⁴⁸ Nd						
	15.6	20.1	1.29	14.7	.94	
^{147}Sm	27.1	25.3	.93	27.2	1.00	
^{148}Sm	105.3	100.9	.96	105.9	1.01	5
^{149}Sm	12.9	12.9	1.01	12.8	1.00	
$^{150}Sm^{***}$	100.0	100.0	1.00	100.0	1.00	5
^{152}Sm	22.5	23.1	1.02	22.4	1.00	Ũ
151 D						
¹⁵¹ Eu	6.0	6.0	1.00	6.0	1.00	
153 Eu	6.1	6.2	1.02	6.0	1.00	
^{152}Gd	85.4	69.0	.81	87.6	1.03	5
154 Gd	92.0	95.4	1.04	91.6	1.00	5
155 Gd	5.8	6.1	1.04	5.8	1.00	-
¹⁵⁶ Gd	17.6					
		17.9	1.02	17.6	1.00	
¹⁵⁷ Gd	10.9	11.0	1.02	10.9	1.00	
158 Gd	27.1	27.4	1.01	27.2	1.00	
$^{159}\mathrm{Tb}$	7.9	7.9	1.01	7.9	1.00	
¹⁶⁰ Dy	89.0	89.7	1.01	89.4	1.00	5
161 Dy	5.2	5.3	1.01	5.2	1.00	-
¹⁶² Dy						
	15.9	15.9	1.00	16.0	1.01	
¹⁶⁴ Dy	24.0	20.9	.87	24.5	1.02	
165 Ho	8.5	8.2	.96	8.6	1.01	
$^{164} Er$	87.1	90.8	1.04	87.0	1.00	5
$^{166}\mathrm{Er}$	15.9	15.8	.99	16.0	1.00	
167 Er	9.7	9.6				
			1.00	9.7	1.00	
¹⁶⁸ Er	32.7	30.2	.92	33.2	1.01	
¹⁷⁰ Er	12.6	12.1	.96	12.2	.97	
$^{169}\mathrm{Tm}$	14.8	13.3	.90	15.0	1.02	
170 Yb	99.3	89.5	.90	100.6	1.01	5
171 Yb	23.9	20.3	.85	24.2	1.01	,
172Yb						
	44.7	40.7	.91	44.7	1.00	
¹⁷³ Yb	28.0	26.3	.94	28.0	1.00	
174 Yb	61.9	56.9	.92	62.2	1.00	
			-			ntinued on nert page

Continued on next page

Isotope	Main component (in %)	$\frac{1}{1} \operatorname{Test} \mathbf{A} \text{ (in \%)}$	Ratio	Test B (in %)	Ratio	Solar
	Recomm. ${}^{22}Ne(\alpha, n)$	Recomm. ${}^{22}Ne(\alpha, n) \times 4$	(3)/(2)	Recomm. ${}^{22}Ne(\alpha, n) \times 0.9$	(5)/(2)	uncertainty (in %)
¹⁷⁶ Yb	6.0	8.4	1.40	5.6	.93	
175 Lu	18.4	16.8	.91	18.5	1.01	
¹⁷⁶ Lu	112.4	92.0	.82	115.0	1.02	5
¹⁷⁶ Hf	101.5	105.4	1.04	100.6	.99	5
$^{177}\mathrm{Hf}$	17.4	16.4	.95	17.5	1.01	
$^{178}\mathrm{Hf}$	58.7	53.3	.91	59.1	1.01	
$^{179}\mathrm{Hf}$	42.1	38.2	.91	42.3	1.01	
$^{180}\mathrm{Hf}$	91.6	83.6	.91	92.0	1.00	
180 Ta ^m	67.6	59.2	.88	67.6	1.00	10
181 Ta	47.7	43.6	.91	47.9	1.00	
$^{182}W^*$	64.9	61.0	.94	65.2	1.00	
^{183}W	65.0	56.2	.87	65.9	1.01	
^{184}W	82.4	71.2	.86	83.0	1.01	
^{186}W	42.3	42.5	1.00	41.2	.98	
$^{185}\mathrm{Re}$	28.3	24.2	.85	28.5	1.01	
$^{187}\mathrm{Re}$	9.3	9.6	1.04	9.0	.97	
¹⁸⁶ Os	105.8	98.0	.93	106.2	1.00	8
$^{187}\mathrm{Os}^\dagger$	38.2	36.2	.95	38.5	1.01	8
¹⁸⁸ Os	28.2	28.4	1.00	28.1	.99	
¹⁹⁰ Os	14.7	14.1	.96	14.8	1.00	
¹⁹² Pt	80.6	78.1	.97	81.1	1.01	8
¹⁹⁴ Pt	6.6	6.2	.94	6.6	1.00	
¹⁹⁶ Pt	14.0	13.2	.94	14.1	1.00	
¹⁹⁷ Au	6.1	5.8	.94	6.2	1.00	
¹⁹⁸ Hg	84.3	80.2	.95	84.4	1.00	20
¹⁹⁹ Hg	22.1	21.0	.95	22.1	1.00	
²⁰⁰ Hg	53.1	49.6	.94	53.1	1.00	
²⁰¹ Hg	40.5	38.4	.95	40.5	1.00	
²⁰² Hg	71.8	67.1	.94	72.0	1.00	
²⁰⁴ Hg	8.5	5.8	.69	8.8	1.03	
²⁰³ Tl	80.9	79.0	.98	80.7	1.00	
²⁰⁵ Tl*	70.8	50.9	.72	72.4	1.02	
²⁰⁴ Pb	91.3	89.9	.99	91.1	1.00	7
²⁰⁶ Pb**	70.2	64.2	.92	70.4	1.00	
²⁰⁷ Pb	61.3	58.5	.96	61.3	1.00	
²⁰⁸ Pb	47.4	45.9	.97	47.5	1.00	
²⁰⁹ Bi	6.3	9.5	1.52	6.1	.97	1

Main s-process Branchings and Neutron Source Uncertainties 29

Table A1 -- Continued from previous page

(*) The overabundances of ⁷⁹Br, ⁸¹Br, ⁹³Nb, ⁹⁷Mo, ⁹⁹Ru, ¹⁰⁷Ag, ¹³⁵Ba, ¹⁸²W, ²⁰⁵Tl include the decay of their short-lived isobars ⁷⁹Se, ⁸¹Kr, ⁹³Mo and ⁹³Zr, ⁹⁷Tc, ⁹⁹Tc, ¹⁰⁷Pd, ¹³⁵Cs, ¹⁸²Hf, ²⁰⁵Pb.

(**) ¹⁴²Nd and ²⁰⁶Pb account for the α -decay of ¹⁴⁶Sm and ²¹⁰Bi.

(***) Values are normalised to ¹⁵⁰Sm: we obtain X(¹⁵⁰Sm)/X_{ini}(¹⁵⁰Sm) = **1133.9** with the recommended ²²Ne(α , n)²⁵Mg and ²²Ne(α , γ)²⁶Mg rates (column 2). **Test A** provides X(¹⁵⁰Sm)/X_{ini}(¹⁵⁰Sm) = **1275.5** (+12.5%), and **Test B** yields X(¹⁵⁰Sm)/X_{ini}(¹⁵⁰Sm) = 1128.4 (-1%). See Table 3 of the manuscript.

 $(^{\dagger})$ ¹⁸⁷Os is a nominal s-only isotope, despite it receives a cosmogenic contribution by the decay of the very long-lived ¹⁸⁷Re.

Noteworthy isotopes are ⁹⁶Mo and ¹⁷⁶Lu: with TEST A the *s* contribution to ⁹⁶Mo is about 20% higher than solar, while ¹⁷⁶Lu is clearly underestimated (about 9% of solar ¹⁷⁶Lu is missing). This may suggest that the adopted conservative upper limit of the recommended ²²Ne(α , n)²⁵Mg rate (×4) is overestimated. However, a large uncertainty is associated to these isotopes (e.g., the branches at ⁹⁵Zr and the unknown contribution of isomeric ¹⁷⁶Lu mediating states).

Apart from some s isotopes, several nuclides show variations larger than 10%. Among them, we highlight ${}^{96}\text{Zr}$ (whose s prediction increases from 14% to 87%), ${}^{137}\text{Ba}$ and ${}^{205}\text{Tl}$, which receive a dominant s-process contribution, and ${}^{86}\text{Kr}$, ${}^{87}\text{Rb}$, ${}^{116}\text{Cd}$, ${}^{122}\text{Sn}$, ${}^{135}\text{Ba}$, ${}^{142}\text{Ce}$, ${}^{148}\text{Nd}$, ${}^{185}\text{Re}$. We remind that ${}^{86}\text{Kr}$, ${}^{87}\text{Rb}$, ${}^{96}\text{Zr}$ (and ${}^{137}\text{Ba}$) are also produced in IMS stars (see Section C). Note that the neutron-rich isotopes ${}^{176}\text{Yb}$ and ${}^{208}\text{Hg}$, as well as ${}^{209}\text{Bi}$ are marginally produced by the main component ($\leq 10\%$). In Fig A4, we display the results of both tests for isotopes that receive an s-process contribution higher than 50%.

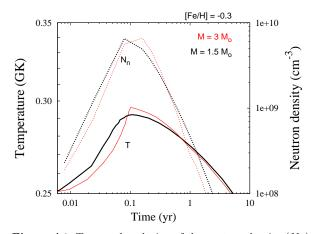


Figure A1. Temporal evolution of the neutron density (N_n) and the maximum temperature at the bottom of the convective zone (T) during the 15th He shell flash in AGB stars with 1.5 and 3 M_{\odot} (thick and thin lines, respectively) and half-solar metallicity. The time-scale starts when the temperature at the bottom of the convective TP reaches $T_8 = 2.5$, which corresponds to the onset of the ${}^{22}\text{Ne}(\alpha, n){}^{25}\text{Mg}$ reaction.

All isotopes with 90 < A < 205:

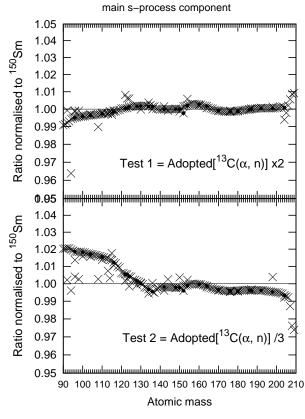


Figure A2. Ratios between the main component obtained with a two times higher and a three times lower ${}^{13}C(\alpha, n){}^{16}O$ rate than our adopted rate shown in Fig 2 (**Test 1** and **Test 2** corresponding to the *top* and *bottom panels*). This is a complete version of Fig. 3 showing all isotopes from $90 \le A \le 210$.

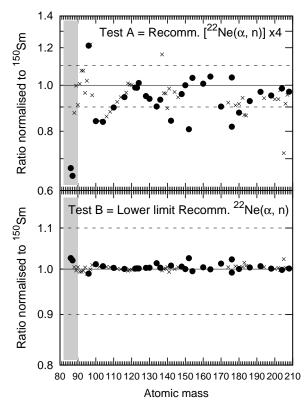


Figure A3. Ratios between the main component obtained within a conservative range of uncertainty associated to the ²²Ne(α , n)²⁵Mg and ²²Ne(α , γ)²⁶Mg rates, as discussed in Section 4.1. This is a complete version of Fig. 6 showing isotopes from 90 $\leq A \leq$ 210 that receive an *s*-process contribution higher than 50%. As in Fig. 6, an improved treatment for the branches close to ¹³⁴Ba, ^{152,154}Gd, ¹⁶⁴Er, ¹⁸⁰Ta^m and ²⁰⁴Pb is included.

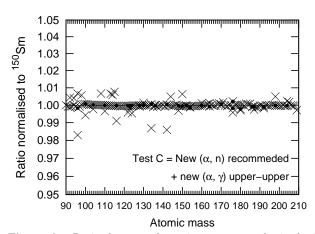


Figure A4. Ratios between the main component obtained with the recommended ²²Ne(α , n)²⁵Mg and ²²Ne(α , γ)²⁶Mg rates compared to **Test C** in which the upper limit for the ²²Ne(α , γ)²⁶Mg rate is adopted, while the ²²Ne(α , n)²⁵Mg reaction is unchanged. This is a complete version of Fig. 7 showing all isotopes from 90 $\leq A \leq 210$.

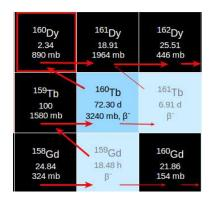


Figure B1. Schematic representation of the chart of nuclei in the atomic mass region close to the s-only isotope 160 Dy (red square). Thick lines represent the s-process nucleosynthesis during the 13 C(α , n)¹⁶O neutron irradiation, while thin lines correspond to the neutron capture channels. The terrestrial half-life of 160 Tb ($t_{1/2} = 72.3$ d) is reduced to 1.45 d at $T_8 = 2$ and to 11 h at $T_8 = 3$ (Takahashi & Yokoi 1987). Thus, neutron captures are marginally activated during the 22 Ne(α , n)²⁵Mg neutron burst, and 160 Dy is almost unbranched. (*This and the following Figures are adapted from http://www.kadonis.org/. See the electronic edition of the Journal for a colour version of the Figures.*)

APPENDIX B: ADDITIONAL BRANCHES

This Appendix completes the information about the most important branches of the main component discussed in the paper. Following the classification given in Section 5, we analyse here the additional branchings of each category, which are only briefly outlined in the text.

B1 Additional unbranched isotopes

B1.1 The s-only isotope ^{160}Dy

The s-only isotope ¹⁶⁰Dy (2.34% of solar Dy) is mainly synthesised during the ¹³C-pocket phase and remains almost unbranched during TPs (Fig. B1). The related branching points ¹⁵⁹Gd and ¹⁶⁰Tb are both short-lived at s-process temperatures. The decay of ¹⁵⁹Gd ($t_{1/2} = 19$ h) is constant under AGB conditions, while the terrestrial half-life of ¹⁶⁰Tb is strongly reduced at $T_8 = 3$ (from $t_{1/2} = 72.3$ d to 11 h; Takahashi & Yokoi 1987). Thus, less than 2% of the s flow is bypassing ¹⁶⁰Dy.

The s contribution to solar 160 Dy is 90%.

The solar abundances of Dy and Sm are both uncertain by 5% (Lodders et al. 2009). The ¹⁶⁰Dy MACS is very well determined (σ [¹⁶⁰Dy(n, γ)] = 890 ± 12 mbarn at 30 keV, 1.4%). However, its large stellar enhancement factor (SEF = 1.12 at 30 keV) suggests that the neutron capture rate of ¹⁶⁰Dy may be affected by an additional theoretical uncertainty.

Given the negligible activation of the branches at ¹⁵⁹Gd and ¹⁶⁰Tb, the *s* contribution to ¹⁶⁰Dy is only marginally affected by the MACS uncertainties of these branching points (e.g., ~2% variation for a 16% change of the ¹⁶⁰Tb MACS, 3240 ± 510; KADoNiS). Similarly, the large ¹⁶⁰Tb β -decay uncertainty (up to a factor of three at $T_8 = 3$; Goriely 1999) has negligible effects on ¹⁶⁰Dy. Accordingly, an increase of the recommended ²²Ne(α , n)²⁵Mg rate by factor of four affects the *s* contribution of ¹⁶⁰Dy by less than 2%.

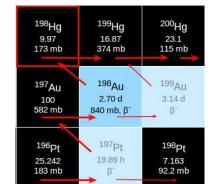


Figure B2. The same as Fig. B1, but for the *s* path close to the *s*-only isotope 198 Hg (red square).

In conclusion, the prediction of the solar abundance of 160 Dy is mainly affected by the theoretical evaluation of MACS of 160 Dy (see also Rauscher et al. 2011).

B1.2 The s-only isotope ^{198}Hg

The s-only isotope ¹⁹⁸Hg is almost unbranched (Fig. B2), because the short half-lives of ¹⁹⁷Pt and ¹⁹⁸Au strongly favour the β -decay channels compared to neutron captures. The half life of ¹⁹⁷Pt ($t_{1/2} = 19.89$ h) is rather constant under stellar conditions, while the terrestrial half-life of ¹⁹⁸Au ($t_{1/2} = 2.7$ d) decreases by a factor of four during TP (Takahashi & Yokoi 1987).

Accordingly, the *s* prediction for ¹⁹⁸Hg varies by less than 2% with increasing the recommended ²²Ne(α , n)²⁵Mg rate by a factor of four.

The major nuclear uncertainty derives from the $^{198}\mathrm{Hg}$ MACS (8.7%, 173 \pm 15 mbarn; KADoNiS).

About 84% of solar ¹⁹⁸Hg is produced by the main component. We remind that the solar Hg abundance is largely uncertain for this very volatile element. Originally, it was estimated using the s-process systematics via the relation $\sigma N_s = \text{constant} (N(\text{Hg}) = 0.34 \pm 0.04, \text{ Si} \equiv 10^6, \text{ Beer and}$ Macklin, 1985). While this value was adopted in the abundance compilation of Anders and Grevesse (1989), Lodders (2003) determined the Hg abundance as a weighted average of measurements from two meteorites (Orgueil and Ivuna) with 50% of uncertainty due to the difficulty of finding clean samples. Recently, Lodders et al. (2009) improved the measured Hg abundance, claiming an uncertainty of 20% (N(Hg) $= 0.458 \pm 0.092$, Si $\equiv 10^6$). This higher solar Hg abundance explains the lower s contribution of 198 Hg (84%) compared to previous evaluations ($\sim 100\%$ using the solar Hg abundance of Anders and Grevesse 1989; see e.g., Käppeler et al. 2011, their Fig. 15). The 20% difference is, however, compatible with the respective solar and nuclear uncertainties.

B2 Additional branches sensitive to the neutron density

B2.1 The s-only isotopes ${}^{86,87}Sr$ (the branch points at ${}^{85}Kr$ and ${}^{86}Rb$)

The abundances of the *s*-only isotopes are sensitive to the branching at 85 Kr and to a lesser extent to that at 86 Rb (see

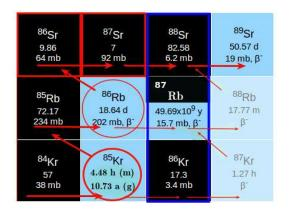


Figure B3. The same as Fig. B1, but for the *s* path close to the *s*-only isotopes 86,87 Sr. The branch at 85 Kr is represented by a red circle. The neutron-magic nuclei at N = 50 are indicated by a blue box.

Fig. B3).

In fact, the branching starts already with neutron captures on 84 Kr, which are feeding either the short-lived isomeric state of 85 Kr^m ($t_{1/2} = 4.48$ h) or the long-lived ground state of 85 Kr^g ($t_{1/2} = 10.73$ yr). The two 85 Kr states are not thermalised and have to be treated independently (Ward 1977). At least ~80% of the short-lived 85 Kr^m β^- decay to 85 Rb, while the remaining 20% decay to 85 Kr^g by internal transitions. Therefore, about 40% of the *s* flow coming from 84 Kr feed 85 Rb by β^- decay of 85 Kr^m, and about 60% produce 85 Kr^g.

Due to the short half-life of ⁸⁶Rb ($t_{1/2} = 18.6$ d), this additional branching is only partially open at high neutron densities. The combined effect of both branchings is completely determined by the neutron density, because the half-lives of the branch point isotopes are insensitive to the temperatures during the AGB phase (Takahashi and Yokoi 1987).

B2.1.1 During the ¹³C pocket. The neutron densities typical of the ¹³C pocket are too low to activate the neutron captures branch at ⁸⁵Kr efficiently. The isomer with a half-life of the order of a few hours immediately β^- decays to ⁸⁵Rb, and the ground state mainly β^- decays as well in spite of its longer half-life ($f_n < 0.1$ even at the maximum neutron density of $\sim 2 \times 10^7$ cm⁻³). This means that less than $\sim 10\%$ of the *s*-process flow proceed towards ⁸⁶Kr, which receives a correspondingly small *s*-process contribution during the ¹³C pocket ($\sim 10\%$ of solar ⁸⁶Kr).

The second branch point at ⁸⁶Rb is not active during the ¹³C pocket and the *s*-flow directly feeds ^{86,87,88}Sr. Only ~7% of solar ⁸⁷Rb is produced during the ¹³C(α , n)¹⁶O neutron irradiation.

The present contributions of the main component to 86 Kr and 87 Rb are 16% and 18%, respectively (Table A1). By including the recent 13 C(α , n) 16 O rate by La Cognata et al. (2013), these values increases to 19% and 20%, respectively, (see Table B1), and are given with less than 3% uncertainty. By assuming an extended range of uncertainty based on analyses given in literature, variations up to 20–35% are obtained by changing the 13 C(α , n) 16 O rate by factors of two and three.

All stable Br, Kr and Rb isotopes have well known (n, γ) cross sections (Mutti et al. 2005, Heil et al. 2008a). Conse-

Table B1. Updated solar *s* contributions to ⁸⁶Kr and ⁸⁷Rb using our ¹³C(α , n)¹⁶O rate by Denker et al. (1993; "D93", see Table A1) and the ¹³C(α , n)¹⁶O rate by La Cognata et al. (2013; "L13"). The present *s* contributions are compared with those evaluated by changing the ¹³C(α , n)¹⁶O rate by factors of two and three.

	D93	L13	$D93 \times 2$	D93/3
⁸⁶ Kr ⁸⁷ Rb	$\begin{array}{c} 16.4 \\ 18.3 \end{array}$	$\begin{array}{c} 18.6 \\ 19.8 \end{array}$	$\begin{array}{c} 19.6 \ (+19.5\%) \\ 20.5 \ (+12.0\%) \end{array}$	$\begin{array}{c} 10.7 \ (-34.7\%) \\ 13.7 \ (-25.1\%) \end{array}$

quently, the major uncertainties affecting the s-process predictions in this mass region are due to the branch point nuclei ⁸⁵Kr and ⁸⁶Rb, for which only theoretical estimations are available. The ~80% uncertainty of the ⁸⁵Kr(n, γ)⁸⁶Kr MACS recommended by KADoNiS (55 ± 45 mbarn at 30 keV; Bao et al. 2000) has been recently reduced: Raut et al. (2013) have measured photo-disintegration and (γ , γ ') cross sections on ⁸⁶Kr for improving the prediction of the ⁸⁵Kr(n, γ) cross section. Their recommended MACS of 83 $^{+23}_{-38}$ mb is about 50% higher than in Bao et al. (2000) with a two times smaller uncertainty. Nevertheless, the ⁸⁵Kr MACS by Bao et al. (2000) and Raut et al. (2013) are in agreement within the respective uncertainties.

The MACS uncertainty of 85 Kr of Raut et al. (2013) results in variations of 16–30% and 10–20% in the contribution of the main component to 86 Kr and 87 Rb during the 13 C-pocket phase, respectively.

B2.1.2 During thermal pulses. The neutron density reached during TPs by the ${}^{22}\text{Ne}(\alpha, n){}^{25}\text{Mg}$ reaction (up to a few $10^{10} \text{ cm}{}^{-3}$) allows the activation of both branches at ${}^{85}\text{Kr}$ and ${}^{86}\text{Rb}$, largely overcoming the uncertainties affecting ${}^{86}\text{Kr}$ and ${}^{87}\text{Rb}$ discussed above.

About 40% of the *s* flux coming from ⁸⁴Kr feeds ⁸⁵Rb by β^- decay of ⁸⁵Kr^m ($t_{1/2} = 4.48$ h), and 60% produces ⁸⁵Kr^g ($t_{1/2} = 10.73$ yr). The longer-lived ⁸⁵Kr^g easily captures neutrons, and the *s* path proceeds towards ⁸⁶Kr, ⁸⁷Rb (a very long-lived isotope with $t_{1/2} = 4.8 \times 10^{10}$ yr), and ⁸⁸Sr, bypassing ^{86,87}Sr. At the end of the convective instability, all the ⁸⁵Kr^g stored during TP decays into ⁸⁵Rb (see Fig. B4). At ⁸⁶Rb ($t_{1/2} = 18.7$ d), neutron capture and β^- decay compete for neutron densities larger than ~10¹⁰ cm⁻³, further increasing the ⁸⁷Rb abundance. The neutron-magic isotopes ⁸⁶Kr, ⁸⁷Rb and ⁸⁸Sr (at N = 50) operate as bottlenecks of the *s* path, owing to their very small neutron capture cross sections, thus enhancing the effect of the branches at ⁸⁵Kr^g and ⁸⁶Rb.

⁸⁶Kr and ⁸⁷Rb are largely affected by the ²²Ne(α , n)²⁵Mg rate (see Table A1): the *s*-contributions to ⁸⁶Kr and ⁸⁷Rb increase by a factor of 1.6 and 2.3 by increasing the recommended ²²Ne(α , n)²⁵Mg rate by a factor of four. The ^{86,87}Sr *s*-predictions are less affected than ⁸⁶Kr and ⁸⁷Rb, with decreases of ~30%. The overabundances of ⁸⁸Sr, which has been accumulated during the ¹³C(α , n)¹⁶O neutron irradiation (MACS at 30 keV is 6.13 ± 0.11 mb; KADoNiS), is almost unchanged. Owing to the normalisation effect to ¹⁵⁰Sm (Section 5.1.1), the *s* contribution to ⁸⁸Sr shows variations of 12.5%.

Additional uncertainties affecting ⁸⁶Kr and ^{85,87}Rb de-

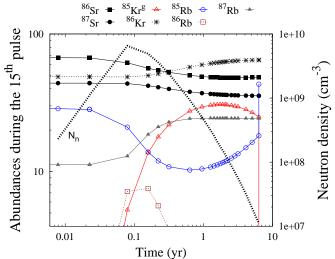


Figure B4. Temporal evolution of the neutron density, and the isotopic abundances of ${}^{86,87}\text{Sr}$, ${}^{85}\text{Kr}g$, ${}^{86}\text{Kr}$ and ${}^{85,86,87}\text{Rb}$ during the 15th He shell flash in an AGB star with 1.5 M_{\odot} and half-solar metallicity. The abundance values are given as number fractions normalised to ${}^{150}\text{Sm}$ at the end of the He shell flash. The time-scale starts when the temperature at the bottom of the convective TP reaches $T_8 = 2.5$, which corresponds to the onset of the ${}^{22}\text{Ne}(\alpha, n){}^{25}\text{Mg}$ reaction.

Table B2. The abundance contributions by the main component (in %) to the isotopes from 84 Kr to 88 Sr compared with the corresponding values obtained with the upper and lower MACS limits of 85 Kr and 86 Rb (Raut et al. 2013, "R13"; KADoNiS, "KAD"). Variations higher than 10% are listed between brackets.

	Tests o	of the 85 Kr(n,	$\gamma)^{86}$ Kr MACS
Isotope	[R13]	[R13]LL	[R13]UL
$^{84}\mathrm{Kr}$	10.5	10.5	10.6
$^{86}\mathrm{Kr}$	16.4	9.5(0.58)	20.4(1.24)
85 Rb	12.0	13.4(1.12)	11.4(0.95)
87 Rb	18.3	13.8(0.75)	21.0(1.15)
86 Sr	58.4	59.2	58.6
$^{87}\mathrm{Sr}$	58.5	59.1	58.7
88 Sr	82.6	83.3	83.1
	Tests o	of the 86 Rb(n,	$\gamma)^{87} { m Rb}$ MACS
Isotope	KAD	KAD LL	KAD UL
84 Kr	10.5	10.5	10.5
$^{86}\mathrm{Kr}$	16.4	16.5	16.6
85 Rb	12.0	12.0	12.0
87 Rb	18.3	15.7(0.86)	21.9(1.20)
$^{86}\mathrm{Sr}$	58.4	60.3	56.8
$^{87}\mathrm{Sr}$	58.5	59.8	57.7
$^{88}\mathrm{Sr}$	82.6	83.2	83.2

rive from the theoretical MACS values of 85 Kr and 86 Rb (Raut et al. 2013; KADoNiS). In Table B2 we evaluate the effects of the MACS uncertainties discussed above on the *s* predictions of the isotopes from 84 Kr to 88 Sr. While the MACS uncertainty of 86 Rb influences only 87 Rb up to 20%, the one of 85 Kr affects 86 Kr as well as 87 Rb (variations up to 40 and 25%, respectively). Also 85 Rb changes by 5–10%. The *s*-only isotopes 86,87 Sr show smaller variations ($\leq 2\%$).

Note that the solar s abundances of isotopes with A < 90 receive additional contributions.

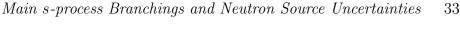




Figure B5. Schematic representation of the chart of nuclei in the atomic mass region close to the s-only isotope 142 Nd (red square). The neutron-magic nuclei at N = 82 are indicated by a blue box.

Firstly, the weak s process in massive stars synthesises isotopes from Cu up to Kr-Rb-Sr (Rauscher et al. 2002; Pignatari et al. 2013; Chieffi & Limongi 2013). In this case, the s predictions are largely affected by the ${}^{12}C + {}^{12}C$ rate (see, e.g., Pignatari et al. 2013).

Second, intermediate-mass AGB stars contribute to solar ⁸⁶Kr and ⁸⁷Rb. The *s* contribution is difficult to be assessed because of the large uncertainty affecting the treatment of mass loss in IMS AGB stars. Bisterzo et al. (2014) estimate that the predicted contribution to the solar ⁸⁶Kr abundance may increase from 15% up to ~+35% and a still larger effect is found for ⁸⁷Rb (from ~25% up to ~70%). In Section C (Supplementary Information), we discuss the result of a $M = 5 M_{\odot}$ model at half-solar metallicity, in the light of the neutron source uncertainties.

B2.2 The s-only isotope ${}^{142}Nd$ (the branches at ${}^{141}Ce$ and ${}^{142}Pr$)

 142 Nd belongs to the magic nuclei at N = 82, and has a fairly small MACS (35.0 \pm 0.7 mbarn; KADoNiS). The reproduction of the solar 142 Nd abundance was the first evidence that the classical model was not adequate to describe the main component close to the neutron-magic numbers (N \sim 50, 82, and 126), located at the deep steps of the $<\sigma>N_s$ curve (Seeger et al. 1965, Clayton 1968, Käppeler et al. 1989). The success of the stellar model in reproducing the s-process pattern of several branchings (e.g., 142 Nd, and 116 Sn, 134,136 Ba as well) was demonstrated by Arlandini et al. (1999).

The s-only isotope ¹⁴²Nd is shielded against the rprocess by ¹⁴²Ce. Most of solar ¹⁴²Nd is synthesised during the ¹³C-pocket phase where the s path is restricted to the neutron-magic isotopes ¹⁴⁰Ce, ¹⁴¹Pr, and ¹⁴²Nd (Fig. B5) because of the low neutron density. The branchings at ¹⁴¹Ce and ¹⁴²Pr, which open at higher neutron densities, are affecting the s abundance of ¹⁴²Nd only during the TPs.

In spite of the relatively long half-life of ¹⁴¹Ce ($t_{1/2} = 32.51$ d, constant at *s*-process temperatures), this branching opens only at high neutron densities ($f_n = 0.2$ for $N_n = 4 \times 10^9$ cm⁻³) because of the small MACS of 76 ± 33 mb at kT = 30 keV. About 8% of the reaction flow proceed via

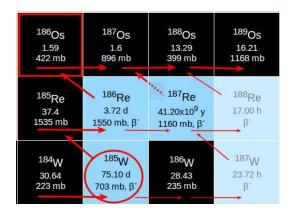


Figure B6. Schematic representation of the chart of nuclei in the atomic mass region close to the *s*-only isotope ¹⁸⁶Os (red square). The branch at ¹⁸⁵W, mainly activated during TPs, is represented with a red circle. ¹⁸⁷Os is shielded from the *r*-process by its long-lived isobar ¹⁸⁷Re ($t_{1/2} = 4.12 \times 10^{10}$ yr), which contributes to its cosmoradiogenic enrichment.

¹⁴¹Ce, contributing ~20% to the solar abundance of ¹⁴²Ce. The second branch at ¹⁴²Pr is characterized by a shorter half-life (19.25 h, increasing by a factor of four at $T_8 = 3$; Takahashi and Yokoi 1987), only partially compensated by a larger MACS of 415 ± 178 mb (KADoNiS). Therefore, this branching remains weak even during TPs, reaching $f_n \gtrsim 0.1$ only for neutron densities $N_n \gtrsim 3 \times 10^9$ cm⁻³.

The present contribution of the main component to the ¹⁴²Nd abundance is 104.5%. Note that this value includes the small contribution from the α decay of the long-lived ¹⁴⁶Sm ($t_{1/2} = 103$ Myr).

The uncertainties of the theoretical MACS values of ¹⁴¹Ce and ¹⁴²Pr (43% each) are causing variations of about 4% in the ¹⁴²Nd abundance. A similar effect of 5% is found if the ²²Ne(α , n)²⁵Mg rate is increased by a factor of four. The *s* contribution to solar ¹⁴²Nd shows up to 15% variations (owing to the additional effect of the ²²Ne(α , n)²⁵Mg tests of the ¹⁵⁰Sm *s*-prediction; Section 5.1.1).

B2.3 The s-only isotope ${}^{186}Os$ (the branches at ${}^{185}W$ and ${}^{186}Re$)

The abundance of ¹⁸⁶Os is mainly regulated by the branch at ¹⁸⁵W, which is efficiently activated during TPs (Fig. B6). Actually, the main component overestimates the solar abundance of ¹⁸⁶Os by 30%, essentially due to the recommended MACS for the branch point nucleus ¹⁸⁵W (KADoNiS). This recommendation represents a weighted average between two measurements of the inverse ¹⁸⁶W(γ , n)¹⁸⁵W reaction by Sonnabend et al (2003; σ (¹⁸⁵W) = 687 ± 110 mbarn at 30 keV) and Mohr et al. (2004; σ (¹⁸⁵W) = 553 ± 60 mbarn at 30 keV).

This problem was firstly emphasized by Sonnabend et al. (2003), who found a 20% excess of ¹⁸⁶Os. By adopting the upper limit of this experimental value, the *s* abundance of ¹⁸⁶Os is still overestimated by 14%, incompatible with the 8% uncertainty of the solar Os abundance (Lodders et al 2009).

The half-life of ¹⁸⁵W decreases slightly during TPs, from $t_{1/2} = 75.1$ d to ~ 53 d at $T_8 = 3$ (Takahashi & Yokoi 1987, depending on electron density). The 10% uncertainty of the

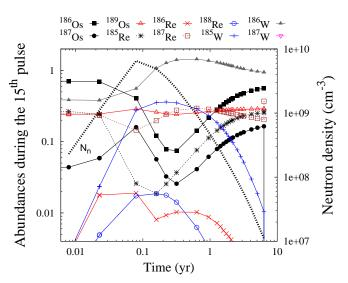


Figure B7. The same as Fig. B4, but for the isotopic abundances of 186,187,189 Os, 185,186,187,188 Re and 185,186,187 W.

stellar half-life estimated by Goriely (1999) is also not sufficient to explain the predicted overabundance of 186 Os.

The neutron cross sections of the Os isotopes are well determined by Mosconi et al. (2010): the ¹⁸⁶Os MACS is known at 4.1% (Mosconi et al. 2010, 430.6 \pm 17 mbarn), and produces marginal variations of the ¹⁸⁶Os *s*-contribution (2%). Possible uncertainties related to the SEF estimation have been substantially reduced by Fujii et al. (2010).

On the other hand, the second branch point at ¹⁸⁶Re is only marginally activated and can also be excluded as an explanation of the ¹⁸⁶Os problem. Indeed, ¹⁸⁶Re decays quickly into ¹⁸⁶Os ($t_{1/2} = 4.09$ d) and neutron captures are favoured only at very high neutron density ($f_n > 0.5$ for N_n $\gtrsim 4 \times 10^9$ cm⁻³; see Fig. B7). The ¹⁸⁶Re β^+ -decay channel is negligible. Moreover, ¹⁸⁶Re does not build up to a significant abundance because of its large calculated MACS (1550 ± 250 mb, 16% estimated uncertainty) and has, therefore, a negligible effect on the ¹⁸⁶Os *s*-abundance (~1%).

Also the long-lived ¹⁸⁶Re isomer does not provide any appreciable contribution at *s*-process temperatures, and the branch at ¹⁸⁶Re remains small (Mohr et al. 2008, Hayakawa et al. 2005). Finally, the experimental photodisintegration measurement of the inverse ¹⁸⁷Re(γ , n)¹⁸⁶Re reaction carried out by Müller et al. (2006) provides a ¹⁸⁶Re MACS similar to that given by Bao et al. (2000).

In order to reproduce the solar ¹⁸⁶Os abundance, we suggest that the MACS of ¹⁸⁵W should be 50% higher than the first value recommended by Bao et al. (2000). This guess is based on the fact that the uncertainty of the ¹⁸⁵W MACS may be underestimated because only the inverse (γ , n) reaction has been measured. Rauscher (2014) estimates that our guess may be plausible. However, specific theoretical analyses on the ¹⁸⁵W(n, γ) reaction should be carried out to provide a more realistic uncertainty.

The ¹⁸⁶Os *s*-contribution, computed by including the above guess on the ¹⁸⁵W MACS, is overestimated by 6%, in agreement within the uncertainties. By increasing the recommended ²²Ne(α , n)²⁵Mg rate by a factor of four, the solar *s* ¹⁸⁶Os is reduced to ~98%.

 187 Os is shielded from the *r*-process by its stable iso-

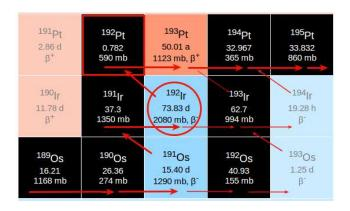


Figure B8. Schematic representation of the chart of nuclei in the atomic mass region close to the *s*-only isotope 192 Pt (red square). The branch at 192 Ir, mainly activated during TPs, is represented with a red circle.

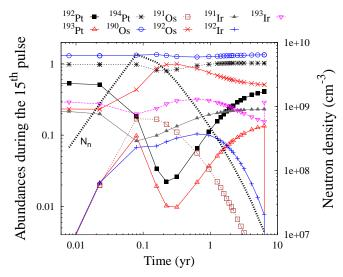


Figure B9. The same as Fig. B4, but for the isotopic abundances of ^{192,193,194} Pt, ^{190,191,192} Os and ^{191,192,193} Ir.

bar ¹⁸⁷Re. Apart from neutron captures on ¹⁸⁶Os, ¹⁸⁷Os is also produced by the cosmoradiogenic β^- decay of ¹⁸⁷Re. The half-life of the ground state ($t_{1/2} = 4.35 \times 10^{10}$ yr) is reduced in stellar interiors (Takahashi & Yokoi 1987; Bosch et al. 1996), but remains quasi stable within the time scale of TPs. The stable daughter ¹⁸⁷Os becomes unstable under stellar conditions (Takahashi and Yokoi 1987), but behaves also like a stable isotope during the 6 yr duration of a TP. Therefore, its temporal evolution follows essentially that of ¹⁸⁶Os, which is depleted during the peak neutron density and re-established towards the end of the TP (see Fig. B7). A comprehensive investigation of the ¹⁸⁷Os/¹⁸⁷Re ratio with chemical evolution models will be the topic of a future work.

B2.4 The s-only isotope ¹⁹²Pt (the branch at ¹⁹²Ir)

The abundance of ¹⁹²Pt is mainly determined by the branch at ¹⁹²Ir (Fig. B8). At neutron densities higher than 2×10^8 cm⁻³, ¹⁹²Pt is mainly bypassed by neutron captures on ¹⁹²Ir (the terrestrial half-life of 77.54 d is reduced to 55 d at T_8 = 3), to be partially restored (78% of the ¹⁹²Pt abundance produced during the previous ${}^{13}C$ pocket; see Fig. B9) at the end of TP.

The branch at ¹⁹¹Os has a smaller influence on ¹⁹²Pt, because of the shorter half-life (the terrestrial value of 15.04 d is reduced by a factor of two at $T_8 = 3$, Takahashi and Yokoi 1987). Therefore, neutron captures on ¹⁹¹Os (MACS = 1290 \pm 280 mbarn at 30 keV; KADoNiS) can compete only at peak neutron densities ($N_n > 3.6 \times 10^9$ cm⁻³; $f_n > 0.5$). The *s*-process prediction underestimates the solar ¹⁹²Pt by about 20%.

Previously, the missing s contribution was compatible with the 20% uncertainties that were estimated for all theoretical 192 Pt, 191 Os and 192 Ir MACS ($\sigma(^{192}$ Pt) = 590 \pm 120 mbarn, $\sigma(^{191}$ Os) = 1290 \pm 280 mbarn, and $\sigma(^{192}$ Ir) = 2080 \pm 450 mbarn at 30 keV; KADoNiS). The 192 Ir β -decay rate has a marginal impact on the 192 Pt abundance.

Recently, Koehler et al. (2013) measured the neutron capture cross sections of Pt isotopes with much improved accuracy (e.g., $\sigma(^{192}\text{Pt}) = 483 \pm 20$ mbarn at 30 keV; 4% uncertainty), and used their experimental results to provide a new theoretical estimation of the ¹⁹²Ir MACS (3220 ± 720 mbarn at 30 keV). With the new MACS by Koehler et al. (2013) the uncertainty was significantly reduced but the *s* contribution of 81% remains too small. Allowing for a 2σ uncertainty of the theoretical MACS of ¹⁹²Ir, the *s* contribution of ¹⁹²Pt can be increased to 95%, consistent with the 8% uncertainty of the solar Pt abundance (Lodders et al. 2009).

More detailed analyses concerning the MACS of 192 Ir would help to improve the understanding of this branching point and to reproduce the solar abundance of 192 Pt more accurately.

The impact of the ${}^{22}\text{Ne}(\alpha, n){}^{25}\text{Mg}$ neutron source is marginal in this case. An increase of the recommended ${}^{22}\text{Ne}(\alpha, n){}^{25}\text{Mg}$ rate by a factor of four is affecting the *s* abundance of ${}^{192}\text{Pt}$ by less than 4%.

B3 Additional branches strongly sensitive to stellar temperature (and/or electron density) and neutron density

B3.1 The s-only isotopes ${}^{152,154}Gd$ (the branches at ${}^{151}Sm$ and ${}^{154}Eu$)

The production of the s-only isotopes 152,154 Gd is affected by two main branches at 151 Sm and 154 Eu, respectively (Fig. B10).

During the ¹³C-pocket phase most of the *s* path feeds the Sm isotopes from A = 150 to 153, mainly bypassing ¹⁵²Gd (~0.2% of solar Gd). Although the terrestrial half-life of ¹⁵¹Sm ($t_{1/2} = 90$ yr) may decrease to $t_{1/2} = 55$ yr (at $T_8 =$ 1 and an electron density $n_e = 30 \times 10^{26}$ cm⁻³, Takahashi & Yokoi 1987), the neutron density is still sufficient to bypass ¹⁵²Gd ($N_n \gtrsim 1 \times 10^6$ cm⁻³; $f_n \gtrsim 0.5$).

At the peak neutron densities of the TPs $(N_n > 10^9 \text{ cm}^{-3}, f_n > 0.2)$ when the half-life of ¹⁵¹Sm is reduced by a factor of 30 $(t_{1/2} \sim 3 \text{ yr at } T_8 = 3)$, the branching at ¹⁵¹Sm has a strong effect on ¹⁵²Gd. Accordingly, ¹⁵¹Eu and ¹⁵²Gd are depleted near the maximum of N_n , before they are partially restored during the freeze-out phase. As shown in Fig. B11 the ¹⁵¹Eu abundance is even increasing (~20%) above the value after the ¹³C-pocket phase, because of the additional

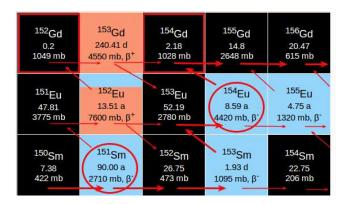


Figure B10. Schematic representation of the chart of nuclei in the atomic mass region close to the *s*-only isotopes 152,154 Gd (red squares). The terrestrial half-life of 151 Sm ($t_{1/2} = 90$ yr), which depends strongly on temperature and neutron density (Takahashi and Yokoi 1987), is reduced to a few years at $T_8 = 3$. From 152 Eu, the *s*-process flow proceeds directly to 152 Gd, because the half-life of 152 Eu is reduced to about 5 hours at stellar temperatures.

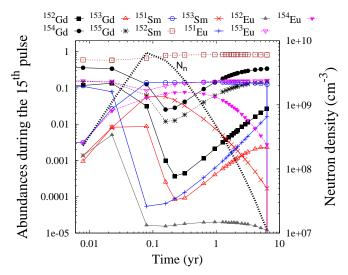


Figure B11. The same as Fig. B4, but for the isotopic abundances of 152,153,154,155 Gd, 151,152,153 Sm and 151,152,153,154 Eu.

feeding by the decay of 151 Sm after the end of the TPs. In contrast, 152 Gd, which feels the strong variations of neutron density and temperature in the He flash, reaches only about 20% of the abundance produced in the 13 C pocket.

Partial neutron captures on ¹⁵¹Sm are allowed at the bottom of the advanced TPs when peak neutron densities are reached $(N_n > 10^9 \text{ cm}^{-3}, f_n > 0.2)$, and ¹⁵¹Eu and ¹⁵²Gd are mostly destroyed (see Fig. B11). At the decreasing tail of the neutron density, most of ¹⁵¹Sm present in the hot TP layers β^- decays into ¹⁵¹Eu, feeding again ¹⁵²Gd. The ¹⁵¹Sm abundance stored at the end of the TP decays into ¹⁵¹Eu during the interpulse phase, increasing the ¹⁵¹Eu amount present in the previous ¹³C pocket (~+20%). As shown in Fig. B11, ¹⁵²Gd feels the strong variations of neutron density and temperature in the He flash, being destroyed at peak neutron density and partially rebuilt at the end of the TP: only ~20% of ¹⁵²Gd yielded during the previous ¹³C pocket is restored.

The branch at 154 Eu has important effects on the s-

prediction of ¹⁵⁴Gd.

The terrestrial ¹⁵⁴Eu half-life ($t_{1/2} = 8.8$ yr) strongly decreases during convective instabilities: from a few years down to a few days at the bottom layers of the advanced TPs ($t_{1/2} = 10.67$ d at $T_8 = 3$, Takahashi & Yokoi 1987). Given the large probability for ¹⁵⁴Eu to capture neutrons (MACS(¹⁵⁴Eu) = 4420 ± 670 mb at 30 keV; KADoNiS), the *s* path mainly proceeds towards ¹⁵⁵Eu starting from $N_n \sim 9 \times 10^8$ cm⁻³ ($f_n \gtrsim 0.5$), and bypasses ¹⁵⁴Gd. When the neutron density decreases, the abundance of ¹⁵⁴Gd produced during the previous ¹³C pocket is almost completely restored (~94\%, Fig. B11).

The additional branchings at ¹⁵³Sm, ¹⁵²Eu, and ¹⁵³Gd are relatively weak. Almost the entire *s*-process flow runs from ¹⁵²Sm to ¹⁵³Eu due to the short half-life of ¹⁵³Sm ($t_{1/2}$ = 1.1 d at T_8 = 3). While the rather slow terrestrial decay of ¹⁵²Eu (half-lives of 13.51 and 47.84 yr for the β^+ and EC channels, respectively), the β^- decay dominates under stellar conditions ($t_{1/2}^-$ = 20 and 5 h at T_8 = 2 and 3, Takahashi and Yokoi 1987), directing the *s*-process flow from ¹⁵¹Eu directly to ¹⁵²Gd.

The next unstable isotope of the *s* path is ¹⁵³Gd, which slowly β^+ decays with $t_{1/2} = 240$ d (rather constant under stellar conditions, Takahashi & Yokoi 1987). Due to the large MACS recommended for ¹⁵³Gd (4550 ± 700 mb at 30 keV; KADoNiS) the reaction flow through ¹⁵²Gd continues to ¹⁵⁴Gd already at low neutron densities ($N_n \gtrsim 4 \times 10^7$ cm⁻³; $f_n \gtrsim 0.5$).

Previous AGB models (see *filled circles* in Fig. 5) predict that 81% of solar ¹⁵²Gd and 87% of solar ¹⁵⁴Gd are produced by the main component. These results were computed by adopting constant β -decay rates for ¹⁵¹Sm and ¹⁵⁴Eu. These values increase to 85% and 92%, respectively, by including an improved treatment of the β -decay rates of unstable isotopes close to ^{152,154}Gd (¹⁵¹Sm, ¹⁵⁴Eu, ¹⁵³Sm, ¹⁵²Eu, ¹⁵³Gd) over the convective TPs (see *filled diamond* in Fig. 5).

However, the *s* predictions of 152,154 Gd are largely influenced by the uncertainties of the decay rates of 151 Sm and 154 Eu. According to Goriely (1999) the λ^- rate of 151 Sm is increasing by factors of ~2 and 3 at $T_8 = 2$ and 3, respectively, and a similar uncertainty is estimated for the 154 Eu β -decay rate. This may produce up to 10-15% variations of the 154 Gd *s*-contribution, and an extreme impact on the 152 Gd *s*-prediction (up to a factor of 2).

Consequently, an appropriate treatment of the β -decay rates close to 152,154 Gd improves the *s* predictions, but the uncertainty remains large. Investigation of the 151 Sm and 154 Eu half-lives at stellar temperature is suggested to assess the *s* contribution to 152,154 Gd.

Marginal effects on 152,154 Gd are produced by the MACS uncertainties. Wisshak et al. (2006) and Marrone et al. (2006) have provided important constraints on the branch at 151 Sm (3031 ± 69 mbarn and 3080 ± 150 mbarn, respectively). In our calculations we adopt a weighted average of the two measurements. The MACS of 152,154 Gd are well determined with less than 3% of uncertainty (KADoNiS; Bao et al. 2000). The 15% uncertainties of the measured MACS of the stable isotopes 152,154 Eu and the theoretical MACS of 153 Gd are somewhat larger, but have no significant effect on the predictions for 152,154 Gd (<1-2%, respectively).

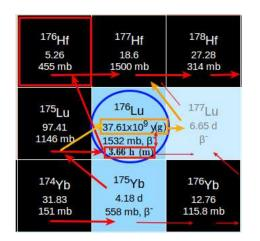


Figure B12. Schematic representation of the chart of nuclei in the atomic mass region close to the *s*-only isotope ¹⁷⁶Lu (red rectangle). ¹⁷⁶Lu has a short-lived isomeric state (m) with $t_{1/2} = 3.66$ h and a long-lived ground state (g) with $t_{1/2} = 38$ Gyr. During the ¹³C(α , n)¹⁶O neutron irradiation these states are treated independently; during ²²Ne(α , n)²⁵Mg neutron burst thermally induced transitions between isomer and ground states are allowed, largely affecting the ¹⁷⁶Lu/¹⁷⁶Hf ratio (see text).

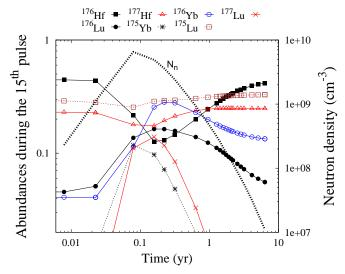


Figure B13. The same as Fig. B4, but for the isotopic abundances of $^{176,177}\rm Hf,\,^{175,176,177}\rm Lu$ and $^{175,176}\rm Yb.$

An additional uncertainty comes from the 22 Ne(α , n) 25 Mg reaction: increasing the recommended rate by a factor of four, the *s* contribution to solar 152 Gd decreases to 69%, whereas 154 Gd is affected by only ~4%.

B3.2 The s-only isotopes ¹⁷⁶Lu and ¹⁷⁶Hf

The ${}^{176}\text{Lu}/{}^{176}\text{Hf}$ ratio is largely affected by the branch at ${}^{176}\text{Lu}$, which is strongly sensitive to the temperature during TPs (Takahashi & Yokoi 1987; Klay et al. 1991; Doll et al. 1999).

^{1355).} ¹⁷⁶Lu has a short-lived isomer $(t_{1/2}^m = 3.66 \text{ h})$ and an extremely long-lived ground state $(t_{1/2}^g = 38 \text{ Gyr};$ see Fig. B12). In this case, internal transitions are highly forbidden by nuclear selection rules and any coupling can only be provided by states with intermediate quantum numbers and higher excitation energies. Because the low temperatures during the ¹³C-pocket phase are not sufficient for that coupling, the *s*-process flow via both states has been treated independently. Accordingly, the production of ¹⁷⁶Lu^g is determined by the partial cross section of ¹⁷⁵Lu (1 – IR = 1 – 0.84; Wisshak et al. 2006a).

At temperatures above $T_8 = 1.5$, thermally induced transitions by the hot stellar photon bath start to reach the first known mediating states at an excitation energy of 838.6 keV. As this mediating state can decay to the long-lived ground state as well, this fraction contributes to the production of $^{176}Lu^g$ and to an enhancement of the (n, γ) branch bypassing ^{176}Hf . Above $T_8 = 3$, ground and isomeric states are in thermal equilibrium, and internal transitions are much faster than the timescales for β^- decay and neutron capture.

 $^{176}Lu^{g}$ is actually produced via thermal transitions in the bottom layers of the advanced TPs, where temperatures are $T_8 \sim 3$. Once produced, the long-lived ¹⁷⁶Lu^g survives in the cooler external layers of the convective flashes, outside of the burning zone. Accordingly, the detailed neutron density and temperature profiles in the TPs have to be considered for the s-process calculations. For an extensive discussion of the treatment of the branch at ¹⁷⁶Lu in our AGB models see Heil et al. (2008c). In the advanced TPs, the temperature reached at the bottom layers is high enough to provide additional feeding of the ¹⁷⁶Lu long-lived ground state via thermal population of the mediating state. Consequently, at the beginning of the TP ¹⁷⁶Hf is destroyed, while ¹⁷⁶Lu is produced (+23%; see Fig. B13). The abundance of 176 Hf produced in the previous ¹³C pocket is restored to 93% at the end of the TP (Fig. B13).

Note that the branch at ¹⁷⁵Yb ($t_{1/2} = 4.18$ d, reduced up to a factor of three at stellar temperature) has marginal effects on the production of ¹⁷⁶Hf, because almost all the *s* path coming from ¹⁷⁴Yb β^- decays into ¹⁷⁵Lu (99%).

Both ¹⁷⁶Lu and its daughter ¹⁷⁶Hf are of pure *s*-process origin, because they are shielded against the *r* process by their stable isobar ¹⁷⁶Yb. About 10% of the long-lived ¹⁷⁶Lu ground state β^- decays in the interstellar medium prior to the formation of the solar system, with a negligible increase of ¹⁷⁶Hf, which is about ten times more abundant. Therefore, *s* contributions between 100% and 110% were found acceptable for ¹⁷⁶Lu, and between 95% and 105% for ¹⁷⁶Hf (Heil et al. 2008c).

With respect to the results of Heil et al. (2008c), the MACS of $^{176}\mathrm{Hf}$ has been reduced by 5% due to a new measurement $(\sigma_{176}_{\rm Hf}) = 594 \pm 16$ mbarn at 30 keV, Wisshak et al. 2006b) and to a revision of the SEF value (KADo-NiS). Also the adopted solar abundance ratio by Lodders et al. (2009) is $\sim 4\%$ higher than previous assumed (Anders and Grevesse 1989). Moreover, the recommended $^{22}Ne(\alpha,$ $n)^{25}Mg$ rate (about a factor of two smaller than previously adopted) increases the s abundance of 176 Lu from 101% to 112%, and reduces the s prediction of 176 Hf from 104% to 101%. The increase found for 176 Lu is clearly exceeding the 5% uncertainty of the solar abundance given by Lodders et al. (2009). Otherwise, ¹⁷⁶Lu is particularly sensitive to the 22 Ne $(\alpha, n)^{25}$ Mg rate during TP: an increase of the recommended ²²Ne $(\alpha, n)^{25}$ Mg rate by a factor of four is underproducing the solar ¹⁷⁶Lu abundance by about 8%, while the s abundance of ¹⁷⁶Hf remains almost unchanged. This high-

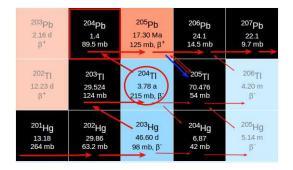


Figure B14. Schematic representation of the chart of nuclei in the atomic mass region close to the *s*-only isotope ²⁰⁴Pb (red rectangle). The branch at ²⁰⁴Tl, mainly activated during TPs, is represented with a red circle. The ²⁰⁵Tl abundance is influenced by the radiogenic β^+ decay of the long-lived ²⁰⁵Pb ($t_{1/2} = 17.3$ Myr; blue arrow). At $T_8 = 3$, the stable ²⁰⁵Tl becomes unstable, while the half-life of the long-lived ²⁰⁵Pb is strongly reduced (see text).

lights that large uncertainties affect the s contribution to 176 Lu, despite the MACS of the Lu and Hf isotopes are very well known, with uncertainties of 1% to 3% (KADoNiS).

Note that Mohr et al. (2009) reported a significantly stronger coupling between isomer and ground state than adopted here. Therefore, the longer-lived ground state is largely populated, thus strongly increasing the overproduction of 176 Lu. As evidenced by Mohr et al. (2009), it is not possible to find a consistent solution with our AGB models within the given experimental errors of the neutron capture cross sections of the Lu and Hf isotopes, and the uncertainty of the thermal coupling. Mohr et al. (2009) suggested that a possible solution of the problem may originate from rather small modifications of the temperature profile or convective mixing during the helium shell flashes. Cristallo et al. (2010) show that convective velocities have to be reduced by a factor of 1000 with respect to the value estimated by means of the mixing length theory, to lead to a lower Lu production and to a lower Hf destruction. This strong discrepancy seems incompatible with 3D hydrodynamical calculations of shell He flashes, which justify uncertainties of a factor 2-3 in the determination of convective velocities. The solution may be found in the nuclear coupling scheme between the populated levels in ¹⁷⁶Lu (Gintautas et al. 2009; Dracoulis et al. 2010; Gosselin et al. 2010). At present, the discrepancy between experimental data and astrophysical determination remains to be solved.

B3.3 The s-only isotope ²⁰⁴Pb (the branch at ²⁰⁴Tl)

The most important branch point affecting the *s*-only nuclide ²⁰⁴Pb is the unstable isotope ²⁰⁴Tl with a temperaturesensitive decay rate (Takahashi & Yokoi 1987; Fig. B14). Although ²⁰⁴Pb is partly produced during the ¹³C(α , n)¹⁶O irradiation, most of the AGB *s* contribution derives from the ²²Ne(α , n)²⁵Mg neutron source (Ratzel et al. 2004; Domingo-Pardo et al. 2007).

During the ¹³C-pocket phase at $T_8 \sim 0.9$, only about 25% of ²⁰⁴Pb are produced because of the branching at ²⁰⁴Tl ($t_{1/2}$ = 3.78 yr; $N_n \ge 10^7$ cm⁻³, $f_n \ge 0.1$).

With increasing stellar temperature, the ²⁰⁴Tl half-life is

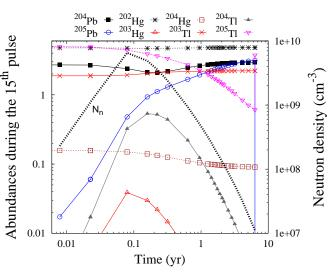


Figure B15. The same as Fig. B4, but for the isotopic abundances of 204,205 Pb, 202,203,204 Hg and 203,204,205 Tl.

strongly reduced $(t_{1/2})^{(204}\text{Tl}) = 7 \text{ d}$ at $T_8 = 3$; Takahashi & Yokoi 1987), and most of the *s* path feeds ^{204}Pb . At the peak neutron density ^{204}Pb is slightly depleted by neutron capture $(N_n \ge 2 \times 10^9 \text{ cm}^{-3}, f_n \ge 0.2)$, but is recovered again as soon as the neutron density decreases (Fig. B15). At the end of the TP, the abundance of ^{204}Pb has increased by 9%.

The branch at ²⁰³Hg has no significant impact on the ²⁰⁴Pb abundance, because the half-life is strongly reduced to less than one day during TPs (Takahashi & Yokoi 1987).

Previous AGB results (see *filled circles* in Fig. 5) predict that about 87% of solar ²⁰⁴Pb is produced by the main component. This value increases to 91% by including an improved treatment of the β -decay rates of nearby unstable isotopes (²⁰³Hg and ²⁰⁴Tl) over the convective TPs (see *filled diamonds* in Fig. 5). Accordingly, it is well compatible with the solar Pb abundance, which is given with a 10% uncertainty (Lodders et al. 2009).

The MACS of ²⁰⁴Pb is well known (81.0 ± 2.3 mbarn with ~3% uncertainty at 30 keV; KADoNiS). The major uncertainties affecting the ²⁰⁴Pb *s*-prediction derive from the branch at ²⁰⁴Tl: the ²⁰⁴Tl MACS is evaluated theoretically with ~18% uncertainty (215 ± 38 mbarn); moreover, Goriely (1999) estimated that the ²⁰⁴Tl β^{-} -decay rate may increase up to a factor of two, increasing the *s* contribution to ²⁰⁴Pb by a few percentages.

Recently, Gonzalez (2014) suggests that the current solar log(Pb/Sm) ratio may be overestimated by +0.1 dex, owing to a systematic error (related to a trend with condensation temperature) that affects the evaluation of the Pb/Sm solar abundance. This would reconcile the present *s* prediction of 204 Pb.

In spite of its long terrestrial half-life of 17.3 Myr, ²⁰⁵Pb acts as an additional branching point because of the strong dependence on temperature and electron density $(t_{1/2}^+(^{205}\text{Pb}) = 5 \text{ yr at } T_8 = 3;$ Takahashi & Yokoi 1987). Similarly, the stable daughter isotope ²⁰⁵Tl becomes unstable during TPs $(t_{1/2}^-(^{205}\text{Tl}) = 0.55 \text{ yr at } T_8 = 3;$ Takahashi & Yokoi 1987) and its β^- decay is competing with the β^+ decay of ²⁰⁵Pb. As the peak neutron density decreases, the ²⁰⁵Pb decay starts to prevail, however, and at the end of the

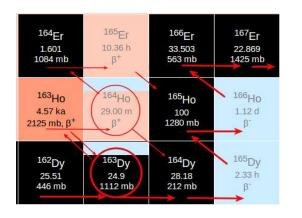


Figure B16. Schematic representation of the chart of nuclei in the atomic mass region close to 164 Er. The stable isotope 163 Dy becomes unstable during TPs and acts, therefore, as the branch point isotope responsible for the *s* production of 164 Er (see text).

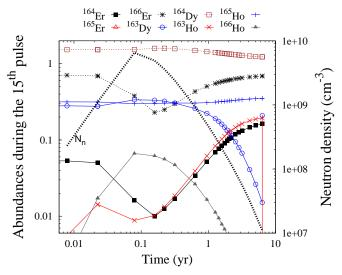


Figure B17. The same as Fig. B4, but for the isotopic abundances of 164,165,166 Er, 163,165,166 Ho and 163,164 Dy.

TP-AGB phase the radiogenic decay of 205 Pb is responsible for the production of 205 Tl (Fig. B15; see also Mowlavi et al. 1998, Busso et al. 1999).

B4 Additional branches mainly sensitive to stellar temperature (and/or electron density)

B4.1 The s contribution to ${}^{164}Er$ (the branches at ${}^{163}Dy$ and ${}^{163,164}Ho$)

The origin of 164 Er was first understood by Takahashi and Yokoi (1987), who showed that the stable isotope 163 Dy becomes unstable under stellar conditions.

¹⁶⁴Er is completely bypassed during the ¹³C-pocket phase when the ¹³C(α , n)¹⁶O operates radiatively at $T_8 \sim 0.9$, because ¹⁶³Dy is still stable at that temperature. During TPs, however, ¹⁶³Dy becomes unstable and decays to ¹⁶³Ho with a rapidly decreasing half-life, down to 40 – 120 d (at T_8 = 3), partially feeding the unstable ¹⁶³Ho (Fig. B16). Neutron captures on ¹⁶³Ho are efficiently activated during TPs. Although the half-life of ¹⁶³Ho decreases from 4.57 kyr to

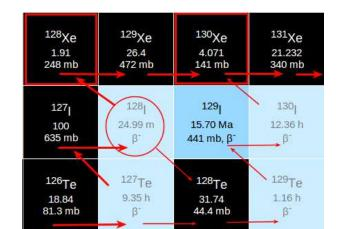


Figure B18. Schematic representation of the chart of nuclei in the atomic mass region close to the *s*-only isotopes ^{128,130}Xe. The *s* abundance of ¹²⁸Xe is determined only by the competition between β^- decays and electron captures of ¹²⁸I (red circle), completely independent of the *s*-process neutron density.

values of 7 to 20 yr at $T_8 = 3$ (Takahashi and Yokoi 1987) it remains larger than the time scale for neutron captures during the ²²Ne(α , n)²⁵Mg irradiation so that the *s* path runs almost completely from ¹⁶³Ho to ¹⁶⁴Ho, which decays via β^- to ¹⁶⁴Er and via β^+ to ¹⁶⁴Dy (Fig. B17). At the end of the neutron irradiation, the ¹⁶³Ho abundance stored during a TP β^+ decays into ¹⁶³Dy during the following interpulse period, when the *s* flow bypasses ¹⁶⁴Er.

The improved treatment of the half-life of 163 Dy and 163,164 Ho over the convective TP provides an increase of solar 164 Er from 81% to 87% (see filled circle and diamond in Fig. 5).

This contribution is however uncertain. Although the ¹⁶⁴Er MACS is rather well determined, with 4.7% uncertainty (1084 ± 51 mbarn at 30 keV; KADoNiS), it is affected by a non-negligible theoretical stellar enhancement factor, SEF = 1.08 at 30 keV (KADoNiS; see also Rauscher et al. 2011). Moreover, the competition between the ¹⁶⁴Ho β^- and β^+ decay rates is influenced by the large uncertainty of the β^- decay rate under stellar conditions. Goriely (1999) estimated that the ¹⁶⁴Ho β^- -decay rate may change up to ~30–40% at $T_8 = 3$, producing changes from 75% up to 105% of the ¹⁶⁴Er *s*-prediction. The β^+ decay of ¹⁶⁴Ho has only a marginal effect, because there are no unknown transition probabilities in this case, and the β^- decay of ¹⁶³Dy is also of minor importance (a 30% uncertainty of the decay rate produces up to 4% variations of ¹⁶⁴Er).

This holds for the 22 Ne $(\alpha, n)^{25}$ Mg rate as well. An increase of the recommended 22 Ne $(\alpha, n)^{25}$ Mg rate by a factor of four produces up to 4% variations in the *s* abundance of 164 Er.

B4.2 The s-only pair $^{128,130}Xe$ (the branch at ^{128}I)

The *s* predictions of 128,130 Xe depend mainly on the branch at 128 I, whereas the short 127 Te half-life ($t_{1/2} = 9.34$ h) prevents neutron captures towards 128 Te (Fig. B18).

whereas the short The half-life $(t_{1/2} = 9.54 \text{ h})$ prevents neutron captures towards ¹²⁸Te (Fig. B18). ¹²⁸I partly β^- decays into ¹²⁸Xe and partly feeds ¹²⁸Te via electron captures $(t_{1/2}^{\beta^-} = 26.55 \text{ m}; t_{1/2}^{EC} \sim 7 \text{ h})$. While the $\beta^$ half-life shows negligible variations under stellar conditions

 $(t_{1/2}^{\beta^-} = 42 \text{ m at } T_8 = 3)$, electron captures on ¹²⁸Xe are strongly temperature and electron density dependent (e.g., at $T_8 = 3$, $t_{1/2}^{EC}$ increases to 10 d for density of $\rho = 1000$ g/cm³; Takahashi & Yokoi 1987). Note that the decay of ¹²⁸I is dominated by the β^- channel, both during the ¹³C pocket at $T_8 \sim 0.9$ and during the convective TP at $T_8 \sim 3$, so that only 6% of the *s* path bypasses ¹²⁸Xe.

The branching at ¹²⁸I is unique for the fact that it is completely independent of the neutron density and that the *s* abundance of ¹²⁸Xe is only determined by the competition between β^- decay and electron captures.

As outlined by Reifarth et al. (2004), the branch at ¹²⁸I is a good indicator of the convective mixing timescale during He shell flashes. Although β^- decays dominate over electron captures, the EC half-life of ¹²⁸I decreases to ~6 h in the cooler layers of the TP (at $T_8 = 0.5$), directing about 5 to 6% of the *s* path to ¹²⁸Te, thus bypassing ¹²⁸Xe. By assuming a sufficiently fast time scale for turnover mixing in the TP, freshly produced ¹²⁸I is rapidly transported from the hot bottom layers to the cooler external layers of the convective zone, allowing a partial activation of the EC channel. The resulting ratio of the *s* abundances of ¹²⁸Xe and ¹³⁰Xe is in agreement with the ¹²⁸Xe/¹³⁰Xe ratio observed in SiC grains.

According to the present s predictions 89% of solar $^{128}\rm{Xe}$ and 98% of solar $^{130}\rm{Xe}$ are produced by the main component.

The MACS of ^{128,130}Xe are well determined, with less than 2% uncertainty ($\sigma(^{128}\text{Xe}) = 262.5 \pm 3.7$ mbarn and $\sigma(^{130}\text{Xe}) = 132.0 \pm 2.1$ mbarn; KADoNiS). Both values are consistent with the uncertainty of the solar Xe abundance, which was estimated theoretically by interpolation of measured cross-sections and abundances of neighbouring elements, through the relation $\sigma N = \text{constant}$ (see Reifarth et al. 2002; Lodders et al. 2009). The above *s* predictions are practically independent of the ²²Ne(α , n)²⁵Mg rate because of the small influence of the stellar neutron flux: by increasing the recommended ²²Ne(α , n)²⁵Mg reaction by a factor of four, ^{128,130}Xe *s*-predictions show marginal variations ($\leq 6\%$). Accordingly, the uncertainties of the theoretical MACS values of ¹²⁷Te and ¹²⁸I of up to a factor of two are affecting the ¹²⁸Xe/¹³⁰Xe ratio by less than 2%.

APPENDIX C:

The aim of this paper is to provide an overview of the major uncertainties that affect the main component: we have focused the analysis on two AGB models (M = 1.5 and 3 M_{\odot} at [Fe/H] = -0.3), selected in the mass and metallicity ranges useful to reproduce the solar *s* distribution of isotopes between 90 $\leq A \leq 204$. However, the study of intermediate-mass or low-metallicity AGB models is essential to understand the *s*-process nucleosynthesis in different environments (e.g., globular clusters, dwarf spheroidal galaxies, intrinsic or extrinsic peculiar stars showing *s* enhancement; see Section 1).

To this purpose, we analyse in this Section two AGB models chosen as illustrative of extended mass and metallicity ranges: a half-solar metallicity 5 M_{\odot} model and a 3 M_{\odot} model at [Fe/H] = -1.

The post-process 3 and 5 M_{\odot} models are based on stellar input data (e.g., temperature during TPs, TDU, and He-intershell masses) of full evolutionary FRANEC models (Straniero et al. 2003, 2000). The maximum temperature at the bottom of the intershell grows slightly as the mass of the H-exhausted core increases (Iben & Renzini 1983): larger core masses are attained by more massive stars and, for a given mass, by more metal-poor stars (see, e.g., Straniero et al. 2006). This allows an efficient activation of the ²²Ne(α , n)²⁵Mg neutron source in these stars.

In IMS stars, the mass of the He intershell is about a factor of ten lower than low-mass models, the efficiency of the TDU decreases by about one order of magnitude or more, and the interpulse phase is much shorter ($\sim 6.5 \times 10^3$ yr). The ${}^{13}C(\alpha, n){}^{16}O$ neutron source is expected to have a small or even negligible effect in these stars. Thus, IMS AGB stars play a minor role in the Galactic enrichment of *s* isotopes, but they are crucial for globular clusters (e.g., D'Orazi et al. 2013). The major uncertainty of IMS stars is the treatment of mass loss. In our IMS models we have adopted an efficient mass loss, but we can not exclude different prescriptions (see Ventura & Marigo 2010, Karakas et al. 2012, Straniero et al. 2014).

Our 5 M_{\odot} model at [Fe/H] = 0.3 is characterised by an He-intershell mass of ~0.003 M_{\odot} , a TDU mass of ~0.001 M_{\odot} and experiences 24 TDU episodes. The maximum temperature at the bottom of the TPs reaches $T_8 \sim 3.6$. The dominant neutron source is the ²²Ne(α , n)²⁵Mg reaction, which is efficiently activated and produces high peak neutron density ($N_n \sim 10^{11} \text{ cm}^{-3}$).

In low-mass models of close-to-solar metallicity, the maximum temperature at the bottom of TPs, although gradually increasing with the pulse number, barely reaches $T_8 = 3$. The 3 M_{\odot} models at [Fe/H] = -1 is instead characterised by a rapidly increasing temperature at the bottom of the convective zone, whose maximum reaches $T_8 = 3.5$ in the advanced TPs inducing a considerable production of the nuclei up to zirconium (and of the few neutron-rich isotopes involved in those *s*-process branchings) via the 22 Ne(α , n)²⁵Mg neutron burst. As for the half-solar metallicity models, the mass loss is considered through the Reimers formula ($\eta = 1$), which allows the model to experience 35 TDU episodes.

We refer to Bisterzo et al. (2010, 2014) for more details on these two AGB models.

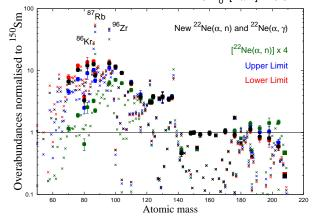


Figure C1. The *s* distribution of a $M = 5 M_{\odot}$ model at half-solar metallicity (*top panel*) obtained with the recommended ²²Ne(α , n)²⁵Mg and ²²Ne(α , γ)²⁶Mg rates (black symbols), compared to the results computed with the lower and upper limits of the ²²Ne(α , n)²⁵Mg rate (red and blue symbols) and with the recommended ²²Ne(α , n)²⁵Mg ×4 (green symbols), while the ²²Ne(α , γ)²⁶Mg reaction is unchanged.

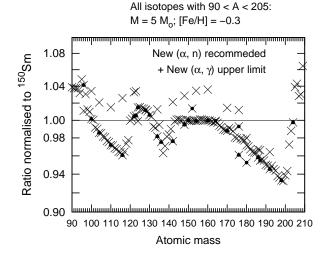


Figure C2. Ratios between the *s* distribution of a M = 5 M_{\odot} model obtained with the recommended ${}^{22}\text{Ne}(\alpha, n){}^{25}\text{Mg}$ and ${}^{22}\text{Ne}(\alpha, \gamma){}^{26}\text{Mg}$ rates (black symbols) compared to the results computed with the ${}^{22}\text{Ne}(\alpha, \gamma){}^{26}\text{Mg}$ rate upper limit (blue symbols).

In Fig. C1, the *s* distribution of a 5 M_{\odot} model at [Fe/H] = -0.3 is shown. The results obtained with the recommended ²²Ne(α , n)²⁵Mg and ²²Ne(α , γ)²⁶Mg rates (black symbols) are compared with those computed with the lower and upper limits of the ²²Ne(α , n)²⁵Mg rate (red and blue symbols) and with the test ²²Ne(α , n)²⁵Mg ×4 (which corresponds to Test A in Section 4.1; green symbols). No changes are applied to the ²²Ne(α , γ)²⁶Mg reaction. All values are normalised to ¹⁵⁰Sm to overcome the major uncertainties of AGB models.

Larger variations are seen for isotopes with A < 100. However, the whole *s* distribution is widely affected: the *s*production factors increase by up to a factor of 1.7 with the upper limit of the recommended ${}^{22}\text{Ne}(\alpha, \mathbf{n}){}^{25}\text{Mg}$ rate,

and by one order of magnitude with Test A. The ²²Ne(α , n)²⁵Mg neutron burst mostly feeds isotopes between 80 $\lesssim A \lesssim 100$ (with abundances about a factor of ten higher than that of ¹⁵⁰Sm), and with a minor extent up to the neutron magic isotopes with N = 82. Note that the ¹⁵⁰Sm abundance (in mass fraction) produced by the 5 M_{\odot} model (with the recommended ²²Ne(α , n)²⁵Mg rate) is about 20 times higher than its initial (solar-scaled) value. In general, the *s*-predictions obtained by IMS stars are almost negligible with respect to the *s* contribution predicted by low-mass AGB models, which produce values of one thousand or more. Exceptions are a few neutron-rich isotopes, ⁸⁶Kr, ⁸⁷Rb, ⁹⁶Zr: they are efficiently produced by the branches at ⁸⁵Kr and ⁹⁵Zr, which are essentially open during TPs.

The competition between the 22 Ne $(\alpha, n)^{25}$ Mg and 22 Ne $(\alpha, \gamma)^{26}$ Mg rates affects mostly the Mg isotopes, while the *s* isotopes heavier than A = 90 show variations smaller than $\sim 6\%$ (Fig. C2).

In Fig. C3, the *s* predictions (normalised to ¹⁵⁰Sm) of a 3 M_{\odot} model are shown. We compare the half-solar metallicity model adopted for the main component with a 1/10 solar metallicity model (*top* and *bottom panels*, respectively). The results obtained by adopting the recommended ²²Ne(α , n)²⁵Mg and ²²Ne(α , γ)²⁶Mg rates are represented by black symbols. The *s* predictions computed with the lower and upper limits of the ²²Ne(α , n)²⁵Mg rate (red and blue symbols) and with the recommended ²²Ne(α , n)²⁵Mg ×4 (Test A in Section 4.1; green symbols) are also displayed for comparison.

Focusing on black symbols, the large dependence on metallicity of the *s* distribution is evident: because the neutron exposure increases with decreasing the iron seeds, the abundances of isotopes with neutron magic numbers N = 50 and 82 are overcome (thus reducing the whole distribution between 90 $\leq A \leq 130$ and 140 $\leq A \leq 204$, respectively) and ²⁰⁸Pb is progressively produced.

As discussed for the main component, the 22 Ne $(\alpha, n)^{25}$ Mg neutron source does not substantially modify the *s* abundances in the half-solar metallicity 3 M_{\odot} model, except in a few branchings. In the low-metallicity model, not only branches are affected, but the whole *s* distribution is widely modified (see green symbols).

The competition between the ²²Ne(α , n)²⁵Mg and ²²Ne(α , γ)²⁶Mg rates affects the Mg isotopes. Marginal variations are found for *s* isotopes heavier than A = 90 (<2%) by adopting the upper limit of the ²²Ne(α , γ)²⁶Mg rate (Fig. C4).

(Fig. C4). The ¹³C(α , n)¹⁶O rate operates efficiently in the M= 3 M_{\odot} model at [Fe/H] = -1, providing a substantial contribution to ²⁰⁸Pb. The present uncertainty associated to the ¹³C(α , n)¹⁶O reaction has marginal effects on *s*-only nuclei (see Fig. C5).

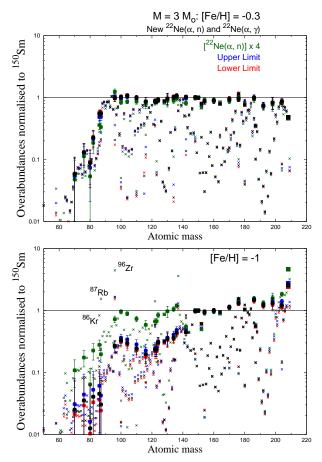


Figure C3. The *s* distribution of a $M = 3 M_{\odot}$ model at [Fe/H] = -0.3 and [Fe/H] = -1 (top and bottom panels respectively) obtained with the recommended ²²Ne(α , n)²⁵Mg and ²²Ne(α , γ)²⁶Mg rates (black symbols), compared to the results computed with the lower and upper limits of the ²²Ne(α , n)²⁵Mg rate (red and blue symbols) and with the recommended ²²Ne(α , n)²⁵Mg rate (red and blue symbols), while the ²²Ne(α , γ)²⁶Mg reaction is unchanged.

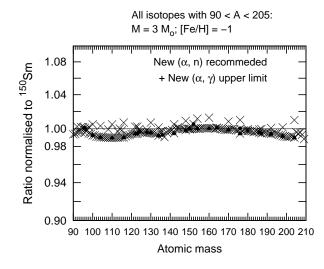


Figure C4. Ratios between the *s* distribution of a M = 3 M_{\odot} model obtained with the recommended ²²Ne(α , n)²⁵Mg and ²²Ne(α , γ)²⁶Mg rates (black symbols) compared to the results computed with the ²²Ne(α , γ)²⁶Mg rate upper limit (blue symbols).

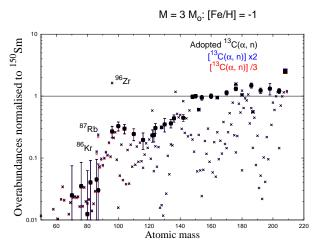


Figure C5. The *s* distribution of a $M = 3 M_{\odot}$ model at [Fe/H] = -1 computed with our adopted ${}^{13}C(\alpha, n){}^{16}O$ rate by Denker et al. (1995; black symbols), with the test [${}^{13}C(\alpha, n){}^{16}O$]×2 (blue symbols) and [${}^{13}C(\alpha, n){}^{16}O$]/3 (red symbols).

This paper has been typeset from a TeX/ $\rm I\!A TeX$ file prepared by the author.