## Anatomy of the $\rho$ resonance from lattice QCD at the physical point

Wei Sun,<sup>1,2</sup> Andrei Alexandru,<sup>3</sup> Ying Chen,<sup>1,2\*</sup> Terrence Draper,<sup>4</sup> Zhaofeng Liu,<sup>1</sup> and Yi-Bo Yang<sup>5</sup>

 $(\chi QCD \ Collaboration)$ 

<sup>1</sup> Institute of High Energy Physics, Chinese Academy of Sciences, Beijing 100049, China

<sup>2</sup> School of Physics, University of Chinese Academy of Sciences, Beijing 100049, China

<sup>3</sup> Department of Physics, George Washington University, Washington, DC 20052, USA

<sup>4</sup> Department of Physics and Astronomy, University of Kentucky, Lexington, KY 40506, USA

<sup>5</sup> Department of Physics and Astronomy, Michigan State University, East Lansing, MI 48824, USA

We propose a strategy to access the  $q\bar{q}$  component of the  $\rho$  resonance in lattice QCD. Through a mixed action formalism (overlap valence on domain wall sea), the energy of the  $q\bar{q}$  component is derived at different valence quark masses, and shows a linear dependence on  $m_{\pi}^2$ . The slope is determined to be  $c_1 = 0.505(3) \,\mathrm{GeV}^{-1}$ , from which the valence  $\pi\rho$  sigma term is extracted to be  $\sigma_{\pi\rho}^{(\mathrm{val})} = 9.82(6)$  MeV using the Feynman-Hellman theorem. At the physical pion mass, the mass of the  $q\bar{q}$  component is interpolated to be  $m_{\rho} = 775.9 \pm 6.0 \pm 1.8$  MeV, which is close to the  $\rho$  resonance mass. We also obtain the leptonic decay constant of the  $q\bar{q}$  component to be  $f_{\rho^-} = 208.5 \pm 5.5 \pm 0.9$ MeV, which can be compared with the experimental value  $f_{\rho}^{\exp} \approx 221$  MeV through the relation  $f_{\rho}^{\exp} = \sqrt{Z_{\rho}} f_{\rho^{\pm}}$  with  $Z_{\rho} \approx 1.13$  being the on-shell wavefunction renormalization of  $\rho$  owing to the first time from QCD, can be taken as the input parameters of  $\rho$  in effective field theory studies where  $\rho$  acts as a fundamental degree of freedom.

PACS numbers: 12.38.Gc, 13.20.Jf, 14.40.Be, 12.39.Fe

#### I. INTRODUCTION

The vector meson  $\rho$  is a well-known hadron resonance which appears in the I = 1 and  $L = 1 \pi \pi$  system with the resonance parameters  $m_{\rho} = 775$  MeV and  $\Gamma_{\rho} = 149$  MeV. On the other hand,  $\rho$  is assigned in the quark model to be the I = 1 member of the  $q\bar{q}$  vector meson nonet with mass around 1 GeV. The connection between the resonance  $\rho$  in experiments and the confined  $q\bar{q}$  quark model  $\rho$  was established by Jaffe by introducing concepts such as *ordinary* and *extraordinary* hadrons [1]. In this picture,  $q\bar{q}$  mesons, glueballs, and hybrids are *ordinary* mesons, which decay into multihadron final states through the creation of new quanta  $(q\bar{q} \text{ pairs or gluons})$  and develop widths proportional to  $1/N_c$ . In the large  $N_c$  limit, ordinary mesons decouple and appear as bound states with discrete energies, such that the Hilbert space is composed of discretized bound states and multi-hadron continuum states. In contrast, extraordinary hadrons show up as resonances in hadronhadron interactions but diminish in large  $N_c$ . As far as the  $\rho$  meson is concerned, there is a confined channel corresponding to the quark model  $\rho$  and its excited states, as well as an open channel of  $\pi\pi$  scattering states. The coupling between both channels results in the  $\rho$  resonance of an  $O(1/N_c)$  width. This argument is coincident with the result of a chiral perturbation theory study of  $\rho$  [2] that while the  $\rho$  mass keeps almost constant, the width decreases with increasing  $N_c$ . This implies that  $\rho$  is a well-defined confined  $q\bar{q}$  state in the  $N_c \to \infty$  limit.

Even though this picture cannot be tested experimentally since  $N_c = 3$  in the real world and  $\rho$  usually shows up as a resonance, one can resort to the lattice QCD formalism for the related investigation. On the finite Euclidean space-time lattice, the eigenstates of the QCD Hamiltonian have a discrete spectrum. For the case of  $\rho$ , if there exists a Hilbert space expanded by both the non-interacting  $\pi\pi$  states and confined  $q\bar{q}$  states, the QCD eigenstates can be viewed as state vectors in this Hilbert space. The last decade witnessed extensive lattice QCD efforts on the  $\rho$  resonance from  $\pi\pi$  scattering [3– 10], where the use of  $q\bar{q}$  operator and  $\pi\pi$  operators is mandatory and the eigen energies are used to extract the resonance parameters of  $\rho$  using Lüscher's formalism [11]. In addition to the great success in this direction, it is also an interesting question whether the would-be confined  $q\bar{q}$  $\rho$  can be accessed directly through the full-QCD lattice calculation. The major consideration is that one can use an interpolation field operator which couples weakly to  $\pi\pi$  states but which couples almost exclusively to  $q\bar{q}$  confined states. We find that the Coulomb gauge fixed wall-source  $q\bar{q}$  operator serves this goal. As such, we can obtain the mass of the  $\rho$  bound state and its decay constant, as well as the chiral behavior of these quantities. Phenomenologically, the properties of the confined  $q\bar{q}$  state  $\rho$  may shed light on the intrinsic dynamics of the  $\rho$  resonance. This strategy can be potentially extended to the study of other resonances, such as  $\Delta$  baryon,  $K^*$  resonance etc.

This paper is organized as follows. Section 2 presents the derivation of the  $m_{\pi}$  dependence of the confined  $q\bar{q} \rho$ mass and the relevant discussion. Section 3 is devoted to the extraction of the leptonic decay constant of  $\rho$ . The conclusions and a summary can be found in Section 4.

<sup>\*</sup>cheny@ihep.ac.cn

### II. $\rho$ MESON MASS

Gauge configurations of  $N_f = 2 + 1$  domain-wall fermions with large spatial volume and physical pion mass have been generated by the RBC & UKQCD Collaborations [12]. This work is based on the 48I gauge ensemble with lattice size  $L^3 \times T = 48^3 \times 96$  [12]. The lattice spacing has been determined to be  $a^{-1} = 1.730(4)$ GeV, such that the spatial extension of the lattice is approximately  $La \sim 5.5$  fm. The light sea quark mass is set to give the pion mass  $m_{\pi}^{\text{(sea)}} = 139.2(4)$  MeV. For the valence quarks, we adopt the overlap fermion action, which is another realization of chiral fermions on the lattice. The low-energy constant  $\Delta_{\text{mix}}$ , which measures the mismatch of the mixed valence and sea pion masses between the domain-wall fermion and the overlap fermion, is shown to be very small [13]. Since overlap fermion accommodates the multi-mass algorithm and the eigenvectors are the same for different quark masses, we use 1000 pairs of eigenvectors plus the zero modes for deflation in calculating quark propagators for several masses on 45 configurations (see Ref [14] for details). The bare mass parameters are chosen as  $am_a^{(\text{val})} = 0.00170, 0.00240, 0.00300, 0.00455, 0.00600$  and 0.02030, which give the pion mass ranging from 114 to 371 MeV. In this way we can discern the chiral behaviors of the mass and the leptonic decay constant of the  $\rho$ meson.

We first extract the decay constant of the pion according to the partially conserved axial current relation

$$m_{\pi}^2 f_{\pi} = (m_u + m_d) \langle 0 | \bar{u} \gamma_5 d | \pi \rangle, \tag{1}$$

which is free of renormalization since the quark mass renormalization constant  $Z_m$  and the renormalization constant  $Z_P$  of the pseudoscalar density  $\bar{u}\gamma_5 d$  satisfy the relation  $Z_m Z_P = 1$  for overlap fermions. We obtain the pion masses and  $\pi$  decay constants which are listed in Table I. Through a linear interpolation in  $m_{\pi}^2$ near the physical pion mass  $m_{\pi} = 139.5$  MeV, we get  $f_{\pi} = 131.3(6)$  MeV, which agrees with RBC&UKQCD's result  $f_{\pi} = 131.1(3)$  MeV on the same lattice and their final theoretical prediction  $f_{\pi} = 130.2(9)$  MeV [12]. RBC&UKQCD also calculate  $f_{\pi}$  on a larger lattice with a smaller lattice spacing,  $a^{-1} = 2.359(7)$  GeV, with a result  $f_{\pi} = 130.9(4)$  MeV. Their  $f_{\pi}$ 's on the two lattices imply very small finite a artifacts. This comparison can be taken as a calibration of our formalism.

In the calculation of the two-point functions in the  $\rho$  channel, the quark propagators are generated by spatial wall-sources after the gauge configurations are fixed to the Coulomb gauge first. This corresponds to using the Coulomb gauge fixed wall-source operator for the charged  $\rho$ ,

$$O_{V,i}^{(\mathbf{w})}(t) = \sum_{\mathbf{y},\mathbf{z}} \bar{u}(\mathbf{y},t)\gamma_i d(\mathbf{z},t).$$
(2)

In principle, this operator couples to all the eigenstates of the lattice Hamiltonian, which can be taken as the

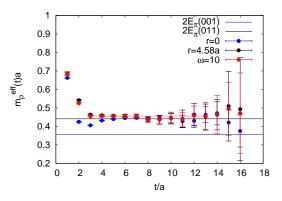


FIG. 1: The effective mass plateaus of  $\rho$  at  $m_{\pi} = 208(2)$  MeV. The blue and black points are from the correlation functions C(r = 0, t) and C(r = 4.58a, t), respectively. The red points are from the mixed correlation function  $C^{\omega}(t) = C(0,t) + \omega C(4.58a,t)$  with the mixing parameter  $\omega = 10$ . The red band shows the fitted mass in the time range  $t/a \in [3, 13]$ . The blue line and the black line are the energies of two non-interacting pions  $2E_{\pi}$  with the momentum modes  $\mathbf{p}a = 2\pi/L(0, 0, \pm 1)$  and  $\mathbf{p}a = 2\pi/L(0, \pm 1, \pm 1)$ , respectively.

linear superpositions of  $\pi\pi(I=1)$  scattering states and the confined  $q\bar{q}$  states.

For the sink operators of the vector, we use the spatially extended operators  $O_{V,i}(\mathbf{x}, t; \mathbf{r})$  by splitting the quark and antiquark field operators with different spatial displacements  $\mathbf{r}$ , namely,  $O_{V,i}(\mathbf{x}, t; \mathbf{r}) = \bar{u}(\mathbf{x}, t)\gamma_i d(\mathbf{x} + \mathbf{r}, t)$ . Subsequently, the two-point functions C(t, r) with different spatial separation r are calculated as

$$C(r,t) = \frac{1}{3N_r} \sum_{\mathbf{x},i,|\mathbf{r}|=r} \langle 0|O_{V,i}(\mathbf{x},t;\mathbf{r})O_{V,i}^{(\mathbf{w})\dagger}(0)|0\rangle, \quad (3)$$

where  $N_r$  is the number of **r**'s that satisfy  $|\mathbf{r}| = r$ .

The effective mass plateaus of C(r,t) with r = 0(blue points) and  $r = \sqrt{20}a = 4.58a$  (black points) at  $m_{\pi} = 208(2)$  MeV are plotted in Fig. 1. It is seen that the plateaus lie on top of each other in the largetime range. The difference of the plateaus in the shorttime range shows the r-dependence of the contamination from higher states. In order to reduce the excited-state contamination, we linearly combine the two correlation functions as  $C_{\text{mix}}(t) = C(0,t) + \omega C(4.58a,t)$  with an optimal mixing parameter  $\omega \approx 10$ , by which we can get a very flat effective mass plateau starting from t/a = 3, as shown in the figure (red points). We fit  $C_{\text{mix}}(t)$ using a single-exponential form in the time range  $t/a \in$ [3, 13] and get  $m_V a = 0.456(4)$  (plotted as a red band), where the error is statistical and is obtained through a jackknife analysis. We also plot the two lowest  $\pi\pi$  Pwave thresholds  $2E_{\pi}(001) = 614$  MeV (shown in Fig. 1) as a blue line) and  $2E_{\pi}(011) = 761$  MeV (shown in Fig. 1 as a black line) with the relative momenta  $\mathbf{p}a =$  $2\pi/L(0, 0, \pm 1)$  and  $\mathbf{p}a = 2\pi/L(0, \pm 1, \pm 1)$ , respectively. Since  $2E_{\pi}(001)$  is far from the expected  $\rho$  mass, the corresponding  $\pi\pi$  state should mix little with  $\rho$  and

TABLE I: The table lists the pion masses  $m_{\pi}$ , the pion decay constants  $f_{\pi}$ , and the masses of  $\rho$  at different bare valence quark masses.

$am_q^{(\mathrm{val})}$	0.00170	0.00240	0.00300	0.00455	0.00600	0.02030
$m_{\pi}(MeV)$	114(2)	135(2)	149(2)	182(2)	208(2)	371(1)
$f_{\pi}(\text{MeV})$	130.3(9)	131.0(9)	131.6(8))		•••	
$m_{ ho}({ m MeV})$	773(7)	775(6)	779(6)	784(5)	789(5)	836(3)

therefore have an energy close to  $2E_{\pi}(001)$ , but we do not observe this state.

The disappearance of the  $\pi\pi$  states can be tentatively understood as follows. Actually, the wall-source operator  $O_{V,i}^{(w)}(t)$  can be re-expressed as

$$O_{V,i}^{(\mathbf{w})}(t) = \sum_{\mathbf{y},\mathbf{z}} \bar{u}(\mathbf{y},t)\gamma_i d(\mathbf{z},t) \equiv \bar{\hat{u}}(\mathbf{0},t)\gamma_i \hat{d}(\mathbf{0},t), \quad (4)$$

where  $\hat{u}(\mathbf{0}, t)$  and  $\hat{d}(\mathbf{0}, t)$  are the Fourier transformed quark fields in the momentum space with the spatial momentum  $\mathbf{q} = \mathbf{0}$ . Qualitatively in the picture of the non-relativistic constituent quark model, the matrix element  $\langle 0|\bar{u}(\mathbf{0},t)\gamma_i\hat{d}(\mathbf{0},t)|\rho^-\rangle$  can be interpreted as the probability amplitude of annihilating a zero-momentum anti-u quark and a zero-momentum d quark in  $\rho^-$  state. If  $\rho^-$  is at rest, then the average momenta of the constituent quarks are zero. Thus there is no suppression for this matrix element. However, for a Pwave  $\pi^-\pi^0$  scattering state, the two pions must have nonzero relative momentum. In the center-of-mass frame of the two pions, let the momenta of  $\pi^-$  and  $\pi^0$  be  $\mathbf{p}$  and  $-\mathbf{p}$ , respectively. Then the average momenta of the anti-u quark in  $\pi^-$  and the d quark in  $\pi^0$ are necessarily non-zero. Therefore the matrix element  $\langle 0|\bar{u}(\mathbf{0},t)\gamma_i\hat{d}(\mathbf{0},t)|\pi^-\pi^0\rangle$  will be strongly suppressed. On the other hand, we assume the  $q\bar{q}$  confined states and the non-interacting  $\pi\pi$  states establish a complete state basis for the Hilbert space when the  $\rho - \pi\pi$  coupling is switched off. After inserting these states, the correlation function Eq. 3 can be expressed as

$$C(r,t) = \frac{1}{3N_r} \sum_{i,|\mathbf{r}|=r} \left[ \langle 0|O_{V,i}(\mathbf{0},t;\mathbf{r})|\rho^- \rangle \frac{1}{2m_{\rho^-}V} \langle \rho^-|O_{V,i}^{(\mathbf{w})\dagger}(0)|0 \rangle + \sum_{\mathbf{p}} \langle 0|O_{V,i}(\mathbf{0},t;\mathbf{r})|\pi^-(\mathbf{p})\pi^0(-\mathbf{p}) \rangle \left(\frac{1}{2E_{\pi}(\mathbf{p})V}\right)^2 \langle \pi^-(\mathbf{p})\pi^0(-\mathbf{p})|O_{V,i}^{(\mathbf{w})\dagger}(0)|0 \rangle + \dots \right]$$

where  $V = L^3 a^3$  is the spatial volume of the lattice,  $1/(2m_{\rho}-V)$  comes from the nomalization of  $|\rho^-\rangle$ , and  $(1/(2E_{\pi}(\mathbf{p})V))^2$  comes from the  $\pi\pi$  state  $|\pi^-(\mathbf{p})\pi^0(-\mathbf{p})\rangle$ . So the contribution of  $\pi\pi$  states has an additional  $1/L^3$ suppression factor.

This discussion also applies to the  $\pi\pi$  state near the threshold  $2E_{\pi}(011) = 761$  MeV. So we argue that the plateau comes predominantly from the would-be  $q\bar{q}$  confined state instead of the corresponding scattering state. In order to understand this theoretically, let us consider a two-state system composed of the  $q\bar{q}$  confined state  $|\rho\rangle$  and the non-interacting  $\pi\pi$  state  $|\pi\pi\rangle$  with  $H_0|\pi\pi\rangle = E_1|\pi\pi\rangle$ ,  $H_0|\rho\rangle = E_2|\rho\rangle$ , where  $H_0$  is the Hamiltonian without coupling between  $\rho$  and  $\pi\pi$ . With the interaction of  $\rho$  and  $\pi\pi$  included, the effective Hamiltonian can be written as the following  $2 \times 2$  matrix in the representation space spanned by  $|\rho\rangle$  and  $|\pi\pi\rangle$ ,  $H = H_0 + H_{\rm I} = \begin{pmatrix} E_1 & x \\ x & E_2 \end{pmatrix}$ . Upon introducing the parameters  $M = \frac{1}{2}(E_1 + E_2)$  (we assume  $E_2 > E_1$ ),

 $\Delta=E_2-E_1$  , and  $\delta=\sqrt{1+4x^2/\Delta^2},$  the eigenvalues of H are  $E_{\pm}=M\pm\frac{1}{2}\Delta\delta,$  which satisfy  $H|\alpha_{\pm}\rangle=E_{\pm}|\alpha_{\pm}\rangle$  with  $|\alpha_{\pm}\rangle=a_{\pm}|\pi\pi\rangle+b_{\pm}|\rho\rangle.$  The explicit expressions of  $a_{\pm}$  and  $b_{\pm}$  are

$$\begin{pmatrix} a_{-} & b_{-} \\ a_{+} & b_{+} \end{pmatrix} = \frac{1}{\sqrt{2\delta}} \begin{pmatrix} \sqrt{\delta+1} & -\sqrt{\delta-1} \\ \sqrt{\delta-1} & \sqrt{\delta+1} \end{pmatrix}.$$
 (5)

Subsequently, the Coulomb wall-source two-point function (note that the state normalization factor 1/2E has been absorbed into the definition of  $|\ldots\rangle$ , since  $\langle \ldots | \ldots \rangle = 1$ ) can be expressed as

$$C(t) = \langle O_P(t)O_W^+(0) \rangle$$
  
=  $\langle 0|O_P|\alpha_-\rangle\langle\alpha_-|O_W^+|0\rangle e^{-E_-t}$   
+  $\langle 0|O_P|\alpha_+\rangle\langle\alpha_+|O_W^+|0\rangle e^{-E_+t}.$  (6)

Applying the relation  $\langle 0|O_W|\pi\pi\rangle = 0$  and defining  $Z_P = \langle 0|O_P|\rho\rangle$  and  $Z_W = \langle 0|O_W|\rho\rangle$ , the above equation can

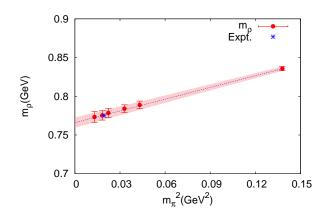


FIG. 2: The  $\rho$  mass  $m_{\rho} = 775.9 \pm 6.0$  MeV at the physical point is interpolated by  $m_{\rho}(m_{\pi}) = m_{\rho}(0) + c_1 m_{\pi}^2$  [16]. The red band shows the error of the interpolation. The experimental value of  $m_{\rho} = 775$  MeV is also plotted as the blue cross for comparison.

be rewritten as

$$C(t) = Z_P Z_W (b_-^2 e^{-E_- t} + b_+^2 e^{-E_+ t})$$
  
=  $Z_P Z_W e^{-(M + \frac{1}{2}\Delta)t} \left[ 1 + \frac{1}{2} x^2 t^2 (1 + O(\Delta t)) \right]$ (7)

where  $M + \frac{1}{2}\Delta = E_2$  is exactly the mass of the  $q\bar{q}$  confined state  $\rho$   $(H_0|\rho\rangle = E_2|\rho\rangle)$  as defined before. One can also estimate x as follows [15]. According to Fermi's Golden Rule, the partial decay width of  $\rho \to \pi\pi$  is expressed as  $\Gamma = 2\pi \langle x^2 \rangle \rho(E)$  (note that  $x = \langle \rho | H_I | \pi\pi \rangle$ ), where the angle bracket means the average over the spatial angle with  $\langle x^2 \rangle = x^2/3$ , and  $\rho(E) = L^3 k E/(16\pi^2)$  is the spectral density. Thus we have  $\Gamma = x^2 L^3 k E/(24\pi)$ , which gives an estimate  $ax \sim 0.025$  using the physical width  $\Gamma_{\rho} \sim 150$  MeV and  $a^{-1} = 1.73$  GeV. If one uses the single-exponential function to fit the correlation function, the contribution of the  $x^2$  term will give roughly  $\leq 1\%$  relative deviation from  $E_2$ , which is much smaller than the statistical errors and negligible. Thus we have argued that the plateau corresponds to the mass of the  $q\bar{q}$  confined state  $\rho$ 

$$C(t) \approx Z_P Z_W e^{-E_2 t}.$$
(8)

We take a similar analysis procedure for the correlation functions at other pion masses, and the extracted masses of  $\rho$  are listed in Table I and are also plotted in Fig. 2 with respect to  $m_{\pi}^2$ , by which the chiral behavior of  $m_{\rho}$ can be investigated. From Fig. 2 it is seen that  $m_{\rho}$  is very linear in  $m_{\pi}^2$  for  $m_{\pi}$  ranging from 114 MeV to 371 MeV. A correlated jackknife analysis using the form [16]

$$m_{\rho}(m_{\pi}) = m_{\rho}(0) + c_1 m_{\pi}^2,$$
 (9)

gives  $m_{\rho}(0) = 766(7)$  MeV and  $c_1 = 0.505(3) \,\text{GeV}^{-1}$ with  $\chi^2/d.o.f = 0.13$ . The  $\rho$  mass at the physical  $m_{\pi}$  is  $m_{\rho} = 775.9 \pm 6.0 \pm 1.8$  MeV, where the second error is due to the 0.23% uncertainty of the lattice spacing. Our data cannot discern higher order terms in  $m_{\pi}$ . We would like to point out that our study is carried out for the first time in the chiral region around the physical point and with chiral fermions, although there have been many lattice studies on this topic [17–20]. We note that  $c_1$  is precisely determined, and serves potentially as a constraint on the chiral perturbation study of  $\rho$ . Furthermore,  $c_1$  is exactly the valence or connected insertion part of the  $\pi\rho$  sigma term from the Feynman-Hellman theorem  $\sigma_{\pi\rho}^{(\text{val})} = m_{\pi}^2 dm_{\rho}/dm_{\pi}^2 = c_1 m_{\pi}^2$ , since the sea is fixed in our partially quenched calculation of  $m_{\rho}$ . From the fitted  $c_1$  in Eq. (9), we find  $\sigma_{\pi\rho}^{(\text{val})} = 9.82(6)$  MeV. One can determine the disconnected part from a direct calculation of the  $m\bar{\psi}\psi$  matrix element in the disconnected three-point correlator.

# III. THE LEPTONIC DECAY CONSTANT OF THE $\rho$ MESON

The calculation of the decay constant of the charged  $\rho$  is straightforward [15, 21–25]. For the charged  $\rho$ , for example,  $\rho^-$ ,  $f_{\rho^-}$  is defined by

$$\langle 0|J_{\mu}^{(-)}(0)|\rho^{-}(\vec{p},\zeta)\rangle = m_{\rho}f_{\rho^{-}}\epsilon_{\mu}(\vec{p},\zeta),$$
 (10)

where  $J_{\mu}^{(-)}(x) = (\bar{u}\gamma_{\mu}d)(x)$  is the charged vector current and  $\epsilon_{\mu}(\vec{p},\zeta)$  is the  $\zeta$ -th polarization vector of  $\rho^{-}$  with  $\zeta = 1, 2, 3$ . The spatial components of  $J_{\mu}^{(-)}(x)$  are actually the operators  $O_{V,i}(x; \mathbf{r} = 0)$ ; therefore, the matrix element defined in Eq. (10) can be extracted from C(r = 0, t). The key challenge is to divide out the matrix element of the wall source operator  $\langle 0|O_{V,i}^{(w)}|V(\vec{p},\zeta)\rangle$ . Usually this matrix element can be derived by calculating the wall-wall correlation function

$$C^{(\mathbf{w})}(t) \equiv \sum_{r} N_{r}C(r,t) = \frac{1}{3} \sum_{i} \langle 0|O_{V,i}^{(\mathbf{w})}(t)O_{V,i}^{(\mathbf{w}),\dagger}(0)|0\rangle$$
$$= \frac{1}{3} \sum_{\mathbf{x},\mathbf{r},i} \langle 0|O_{V,i}(\mathbf{x},t;\mathbf{r})O_{V,i}^{(\mathbf{w}),\dagger}(0)|0\rangle, \qquad (11)$$

where the last equation uses the definition of C(r, t) in Eq. (3).

However, a very large statistics is required to obtain a satisfactory signal-to-noise ratio for this kind of correlation function. The reason for noisy  $C^{(w)}(t)$  is explained as follows. Using the spectral expression  $C(r,t) = \sum_{i} \Phi_n(r)e^{-E_nt}$ , when  $t \to \infty$  one has

$$C^{(w)}(t) \approx \sum_{r} N_r \Phi_1(r) e^{-E_1 t}.$$
 (12)

In practice, we calculate C(r,t) for r ranging from 0 to 10*a* and observe the profile of  $\Phi_1(r)$  for t = 7a where all C(r,t) are almost saturated by the ground state. The  $\Phi_1(r)$  at  $m_{\pi} = 208(2)$  MeV (normalized as  $\Phi_1(0) = 1$ )

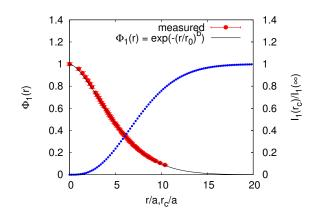


FIG. 3: The red points show  $\Phi_i(r)$  which depicts the falloff of C(r,t) when r increases. The parameterization of  $\Phi_1(r)$  is plotted by the curve. The blue points are the ratios  $I_1(r_c)/I(\infty)$  at different  $r_c$ .

is plotted in Fig. 3 as red points. It is seen that  $\Phi_1(r)$  damps rapidly with r and can be parameterized as

$$\Phi_1(r) = \Phi_1(0) e^{-\left(\frac{r}{r_0}\right)^b},$$
(13)

with the parameters b = 1.60 and  $r_0 = 5.88a$ . The curve illustrates this parameterization in the figure.

We check this at other pion masses and find  $\Phi_1(r)$  is similar for all the cases and is very insensitive to  $m_{\pi}$ . This means that when calculating the wall-to-wall correlation function  $C^{(w)}(t)$ , the C(r, t)'s (see in Eq. (11)) with very large r contribute only noise and make  $C^{(w)}(t)$  very noisy. In order to circumvent this difficulty, we introduce a cutoff  $r_c$  to exclude the contributions of C(r, t)'s with  $r > r_c$  from  $C^{(w)}(t)$  and use the correlation function [26]

$$C^{(w)}(r_c, t) = \sum_{r \le r_c} N_r C(r, t),$$
 (14)

to approximate  $C^{(w)}(t)$ . Letting  $I_1(r') = \int_0^{r'} dr r^2 \Phi_1(r)$ , one can see that the ratio  $C^{(w)}(r_c, t)/C^{(w)}(t)$  can be depicted by the ratio  $I_1(r_c)/I_1(\infty)$  at large t. The ratio  $I_1(r_c)/I_1(\infty)$  using the parameterization above is also plotted in Fig. 3. It approaches to 1 beyond  $r_c = 15a$ and is equal to 0.995 at  $r_c = 20a$ , whose deviation from one is already much smaller than the statistical error. So we take  $C^{(w)}(20a, t)$  as a satisfactory approximation of  $C^{(w)}$  throughout this work.

Using these parameters, the theoretical ratio  $C^{(\mathrm{w})}(r_c,t)/C^{(\mathrm{w})}(t)$  deviates from unity by roughly 0.5% at  $r_c = 20a$  in the time range where the ground state dominates, which is much smaller that the relative error of  $C^{(\mathrm{w})}(r_c,t)$ . So we take  $r_c = 20a$  in practice. With this prescription, we jointly fit the following

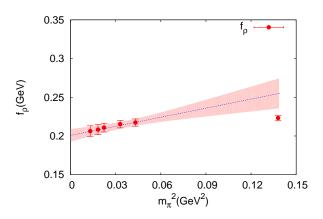


FIG. 4: The decay constant  $f_{\rho}$  obtained at different pion masses. The curve shows the linear interpolation in terms of  $m_{\pi}^2$ .

functions to extract the decay constant,

$$C(0,t) = \sum_{n} 2m_{n}L^{3}f_{n}Z_{n}^{(w)}e^{-m_{n}t}$$

$$C^{(w)}(20a,t) \approx \sum_{n} 2m_{n}L^{3}(Z_{n}^{(w)})^{2}e^{-m_{n}t}, \quad (15)$$

where  $Z_n^{(w)}$  is the matrix element of the wall source operator between the vacuum and the *n*-th state, and  $f_n$ is the decay constant of the *n*-th state according to the definition in Eq. (10). In practice, two exponentials are used in the fit and  $f_1$  is taken as the bare decay constant of  $\rho$ . (The second term is introduced to account for the contamination of higher states.) Since  $f_1$  is sensitive to the value of  $m_1$ , we adopt the single-elimination jackknife analysis procedure as follows. On each jackknife resampled ensemble, we first obtain the mass parameter  $m_1$  from  $C_{\text{mix}}(t)$  defined previously, and then extract  $f_1$ through a joint fit to Eq. (15) with  $m_1$  fixed. After that, we quote the jackknife error of  $f_1$  as the statistical error.

In calculating the renormalization constant  $Z_V$  of the vector current, we use the relation  $Z_V = Z_A$  ( $Z_A$  is the renormalization constant of the axial vector current) since the overlap fermions obey exact chiral symmetry on lattice. Following the non-perturbative renormalization procedure in Ref. [27], we calculate  $Z_A$  from the Ward identity for a few bare quark masses which gives  $Z_A = 1.1045(8)$  in the chiral limit.  $Z_A$  and the renormalized decay constant  $f_\rho$  at different  $m_{\pi}$  are listed in Table II. Figure 4 shows the chiral behavior of  $f_{\rho}$ , from which we get

$$f_{\rho^{\pm}} = 208.5 \pm 5.5 \pm 0.9 \text{ MeV}$$
 (16)

through a linear interpolation in  $m_{\pi}^2$  in the neighborhood of the physical pion mass, or specifically, in the range  $m_{\pi}^2 \in [0.012, 0.044] \text{ GeV}^2$ . We do not include the result at  $m_{\pi} = 0.371 \text{ GeV}$  for the interpolation since the linear fit in  $m_{\pi}^2$  is invalid at this  $m_{\pi}$ . The first error is statistical

TABLE II: The renormalization constant  $Z_A$  obtained at different pion masses, which also gives  $Z_V$  by the relation  $Z_A = Z_V$  for overlap fermions. The renormalized decay constants  $f_\rho$  are also listed in the table.

$m_{\pi}(\text{MeV})$	114(2)	135(2)	149(2)	182(2)	208(2)	371(1)
$Z_A$	1.103(4)	1.103(3)	1.104(2)	1.104(2)	1.105(1)	1.105(1)
$f_{\rho}(\mathrm{MeV})$	206(7)	208(7)	211(6)	215(5)	217(5)	223(3)

and the second is the combined uncertainty of  $Z_V$ , the scale parameter  $a^{-1}$ , and the approximated wall-wall correlation function.

In  $\tau$  decays, the branching fraction of the process  $\tau \rightarrow \rho^- \nu_\tau$  is  $\mathcal{B}_{\rho} = 25.21(33)\%$ , which results from subtracting the 0.31(32)% non- $\rho(770)$  contribution from the  $\tau \to \pi^- \pi^0 \nu_{\tau}$  branching fraction 25.52(9)%) [28].  $\mathcal{B}_{\rho}$  gives  $f_{\rho^-}^{\exp} = 221.1 \pm 1.6$  MeV when  $\Gamma_{\rho}$  is taken into account. On the other hand, the partial decay width  $\Gamma(\rho^0 \to e^+e^-) = 7.04(6) \text{ keV} [28] \text{ gives } f_{\rho^0}^{\text{exp}} = 221(1)$ MeV if one takes the quark-model value  $\bar{Q}^2_{\rho^0} = 1/2$ of  $\rho^0$  effective charge squared.  $f^{\exp}_{\rho^0} \approx f^{\exp}_{\rho^{\pm}}$  is the natural result of the conservation of the vector current (CVC). Obviously the experimental values deviate from our prediction by roughly 6%. This discrepancy can be understood as follows. If the  $q\bar{q}$  confined state  $\rho$  we have obtained is viewed as the free (bare)  $\rho$  state,  $f_{\rho}$  is actually the transition amplitude of the free  $\rho$  to a gauge boson  $(W^{\pm} \text{ for charged } \rho \text{ and photon for the neutral } \rho)$ . When the  $\rho - \pi$  interaction is switched on, according to the LSZ reduction formula, the amplitude  $f_{\rho}^{\exp}$  of the physical  $\rho$ is related to  $f_{\rho}$  by  $f_{\rho}^{\exp} = \sqrt{Z_{\rho}} f_{\rho}$  with  $Z_{\rho} \approx 1.13$  [29] the on-shell wave function renormalization coming from the  $\rho$  self-energy. In other words, the 6% deviation from  $f_{\rho}^{\exp}$  is exactly described by  $\sqrt{Z_{\rho}} \approx 1.06$ .

### IV. CONCLUSION

To summarize, we argue that the  $q\bar{q}$  wall source operator in a fixed gauge can strongly suppress *P*-wave scattering states such that the  $q\bar{q}$  component of an ordinary meson, such as  $\rho$ , can be accessed in lattice QCD study. For the case of  $\rho$ , this  $q\bar{q}$  component can be taken as the bare  $q\bar{q}$  confined state with a mass of  $m_{\rho} =$ 775.9 ± 6.0 ± 1.8 MeV at the physical pion mass, which is almost the same as the pole mass of the  $\rho$  resonance. This observation reinforces the chiral perturbation theory study and the so-called ordinary meson argument of the  $\rho$  resonance that the  $\rho - \pi$  interaction does not shift the mass of  $\rho$  much but contributes to its width.  $m_{\rho}$  is almost linear in  $m_{\pi}^2$  and the slope  $c_1 = 0.505(3) \,\text{GeV}^{-1}$  also gives the valence  $\pi \rho$  sigma term which gives  $\sigma_{\pi\rho}^{(\text{val})} = 9.82(6)$  MeV from the Feynman-Hellman theorem. We also extract the leptonic decay constant of the bare  $\rho^{\pm}$  state to be  $f_{\rho^{\pm}} = 208.5 \pm 5.5 \pm 0.9 \,\text{MeV}$  at the physical  $m_{\pi}$ , whose deviation from the experimental value  $f_{\rho}^{\text{exp}} \approx 221 \,\text{MeV}$  is explained by  $f_{\rho}^{\text{exp}} = f_{\rho^{\pm}} \sqrt{Z_{\rho}}$  with  $Z_{\rho} \approx 1.13$  being the on-shell wavefunction renormalization of  $\rho$  owing to the  $\rho - \pi$  interaction. This study may shed new light on the nature of the  $\rho$  resonance and also be helpful to understand the properties of other hadron resonances.

### ACKNOWLEDGEMENT

We are very grateful to the valuable discussion with Prof. Q. Zhao and Prof. K.-F. Liu. We thank the RBC&UKQCD Collaborations for providing us their DWF gauge configurations. The work is supported in part by the U.S. DOE Grant No. DE-SC0013065, and also by the National Nature Science Foundation of China (NSFC) under Grants No. 11335001, No. 11575196, No. 11575197 and No. 11621131001 (CRC110 by DFG and NSFC). A.A. is supported in part by the National Science Foundation CAREER grant PHY-1151648 and by U.S. DOE Grant No. DE-FG02-95ER40907. Y. C. thanks the support by the CAS Center for Excellence in Particle Physics (CCEPP). This research used resources of the Oak Ridge Leadership Computing Facility at the Oak Ridge National Laboratory, which is supported by the Office of Science of the U.S. Department of Energy under Contract No. DE-AC05-00OR22725.

- R.L. Jaffe, AIP Conf. Proc., 964: 1 (2007); Prog. Theor. Phys. Suppl., 168: 127 (2007) [arXiv:hep-ph/0701038].
- [2] J.R. Pelaez, Phys. Rev. Lett. **92**: 102001 (2004) [arXiv:hep-ph/0309292].
- [3] X. Feng, K. Jansen, D.B. Renner, Phys. Rev. D, 83: 094505 (2011) [arXiv:1011.5288(hep-lat)].
- [4] C. Pelissier and A. Alexandru, Phys. Rev. D, 87: 014503 (2013) [arXiv:1211.0092 (hep-lat)].
- [5] S. Aoki et al. (PACS-CS Collaboration), Phys. Rev. D,

84: 094505 (2011) [arXiv:1106.5365 (hep-lat)].

- [6] J.J. Dudek, R.G. Edwards, and C.E. Thomas (Hadron Spectrum Collaboration), Phys. Rev. D, 87: 034505 (2013), Phys. Rev. D, 90: 099902(E) (2014) [arXiv:1212.0830 (hep-ph)].
- [7] G. Bali *et al.* (RQCD Collaboration), Phys. Rev. D, 93: 054509 (2016) [arXiv:1512.08678 (hep-lat)].
- [8] D. Guo, A. Alexandru, and R. Molina, Phys. Rev. D, 94: 034501 (2016) [arXiv:1605:03993 (hep-lat)].

- [9] Z. Fu and L. Wang, Phys. Rev. D, 94: 034505 (2016) [arXiv:1608.07478 (hep-lat)].
- [10] J. Bulava, B. Fahy, B. Hörz, K.J. Juge, C. Morningstar, and C.H. Wong, Nucl. Phys. B, **910**: 842 (2016) [arXiv:1604.05593 (hep-lat)].
- [11] M. Lüscher, Commun. Math. Phys. 105: 153 (1986).
- T. Blum *et al.* (RBC and UKQCD Collaborations), Phys. Rev. D, **93**: 074505 (2016) [arXiv:1411.7017 (hep-lat)].
- [13] M. Lujan, A. Alexandru, Y. Chen, T. Draper, W. Freeman, M. Gong, F.X. Lee, A. Li, K.-F. Liu, and N. Mathur, Phys. Rev. D, 86: 014501 (2012) [arXiv:1204.6256 (hep-lat)].
- [14] A. Alexandru, M. Lujan, C. Pelissier, B. Gamari and F. X. Lee, arXiv:1106.4964 (hep-lat).
- [15] C. McNeile and C. Michael (UKQCD Collaboration), Phys. Lett. B, 556: 177(2003) [arXiv:hep-lat/0212020].
- [16] P.C. Bruns and U.-G. Meissner, Eur. Phys. J., C 40: 97 (2005).
- [17] C.W. Bernard, et al., Phys. Rev. D, 64: 054506 (2001)
   [arXiv: hep-lat/0104002].
- [18] D.B. Leinweber, A.W. Thomas, K. Tsushima and S.V. Wright, Phys. Rev. D, **64**: 094502 (2001) [arXiv: hep-lat/0104013].
- [19] C.R. Allton, W. Armour, D.B. Leinweber, A.W. Thomas and R.D. Young, Phys. Lett. B 628: 125 (2005) [arXiv: hep-lat/0504022].
- [20] W. Armour, C.R. Allton, D.B. Leinweber, A.W. Thomas

and R.D. Young, J. Phys. G, **32**: 971 (2006) [arXiv: hep-lat/0510078].

- [21] R. Lewis and R.M. Woloshyn, Phys. Rev. D, 56: 1571 (1997) [arXiv: hep-lat/9610027].
- [22] A. Ali Khan *et al.* (CP-PACS Collaboration), Phys. Rev. D, **65**: 054505 (2002) [arXiv: hep-lat/0105015].
- [23] M. Gockeler, R. Horsley, D. Pleiter, P.E.L. Rakow, G. Schierholz, W. Schroers, H. Stüben, and J.M. Zanotti, Proc. Sci. LAT, **2005**: 063 (2006) [arXiv: hep-lat/0509196].
- [24] K. Hashimoto and T. Izubuchi, Prog. Theor. Phys. 119: 599 (2008) [arXiv:0803.0186 (hep-lat)].
- [25] K. Jansen, C. McNeile, C. Michael, and C. Urbach (ETM Collaboration), Phys. Rev. D, 80: 054510 (2009) [arXiv:0906.4720 (hep-lat)].
- [26] K. F. Liu, J. Liang and Y. B. Yang, Phys. Rev. D, 97: 034507 (2018) [arXiv:1705.06358 (hep-lat)].
- [27] Z. Liu, Y. Chen, S.-J. Dong, M. Glatzmaier, M. Gong, A. Li, K.-F. Liu, Y.-B. Yang, and J.-B. Zhang ( $\chi$ QCD Collaboration), Phys. Rev. D, **90**: 034505 (2014) [arXiv:1312.7628 (hep-lat)].
- [28] C. Patrignani al. (Particle Data Group), Chin. Phys. C, 40: 100001 (2016).
- [29] F. Jegerlehner and R. Szafron, Eur. Phys. J. C, 71: 1632 (2011) [arXiv:1101.2872 (hep-ph)].