Coupled collective and Rabi oscillations triggered by electron transport through a photon cavity

Vidar Gudmundsson,^{1, *} Anna Sitek,^{1, 2} Pei-yi Lin,¹ Nzar Rauf

Abdullah,¹ Chi-Shung Tang,^{3,†} and Andrei Manolescu^{4,‡}

¹Science Institute, University of Iceland, Dunhaga 3, IS-107 Reykjavik, Iceland

²Department of Theoretical Physics, Wrocław University of Technology, 50-370 Wrocław, Poland

³Department of Mechanical Engineering, National United University, Miaoli 36003, Taiwan

⁴School of Science and Engineering, Reykjavik University, Menntavegur 1, IS-101 Reykjavik, Iceland

We show how the switching-on of an electron transport through a system of two parallel quantum dots embedded in a short quantum wire in a photon cavity can trigger coupled Rabi and collective electron-photon oscillations. We select the initial state of the system to be an eigenstate of the closed system containing two Coulomb interacting electrons with possibly few photons of a single cavity mode. The many-level quantum dots are described by a continuous potential. The Coulomb interaction and the para- and dia-magnetic electron-photon interactions are treated by exact diagonalization in a truncated Fock-space. To identify the collective modes the results are compared for an open and a closed system with respect to the coupling to external electron reservoirs, or leads. We demonstrate that the vacuum Rabi oscillations can be seen in transport quantities as the current in and out of the system.

PACS numbers: 73.23.-b, 78.67.-n, 42.50.Pq, 73.21.Hb, 73.21.La

Introduction.-Fine-tuning of the electron-photon interaction has opened up new possibilities in semiconductor physics. The transport of electrons through quantum dots assisted by up to four photons in the teraherz frequency range has been observed [1], and double quantum dots have been used to detect single-photons from shot-noise in electron transport through a quantum point contact [2]. The properties and control of atomic or electronic systems in photonic cavities is a common theme in the research effort of many teams working on various aspects of quantum cavity electrodynamics and related fields [3–10]. The non-local single-photon transport properties of two sets of double quantum dots within a photon cavity has recently been modeled [11], and also a pump-probe scheme for electron-photon dynamics in a hybrid conductor-cavity system with one electron reservoir [12]. Many tasks in quantum information processing might be served by mixed photon-electronics circuits. In order to model such systems we need to combine methods and tools that have traditionally been used and developed in the fields of time-dependent electron transport and quantum optics. In this publication we show how time-dependent electron transport through a nanoscale system embedded in a photon cavity could be used to detect vacuum Rabi-oscillations in it. In order to do so we use a generalized master equation (GME) formalism for time-dependent electron transport, that was initially developed for quantum optics systems [13, 14].

The closed system in equilibrium.—We consider a twodimensional electron system lying in the xy-plane (GaAsparameters, $\kappa = 12.4$, and $m^* = 0.067m_e$), subject to a homogeneous external weak magnetic field in the zdirection (B = 0.1 T). The system represents a short quantum wire with parabolic confinement in the ydirection, with energy $\hbar\Omega_0 = 2.0$ meV, but hard walls in the x-direction. Two shallow parallel quantum dots are embedded in the wire as is illustrated in Fig. 1. The external magnetic field and the parabolic confinement define the natural length scale $a_w = \sqrt{\hbar/(m^*\Omega_w)}$, with $\Omega_w = \sqrt{\Omega_0^2 + \omega_c^2}$, where $\omega_c = (eB/m^*c)$. The Coulomb interaction of the electrons in the system is considered using configuration interaction in a truncated Fock-space. The 2D electron system is placed in a photon cavity with one mode of energy $E_{\rm EM}$ and linear polarization in the xor y-direction. For the electron-photon interaction we re-

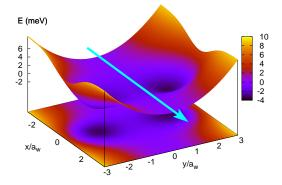


FIG. 1. (Color online) The potential landscape defining the two parallel quantum dots in a short parabolically confined quantum wire. The arrow (cyan) indicates the general direction (x-direction) of electron transport after the system has been opened up. The effective magnetic length $a_w = 23.8$ nm, $\hbar\Omega_0 = 2.0$ meV, and B = 0.1 T.

tain both the para- and the dia-magnetic terms without the rotating wave approximation, but consider the wavelength much larger than the size of the electron system [15, 16]. The two parts of the electron-photon interaction are used since we consider the system both on and off resonance [17]. We begin by using the electron-photon coupling strength $g_{\rm EM} = 0.05$ meV. Not all types of cavities may admit an external perpendicular magnetic field. We keep it in the model in order to take proper care of the spin degree of freedom in the numerical calculations and to track possible effects of the coupling of the electron motion along or perpendicular to the short quantum wire.

The energy spectrum of the closed system is displayed in Fig. 2(a) together with information about the electron, photon, and spin content of the lowest eigenstates for a photon field with *y*-polarization and energy $E_{\rm EM}$ chosen close to the confinement frequency $\hbar\Omega_0$. We obtain a vac-

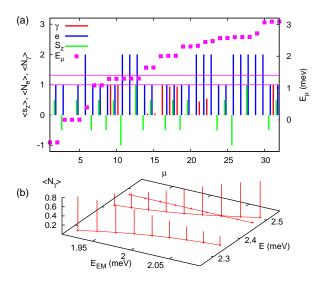


FIG. 2. (Color online) (a) The lowest part of the energy spectrum E_{μ} (squares, units of meV) for the closed system vs. state number μ . The photon content $\langle N_{\gamma} \rangle$ of the states is indicated with vertical red bars, and the electron content $\langle N_e \rangle$ and the spin $\langle s_z \rangle$ (units of \hbar) with blue and green bars, respectively. The photons are *y*-polarized with energy $E_{\rm EM} = 2.0$ meV. The two horizontal lines indicate the chemical potentials of the biased leads that are coupled to the system to open it up to electrons, as discussed further in the text. (b) The Rabi vacuum splitting of the two-electron states $|21\rangle$ and $|22\rangle$. The photon content is indicated with red bars. The two-electron state $|23\rangle$ with vanishing photon content enters the Rabi-splitting regime and participates in the transport. $g_{\rm EM} = 0.05$ meV.

uum Rabi splitting for the two-electron state containing one photon resulting in the Rabi pair ($|\check{21}\rangle$, $|\check{22}\rangle$) seen in Fig. 2(b). We denote by $|\check{\mu}\rangle$ the composite many-body electron-photon eigenvectors [15, 16].

The closed system out of equilibrium.-We now consider a short classical electromagnetic pulse perturbing the closed system. The time-evolution of the system is calculated by direct integration of the Liouville-von Neumann equation for the density matrix [18, 19]. We start the time-evolution for the system in two different states, with

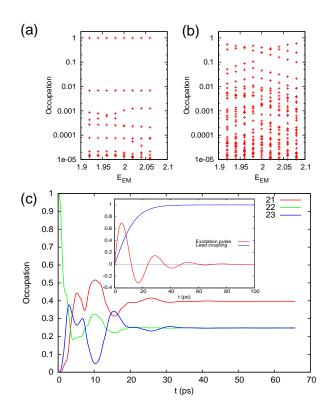


FIG. 3. (Color online) For the closed system, (a) the occupation of states $|\check{\mu}\rangle$ for x-polarization and excitation in the x-direction. (b) The occupation for y-polarization and excitation in the y-direction. (c) The transient occupation for ypolarization and excitation in the y-direction for $E_{\rm EM} = 2.0$ meV. The inset shows the temporal part of the excitation pulse compared to the switching function for the lead coupling. The initial state is the lowest energy two-electron Rabisplit state with photon content $\gtrsim 0.5$, for the y-polarization, but the two-electron ground state for the x-polarization.

the cavity photons having either x- or y-polarization, and with the excitation pulse with the same polarization as the photons. In the x-polarization case we use the twoelectron ground state $|\check{6}\rangle$. For the y-polarization we select the Rabi-split state with the higher photon content $(\gtrsim 0.5)$. After the excitation pulse has vanished the occupation is constant and is seen in Fig. 3(a) and (b), for the two cases. The pulse is shown in the inset of Fig. 3(c) (red curve).

The former excitation (x-polarization) gives a gapped spectrum for which most transitions can be related to known dipole active many-body states [20]. The latter excitation (y-polarization) is very close to a resonance in the system and results in the activation of many transitions visible in Fig. 3(b). More important is the fact that this type of low frequency excitation pulse not only causes the occupation of the other Rabi-vacuum-split state, i. e. $|21\rangle$ together with $|23\rangle$, but also a strong entanglement between the Rabi-vacuum-components (signaled by large off-diagonal elements in the density matrix). The system is far from an eigenstate and, as displayed in Fig. 4, it shows very strong pure Rabi-oscillations in the mean photon number, Fig. 4(b), that are even present in the Fourier component of the expectation value of the center of mass y coordinate, see Fig. 4(a). If the photon energy is not in resonance with the confinement energy the excitation spectrum of the mean values of the center of mass coordinates is generally simpler for not too strong an excitation. This case was already accounted for in Fig. 3(a), where an x-polarized photon field is not in resonance with the electrons and higher states above the ground state are only slightly occupied and no low energy modes are excited.

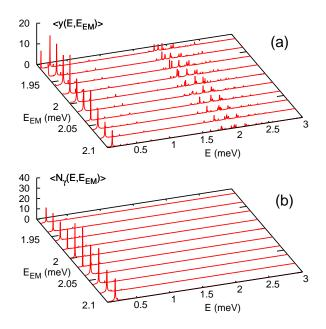


FIG. 4. (Color online) The Fourier spectra in case of the closed system for (a) the center of mass coordinate $\langle y \rangle$, and (b) the mean photon number $\langle N_{\gamma} \rangle$ for the initial lowest energy Rabi-split two-electron state with photon content $\gtrsim 0.5$. $g_{\rm EM} = 0.05$ meV.

The open system.-We have seen how an external electrical pulse can be used to excite the system out of a many-body eigenstate with a constant photon number, into entangled states with an oscillating photon number. If we increase the frequency of the excitation pulse the two Rabi-split states get less entangled and smaller Rabi amplitude is observed. The question is thus what happens if instead of applying an electrical pulse we open up the system for transport of electrons through it. Can we expect to see Rabi-oscillations then? To accomplish this we describe the coupling of the system to two external parabolic semi-infinite leads with a non-Markovian GME, selecting a time-dependent coupling function shown in the inset of Fig. 3(c). The coupling function has a similar timescale as the external electrical pulse had. The GME formalism with our spatially dependent coupling of states in the leads and the system has been described elsewhere [15, 16] (here, the lead-system coupling strength is 0.5 meV and the lead temperature T = 0.5 K). The chemical potentials of the left (L) and right (R) leads, $\mu_L = 1.4$ meV and $\mu_R = 1.1$ meV, respectively, are chosen to include 3 two-electron and 2 one-electron states in the bias window, as is indicated in Fig. 2(a). Due to the geometry of the system the two-electron states have low coupling to the leads, their charge densities being low in the contact area of the central system. In the case of a y-polarized photon field approximately in resonance with the y-confinement potential we observe small oscillations in the mean photon number seen in Fig. 5(a). The oscillations are small since the GMEformalism as applied here is only valid for weak contacts to the leads. The frequency of the oscillations coincides

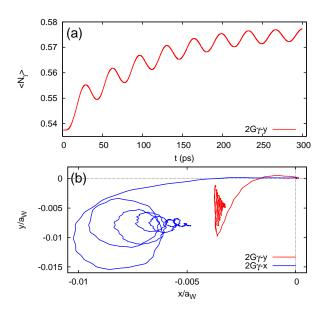


FIG. 5. (Color online) For the open system (a) the mean photon number $\langle N_{\gamma} \rangle$ for y-polarization, and (b) the mean orbit of the center of mass for x-polarization (blue) and y-polarization (red) for the initial lowest energy Rabi-split two-electron state with photon content $\gtrsim 0.5$ (y-polarization), and the lowest energy two-electron one-photon state (x-polarization). $E_{\rm EM} = 2.0$ meV, $g_{\rm EM} = 0.05$ meV.

with the Rabi-frequency observed in the closed system, and the Jaynes Cummings model [21] when the states $|\check{6}\rangle$ and $|\check{2}\check{2}\rangle$ (see Fig. 2(a)) are taken as the "atomic states" with our electron-photon coupling strength, $g_{\rm EM} = 0.05$ meV, and photon energy $E_{\rm EM} = 2.0$ meV.

We are here describing different ways to 'excite' an electron-photon system confined by a continuous potential. In order to describe correctly the strong electronphoton interaction we need a large basis in the Fock space. As a byproduct we can see collective oscillations emerging in the system opened up for transport, even in the weak coupling limit. In Fig. 5(b) we see the mean orbit of the center of mass of the two electrons for the two linear polarizations of the photon field. In both cases the center of mass is shifted from the center of the system (x = y = 0) to the left, as one of the electrons starts to seep slowly from the system into the right lead, performing revolutions that are synchronized with the oscillations of the photon number. We see effects of the weak magnetic field, and the dissipation of energy to the leads. The occupation of the initial two-electron state is getting less probable whereas lower energy one-electron states are gaining occupation probability. Fig. 5(b) shows how the system off resonance (blue curve) shows a simple spatial damped oscillation influenced by the magnetic field. In case of the Rabi-resonance (red curve) the oscillation is almost entierly in the direction dictated by the electrical component of the photon.

The energy of the Rabi-splitting as a function of the coupling constant $g_{\rm EM}$ is compared for the open and the closed systems in Fig. 6. The splitting for the open and

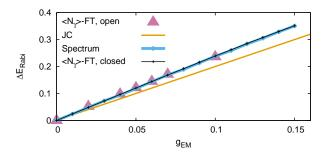


FIG. 6. (Color online) The energy of the Rabi-splitting as found from the energy spectrum (Spectrum), the Fourier analysis of the oscillations in the mean photon number $\langle N_{\gamma} \rangle$ for the closed system ($\langle N_{\gamma} \rangle$ -FT, closed), the open system ($\langle N_{\gamma} \rangle$ -FT, open), and the two-level Jaynes-Cummings model (JC). B = 0.1 T, $E_{\rm EM} = 2.0$ meV.

the closed system agree within the accuracy of the numerical calculations. They are a bit higher than the value known for the two-level Jaynes-Cummings model $\Delta E_{\text{Rabi}}^{\text{JC}} = \sqrt{(\hbar\omega_r)^2 + \delta^2}$, with the detuning $\delta = 7.44 \mu \text{eV}$ and $\hbar\omega_r = 2g_{\text{EM}}$ for the vacuum Rabi-oscillations. This can be expected for a multilevel model [22].

Due to the restriction of the GME formalism to weak contacts the effects of the Rabi-oscillations on the current in the leads is minor. But if the system is initially excited by an external electrical pulse before it is opened up for transport the initial state for the transport would be a highly entangled state of the Rabi-split states and the current in the leads would reflect that, as can be seen in Fig. 7. The oscillations in the current caused by the vacuum Rabi-oscillations decay with time as the occupation of the two-electron Rabi-split pair of states get less probable as charge enters and leaves the system.

Discussion and summary.—Effort has been put into guaranteeing the accuracy of the results presented here. The methods employed have been based on a grid-free numerical approach in an appropriate basis. We have used a so-called 'stepwise introduction of model complexities

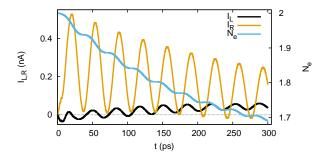


FIG. 7. (Color online) For the open system the left and right currents (black and gold, respectively, left *y*-axis), and the mean number of electrons (blue, right *y*-axis) in case of full entanglement for the Rabi-split states $|21\rangle$ and $|22\rangle$ as initial states for a *y*-polarized photon field. $E_{\rm EM} = 2.0$ meV.

with the necessary truncation' introduced elsewhere [15]. The needed basis size was in the range of 120 to 6000.

We show that even a weak contact of the central system to the external leads causes collective oscillations of the electrons and the photons in the system. Opposite to what happens in the closed system the collective oscillations in the open system can change their character as the state of the central system evolves irreversibly in time. In order to describe the collective coupled oscillations of the strong interacting photons and electrons it is necessary to resort to large bases of electron states and include both the para- and the dia-magnetic interactions.

In the closed system we observe strong vacuum Rabioscillations in the photon content when the photon frequency is close to the parabolic lateral confinement frequency and its polarization is in the perpendicular direction (y-direction). This situation favorites excitation by a low frequency perpendicular electrical pulse, as the vacuum Rabi-splitting of the two-electron state is small. The excitation pulse then effectively puts the system into an entangled state of the two Rabi-split states.

The vacuum Rabi-oscillation is also seen in the open system under the same initial conditions for the photon field, but its amplitude is small as the contacts to the leads are not very effective in forming an entangled state of the Rabi-split states. This can be enhanced by first exciting the system by an external electric pulse before it is opened up for electron transport.

There are two main reasons for selecting a parallel double quantum dot system here. First, they can capture states with two-electrons which have a rich spectrum of collective oscillations that can be excited by the transport. Second, in order to observe Rabi- and collective oscillations we need the system to be weakly contacted to the leads for the initial state to be slowly decaying. For this purpose the two-electron states in parallel dots are particularly convenient, as their coupling to the leads is highly tunable [23].

This work was financially supported by the Research

Fund of the University of Iceland, and the Icelandic Instruments Fund. We acknowledge also support from the computational facilities of the Nordic High Performance Computing (NHPC), and the Nordic network NANOCONTROL, project No.: P-13053, and the Ministry of Science and Technology, Taiwan through Contract No. MOST 103-2112-M-239-001-MY3.

* vidar@hi.is

- [†] cstang@nuu.edu.tw
- [‡] manoles@ru.is
- K. Shibata, A. Umeno, K. M. Cha, and K. Hirakawa, Phys. Rev. Lett. **109**, 077401 (2012).
- [2] S. Gustavsson, M. Studer, R. Leturcq, T. Ihn, K. Ensslin, D. C. Driscoll, and A. C. Gossard, Phys. Rev. Lett. 99, 206804 (2007).
- [3] P. Goy, J. M. Raimond, M. Gross, and S. Haroche, Phys. Rev. Lett. 50, 1903 (1983).
- [4] E. Gallardo, L. J. Martnez, A. K. Nowak, H. P. van der Meulen, J. M. Calleja, C. Tejedor, I. Prieto, D. Granados, A. G. Taboada, J. M. Garca, and P. A. Postigo, Opt. Express 18, 13301 (2010).
- [5] T. Frey, P. J. Leek, M. Beck, A. Blais, T. Ihn, K. Ensslin, and A. Wallraff, Phys. Rev. Lett. **108**, 046807 (2012).
- [6] K. D. Petersson, L. W. McFaul, M. D. Schroer, M. Jung, J. M. Taylor, A. A. Houck, and J. R. Petta, Nature, 380 (2012).
- [7] M. Maragkou, A. K. Nowak, E. Gallardo, H. P. van der Meulen, I. Prieto, L. J. Martinez, P. A. Postigo, and J. M. Calleja, Phys. Rev. B 86, 085316 (2012).

- [8] A. Carmele, J. Kabuss, F. Schulze, S. Reitzenstein, and A. Knorr, Phys. Rev. Lett. **110**, 013601 (2013).
- [9] O. Kyriienko, A. V. Kavokin, and I. A. Shelykh, Phys. Rev. Lett. **111**, 176401 (2013).
- [10] A. M. Alexeev, I. A. Shelykh, and M. E. Portnoi, Phys. Rev. B 88, 085429 (2013).
- [11] C. Bergenfeldt and P. Samuelsson, Phys. Rev. B 87, 195427 (2013).
- [12] T. L. van den Berg, C. Bergenfeldt, and P. Samuelsson, Phys. Rev. B **90**, 085416 (2014).
- [13] R. Zwanzig, J. Chem. Phys. **33**, 1338 (1960).
- [14] S. Nakajima, Prog. Theor. Phys. 20, 948 (1958).
- [15] V. Gudmundsson, O. Jonasson, T. Arnold, C.-S. Tang, H.-S. Goan, and A. Manolescu, Fortschritte der Physik **61**, 305 (2013).
- [16] V. Gudmundsson, O. Jonasson, C.-S. Tang, H.-S. Goan, and A. Manolescu, Phys. Rev. B 85, 075306 (2012).
- [17] O. Jonasson, C.-S. Tang, H.-S. Goan, A. Manolescu, and V. Gudmundsson, New Journal of Physics 14, 013036 (2012).
- [18] V. Gudmundsson, C.-S. Tang, and A. Manolescu, Phys. Rev. B 67, 161301(R) (2003).
- [19] V. Gudmundsson, S. Hauksson, A. Johnsen, G. Reinisch, A. Manolescu, C. Besse, and G. Dujardin, Annalen der Physik **526**, 235 (2014).
- [20] T. Arnold, C.-S. Tang, A. Manolescu, and V. Gudmundsson, Journal of Optics 17, 015201 (2015).
- [21] E. T. Jaynes and F. W. Cummings, Proc. IEEE. 51, 89 (1963).
- [22] M. Alexanian and S. K. Bose, Phys. Rev. A 52, 2218 (1995).
- [23] V. Gudmundsson, Y.-Y. Lin, C.-S. Tang, V. Moldoveanu, J. H. Bardarson, and A. Manolescu, Phys. Rev. B **71**, 235302 (2005).