Electrical and magnetic properties of La_{0.5}Rh₄Sb₁₂ filled skutterudite synthesized at high pressure

S. Ibuka^{1,*}, M. Imai, M. Miyakawa, T. Taniguchi

National Institute for Materials Science, Tsukuba, Ibaraki 305-0047, Japan

Abstract

A filled skutterudite, $La_{0.5}Rh_4Sb_{12}$, with a lattice constant of 9.284(2) Å was synthesized using a high-pressure technique. The electrical resistivity showed semiconducting behavior and the energy gap was estimated to be more than 0.08 eV. Magnetic susceptibility measurements indicated temperatureindependent diamagnetism, which originates from Larmor diamagnetism. The electrical properties of this compound are more similar to those of the $La_{0.5}Rh_4As_{12}$ semiconductor with an energy gap of 0.03 eV than to those of the $La_{0.6}Rh_4P_{12}$ superconductor.

Keywords: Semiconductors, Solid state reactions, Electronic properties, X-ray diffraction

1. Introduction

Filled skutterudites $R_x M_4 X_{12}$ (R = rare-earth; M = Fe, Ru, Os, etc.; X = P, As, and Sb), which crystallize with the LaFe₄P₁₂-type structure (Space group: $Im\bar{3}$, Z = 2) [1], exhibit a variety of physical properties, including superconductivity, semiconductivity, ferromagnetism and antiferromagnetism, depending on the combination of R, M and X [2, 3].

The highest superconducting transition temperature T_c among $R_x M_4 X_{12}$ was 10.3 K for LaRu₄As₁₂ [4] before the discovery of superconductivity with $T_c = 17$ K for La_{0.6}Rh₄P₁₂, which was synthesized using the high-pressure

^{*}Corresponding author

Email address: ibuka@post.j-parc.jp (S. Ibuka)

¹Present address: High Energy Accelerator Research Organization, Tokai, Ibaraki 319-1106, Japan.

technique reported by Shirotani and colleagues in 2005 [5–8]. The relatively high T_c in the latter filled skutterudite has encouraged materials scientists to search for new superconductors with similar compositions. One feature of $La_{0.6}Rh_4P_{12}$ is that it includes a cobalt group element, M = Rh; most of the existing filled skutterudites involve iron group elements. If filled skutterudites with cobalt group elements are synthesized under ambient pressure, then the site occupancy of the R atoms will become rather low, as observed for $La_{0.2}Co_4P_{12}$ [9] and $La_{0.05}Rh_4Sb_{12}$ [10]. Thus, the high site occupancy of $La_{0.6}Rh_4P_{12}$ can be attributed to high-pressure synthesis, and is believed to be essential for superconductivity. A new candidate superconductor is $La_xRh_4Sb_{12}$, because $La_{0.5}Rh_4As_{12}$ synthesized at high pressure was reported not to be a superconductor, but rather a semiconductor with a narrow energy gap $E_{\rm g}$ of 0.03 eV [11, 12]. Therefore, with the aim of finding a new superconductor, $La_x Rh_4 Sb_{12}$ filled skutterudites were synthesized utilizing high-pressure techniques. The synthesis conditions were optimized to reduce the impurity phases and obtain a sample with a high La-site occupancy. Electrical resistivity and magnetic susceptibility measurements were then performed to verify whether $La_{x}Rh_{4}Sb_{12}$ is a superconductor.

2. Materials and methods

To determine the optimal conditions for the solid-state synthesis of polycrystalline $La_{x}Rh_{4}Sb_{12}$, samples were synthesized using starting materials with various atomic ratios at different temperatures and pressures. The purity of the starting materials was 99.9% for La, 99.9% for Rh and 99.999%for Sb. Rh_{3.7}Sb₁₂, which consists of RhSb₃ and Sb, was prepared in advance by solid-state reaction at ambient pressure. These materials were weighed with molar ratios of La:Rh:Sb = 1:4:12 and 0.5:3.7:12, La:Rh_{3.7}Sb₁₂ = 0.5:1, and La:Sb = 1:3 in an argon-gas-filled glove box, and ground for 3 min using a vibrating mill. The following procedures were different between the high-pressure and ambient pressure syntheses. For high-pressure synthesis, the resulting powder was pressed into a pellet, placed in a hexagonal boron nitride capsule, sealed in a gold capsule under an argon gas atmosphere, and heat-treated at 1073 or 1173 K under pressures of 5.5 or 7.7 GPa for 2 h using a belt-type high-pressure apparatus [13]. For ambient pressure synthesis, a pellet of the milled materials was placed in an alumina crucible, sealed in a quartz tube under an argon gas atmosphere, and heat-treated at 1073 K for 100 h in an electric furnace. The samples were characterized using powder X-ray diffraction (XRD; RINT TTR-III, Rigaku) with Cu K α radiation (40 kV/150 mA). A one-dimensional position-sensitive Si detector was used. The chemical composition was determined from wavelength-dispersive X-ray spectroscopy (WDS) measurements using an electron probe microanalyzer (JXA-8500F, Jeol) and by energy-dispersive X-ray spectroscopy (EDS) with a scanning electron microscope (SU70, Hitachi High-Technologies). For physical property measurements, the sample with the least impurity phases was selected. DC magnetization measurements were conducted using a commercial superconducting quantum interference device (SQUID) magnetometer (MPMS, Quantum Design) under an applied field of H = 10000 Oe from room temperature down to 2.0 K. Four-probe electrical resistivity measurements were performed using an in-house-built apparatus with a DC current density of 0.1 mA/mm². A ⁴He closed-cycle cryostat, of which the lowest temperature was 2.8 K, was used to cool the sample.

3. Results

3.1. Optimization of synthesis conditions

The synthesis pressure was initially optimized for a synthesis temperature of 1073 K with a stoichiometric 1:4:12 molar mixture of La, Rh and P as starting materials. Figs. 1(a), (b) and (c) show XRD patterns of the three samples synthesized at ambient pressure, and at 5.5 and 7.7 GPa, respectively. All the strong peaks are indexed to $RhSb_3$ [14], which indicates that $RhSb_3$ or $La_xRh_4Sb_{12}$ was formed. It should be noted that filled skutterudites have similar diffraction patterns to unfilled skutterudites because they both have the same space group of Im_3 [6]. The *a* lattice constants were estimated to be 9.231(1), 9.285(1) and 9.285(1) Å for the samples synthesized at ambient pressure, 5.5 and 7.7 GPa, respectively. The a lattice constant for the sample synthesized at ambient pressure is the same as that for $RhSb_3(9.232 \text{ Å})$ [14], while those for the samples synthesized at 5.5 and 7.7 GPa are significantly larger than that for RhSb₃. The weak extra XRD peaks for the samples produced at ambient pressure and at 5.5 and 7.7 GPa are attributed to LaSb₂ and RhSb₂, respectively. There was little difference between the samples synthesized at 5.5 and 7.7 GPa; therefore, 7.7 GPa was selected as the synthesis pressure for further experiments. A backscattered electron composition (BEC) image of the sample prepared at 7.7 GPa is shown in Fig. 2(a). The composition of the gray area was determined by

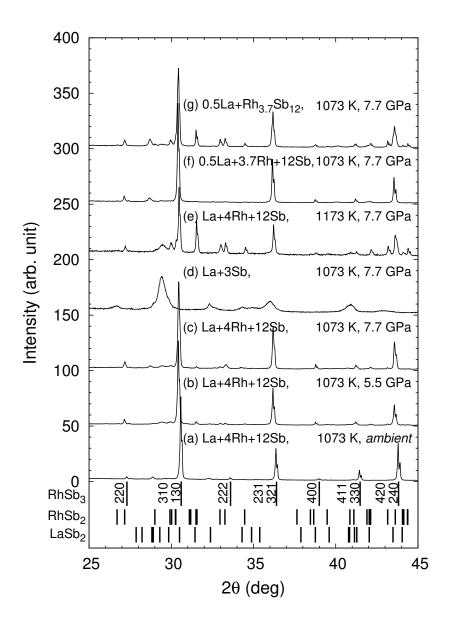


Figure 1: XRD patterns for the prepared samples. For samples (a)-(c), the starting materials and synthesis temperature were fixed at La:Rh:Sb = 1:4:12 and 1073 K, while the synthesis pressures were ambient pressure, 5.5 and 7.7 GPa, respectively. For sample (d), the synthesis conditions were La:Sb = 1:3, 1073 K and 7.7 GPa. For sample (e), the synthesis conditions were La:Rh:Sb = 1:4:12, 1173 K and 7.7 GPa. For samples (f)-(g), the synthesis temperature and pressure were fixed at 1073 K and 7.7 GPa, while the starting materials were La:Rh:Sb = 0.5:3.7:12 and La:Rh_{3.7}Sb₁₂ = 0.5:1, respectively. The solid bars represent the Bragg peak positions for RhSb₃, RhSb₂ and LaSb₂. For RhSb₃, the index numbers are noted beside the bars.




Figure 2: BEC images of samples prepared at 7.7 GPa with a starting material ratio of La:Rh:Sb = 1:4:12 at (a) 1073 K and (b) 1173 K, and at 7.7 GPa and 1073 K for (c) La:Rh:Sb = 0.5:3.7:12 and (d) La:Rh_{3.7}Sb₁₂ = 0.5:1.

WDS to be $La_{0.50}Rh_{3.72}Sb_{12.0}$. It should be noted that the compositional formula for the filled skutterudite is described with the molar ratio of Sb being 12 in this article. Both the composition and XRD spectrum indicate that the filled skutterudite was successfully synthesized. The La site occupancy x = 0.50 was higher than that for La_xRh₄Sb₁₂ (x = 0.05) synthesized at ambient pressure [10], which indicates that high pressure is effective for La insertion into unfilled skutterudites. In addition, these results suggest that the a lattice constant increases with x. A large amount of impurity phases was also observed in Fig. 2(a). The white, dark gray and black areas were assigned to LaSb₃, RhSb and a mixture of Rh and Rh₃Sb, respectively. The XRD pattern of the largest impurity phase, LaSb₃, has not been reported; therefore $LaSb_3$ was synthesized at 7.7 GPa and 1073 K with the starting material ratio La:Sb = 1:3, and was confirmed by BEC imaging to consist of single phase $LaSb_3$ (not shown). The XRD pattern for $LaSb_3$ is presented in Fig. 1(d). The peaks are broad, which indicates that the structural correlation length is short. These characteristics made it difficult to detect $LaSb_3$ impurity using XRD for the $La_x Rh_4 Sb_{12}$ sample (Fig. 1(c)), although a large amount of $LaSb_3$ was present.

The synthesis temperature was subsequently optimized to 7.7 GPa. Figs. 1(e) and 2(b) present an XRD pattern and a BEC image, respectively, for the sample synthesized at 1173 K using a starting material ratio of La:Rh:Sb = 1:4:12. Besides peaks for La_xRh₄Sb₁₂, strong RhSb₂ peaks are observed in Fig. 1(e). La_{0.47-0.58}Rh_{3.77}Sb_{12.0}, for which the composition was determined by WDS, occupies the small area in Fig. 2(b), and impurities of LaSb₃, Rh, and Rh-Sb phases such as RhSb₂, RhSb, Rh₂Sb, Rh₃Sb occupy a large area. The volume fraction of impurities is larger for the sample prepared at the higher temperature of 1173 K than that at 1073 K, which indicates incongruent melting of La_xRh₄Sb₁₂. For these reasons, 1073 K was selected as the optimal synthesis temperature. The appearance of a large amount of LaSb₃ impurity phase in both samples was attributed to an excess supply of La. Rh and the surrounding Rh-Sb phase were deduced to be non-equilibrium phases that appear due to the high melting temperature of Rh and the finite reaction time.

Finally, the starting material ratio was optimized by fixing the synthesis pressure and temperature at 7.7 GPa and 1073 K. Two starting material mixtures were attempted: a 0.5:3.7:12 molar mixture of La, Rh, and Sb and a 0.5:1 molar mixture of La and $Rh_{3.7}Sb_{12}$. Figs. 1(f) and (g) show XRD patterns for the samples synthesized from these mixtures at 7.7 GPa

and 1073 K. The peak intensity for the impurity phases is much smaller in the XRD pattern for the 0.5:3.7:12 molar ratio sample than that for the 1:4:12 molar ratio. BEC images of the sample synthesized using La:Rh:Sb = 0.5:3.7:12 and that using La:Rh_{3.7}Sb₁₂ = 0.5:1 are presented in Figs. 2(c) and (d), respectively. The chemical compositions were determined from EDS measurements. The sample synthesized with the 0.5:3.7:12 molar ratio for La, Rh, and Sb consists of almost single phase $La_{0.5}Rh_{4.0}Sb_{12}$, although a small amount of the $Au_{0.14}Sb_{0.86}$ impurity phase is evident [15, 16], which could be due to contamination from the gold cell. In the sample started from $Rh_{3,7}Sb_{12}$, a large amount of impurity phase was observed as shown in Fig. 2(d), which is consistent with the XRD pattern in Fig. 1(g). The La content x in $La_x Rh_4 Sb_{12}$ fluctuates between 0.1 and 0.6, which indicates that the phase has not reached the equilibrium state within the heating time of 2 h. This may be attributed to the slow reaction between La and $RhSb_3$ due to the high stability of $RhSb_3$ compared with Rh and Sb. As a result, the appropriate conditions for the synthesis of $La_x Rh_4 Sb_{12}$ were determined to be 1073 K and 7.7 GPa with a starting material ratio of La:Rh:Sb = 0.5:3.7:12.

The sample synthesized under the optimized conditions had a lattice constant of 9.284(2) Å and the chemical composition was 3.9(3) wt% La, 21.1(2) wt% Rh, and 74.9(2) wt% Sb, which corresponds to the chemical formula $La_{0.55(5)}Rh_{3.99(4)}Sb_{12.0(2)}$.

3.2. Physical property measurements

The sample prepared under the optimized conditions was used for physical property measurements. Fig. 3(a) shows the temperature T dependence of the magnetic susceptibility χ for La_{0.5}Rh₄Sb₁₂ from 2 K to room temperature, which indicates weak diamagnetism that is independent of T. The absence of perfect diamagnetism indicates that La_{0.5}Rh₄Sb₁₂ is not a superconductor. In addition, the lack of paramagnetism derived from free electrons implies that this is not a metal, but a semiconductor or insulator. The diamagnetism was approximately -3.1×10^{-7} emu/(gOe), which corresponds to -6×10^2 cm³/mol for La_{0.5}Rh₄Sb₁₂. This value is comparable to Larmor diamagnetism. The weak increase at low temperatures may be due to magnetic impurities.

Fig. 3(b) shows the T dependence of the electrical resistivity ρ for La_{0.5}Rh₄Sb₁₂. At T > 80 K, ρ decreases with increasing temperature, showing semiconducting behavior, which is consistent with the diamagnetic susceptibility.

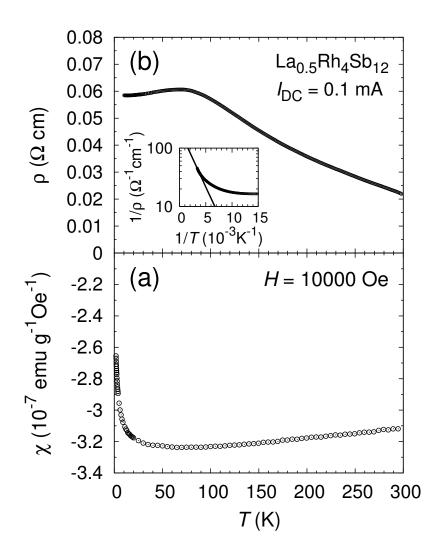


Figure 3: (a) Temperature T dependence of the magnetic susceptibility χ of La_{0.5}Rh₄Sb₁₂ from 2 K to room temperature. (b) T dependence of the electrical resistivity ρ for La_{0.5}Rh₄Sb₁₂ from 2.8 K to room temperature. The inset shows the inverse temperature dependence of the conductivity, $1/\rho$, where the solid line represents a fit with the exponential function above 270 K.

In addition, the $\rho(T)$ curve has a plateau below 80 K, which may originate from extrinsic semiconductivity, with the carriers being supplied by impurities acting as dopants. This type of $\rho - T$ dependence has been observed in narrow-gap semiconductors such as SrSi₂ [17] and FeSi [18]. The conductivity $1/\rho$ could not be fitted above 100 K using either the exponential function $\exp(-E_g/k_B T)$ or the variable range hopping model function $\exp(-(T_0/T)^{1/(1+d)})$ [19], where k_B is the Boltzmann constant, T_0 is a characteristic temperature, and d is the dimension (d = 1, 2 and 3). Fitting with the exponential function above 270 K, as shown in the inset of Fig. 3(b), gives an energy gap of $E_g = 0.08$ eV, which indicates that E_g is greater than 0.08 eV.

4. Discussion

The La site occupancy x is approximately the same for $La_x Rh_4 X_{12}$ synthesized at high pressures: $La_{0.6}Rh_4P_{12}$ [5], $La_{0.5}Rh_4As_{12}$ [11], and $La_{0.5}Rh_4Sb_{12}$. These are classified into two groups according to their electronic properties; $La_{0.6}Rh_4P_{12}$ is a superconductor, while $La_{0.5}Rh_4As_{12}$ and $La_{0.5}Rh_4Sb_{12}$ are semiconductors with $E_g = 0.03$ eV [12] and $E_g > 0.08$ eV, respectively. The corresponding unfilled skutterudites are similarly classified; an unfilled skutterudite RhP₃, which corresponds to $La_{0.6}Rh_4P_{12}$, has been experimentally determined to be a metal [20, 21]. RhAs₃ and RhSb₃, which correspond to $La_{0.5}Rh_4As_{12}$ and $La_{0.5}Rh_4Sb_{12}$, respectively, are semiconductors with $E_g > 0.85$ eV [22] and $E_g = 0.8$ eV [23, 24], respectively. Thus, $La_{0.5}Rh_4As_{12}$ and $La_{0.5}Rh_4Sb_{12}$ not only have similar electrical properties, but also exhibit similar changes in the electrical properties as a result of La filling. This suggests that La insertion into unfilled metallic skutterudites will be a future strategy for producing new superconductors.

The three compounds $LaRu_4X_{12}$ (X = P, As, Sb) are all superconductors [4, 25, 26], which implies that the superconductivity is insensitive to the difference of the pnictogen species with high La-site-occupancy. Thus, if higher occupancy is realized by higher pressures, superconductivity may be induced in $La_xRh_4Sb_{12}$ and $La_xRh_4As_{12}$, as in $La_{0.6}Rh_4P_{12}$. On the assumption that x increases in proportion to the pressure, full occupancy with x = 1in $La_xRh_4Sb_{12}$ would be realized at approximately 15 GPa, which is beyond the achievable pressure of the apparatus used in the present study.

5. Summary

A $La_{0.5}Rh_4Sb_{12}$ filled skutterudite with a high La concentration was successfully synthesized by utilizing a high-pressure technique. This adds a new example to the filled skutterudites that include cobalt group elements. In addition, the presence of the LaSb₃ binary phase at high pressure was confirmed. Electrical resistivity and magnetic susceptibility measurements revealed that $La_{0.5}Rh_4Sb_{12}$ is not a superconductor, but a semiconductor with an energy gap greater than 0.08 eV. The electrical properties are more similar to those of $La_{0.5}Rh_4As_{12}$ than those of $La_{0.6}Rh_4P_{12}$.

6. Acknowledgments

The authors thank M. Nishio for experimental support and H. Kitaguchi for allowing use of the SQUID magnetometer. This work was supported by the Funding Program for World-Leading Innovative R&D on Science and Technology (FIRST), Japan.

References

- [1] W. Jeitschko, D. Braun, Acta Crystallogr. B 33 (1977) 3401–3406.
- [2] B. C. Sales, Filled skutterudites, in: K. A. Gschneidner. Jr., J.-C. G. Bünzil, V. K. Pecharsky (Eds.), Handbook on the Physics and Chemistry of Rare Earth, Vol. 33, Elsevier, North Holland, 2003, pp. 1–34.
- [3] H. Sato, H. Sugawara, Y. Aoki, H. Harima, Magnetic properties of filled skutterudites, in: K. H. J. Buschow (Ed.), Handbook of Magnetic Materials, Vol. 18, Elsevier, North Holland, 2009, pp. 1–110.
- [4] I. Shirotani, T. Uchiumi, K. Ohno, C. Sekine, Y. Nakazawa, K. Kanoda, S. Todo, T. Yagi, Phys. Rev. B 56 (1997) 7866–7869.
- [5] I. Shirotani, S. Sato, C. Sekine, K. Takeda, I. Inagawa, T. Yagi, J. Phys.: Condens. Matter 17 (2005) 7353–7357.
- [6] K. Takeda, S. Sato, J. Hayashi, C. Sekine, I. Shirotani, J. Magn. Magn. Mater. 310 (2007) e1-e3.
- [7] M. Imai, M. Akaishi, E. H. Sadki, T. Aoyagi, T. Kimura, I. Shirotani, Phys. Rev. B 75 (2007) 184535–1–4.

- [8] M. Imai, M. Akaishi, I. Shirotani, Supercond. Sci. Technol. 20 (2007) 832–835.
- [9] S. Zemni, D. Tranqui, P. Chaudouet, R. Madar, J. P. Senateur, J. Solid State Chem. 65 (1986) 1–5.
- [10] L. Zenga, H. F. Franzen, J. Alloys Compd. 311 (2000) 224–225.
- [11] K. Arii, K. Igawa, H. Okada, H. Takahashi, M. Imai, M. Akaishi, C. Sekine, J. Hayashi, N. Hoshi, I. Shirotani, J. Phys.: Conf. Ser. 150 (2009) 052009-1-4.
- [12] K. Arii, H. Takahashi, H. Okada, H. Takahashi, M. Imai, T. Aoyagi, T. Kimura, C. Sekine, J. Hayashi, N. Hoshi, I. Shirotani, J. Phys.: Conf. Ser. 215 (2010) 012032–1–4.
- [13] S. Yamaoka, M. Akaishi, H. Kanda, T. Osawa, T. Taniguchi, H. Sei, O. Fukunaga, J. High Pressure Inst. Jpn. 30 (1992) 249–258.
- [14] A. Kjekshus, T. Rakke, Acta Chem. Scand. Ser. A 28 (1974) 99–103.
- [15] B. C. Giessen, U. Wolff, N. J. Grant, Trans. Metall. Soc. AIME 242 (1968) 597–602.
- [16] A. Iyo, K. Hira, K. Tokiwa, Y. Tanaka, I. Hase, T. Yanagisawa, N. Takeshita, K. Kihou, C. H. Lee, P. M. Shirage, P. Raychaudhuri, H. Eisaki, Supercond. Sci. Technol. 27 (2014) 025005–1–6.
- [17] M. Imai, T. Naka, H. Abe, T. Furubayashi, Intermetallics 15 (2007) 956–960.
- [18] S. Paschen, E. Felder, M. A. Chernikov, L. Degiorgi, H. Schwer, H. R. Ott, D. P. Young, J. L. Sarrao, Z. Fisk, Phys. Rev. B 56 (1997) 12916–12930.
- [19] N. F. Mott, J. Non-Cryst. Solids 1 (1968) 1–17.
- [20] J. P. Odile, S. Soled, C. A. Castro, A. Wold, Inorg. Chem. 17 (1978) 283–286.
- [21] R. Sæterli, E. Flage-Larsen, Øystein Prytz, J. Taftø, K. Marthinsen, R. Holmestad, Phys. Rev. B 80 (2009) 075109–1–7.

- [22] T. Caillat, J.-P. Fleurial, A. Borshchevsky, in: D. Y. Goswami, L. D. Kannberg, T. R. Mancini, S. Somasundaram (Eds.), Proc. 30th Intersoc. Ener. Conv. Eng. Conf. Vol. 3, 1995, p. 83.
- [23] G. S. Nolas, G. A. Slack, T. Caillat, G. P. Meisner, J. Appl. Phys. 79 (1996) 2622–2626.
- [24] T. Caillat, J.-P. Fleurial, A. Borshchevsky, J. Cryst. Growth 166 (1996) 722–726.
- [25] G. P. Meisner, Physica 108B (1981) 763–764.
- [26] T. Uchiumi, I. Shirotani, C. Sekine, S. Todo, T. Yagi, Y. Nakazawa, K. Kanoda, J. Phys. Chem. Solids 60 (1999) 689–695.