Nambu-Goldstone modes propagating along topological defects: Kelvin and ripple modes from small to large systems

Daisuke A. Takahashi, 1,2,* Michikazu Kobayashi,3 and Muneto Nitta^{2,4}

¹RIKEN Center for Emergent Matter Science (CEMS), Wako, Saitama 351-0198, Japan

²Research and Education Center for Natural Sciences, Keio University,

Hiyoshi 4-1-1, Yokohama, Kanagawa 223-8521, Japan

³Department of Physics, Kyoto University, Oiwake-cho, Kitashirakawa, Sakyo-ku, Kyoto 606-8502, Japan

⁴Department of Physics, Keio University, Hiyoshi 4-1-1, Yokohama, Kanagawa 223-8521, Japan

(Dated: March 1, 2024)

Nambu-Goldstone modes associated with (topological) defects such as vortices and domain walls in (super)fluids are known to possess quadratic/non-integer dispersion relations in finite/infinite-size systems. Here, we report interpolating formulas connecting the dispersion relations in finite- and infinite-size systems for Kelvin modes along a quantum vortex and ripplons on a domain wall in superfluids. Our method can provide not only the dispersion relations but also the explicit forms of quasiparticle wavefunctions (u, v). We find a complete agreement between the analytical formulas and numerical simulations. All these formulas are derived in a fully analytical way, and hence not empirical ones. We also discuss common structures in the derivation of these formulas and speculate on the general procedure.

PACS numbers: 03.75.Lm, 03.75.Mn, 67.25.dk, 67.85.De

I. INTRODUCTION

In the latter part of the 19th century, Lord Kelvin left many influential works in classical fluid mechanics, and not a few of them form the foundation of this research field today. Among his works are those on the propagation of linear waves in the vicinity of local inhomogeneous structure of fluids, such as ripple modes (capillary waves) along an interface between two fluids¹, which arise as a by-product of the study of Kelvin-Helmholtz instability (e.g., Ref. 2), and helical motions of vortices, which are now called Kelvin modes³. These modes are notable for the point that they have non-integer dispersion relations: while the ripple modes have a fractional dispersion relation $\epsilon \propto k^{3/2}$ (Ref. 4), the Kelvin modes have a logarithmic one $\epsilon \propto -k^2 \log k$.

In modern physics, these linear waves are also known to emerge in various examples of quantum fluids. The Kelvin modes, or Kelvons if observed as quantized quasiparticles, exist in quantized vortices in superfluids⁵⁻⁸, Bose-Einstein condensates (BECs) of ultracold atomic gases⁹⁻¹¹, or neutron superfluids in neutron stars, having the same dispersion relation with classical fluids in the infinite-volume limit. Kelvin modes are considered to play an important role known as the Kelvin-mode cascade in turbulences, including quantum turbulence^{12,13}. Thus, understanding Kelvin modes better is an important step toward complete characterization of turbulences, which remains an unsolved problem since the first observation by da Vinci. The ripple modes, or ripplons if identified as quasiparticles, emerge on a domain wall¹⁴⁻¹⁶ (DW) of a mixture of two kinds of BECs and also possess the same dispersion relation with classical fluids in infinite-size systems ^{17,18}, and the analogous phenomena of the Kelvin-Helmholtz and Rayleigh-Taylor instabilities were also found $^{19-21}$. There are also related issues $^{22-24}$.

Recently, a new insight has been brought to these gapless modes, stimulated by a renewed understanding on Nambu-Goldstone modes (NGMs) in non-relativistic systems^{25–30}.

Both Kelvin modes^{31,32} and ripple modes^{18,32} have quadratic dispersion relations, $\epsilon \sim (\log R)k^2$ and $\epsilon \sim \sqrt{L}k^2$, in finite-size systems with R and L denoting system lengths perpendicular to a vortex and DW, respectively. These facts are consistent with the general argument that an NGM with quadratic dispersion corresponds to two broken symmetries^{26–29}. In the limit $R, L \to \infty$, however, we encounter a difficulty of the divergent coefficient and the correct dispersion laws change to the non-integer ones mentioned above. How these qualitatively different integer and non-integer laws are continuously interpolated is yet to be clarified. The finite-size correction will be also crucial for quantum turbulences with a large number of vortices, since the mean intervortex distance gives the effective system size for each vortex.

In this paper, we report analytical formulas interpolating the integer and non-integer dispersions in finite- and infinite-size systems for Kelvin and ripple modes, and find a complete agreement with numerical simulations. We also summarize common practical procedures in derivation of these two examples, which could become a guiding principle to derive interpolating formulas for NGMs around other topological defects

The organization of this paper is as follows. In Sec. II, we summarize our main analytical formulas and their numerical verifications for Kelvin modes and ripplons. We also summarize common aspects of mathematical derivations given in subsequent sections. In Secs. III and IV, we provide full analytical derivations of main results for Kelvin modes and ripplons, respectively. Section V is devoted to a summary. Appendices A and B provide a few technical calculations for DWs in two-component BECs.

II. MAIN RESULT AND NUMERICAL EVIDENCE

A. Kelvin modes

First we report the interpolating dispersion formula for Kelvin modes propagating along a quantized vortex. The detailed derivations are given in Sec. III. We consider an infinitely long cylinder with radius *R*. The Gross-Pitaevskii (GP) energy functional for a single-component BEC with chemical potential term is given by

$$H - \mu N = \int d^3 r \left(\frac{|\nabla \psi|^2}{2m} + g|\psi|^4 - \mu |\psi|^2 \right).$$
 (2.1)

Without loss of generality we set $2m=\frac{\mu}{2}=g=1$ by rescaling of variables. The GP equation is then given by $\mathrm{i}\partial_t\psi=-\nabla^2\psi-2\psi+2|\psi|^2\psi$. The boundary condition (BC) at r=R does not affect the main results shown below. For example, it can be either Dirichlet or Neumann. We are interested in a stationary single vortex solution. Setting $\psi=f(r)\mathrm{e}^{\mathrm{i}\theta}$, the function f satisfies $-f''-\frac{f'}{r}+\frac{f}{r^2}-2f(1-f^2)=0$. Henceforth, we write the vortex solution in the infinite-size system $(R=\infty)$ as $f_\infty(r)$. The asymptotic form for large r is given by $f_\infty(r)=1-\frac{1}{4r^2}+O(r^{-4})$. The Bogoliubov equation $f_\infty(r)=1$ 0 describing quasiparticle excitations is obtained by substituting $f_\infty(r)=1$ 1 described by $f_\infty(r)=1$ 2. The hard the GP equation and linearizing it with respect to $f_\infty(r)=1$ 2. Then, our main result for Kelvin modes is summarized as follows. The dispersion relation $f_\infty(r)=1$ 3 and the quasiparticle wavefunctions for Kelvin modes, which we write $f_\infty(r)=1$ 3. The set $f_\infty(r)=1$ 4 by $f_\infty(r)=1$ 4 by $f_\infty(r)=1$ 4 by $f_\infty(r)=1$ 5 can be equation $f_\infty(r)=1$ 5 by $f_\infty(r)=1$ 6 by $f_\infty(r)=1$ 7

$$\epsilon_k = k^2 \left(-\log \frac{k}{2} + \eta - \gamma - \chi(kR) \right), \tag{2.2}$$

$$\begin{pmatrix} u_k(r) \\ v_k(r) \end{pmatrix} = \begin{pmatrix} F_k(r) - \frac{1}{r} + \frac{f_{\infty}(r)}{r} + f'_{\infty}(r) \\ -F_k(r) + \frac{1}{r} - \frac{f_{\infty}(r)}{r} + f'_{\infty}(r) \end{pmatrix}, \tag{2.3}$$

$$F_k(r) := k[K_1(kr) + \chi(kR)I_1(kr)], \quad \chi(k) := \frac{K_0(k) + K_2(k)}{I_0(k) + I_2(k)},$$
(2.4)

where $k = |k_z|$, I_n , K_n are the modified Bessel function of the first and second kind, $\gamma = 0.577...$ is the Euler-Mascheroni constant, and η is a constant defined by

$$\eta := \int_0^\infty dr \left[r f_{\infty}'(r)^2 - 2 f_{\infty}(r) f_{\infty}'(r) \log r \right] \simeq 0.227. \quad (2.5)$$

Since $\chi(k)$ has the expansion

$$\chi(k) = \begin{cases} \frac{2}{k^2} + (-\gamma - \frac{5}{4} - \log\frac{k}{2}) + O(k^2) & (k \ll 1) \\ \pi e^{-2k} \left[1 + \frac{7}{4k} + O(k^{-2})\right] & (k \gg 1), \end{cases}$$
(2.6)

the dispersion formula [Eq. (2.2)] includes the following two important limiting cases:

$$\epsilon_k \simeq \begin{cases}
-\frac{2}{R^2} + k^2 (\log R + \frac{5}{4} + \eta) & (kR \ll 1) & (2.7a) \\
k^2 (-\log \frac{k}{2} + \eta - \gamma) & (R \to \infty). & (2.7b)
\end{cases}$$

The expression (2.7a) revisits the result of Refs. 31 and 32, except for the correction term $\frac{5}{4} + \eta$ for the k^2 -coefficient.

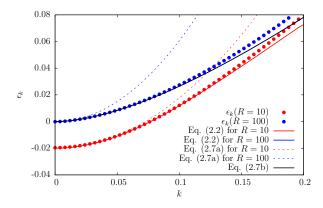


FIG. 1. (Color online) The dispersion ϵ_k of Kelvin modes for R=10 and R=100 under the Neumann BC. The analytical formula [Eq. (2.2)] and numerical solutions agree well in the low k region. Equations (2.2) with R=100 and Eq. (2.7b) for $R\to\infty$ are almost the same and the two lines for them in the figure overlap each other.

The expression (2.7b) describes the non-integer dispersion $\epsilon \sim -k^2 \log k$ in the infinite volume^{5,8}. The correction terms including η improve the fitting with numerical results. This constant is slightly different from the previously-known value $\frac{1}{4}$ (Ref. 6); this difference arises from the use of explicit quasiparticle wavefunctions Eq. (2.3). The equivalent expression for this η was also reported in Ref. 37. The formula (2.2) well explains numerical data not only for the above-mentioned limiting cases but also for the intermediate regions. See Fig. 1.

The quasiparticle eigenstate [Eq. (2.3)] with $R = \infty$ includes Pitaevskii's result⁵ in two ways; First, setting k = 0, it reduces to $(u_0(r), v_0(r)) = (f'_{\infty} + \frac{f_{\infty}}{r}, f'_{\infty} - \frac{f_{\infty}}{r})$, which has the physical meaning of the zero-mode solution originated from translational symmetry breaking³². (See also Sec. III A of this paper.) Second, if we focus on the asymptotic region $r \gg 1$, we have $(u_k(r), v_k(r)) \propto K_1(kr)$, which was used to derive $\epsilon \sim -k^2 \log k$ in Ref. 5. While $F_k(r)$ has a power series with respect to k if $R < \infty$, it becomes invalid for $R = \infty$, since $K_1(kr)$ has a logarithmic term. This means that the naive perturbative expansion does not work when $R = \infty$. Equation (2.3) well explains the numerical solutions for quasiparticle excitations. See Fig. 2.

While the numerical results shown in Figs. 1 and 2 are those under the Neumann BC [i.e., f'(R) = u'(R) = v'(R) = 0], our analytical results are also well applicable for the systems obeying the Dirichlet BC [i.e., f(R) = u(R) = v(R) = 0]. Analytical formulas without any modification can show a modestly good agreement with numerical results even for the Dirichlet BC. As we will see below, however, if we introduce an effective system radius $R - \beta$ with a numerical fitting parameter $\beta \simeq 0.946$, we obtain a more refined agreement between the numerical results and the analytical formulas.

Figure 3 shows the *R*-dependence of the energy of zero-wavenumber solution ϵ_0 . For the Neumann BC, it is well fitted by the formula $\epsilon_0 = -\frac{2}{R^2}$, consistent with Eq. (2.7a) and Ref. 31. For the Dirichlet BC, if we fit the numerical result by the ansatz $-\frac{2}{(R-\beta)^2}$, we find $\beta \approx 0.946$. The physical meaning of this β is obvious; since the Dirichlet BC suppresses

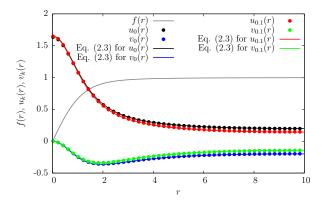


FIG. 2. (Color online) The zero- and finite-wavenumber (k=0.1) solutions of Kelvin modes under the Neumann BC. Here we set R=10

the wavefunctions near the boundary, the effective radius gets shorter than that of the Neumann BC by a length about the healing length. Figure 4 shows the comparison of dispersion relations between the numerical results and the analytical formulas with R being replaced by $R - \beta$. The fitting is improved drastically by using $R - \beta$ instead of the bare R. Figure 5 shows the quasiparticle wavefunctions, showing a good agreement with the analytical formulas except near the boundary.

B. Ripplons

Next, we report the dispersion relation of ripplons on a DW in two-component BECs. The details of the derivation are given in Sec. IV. The energy functional is given by

$$H = \int d^3 \mathbf{r} \left[\sum_{i=1,2} \frac{|\nabla \psi_i|^2}{2m_i} + \sum_{i,j=1,2} g_{ij} |\psi_i|^2 |\psi_j|^2 \right]. \tag{2.8}$$

Here we assume $g_{11}, g_{22} > 0$ and $g_{12} = g_{21} > \sqrt{g_{11}g_{22}}$, in which case the ground state is given by the state such that ψ_1

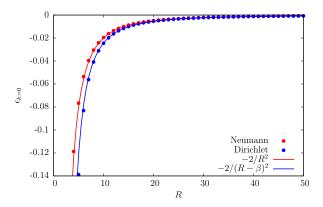


FIG. 3. (Color online) The energy shift of the zero-mode solution ϵ_0 . For the Neumann BC, it is well explained by the direct formula $\epsilon_0 = -\frac{2}{R^2}$ [Eq. (2.7a)]. For the Dirichlet BC, we find a good fitting if we introduce the "effective system radius" $R - \beta$, where the fitting parameter β is determined to be $\beta = 0.946$.

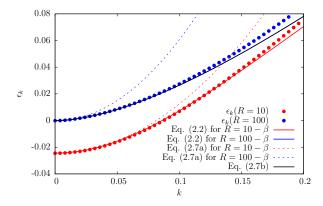


FIG. 4. (Color online) The dispersion relation ϵ_k of Kelvin modes for R=10 and R=100 under the Dirichlet BC. Here, when we plot the analytical formulas Eqs. (2.2) and (2.7a), we use the modified system radius $R-\beta$ instead of the bare R.

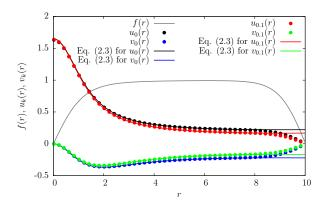


FIG. 5. (Color online) The zero- and finite-wavenumber (k=0.1) solutions of Kelvin modes under the Dirichlet BC with the system radius R=10. The analytical formula [Eq. (2.3)] is used with replacing R by $R-\beta$, where $\beta \simeq 0.946$ is obtained from the fitting in Fig. 3. Numerical solutions almost overlap with the analytical solution except near the boundary $r \simeq R$.

and ψ_2 are separated 15,36. We consider the system confined in a cuboid $[-L_x, L_x] \times [-L_y, L_y] \times [-L_z, L_z]$, and we set a DW perpendicular to the x-axis. Henceforth we simply write $L_x = L$. The BC can be either Dirichlet or Neumann. Mostly we consider the problem with $L_y = L_z = \infty$. As shown in Sec. IV, strictly speaking, the system with $L_y = L_z = \infty$ has unstable modes, i.e., the Bogoliubov equation has the complex eigenvalue. This instability merely reflects the fact that the true ground states are the states such that the DW is set parallel to the x-axis, because the surface energy becomes smaller for such a configuration. The wavenumbers of unstable modes are, however, exponentially small $k_c \sim \mathrm{e}^{-\alpha L}$, and hence we can easily suppress these unstable modes by modifying L_y , L_z to be very large but finite sizes satisfying $L \ll L_{v,z} \lesssim \frac{\pi}{L}$, which makes the wavenumbers of eigenstates discretized and erases the unstable modes.

Let x = d be the position of the DW. By definition $|d| \le L$ holds. Let us assume that $\psi_{1(2)}$ occupies the left (right) side of the DW, and let $\rho_{1(2)}$ be their densities in the uniform re-

gion far from both the boundary and the DW. That means, if we ignore the detailed profiles near the boundary and the DW, the order parameters can be written as $\psi_1 \sim \sqrt{\rho_1}\theta(d-x)$ and $\psi_2 \sim \sqrt{\rho_2}\theta(x-d)$. When L is large, varying d with fixed ρ_i 's corresponds to the smooth sliding of the position of DW without changing the profiles of ψ_1, ψ_2 far from the DW. Therefore, the differentiation of ψ_i 's with respect to d with fixed ρ_i 's can be approximated as

$$\partial_d \simeq \begin{cases} -\partial_x & (x \simeq d) \\ 0 & (|x - d| \gg \xi), \end{cases}$$
 (2.9)

with the typical healing length ξ . In particular, if we take the limit $L \to \infty$, we obtain $\partial_d \to -\partial_x$.

The GP equation is given by $i\partial_t \psi_i = \frac{\delta(H-\mu_1N_1-\mu_2N_2)}{\delta\psi_i^*} = (-\mu_i - \frac{\nabla^2}{2m_i} + 2\sum_{j=1,2}g_{ij}|\psi_j|^2)\psi_i$, i=1,2. If L is large, the values of μ_i 's are close to those in the infinite-size system: $\mu_i \simeq 2g_{ii}\rho_i$. The Bogoliubov equation can be obtained by substituting $\psi_i = \psi_i + u_i e^{-i\epsilon t} + v_i^* e^{i\epsilon^* t}$ to the GP equation and linearizing it for (u_i, v_i) .

Now we give our main result on the dispersion relations of ripplons in finite-size systems. For simplicity, here we only present the result for the case d=0. The general expressions for $d \neq 0$ are available in Sec. IV E [Eqs. (4.77), (4.88) with (4.83)]. Let us write the quasiparticle wavefunction as $(u_1, u_2, v_1, v_2) = (\tilde{u}_1(x), \tilde{u}_2(x), \tilde{v}_1(x), \tilde{v}_2(x)) e^{\mathrm{i}(k_y y + k_z z)}$ and define $k = (k_y^2 + k_z^2)^{1/2}$. Then, the dispersion relation ϵ_k and the wavefunction of the ripplon are given by

$$\epsilon_k = \sqrt{\frac{2T_0}{m_1 \rho_1 + m_2 \rho_2}} \frac{\tanh kL}{k} k^2 (k^2 - k_c^2), \tag{2.10}$$

$$\begin{pmatrix}
\tilde{u}_1 \\
\tilde{u}_2 \\
\tilde{v}_1 \\
\tilde{v}_2
\end{pmatrix} = \frac{\epsilon_k}{k \cosh kL} \begin{pmatrix}
m_1 \cosh k(x+L)\psi_1 \\
-m_2 \cosh k(x-L)\psi_2 \\
-m_1 \cosh k(x+L)\psi_1^* \\
m_2 \cosh k(x-L)\psi_2^*
\end{pmatrix} + \tanh kL \begin{pmatrix}
\partial_d \psi_1 \\
\partial_d \psi_2 \\
\partial_d \psi_1^* \\
\partial_d \psi_2^*
\end{pmatrix},$$
(2.11)

where $k_c \sim O(\mathrm{e}^{-\alpha L})$ is the maximum wavenumber of unstable modes mentioned above, and $T_0 = \int \mathrm{d}x \Big(\frac{|\partial_d \psi_1|^2}{2m_1} + \frac{|\partial_d \psi_2|^2}{2m_2}\Big)$ represents the tension of the DW, recalling the relation Eq. (2.9). If we ignore the narrow complex region $k \leq k_c$, the dispersion relation includes the following two cases:

$$\epsilon_k \simeq \sqrt{\frac{2T_0}{m_1 \rho_1 + m_2 \rho_2}} \times \begin{cases} \sqrt{L} k^2 & (kL \ll 1) \quad (2.12a) \\ k^{3/2} & (L \to \infty). \quad (2.12b) \end{cases}$$

The behavior $\epsilon \sim \sqrt{L}k^2$ is consistent with Refs. 18 and 32, and the latter case (2.12b) describes the fractional dispersion relation^{17,18}. The quasiparticle eigenfunction Eq. (2.11) in the limit $L \to \infty$ is given by

$$\begin{pmatrix}
\tilde{u}_1 \\
\tilde{u}_2 \\
\tilde{v}_1 \\
\tilde{v}_2
\end{pmatrix} = - \begin{pmatrix}
\partial_x \psi_1 \\
\partial_x \psi_2 \\
\partial_x \psi_1^* \\
\partial_x \psi_2^*
\end{pmatrix} + \sqrt{\frac{2T_0 k}{m_1 \rho_1 + m_2 \rho_2}} \begin{pmatrix}
m_1 \psi_1 e^{kx} \\
-m_2 \psi_2 e^{-kx} \\
-m_1 \psi_1^* e^{kx} \\
m_2 \psi_2^* e^{-kx}
\end{pmatrix}. (2.13)$$

with recalling $\partial_d \rightarrow -\partial_x$ [Eq. (2.9)]. It describes the quasiparticle wavefunction of ripplons in the infinite system. The

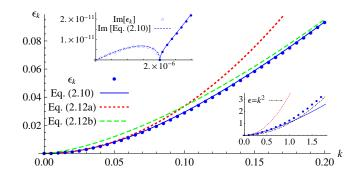


FIG. 6. (Color online) Dispersion relations of ripplons in the system under the Neumann BC. We used the following parameters: $2m_1 = 2m_2 = g_{11} = g_{22} = \frac{\mu_1}{2} = \frac{\mu_2}{2} = 1$, $g_{12} = 2.125$, and L = 10. T_0 is numerically calculated as $2T_0 \simeq 1.137$ with assuming $\partial_d = -\theta(6-|x|)\partial_x$ due to Eq. (2.9). The upper left inset shows the complex-valued narrow region, and the maximum wavenumber of this region is numerically determined as $k_c \simeq 2.0 \times 10^{-6}$. The lower-right inset shows a plot for larger k's.

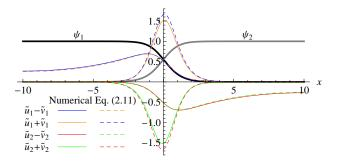


FIG. 7. (Color online) Quasiparticle wavefunctions of ripplons in the system under the Neumann BC. The parameters are the same as those of Fig. 6. The wavenumber is k=0.2. The d-derivative is approximated by $\partial_d = -\theta(6-|x|)\partial_x$ due to the relation (2.9).

former term is the zero-mode solution originated from translational symmetry breaking. The latter term represents the oscillation of relative phases between ψ_1 and ψ_2 and includes \sqrt{k} , indicating that the naive perturbation is impossible.

Let us see the numerical evidence for the above analytical results. We first show the result for the Neumann BC. Figure 6 shows the numerical verification of dispersion relations. An example of quasiparticle wavefunctions is given in Fig. 7. The L-dependence of the quadratic and complex dispersion regions is well illustrated by plotting the k-dependence of ϵ_k/k^2 . See Fig. 8.

Our analytical formulas also explain the numerical results for the Dirichlet BC. As with the case of Kelvin modes, we find that the replacement of the effective system length $L \to L - \beta$ with $\beta \simeq 1.43$, and this replacement is used in plotting the analytical formulas. Figure 9 shows the comparison of dispersion relations between numerical data and analytical formulas with L being replaced by $L - \beta$. Even when we use the bare L, a modestly good agreement with the numerical data is obtained. However, if we use the modified $L - \beta$, the

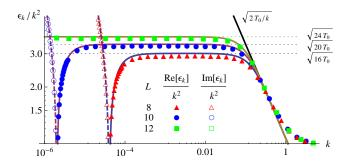


FIG. 8. (Color online) The log-log plot of k vs ϵ_k/k^2 under the Neumann BC. The parameters are the same as those of Fig 6. The three solid (dashed) lines show the real (imaginary) part of theoretical formula (2.10) with L=8,10,12. The plateau region corresponds to quadratic dispersion. The line $\sqrt{2T_0/k}$ corresponds to the fractional ripplon dispersion [Eq. (2.12b)]. k_c 's for L=8,10 are numerically given by $k_c \simeq 4.1 \times 10^{-5}$, 2.0×10^{-6} , respectively. k_c for L=12 is too small to detect [see Fig. 12 and the paragraph including Eq. (2.14)].

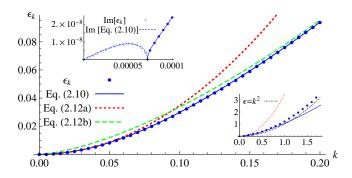


FIG. 9. (Color online) The dispersion relation of ripplons in the system under the Dirichlet BC with length L=12. Here, analytical formulas [Eqs. (2.10), (2.12a), and (2.12b)] are plotted after replacing L by $L-\beta\simeq 10.57$. T_0 is numerically calculated as $2T_0\simeq 1.137$ with assuming $\partial_d=-\theta(6-|x|)\partial_x$. The upper left inset shows the complex-valued narrow region. $k_c\simeq 7.2\times 10^{-5}$ is a numerical fitting parameter. The lower-right inset shows a plot for larger k's, simply showing that the dispersion relation asymptotically comes close to that of free particles $\epsilon=k^2$.

fitting becomes rather perfect. Figure 10 shows the wavefunctions of quasiparticle eigenstates. Figure 11 shows the log-log plot of ϵ_k/k^2 , in which the *L*-dependence of the quadratic dispersion relation becomes visible. The value of β is evaluated from the plateau region of the data of L=12 and 16 in this figure.

Here, we give a few additional remarks on the width of the complex-valued regions in the dispersion relation, i.e., k_c in Eq. (2.10). As derived in Appendix B, if we consider the system such that $2m_1 = 2m_2 = g_{11} = g_{22} = 1$, $g_{12} = \infty$, and the average density is given by $\rho_0 = 1$, the *L*-dependencies of k_c for the Dirichlet and the Neumann BCs are given by

$$k_c \propto \begin{cases} \sqrt{L} e^{-L} & \text{(Dirichlet),} \\ \sqrt{L} e^{-2L} & \text{(Neumann).} \end{cases}$$
 (2.14)

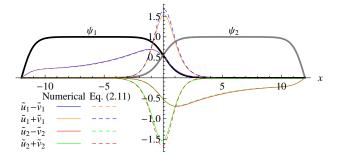


FIG. 10. (Color online) Quasiparticle wavefunctions of ripplons in the system under the Dirichlet BC with L=12. The wavenumber is k=0.2. In using the theoretical formula [Eq. (2.11)], we replace L by $L-\beta$. The d-derivative is replaced by $\partial_d = -\theta(6-|x|)\partial_x$.

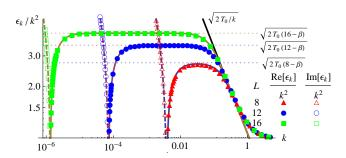
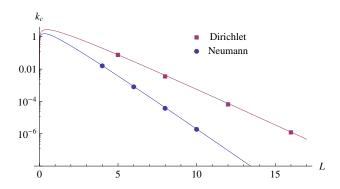


FIG. 11. (Color online) The log-log plot of k vs ϵ_k/k^2 for dispersion relations of ripplons under the Dirichlet BC. The plateau region corresponds to the quadratic dispersion. The line $\sqrt{2T_0/k}$ corresponds to the fractional ripplon dispersion. The results for L=8,12, and 16 are shown. The maximum wavenumbers for the complex region are numerically given by $k_c=3.9\times10^{-3},\ 7.2\times10^{-5},\ 1.3\times10^{-6}$ for L=8,12,16, respectively. Three solid (dashed) lines represent the real (imaginary) part of the analytical formulas [Eq. (2.10)] with L being replaced by $L-\beta$, $\beta\simeq1.43$.

Thus, k_c in the systems under the Neumann BC decreases more rapidly than that under the Dirichlet BC. This relation can be also confirmed for finite g_{12} with a slight modification of the coefficients in exponential factors. See Fig. 12. From this figure, we can understand why we cannot find k_c in the system with the Neumann BC with length L=12 in Fig. 8. We expect $k_c \simeq 9 \times 10^{-8}$ from Fig. 12, implying that the typical eigenenergy of complex-valued region is $|\epsilon| \sim O(k_c^2) \sim O(10^{-15})$. This is too small to determine k_c precisely in the double-precision calculation. These results are consistent with Ref. 18, where the numerical simulations with very large L's were performed under the Neumann BC, and complex eigenvalues were not found.

C. Sketch of derivation: summarizing common procedures

Having presented our main results, we briefly summarize common procedures of detailed derivations, which will be given in Secs. III and IV. Even though the mathematical jus-



(Color online) L-dependence of k_c , the maximum wavenumber of the complex-valued region in the dispersion relation of ripplons. The physical parameters used are the same as other figures. For the Dirichlet BC, the fitting line is given by $k_c = \sqrt{L} \exp[-1.05L - 1.89]$, and that of the Neumann BC is given by $k_c = \sqrt{L} \exp[-1.58L - 1.52]$.

tifications for each example are slightly different, the practical procedures are similar. They are summarized as follows:

- (A) First, derive zero-mode solutions having the origin of spontaneous symmetry breaking (SSB) in the infinite system³².
- (B) In the intermediate region far from both topological defects and the boundary, where the asymptotic form of the order parameter becomes almost exact, derive the finitewavenumber solution of the Bogoliubov equation. In such a region where the local structure of the order parameter is ignorable, the density fluctuation ($\sim u + v$) becomes irrelevant compared to the phase fluctuation ($\sim u$ – v), and hence the differential equation becomes solvable. Here, the integration constants are fixed by assuming the Neumann BC $\lim_{r\to boundary} n \cdot \nabla u(r) = n \cdot \nabla v(r) = 0$.
- (C) Make a minimal modification to the solution obtained in (B) to include the exact zero-mode solutions derived in (A) to take into account the local structure near the topological defects.
- (D) Using the solution constructed in the above way, calculate an eigenenergy ϵ_k solving the Bogoliubov equation by using the techniques in Ref. 32.

Here, we emphasize that the use of the Neumann BC in the procedure (B) does not mean that our result is not applicable for other BCs, e.g., the Dirichlet BC. The purpose of (B) is to obtain the quasiparticle wavefunctions in the asymptotic region where the behavior of the order parameter becomes almost uniform. Since u, v are linearized fields of the order parameter, they also should obey the same uniform boundary condition, and hence the Neumann BC is most suitable for this purpose. To be more concrete, let |r| be a distance from a topological defect and let \mathcal{E} and L be a typical healing length and the distance between the defect and the boundary, respectively. Then, the solution obtained in (B) is quite applicable in the intermediate region $\xi \ll |r| \lesssim L - \xi$, and the behavior in

this region is independent of the choice of BCs. The behaviors of quasiparticle wavefunctions (u(r), v(r)) very near the boundary $L - \xi \lesssim |r| \leq L$ gives no influence to the leading order of the dispersion relation ϵ_k and is not of our interest in the current problem. By the modification (C), the solution becomes applicable even near a topological defect, i.e., $0 \le |r| \le L - \xi$, and thus the effects of zero modes are correctly included. For the example of the Kelvin modes, the procedure (B) gives the solution $F_k(r)$ [Eq. (2.4)], and the procedure (C) gives Eq. (2.3). For the ripplons, (B) gives $\cosh k(x \pm L)$ and (C) gives Eq. (2.11). See Secs. III and IV for detailed derivations. The evidence of applicability for both Neumann and Dirichlet BCs is actually presented in the former part of this

Note that, if we consider NGMs concerning spin degree of freedom, the terms "density fluctuation" and "phase fluctuation" in the procedure (B) should be replaced by "fluctuation of the magnitude of magnetization" and "fluctuation of the angle of magnetization," respectively.

III. DETAILED DERIVATION — KELVIN MODES

Thus far, we have presented our main analytical formulas and their numerical verifications for Kelvin and ripple modes. In this and next section, we provide the complete derivations of these formulas.

A. Fundamental equations and zero modes

The energy functional of the one-component BEC in the dimensionless form is given by

$$H - \mu N = \int d^3 r \left(|\nabla \psi|^2 + |\psi|^4 - 2|\psi|^2 \right). \tag{3.1}$$

The stationary GP and Bogoliubov equations are

$$(-\nabla^2 - 2 + 2|\psi|^2)\psi = 0, (3.2)$$

$$(-\nabla^2 - 2 + 2|\psi|^2)\psi = 0, \qquad (3.2)$$

$$\begin{pmatrix} -\nabla^2 - 2 + 4|\psi|^2 & 2\psi^2 \\ -2\psi^{*2} & \nabla^2 + 2 - 4|\psi|^2 \end{pmatrix} \begin{pmatrix} u \\ v \end{pmatrix} = \epsilon \begin{pmatrix} u \\ v \end{pmatrix}. \qquad (3.3)$$

Since we are interested in the vortex solution with the vortex charge n = 1, we set $\psi = f(r)e^{i\theta}$, where f(r) is a non-negative function having the asymptotic form $f(\infty) = 1$. Then the GP equation becomes

$$-f'' - \frac{f'}{r} + \frac{f}{r^2} - 2f(1 - f^2) = 0.$$
 (3.4)

Henceforth we write the solution in the infinite-size system as $f_{\infty}(r)$. The asymptotic solution is given by

$$f_{\infty}(r) = 1 - \frac{1}{4r^2} - \frac{9}{32r^4} + O(r^{-6}).$$
 (3.5)

The expansion at r = 0 can be also obtained, given by

$$f_{\infty}(r) = ar - \frac{a}{4}r^3 + \frac{a+4a^3}{48}r^5 + O(r^7),$$
 (3.6)

where $a \simeq 0.82$ is a constant determined numerically.

In the infinite-size system, the GP equation has a symmetry such that " $\psi(x, y, z)$ is a solution" \leftrightarrow " $\psi(x + x_0, y + y_0, z)e^{i\theta}$ is also a solution". Differentiating the GP equation by θ, x_0 , and y_0 , we obtain the following SSB-originated zero mode solutions³² for the Bogoliubov equation:

$$w_{\text{phase}} = \begin{pmatrix} \psi \\ -\psi^* \end{pmatrix}, \ w_{x-\text{trans}} = \begin{pmatrix} \partial_x \psi \\ \partial_x \psi^* \end{pmatrix}, \ w_{y-\text{trans}} = \begin{pmatrix} \partial_y \psi \\ \partial_y \psi^* \end{pmatrix}.$$
 (3.7)

As shown in Ref. 32, $w_{\rm phase}$ is σ -orthogonal to the other two zero modes, so it solely yields a type-I NGM, which is the Bogoliubov phonon. On the other hand, $w_{x\text{-trans}}$ and $w_{y\text{-trans}}$ are not σ -orthogonal and becoming a pair yielding one type-II NGM, the Kelvin mode. We can construct a positive-norm zero-mode solution becoming a seed of type-II mode by their linear combination, which is given by³²

$$w_0 = w_{x-\text{trans}} - iw_{y-\text{trans}} = \begin{pmatrix} f'_{\infty} + \frac{f_{\infty}}{r} \\ e^{-2i\theta} (f'_{\infty} - \frac{f_{\infty}}{r}) \end{pmatrix}.$$
(3.8)

Then w_0 becomes the seed of the positive dispersion branch. The same solution was also derived by Pitaevskii⁵. $w_{x\text{-trans}} + iw_{y\text{-trans}}$ has negative norm and yields the negative dispersion branch.

The Bogoliubov equation can be decoupled for different angular momenta by setting $(u, v) = (u(r, z)e^{i\theta}, v(r, z)e^{-i\theta})e^{im\theta}$, $m \in \mathbb{Z}$. We are further interested in the solution propagating in the *z*-direction. So we set $(u(r, z), v(r, z)) = e^{ik_z z}(u(r), v(r))$. The resultant equation is

$$\epsilon \begin{pmatrix} u \\ v \end{pmatrix} = (H_0 + \sigma k^2) \begin{pmatrix} u \\ v \end{pmatrix} \tag{3.9}$$

with $k = |k_z|$, $\sigma = \text{diag}(1, -1)$ and

$$[H_0]_{11} = -\partial_r^2 - \frac{1}{r}\partial_r + \frac{(m+1)^2}{r^2} - 2 + 4f^2, \tag{3.10}$$

$$[H_0]_{12} = -[H_0]_{21} = 2f^2, (3.11)$$

$$[H_0]_{22} = \partial_r^2 + \frac{1}{r}\partial_r - \frac{(m-1)^2}{r^2} + 2 - 4f^2.$$
 (3.12)

The Kelvin mode with positive dispersion exists in the sector m = -1, since it contains the zero-mode w_0 [Eq. (3.8)]. Henceforth we consider only this sector. The asymptotic behavior of zero-mode solution is given by

$$u = f'_{\infty}(r) + \frac{f_{\infty}(r)}{r} = \frac{1}{r} + \frac{1}{4r^3} + \cdots,$$
 (3.13)

$$v = f'_{\infty}(r) - \frac{f_{\infty}(r)}{r} = -\frac{1}{r} + \frac{3}{4r^3} + \cdots$$
 (3.14)

The σ -inner products between two quasiparticle wavefunctions $w_i = (u_i(r), v_i(r)), i = 1, 2$ is defined by

$$(w_1, w_2)_{\sigma} := \int_0^R r \mathrm{d}r (u_1^* u_2 - v_1^* v_2). \tag{3.15}$$

Here we omit the θ -integration, which merely gives the factor 2π in this problem. H_0 satisfy the following property

$$(w_1, H_0 w_2)_{\sigma} = (H_0 w_1, w_2)_{\sigma},$$
 (3.16)

which holds for any "Bogoliubov-hermitian" operator³², and can be regarded as an analog of self-adjointness for hermitian operators. Using these inner products and analog of self-adjointness, we can construct a perturbation theory in a similar way to that of ordinary hermitian operators³².

B. Type-II dispersion coefficient in finite systems

Henceforth we consider the finite-size systems. Let the system be an infinitely-long cylinder with finite radius R. The BC at r=R is arbitrary and does not give an influence to the following argument. In a finite-size system, the translational symmetry no longer exists and hence $w_{x\text{-trans}}$ and $w_{y\text{-trans}}$ do not become the exact zero-mode solutions. Let us see how these zero-mode solutions are modified in finite-size systems.

We solve the Bogoliubov equation using the expansion w.r.t the parameter $\alpha:=R^{-1}$. Then $\alpha=0$ corresponds to the infinite-size system $R=\infty$ and finite α corresponds to finite-size systems. Let us write $\xi=r/R=r\alpha$. Then ξ can take a value in the closed interval [0,1]. Let us further write $\tilde{f}(\xi,\alpha):=f(\xi/\alpha)$. We henceforth use the prime symbol to express the ξ -derivative, e.g., $\tilde{f}'=\frac{\mathrm{d}\tilde{f}}{\mathrm{d}\xi}$. Then the GP equation (3.4) becomes

$$\alpha^2 \left(-\tilde{f}'' - \frac{\tilde{f}'}{\xi} + \frac{\tilde{f}}{\xi^2} \right) - 2\tilde{f}(1 - \tilde{f}^2) = 0.$$
 (3.17)

Let us seek a solution in the form of α -expansion: $\tilde{f} = \tilde{f_0} + \alpha^2 \tilde{f_2} + \alpha^4 \tilde{f_4} + \cdots$. Note that the expansion around $\alpha = 0$ is rather sensitive and only meaningful in $0 < \xi < 1$. At $\xi = 0$ and 1, the expansion is pathological and we do not consider it. Here, we are only interested in the intermediate regions far from both the vortex and the boundary. The GP equations for each order then become

$$\alpha^0: \quad \tilde{f}_0(1-\tilde{f}_0^2)=0,$$
 (3.18)

$$\alpha^2: -\tilde{f}_0^{"} - \frac{\tilde{f}_0^{"}}{\xi} + \frac{\tilde{f}_0}{\xi^2} - 2\tilde{f}_2(1 - 3\tilde{f}_0^2) = 0, \tag{3.19}$$

$$\alpha^4: -\tilde{f}_2^{"} - \frac{\tilde{f}_2^{"}}{\xi} + \frac{\tilde{f}_2}{\xi^2} - 2\tilde{f}_4(1 - 3\tilde{f}_0^2) + 6\tilde{f}_0\tilde{f}_2^2 = 0. \quad (3.20)$$

The solution satisfying the asymptotic condition $f(r \to \infty) = 1$ is given by $\tilde{f}_0 = 1$, and $\tilde{f}_2, \tilde{f}_4, \dots$ are determined iteratively:

$$\tilde{f}_0 = 1, \quad \tilde{f}_2 = -\frac{1}{4\xi^2}, \quad \tilde{f}_4 = -\frac{9}{32\xi^4}, \quad \dots$$
 (3.21)

Thus we have

$$\tilde{f} = 1 - \alpha^2 \frac{1}{4\xi^2} - \alpha^4 \frac{9}{32\xi^4} + O(\alpha^6). \tag{3.22}$$

This is just the revisit of Eq. (3.5).

Next we solve the Bogoliubov equation by the same expansion. The Bogoliubov equation rewritten by ξ and α is given

by

$$\alpha^{2} \left(-u'' - \frac{u'}{\xi} \right) - 2(1 - 2\tilde{f}^{2})u + k^{2}u + 2\tilde{f}^{2}v = \epsilon u, \quad (3.23)$$

$$\alpha^{2} \left(v'' + \frac{v'}{\xi} - \frac{4v}{\xi^{2}} \right) + 2(1 - 2\tilde{f}^{2})v + k^{2}v - 2f^{2}u = \epsilon v. \quad (3.24)$$

Here we again note that the prime represents the differentiation by ξ .

We first consider the zero-wavenumber case k=0 and examine the energy shift of the zero-mode solution w_0 due to the finite-size effect. Let ϵ_0 be the energy shift of the zero-mode solution, and let us expand it as $\epsilon_0 = \epsilon_{0,0} + \alpha^2 \epsilon_{0,2} + \alpha^4 \epsilon_{0,4} + \cdots$. We already know that the eigenvalue of w_0 in the infinite system ($\alpha=0$) is zero: $\epsilon_{0,0}=0$. We also expand the quasiparticle wavefunctions in the same way: $u=u_0+\alpha^2u_2+\cdots$, $v=v_0+\alpha^2v_2+\cdots$. The zeroth- and second-order equations are then given by

$$u_0 + v_0 = 0, (3.25)$$

$$-u_0'' - \frac{u_0'}{\xi} - \frac{u_0}{\xi^2} + 2(u_2 + v_2) = \epsilon_{0,2}u_0, \tag{3.26}$$

$$v_0'' + \frac{v_0'}{\xi} - \frac{3v_0}{\xi^2} - 2(u_2 + v_2) = \epsilon_{0,2}v_0.$$
 (3.27)

Thus we obtain $u_0+v_0=0$, which justifies ignoring the density fluctuation in the procedure (B) of Sec. II C. Taking the sum and difference of Eqs. (3.26) and (3.27), and using $v_0=-u_0$, we obtain

$$-u_0'' - \frac{u_0'}{\xi} + \frac{u_0}{\xi^2} = 0, (3.28)$$

$$-\frac{2u_0}{\xi^2} + 2(u_2 + v_2) = \epsilon_{0,2}u_0. \tag{3.29}$$

The solution of Eq. (3.28) is given by $u = c_1 \xi + c_2 \xi^{-1}$. Following the procedure (B), we fix the coefficient by the Neumann BC $u_0'(\xi \to 1) = 0$. Thus,

$$u_0 = -v_0 = \xi + \frac{1}{\xi}.\tag{3.30}$$

If we go back to the original variables, r and R, this solution can be rewritten as

$$u_0 = -v_0 = \frac{1}{r} + \frac{r}{R^2}. (3.31)$$

While the term $\frac{1}{r}$ corresponds to the expansion of the zero-mode solution in the infinite-system Eqs. (3.13) and (3.14), the latter term $\frac{r}{R^2}$ exists purely by the finite-size effect. This term is necessary to obtain the energy shift $\epsilon_{0,2}$.

Let us find the expansion coefficient $\epsilon_{0,2}$. To derive this, we focus on Eq. (3.29) in the region $0 < \xi \ll 1$. Using the next leading orders of Eqs. (3.13) and (3.14), in the region $0 < \xi \ll 1$, the leading order terms of u_2 and v_2 are given by

$$u_2 = \frac{1}{4\xi^3} + O(\xi^{-1}), \quad v_2 = \frac{3}{4\xi^3} + O(\xi^{-1}).$$
 (3.32)

Substituting Eqs. (3.30) and (3.32) to Eq. (3.26) and comparing the coefficient of ξ^1 in both sides, we obtain $\epsilon_{0,2} = -2$. Thus, the energy shift of the zero-mode solution in the finite-size system becomes

$$\epsilon_0 = -\frac{2}{R^2} + O(R^{-4})$$
 (Neumann BC), (3.33)

as with Ref. 31. If we use the Dirichlet BC, we find a little larger correction due to the boundary effect:

$$\epsilon_0 = -\frac{2}{R^2} + O(R^{-3})$$
 (Dirichlet BC), (3.34)

though the leading order is the same.

The solution (3.31) well describes the numerical solution in the region $0 \ll r \lesssim R$, but it diverges at r=0. This artificial divergence is caused by the fact that the α -expansion is valid only for $\xi \in (0,1)$. In order to get the correct behavior near the vortex core r=0, we heuristically replace the divergent term r^{-1} by the zero-mode solution of infinite systems, i.e., Eqs. (3.13) and (3.14). This replacement is good if the system size R is sufficiently large, because the profile of quasiparticle wavefunctions near the vortex core is almost the same with those of infinite-size systems. Thus, we obtain the modified zero-mode solution in the finite-size system as

$$w_0 = \begin{pmatrix} u_0 \\ v_0 \end{pmatrix} = \frac{1}{\sqrt{2}} \begin{pmatrix} f'_{\infty} + \frac{f_{\infty}}{r} + \frac{r}{R^2} \\ f'_{\infty} - \frac{f_{\infty}}{r} - \frac{r}{R^2} \end{pmatrix}, \tag{3.35}$$

where the factor $\frac{1}{\sqrt{2}}$ is a normalization factor. This modification corresponds to the procedure (C) in Sec. II C.

Using Eq. (3.35), we can calculate the coefficient of type-II dispersion. Let us solve the Bogoliubov equation perturbatively:

$$(H_0 + \sigma k^2)(w_0 + k^2 w_2 + \cdots)$$

= $(\epsilon_0 + k^2 \epsilon_2 + \cdots)(w_0 + k^2 w_2 + \cdots).$ (3.36)

The zeroth and the second order equations are

$$H_0 w_0 = \epsilon_0 w_0, \tag{3.37}$$

$$H_0 w_2 + \sigma w_0 = \epsilon_0 w_2 + \epsilon_2 w_0.$$
 (3.38)

Here we already know $\epsilon_0 = -\frac{2}{R^2} + O(R^{-4})$. Note that ϵ_2 in this k-expansion is different from $\epsilon_{0,2}$ appearing in the α -expansion of ϵ_0 . Taking the σ -inner product between w_0 and the second order equation, and using (3.16), we have

$$\epsilon_2 = \frac{(w_0, \sigma w_0)_{\sigma}}{(w_0, w_0)_{\sigma}} = \frac{\int_0^R r dr(u_0^2 + v_0^2)}{\int_0^R r dr(u_0^2 - v_0^2)}.$$
 (3.39)

The denominator is evaluated as

$$(w_0, w_0)_{\sigma} = \int_0^R dr \left[2f'_{\infty}(r) \left(f_{\infty}(r) + \frac{r^2}{R^2} \right) \right]$$

= 1 + $O\left(\frac{\log R}{R^2} \right)$, (3.40)

where the orders of each term are evaluated using Eq. (3.5):

$$\int_0^R dr \left[2f_{\infty}'(r) f_{\infty}(r) \right] = f_{\infty}(R)^2 = 1 + O(R^{-2}), \tag{3.41}$$

$$\int_0^R \mathrm{d}r \left[f_\infty'(r) r^2 \right] \sim \int_0^R \mathrm{d}r \left[\frac{1}{r^3} r^2 \right] \sim \log R. \tag{3.42}$$

Thus, w_0 is normalized up to $O(R^{-2} \log R)$ terms. The numerator is given by

$$(w_0, \sigma w_0)_{\sigma} = \int_0^R dr \left[\frac{r^3}{R^4} + \frac{2r f_{\infty}(r)}{R^2} + r f_{\infty}'(r)^2 + \frac{f_{\infty}(r)^2}{r} \right].$$
(3.43)

The leading orders of each term are given by

$$\int_0^R dr \left[\frac{r^3}{R^4} \right] = \frac{1}{4},\tag{3.44}$$

$$\int_0^R \mathrm{d}r \left[\frac{2r f_\infty(r)}{R^2} \right] = 1 + O\left(\frac{\log R}{R^2} \right),\tag{3.45}$$

$$\int_{0}^{R} dr \left[r f_{\infty}'(r)^{2} \right] = \int_{0}^{\infty} dr \left[r f_{\infty}'(r)^{2} \right] + O(R^{-4}), \quad (3.46)$$

and

$$\int_0^R dr \left[\frac{f_{\infty}(r)^2}{r} \right]$$

$$= \left[f_{\infty}(r)^2 \log r \right]_0^R - \int_0^R dr \left[2f_{\infty}(r) f_{\infty}'(r) \log r \right]$$

$$= \log R - \int_0^\infty dr \left[2f_{\infty}(r) f_{\infty}'(r) \log r \right] + O\left(\frac{\log R}{R^2} \right). \quad (3.47)$$

Here, $f_{\infty}(r)^2 \log r|_{r=0}$ vanishes since $f_{\infty}(r) \simeq ar$ [Eq. (3.6)]. Thus, we obtain

$$(w_0, \sigma w_0)_{\sigma} = \log R + \frac{5}{4} + \eta + O\left(\frac{\log R}{R^2}\right),$$
 (3.48)

$$\eta := \int_0^\infty dr \left[r f_\infty'(r)^2 - 2 f_\infty(r) f_\infty'(r) \log r \right] \simeq 0.227. \quad (3.49)$$

A closed form for this η is not known.

Summarizing, we obtain

$$\epsilon = -\frac{2}{R^2} + Ak^2 + O(k^4) \tag{3.50}$$

with

$$A = \log R + \frac{5}{4} + \eta + O\left(\frac{\log R}{R^2}\right) \quad \text{(Neumann BC)}. \quad (3.51)$$

If we use the Dirichlet BC [f(R) = u(R) = v(R) = 0], the profile of quasiparticle wavefunctions near the boundary $r \simeq R$ deviates from $w_0 = (u_0, v_0)^T$. This deviation yields a little larger correction:

$$A = \log R + \frac{5}{4} + \eta + O(R^{-1})$$
 (Dirichlet BC). (3.52)

In both cases, however, the leading term is the same.

As shown in Eqs. (3.34) and (3.52), the Dirichlet BC gives a little larger deviation from the leading order term compared to the Neumann BC. As discussed in Sec. II, these deviations are well included by the effective replacement

$$R \to R - \beta$$
, $\beta \simeq 0.946$, (3.53)

where the value of β is determined by numerical fitting of ϵ_0 (Fig. 3). The physical meaning of this replacement is as follows. Since the order parameter is suppressed near the boundary, the effective radius of the system becomes about a healing length shorter than that of the Neumann BC. See also Fig. 5.

The formula obtained here explains the numerical results very well for small wavenumbers in finite-size systems. However, we cannot take the limit $R \to \infty$ in this expression. In the next subsection, we derive an interpolating formula valid even for $R = \infty$.

C. Interpolating formula, derivation of $\epsilon \sim -k^2 \log k$

Now we consider the finite-wavenumber case of Eqs. (3.23) and (3.24). Since we are interested in the region such that $kR \sim O(1)$, we expand the wavenumber as $k = \tilde{k}\alpha + \cdots$. The energy and quasiparticle wavefunctions are expanded in the same way with the previous subsection: $\epsilon = \epsilon_0 + \alpha^2 \epsilon_2 + \cdots$, $(u, v) = (u_0, v_0) + \alpha^2 (u_2, v_2) + \cdots$. Then, the zeroth-order equations are

$$2(u_0 + v_0) = \epsilon_0 u_0, \tag{3.54}$$

$$-2(u_0 + v_0) = \epsilon_0 v_0. \tag{3.55}$$

In order for these equations to have a nonvanishing solution, $\det\left(\frac{2+\epsilon_0}{2},\frac{2}{2-\epsilon_0}\right)=0$ is necessary. Thus we obtain $\epsilon_0=0$ and $u_0+v_0=0$, which again gives the justification for the procedure (B) in Sec. II C. The second order equations are given by

$$-u_0'' - \frac{u_0'}{\xi} - \frac{u_0}{\xi^2} + \tilde{k}^2 u_0 + 2(u_2 + v_2) = \epsilon_2 u_0, \tag{3.56}$$

$$v_0'' + \frac{v_0'}{\xi} - \frac{3v_0}{\xi^2} - \tilde{k}^2 v_0 - 2(u_2 + v_2) = \epsilon_2 v_0.$$
 (3.57)

Taking the sum of these two equations and using $u_0 + v_0 = 0$, we obtain

$$-u_0'' - \frac{u_0'}{\xi} + \frac{u_0}{\xi^2} + \tilde{k}^2 u_0 = 0, \tag{3.58}$$

which is just the modified Bessel differential equation. Thus the solution is given by $u_0 = c_1 I_1(\tilde{k}\xi) + c_2 K_1(\tilde{k}\xi)$. Again, following the procedure (B), imposing the Neumann BC $\lim_{\xi \to 1} u'(\xi) = 0$, we obtain

$$u_0 = \tilde{k} \left[K_1(\tilde{k}\xi) + \chi(\tilde{k})I_1(\tilde{k}\xi) \right], \tag{3.59}$$

$$\chi(\tilde{k}) := \frac{K_0(\tilde{k}) + K_2(\tilde{k})}{I_0(\tilde{k}) + I_2(\tilde{k})}.$$
 (3.60)

If we go back to the original variables r and R, this solution can be rewritten as

$$u_0 = F_k(r) := k \left[K_1(kr) + \chi(kR) I_1(kr) \right]. \tag{3.61}$$

This $F_k(r)$ has a few notable properties. If $R \neq \infty$, it has a Taylor series around k = 0:

$$F_k(r) = \frac{1}{r} + \frac{r}{R^2} + \frac{k^2 r}{8} \left(-7 + \frac{r^2}{R^2} + 4 \log \frac{r}{R} \right) + O(k^4), \quad (3.62)$$

which implies that the naive perturbation works out well if the system size is finite. On the other hand, if $R = \infty$, the function $\chi(\tilde{k})$ has the asymptotic behavior

$$\chi(\tilde{k}) = \begin{cases} \frac{2}{\tilde{k}^2} - \gamma - \frac{5}{4} - \log\frac{\tilde{k}}{2} + O(\tilde{k}^2) & (\tilde{k} \ll 1) \\ \pi e^{-2\tilde{k}} \left[1 + \frac{7}{4\tilde{k}} + O(\tilde{k}^{-2})\right] & (\tilde{k} \gg 1). \end{cases}$$
(3.63)

Hence, $\lim_{R\to\infty} F_k(r) = kK_1(kr)$, which does not have a Taylor series since $K_1(kr)$ includes the logarithmic term. Thus, we cannot use the naive perturbation theory in the infinite-size system. We mention that the solution $u = K_1(kr)$ was also found by Pitaevskii⁵.

Now, following the same procedure with the previous subsection, we modify this solution in order to avoid the artificial divergence at r = 0. Namely, we use the following modified quasiparticle wavefunction:

$$w_k := \begin{pmatrix} u_k(r) \\ v_k(r) \end{pmatrix} = \frac{1}{\sqrt{2}} \begin{pmatrix} F_k(r) - \frac{1}{r} + \left(\frac{f_{\infty}(r)}{r} + f_{\infty}'(r)\right) \\ -F_k(r) + \frac{1}{r} - \left(\frac{f_{\infty}(r)}{r} - f_{\infty}'(r)\right) \end{pmatrix}. \quad (3.64)$$

This expression just gives Eq. (2.3) up to a factor. If we set k = 0 in this expression, we again obtain Eq. (3.35).

Let us calculate the eigenenergy ϵ_k of w_k by solving the Bogoliubov equation [Eq. (3.9)]

$$(H_0 + \sigma k^2)w_k = \epsilon_k w_k. \tag{3.65}$$

Taking the σ -inner product between this equation and w_0 , we obtain

$$\epsilon_{k} = \epsilon_{0} + k^{2} \frac{(w_{0}, \sigma w_{k})_{\sigma}}{(w_{0}, w_{k})_{\sigma}}$$

$$= \epsilon_{0} + k^{2} \frac{\int_{0}^{R} r dr \left[u_{0}(r)u_{k}(r) + v_{0}(r)v_{k}(r)\right]}{\int_{0}^{R} r dr \left[u_{0}(r)u_{k}(r) - v_{0}(r)v_{k}(r)\right]}.$$
(3.66)

We already know $\epsilon_0 = -\frac{2}{R^2}$ [Eq. (3.33)]. Let us calculate the inner products. We write

$$\int_0^R r dr \left[u_0(r) u_k(r) - v_0(r) v_k(r) \right] = I_1 + I_2, \tag{3.67}$$

$$\int_{0}^{R} r dr \left[u_{0}(r)u_{k}(r) + v_{0}(r)v_{k}(r) \right] = I_{3} + I_{4} + I_{5}, \quad (3.68)$$

where

$$I_1 = \int_0^R \mathrm{d}r f_\infty'(r) \left[2f_\infty(r) + \frac{2r^2}{R^2} \right],\tag{3.69}$$

$$I_2 = \int_0^R r \mathrm{d}r f_\infty'(r) [F_k(r) - F_0(r)], \tag{3.70}$$

$$I_3 = \int_0^R r dr \left[u_0(r)^2 + v_0(r)^2 \right], \tag{3.71}$$

$$I_4 = \int_0^R r dr F_0(r) [F_k(r) - F_0(r)], \qquad (3.72)$$

$$I_5 = \int_0^R \mathrm{d}r [f_\infty(r) - 1] [F_k(r) - F_0(r)]. \tag{3.73}$$

The integrals I_1 and I_3 are k-independent and already evaluated in the previous subsection [Eqs. (3.40) and (3.48)]:

$$I_1 = 1 + O\left(\frac{\log R}{R^2}\right),\tag{3.74}$$

$$I_3 = \log R + \frac{5}{4} + \eta + O\left(\frac{\log R}{R^2}\right). \tag{3.75}$$

If we perform the order evaluation by regarding $k = O(R^{-1})$, I_2 and I_5 are shown to be ignorable:

$$I_2 = O\left(\frac{(\log R)^2}{R^2}\right), \quad I_5 = O\left(\frac{(\log R)^2}{R^2}\right).$$
 (3.76)

 I_4 can be symbolically integrated as

$$I_{4} = \left[\chi(kR) \left(I_{0}(kr) + \frac{r^{2}I_{2}(kr)}{R^{2}} \right) - \left(\log r + K_{0}(kr) \right) - \frac{r^{2}K_{2}(kr)}{R^{2}} - \frac{r^{2}}{R^{2}} - \frac{r^{4}}{4R^{4}} \right]_{0}^{R}$$

$$= \frac{2}{k^{2}R^{2}} - \log \frac{kR}{2} - \frac{5}{4} - \gamma - \chi(kR), \tag{3.77}$$

where the behaviors $K_0(kr) + \log r = -\gamma - \frac{\log k}{2} + O(r^2)$ and $K_2(kr) = \frac{2}{k^2r^2} + O(1)$ are used.

Summarizing, the dispersion relation of the Kelvin mode is given by

$$\epsilon_k = k^2 \left(-\log \frac{k}{2} + \eta - \gamma - \chi(kR) \right). \tag{3.78}$$

This formula includes the following two limiting cases:

$$\epsilon_k \simeq \begin{cases} -\frac{2}{R^2} + k^2 \left(\log R + \frac{5}{4} + \eta \right) & (kR \ll 1) \quad (3.79a) \\ k^2 \left(-\log \frac{k}{2} + \eta - \gamma \right) & (R \to \infty). \quad (3.79b) \end{cases}$$

The case $kR \ll 1$ revisits Eq. (3.50) with (3.51). The latter case gives the non-integer dispersion $\epsilon \sim -k^2 \log k$, which was first shown in Ref. 5. Taking the limit $R \to \infty$ in Eq. (3.64), the quasiparticle wavefunction of Kelvin modes in the infinite system becomes

$$\begin{pmatrix} u_k(r) \\ v_k(r) \end{pmatrix} = \frac{1}{\sqrt{2}} \begin{pmatrix} kK_1(kr) - \frac{1}{r} + \frac{f_{\infty}(r)}{r} + f'_{\infty}(r) \\ -kK_1(kr) + \frac{1}{r} - \frac{f_{\infty}(r)}{r} + f'_{\infty}(r) \end{pmatrix}.$$
(3.80)

Finally, we would like to give a few perspectives on the higher-order corrections of the dispersion relation Eq. (3.78) and its infinite limit Eq. (3.79b). In deriving this formula, we have ignored the terms I_2 and I_5 by assuming $k = O(R^{-1})$. Since they vanish at k = 0, this ignoring is not bad even in the infinite system $R = \infty$, if k is small. Indeed, the numerical result with R = 100 given in Fig. 1 shows that the formula (3.79b) is good for $0 \le k \le 0.1$. However, if we are interested in the next leading order term of the formula (3.78), we must include contributions from I_2 and I_5 . The emergence of $O((\log R)^2/R^2)$ terms implies that, if these terms are treated with mathematical care, they will become of order $O(k^2(\log k)^2)$, meaning that the next leading term of the dispersion relation Eq. (3.79b) would be given by $k^4(\log k)^2$. However, at this time, we do not have a derivation for this conjecture and a possible finite-size generalization. This is left to be an open problem.

IV. DETAILED DERIVATION — RIPPLONS

In this section we provide the detailed derivations of analytical formulas for ripplons presented in Sec. II.

A. Fundamental equations and ground states in 1D systems

We first consider the ground state of the one-dimensional system with length 2L

$$H = \int_{-L}^{L} dx \left(\frac{|\partial_x \psi_1|^2}{2m_1} + \frac{|\partial_x \psi_2|^2}{2m_2} + g_{11}|\psi_1|^4 + 2g_{12}|\psi_1|^2|\psi_2|^2 + g_{22}|\psi_2|^4 \right)$$
(4.1)

with fixed particle numbers $N_i = \int dx |\psi_i|^2$, i = 1, 2. Though the result of this problem is well-known^{15,36}, we review it in order to introduce the variable d [Eq. (4.10)], having the meaning of the position of the DW. The discussion given below holds regardless of whether the BC at $x = \pm L$ is of Dirichlet or Neumann.

Let us assume that the system length 2L is sufficiently large compared to the typical healing length of the order parameters and hence the energies of bulk condensates are much larger than those of surfaces and boundaries. (We can introduce four kinds of healing lengths in this system as seen in Appendix A.) Assume that two condensates ψ_1 and ψ_2 are separated, and $\psi_{1(2)}$ occupies the left (right) side of the box with length $L_{1(2)}$, where $L_1 + L_2 = 2L$. Then, the energy of this state is given by

$$H_{\text{separated}} = g_{11} \frac{N_1^2}{L_1} + g_{22} \frac{N_2^2}{2L - L_1}.$$
 (4.2)

Minimization of $H_{\text{separated}}$ with respect to L_1 yields

$$\frac{L_i}{2L} = \frac{\sqrt{g_{ii}}N_i}{\sqrt{g_{11}}N_1 + \sqrt{g_{22}}N_2}, \quad i = 1, 2, \tag{4.3}$$

$$H_{\text{separated}} = \frac{(\sqrt{g_{11}}N_1 + \sqrt{g_{22}}N_2)^2}{2L}.$$
 (4.4)

On the other hand, as another ansatz, the energy of the uniform mixture of ψ_1 and ψ_2 is given by

$$H_{\text{mixed}} = \frac{g_{11}N_1^2 + g_{22}N_2^2 + 2g_{12}N_1N_2}{2L},$$
 (4.5)

which does not have an additional parameter to be optimized. The energy difference between these two states is given by

$$H_{\text{mixed}} - H_{\text{separated}} = \frac{N_1 N_2 (g_{12} - \sqrt{g_{11} g_{22}})}{I}.$$
 (4.6)

Thus, if $g_{12} > \sqrt{g_{11}g_{22}}$, the ground state is given by the state such that ψ_1 and ψ_2 are separated.

Henceforth we only consider the separated case. The densities of these condensates are given by

$$\rho_i = \frac{N_i}{L_i} = \frac{\sqrt{g_{11}}N_1 + \sqrt{g_{22}}N_2}{2L\sqrt{g_{ii}}}, \quad i = 1, 2.$$
 (4.7)

If we introduce

$$p := \frac{\sqrt{g_{11}}N_1 + \sqrt{g_{22}}N_2}{2L},\tag{4.8}$$

the densities can be rewritten as

$$p = \sqrt{g_{11}}\rho_1 = \sqrt{g_{22}}\rho_2. \tag{4.9}$$

This relation also holds in the infinite-size system due to the momentum conservation law (see Appendix A). The position of the DW is given by

$$d := L_1 - L = \frac{L(\sqrt{g_{11}}N_1 - \sqrt{g_{22}}N_2)}{\sqrt{g_{11}}N_1 + \sqrt{g_{22}}N_2}.$$
 (4.10)

We can use p and d as system parameters instead of N_1 and N_2 . The relation between them are

$$N_1 = \frac{p(L+d)}{\sqrt{g_{11}}}, \ N_2 = \frac{p(L-d)}{\sqrt{g_{22}}}.$$
 (4.11)

Henceforth we regard ψ_i 's as functions of these parameters instead of N_1 and N_2 , that is, they are considered as a function $\psi_i = \psi_i(x, p, d)$. If the system length 2L is sufficiently large and the DW is located far from the boundary (i.e., $|d \pm L|$ is much larger than the typical healing length), changing d with fixed p implies a smooth sliding of the DW almost without changing the profiles of ψ_1, ψ_2 far from the DW. If $g_{11} = g_{22}$, the story becomes a little simpler; since $p \propto N_1 + N_2$ and $d \propto N_1 - N_2$, the sliding of the DW occurs by changing the imbalance of the particle numbers $N_1 - N_2$ with fixing the total number $N_1 + N_2$. In the general case $g_{11} \neq g_{22}$, however, fixing p does not mean fixing the total particle number.

From the above physical interpretation, the differentiation with respect to d with fixed p is approximately given by

$$\frac{\partial}{\partial d} \simeq \begin{cases} -\frac{\partial}{\partial x} & (x \simeq d) \\ 0 & (|x - d| \gg \xi), \end{cases}$$
(4.12)

with ξ being the typical healing length. In particular, if we take the infinite-size limit, we have

$$\lim_{L \to \infty} \frac{\partial}{\partial d} = -\frac{\partial}{\partial x}.$$
 (4.13)

B. SSB-originated zero mode solutions and overview of calculation

Now let us consider a three-dimensional system. We consider the system such that the length with respect to the x-direction is 2L and those with respect to the y- and z-directions are infinite: $L_y = L_z = \infty$. As shown below, if $L_y = L_z = \infty$, the Bogoliubov equation has the complex eigenvalue. In other words, the system has unstable modes. However, the wavenumbers of unstable modes are shown to be exponentially small $k \sim e^{-\alpha L}$, therefore we can easily eliminate these unstable modes through discretization of wavenumbers, which is realized by modifying L_y , L_z to be very large but finite sizes.

Let us consider the GP and Bogoliubov equations. Assuming translationally-invariant configurations along the *y*- and *z*-directions, the GP equation is reduced to

$$\left(-\mu_1 - \frac{1}{2m_1}\partial_x^2 + 2g_{11}|\psi_1|^2 + 2g_{12}|\psi_2|^2\right)\psi_1 = 0, \qquad (4.14)$$

$$\left(-\mu_2 - \frac{1}{2m_2}\partial_x^2 + 2g_{21}|\psi_1|^2 + 2g_{22}|\psi_2|^2\right)\psi_2 = 0. \tag{4.15}$$

For the DW solution, ψ_1 and ψ_2 can be taken as real-valued functions up to overall phase factors. The chemical potentials are the functions of system parameters: $\mu_i = \mu_i(p, d)$, and they are determined via the condition $\int dx |\psi_i|^2 = N_i$. If L is large, they are almost the same with those of the infinite-size system: $\mu_i \simeq 2g_{ii}\rho_i = 2\sqrt{g_{ii}}p$ (see Appendix A). Therefore, the d-dependence of μ_i 's is expected to be very small for large L.

For the Bogoliubov equation, assuming the plane-wave solution in the *y*- and *z*- directions, we set $u_i(x, y, z) = u_i(x)e^{i(k_yy+k_zz)}$, $v_i(x, y, z) = v_i(x)e^{i(k_yy+k_zz)}$, i = 1, 2. We then obtain

$$(H_0 + M_0 k^2) \begin{pmatrix} u_1 \\ u_2 \\ v_1 \\ v_2 \end{pmatrix} = \epsilon \begin{pmatrix} u_1 \\ u_2 \\ v_1 \\ v_2 \end{pmatrix}, \tag{4.16}$$

where $k = \sqrt{k_y^2 + k_z^2}$, $M_0 = \text{diag}(\frac{1}{2m_1}, \frac{1}{2m_2}, \frac{-1}{2m_1}, \frac{-1}{2m_2})$, and

$$H_0 = \begin{pmatrix} F_0 & G_0 \\ -G_0^* & -F_0^* \end{pmatrix} \tag{4.17}$$

with

$$F_{0} = \operatorname{diag}\left(-\frac{\partial_{x}^{2}}{2m_{1}} - \mu_{1}, -\frac{\partial_{x}^{2}}{2m_{2}} - \mu_{2}\right) + \begin{pmatrix} 4g_{11}|\psi_{1}|^{2} + 2g_{12}|\psi_{2}|^{2} & 2g_{12}\psi_{1}\psi_{2}^{*} \\ 2g_{12}\psi_{1}^{*}\psi_{2} & 4g_{22}|\psi_{2}|^{2} + 2g_{12}|\psi_{1}|^{2} \end{pmatrix},$$

$$(4.18)$$

$$G_0 = \begin{pmatrix} 2g_{11}\psi_1^2 & 2g_{12}\psi_1\psi_2 \\ 2g_{12}\psi_1\psi_2 & 2g_{22}\psi_2^2 \end{pmatrix}. \tag{4.19}$$

Note that the kinetic energy term is not $\sigma = \text{diag}(1, 1, -1, -1)$, because the masses are generally different: $m_1 \neq m_2$. The σ -inner product between two quasiparticle wavefunctions $w_i = (u_{i1}, u_{i2}, v_{i1}, v_{i2})^T$, i = 1, 2 is defined by

$$(w_1, w_2)_{\sigma} = \int dx \left(u_{11}^* u_{21} + u_{12}^* u_{22} - v_{11}^* v_{21} - v_{12}^* v_{22} \right).$$

$$(4.20)$$

 H_0 and M_0 satisfy the "Bogoliubov-hermitian" property³²:

$$(x, H_0 y)_{\sigma} = (H_0 x, y)_{\sigma},$$
 (4.21)

$$(x, M_0 y)_{\sigma} = (M_0 x, y)_{\sigma}.$$
 (4.22)

Let us discuss SSB-originated zero-mode solutions³². In the infinite-size system, if $(\psi_1(x,y,z),\psi_2(x,y,z))$ is a solution of the GP equation, $(e^{i\theta_1}\psi_1(x+x_0,y,z),e^{i\theta_2}\psi_2(x+x_0,y,z))$ is also a solution. By differentiating the GP equation with respect to θ_1 , θ_2 and x_0 , we have the following zero-mode solutions:

$$w_1 = \begin{pmatrix} \psi_1 \\ 0 \\ -\psi_1^* \\ 0 \end{pmatrix}, \quad w_2 = \begin{pmatrix} 0 \\ \psi_2 \\ 0 \\ -\psi_2^* \end{pmatrix}, \quad w_{\text{trans}} = \frac{\partial}{\partial x} \begin{pmatrix} \psi_1 \\ \psi_2 \\ \psi_1^* \\ \psi_2^* \end{pmatrix}. \quad (4.23)$$

However, if we consider a finite-size system, only w_1 and w_2 are exact zero-mode solutions and w_{trans} is no longer a solution since the translational symmetry is absent. In the finite-size system, the generalized eigenvector z_d , derived in the next subsection, plays an alternative role to w_{trans} .

Since these two modes are σ -orthogonal to each other $(w_1, w_2)_{\sigma} = 0$, we conclude that the system has two type-I NGMs and no type-II NGM appears by following the general theory constructed in Ref. 32. At first glance, this fact would seem contradictory to the fact that the ripplon has a type-II dispersion in a finite-size system^{18,32}. This apparent paradox can be resolved in the following way: the gapless mode corresponding to the ripplon indeed has a linear dispersion $\epsilon = ak$ in finite-size systems. However, the coefficient a is an exponentially small complex number. If we ignore this exponentially small region $k \leq O(e^{-L/\xi})$, the dispersion relation for $k \leq O(L^{-1})$ is well described by $\epsilon \sim \sqrt{L}k^2$, as shown in Refs. 18 and 32. Furthermore, if k becomes a little larger, the dispersion relation becomes $\epsilon \sim k^{3/2}$. These three different behaviors in different wavenumber scales will be solely explained by one formula in Eqs. (4.77) and (4.83), which are the goal of this section. Henceforth, we solve the Bogoliubov equation in the three ways shown in Table I to derive

TABLE I. A list of approximations and derivable dispersion relations for the ripplons in finite-size systems. The naive perturbation, two-state approximation, and *k*-dependent two-state approximation are discussed in Subsecs. IV C, IV D, and IV E, respectively.

	$\epsilon \propto ick$	$\epsilon \propto \sqrt{L}k^2$	$\epsilon \propto k^{3/2}$
Naive perturbation	✓		
Two-state approximation	✓	✓	
<i>k</i> -dependent two-state approximation	✓	✓	√

the above-mentioned three behaviors. Even though the last method provided in Subsec. IV E gives the most general and important result, the former methods treated in Subsecs. IV C and IV D are necessary to formulate the last method. So we need all three formulations.

C. Naive perturbation — type-I complex dispersion

We first solve the Bogoliubov equation by a naive perturbation theory and find the complex-coefficient type-I dispersion.

Since w_1 and w_2 are the seeds of type-I NGMs, there must exist generalized eigenvectors satisfying $H_0z_i \propto w_i$ according to Ref. 32. Such vectors can be found by differentiating the GP equation with respect to the system parameters^{32,38}. The differentiation with respect to p and d yields

$$H_0 z_p = \mu_{1p} w_1 + \mu_{2p} w_2, \tag{4.24}$$

$$H_0 z_d = \mu_{1d} w_1 + \mu_{2d} w_2, \tag{4.25}$$

where

$$z := \begin{pmatrix} \psi_1 \\ \psi_2 \\ \psi_1^* \\ \psi_2^* \end{pmatrix}, \quad z_p := \frac{\partial z}{\partial p}, \quad z_d := \frac{\partial z}{\partial d}, \tag{4.26}$$

$$\mu_{ip} := \frac{\partial \mu_i}{\partial p}, \quad \mu_{id} := \frac{\partial \mu_i}{\partial d}, \quad i = 1, 2.$$
 (4.27)

Let us define the following notation for later convenience

$$[A, B]_{pd} := \frac{\partial A}{\partial p} \frac{\partial B}{\partial d} - \frac{\partial B}{\partial p} \frac{\partial A}{\partial d}.$$
 (4.28)

Then, if we introduce

$$z_1 = \frac{[z, \mu_2]_{pd}}{[\mu_1, \mu_2]_{pd}}, \quad z_2 = \frac{[\mu_1, z]_{pd}}{[\mu_1, \mu_2]_{pd}}, \tag{4.29}$$

they satisfy

$$H_0 z_i = w_i, \quad i = 1, 2.$$
 (4.30)

As already mentioned, if the system length L is sufficiently large, μ_i can be approximated by those of infinite-size systems: $\mu_i \simeq 2g_{ii}\rho_i \simeq 2\sqrt{g_{ii}}p$. (See Appendix A.) Therefore,

$$\mu_{ip} \simeq 2\sqrt{g_{ii}}, \quad \mu_{id} \simeq 0, \quad i = 1, 2.$$
(4.31)

This implies that μ_{id} vanishes if we only take the leading order. A rigorous evaluation of μ_{1d} , μ_{2d} is not easy, but the typical behavior is given by

$$\mu_{id} \sim Le^{-\alpha L/\xi}, \ \mu_{1d} < 0, \ \mu_{2d} > 0,$$
 (4.32)

where ξ is the typical healing length of order parameters and α is an O(1) constant. For the special case $g_{12} = +\infty$, we can rigorously derive the behavior in Eq. (4.32), because the two condensates are completely separated and hence the GP equation reduces to that of a single-component BEC. See Appendix B. We can also find similar behaviors for finite g_{12} from numerics. As we see below, these small μ_{id} 's cause a very narrow complex eigenvalue region in the dispersion relation. Since μ_{id} 's are very small, we often ignore higher-order terms of μ_{id} 's in the following calculation.

Because of Eqs. (4.25) and (4.32), the generalized eigenvector z_d is an "almost" zero-mode solution if L is large. In particular, using Eq. (4.13), it exactly reduces to the zero mode solution due to the translational symmetry breaking in the infinite-size limit:

$$z_d \to -w_{\text{trans}} = -\frac{\partial}{\partial x} \begin{pmatrix} \psi_1 \\ \psi_2 \\ \psi_1^* \\ \psi_2^* \end{pmatrix} \quad (L \to \infty). \tag{4.33}$$

This relation implies that z_d plays an alternative role to w_{trans} in finite-size systems.

Let us derive the eigenvectors and eigenvalues of the Bogoliubov equations (4.16) by solving it perturbatively³². Let us look for the eigenvector and eigenvalue by the expansion

$$\zeta = \zeta_0 + \zeta_1 k + \zeta_2 k^2 + \cdots, \qquad (4.34)$$

$$\epsilon = \epsilon_1 k + \epsilon_2 k^2 + \cdots \tag{4.35}$$

with

$$\zeta_0 = a_1 w_1 + a_2 w_2, \tag{4.36}$$

$$\zeta_1 = b_1 z_1 + b_2 z_2. \tag{4.37}$$

The zeroth order equation $H_0\zeta_0 = 0$ holds identically. From the first-order equation $H_0\zeta_1 = \epsilon_1\zeta_0$, we obtain

$$b_1 = \epsilon_1 a_1, \quad b_2 = \epsilon_1 a_2.$$
 (4.38)

The second-order equation is given by $M_0\zeta_0 + H_0\zeta_2 = \epsilon_2\zeta_0 + \epsilon_1\zeta_1$. Taking the σ -inner product between this equation and w_i gives

$$W\begin{pmatrix} a_1 \\ a_2 \end{pmatrix} = \epsilon_1^2 G\begin{pmatrix} a_1 \\ a_2 \end{pmatrix},\tag{4.39}$$

where W and G are 2×2 matrices whose components are defined by

$$[W]_{ij} = (w_i, M_0 w_j)_{\sigma}, \quad [G]_{ij} = (w_i, z_j)_{\sigma}.$$
 (4.40)

They can be calculated as

$$W = \begin{pmatrix} N_1/m_1 & 0\\ 0 & N_2/m_2 \end{pmatrix},\tag{4.41}$$

$$G = \frac{1}{[\mu_1, \mu_2]_{pd}} \begin{pmatrix} [N_1, \mu_2]_{pd} & [\mu_1, N_1]_{pd} \\ [N_2, \mu_2]_{pd} & [\mu_1, N_2]_{pd} \end{pmatrix}. \tag{4.42}$$

Note that the entries of G can be also written as $[G]_{ij} = (H_0z_i, z_j)_{\sigma}$ by Eq. (4.30), and hence G is hermitian due to Eq. (4.21). Furthermore, Eq. (4.42) shows that G is real, hence G is a real-symmetric matrix. We thus obtain the following relation between parameter derivatives:

$$[\mu_1, N_1]_{pd} = [N_2, \mu_2]_{pd}. \tag{4.43}$$

Using (4.11), it can be rewritten as

$$\mu_{1p} \sqrt{g_{22}} - \mu_{2p} \sqrt{g_{11}} = \frac{\sqrt{g_{22}}(L+d)\mu_{1d} + \sqrt{g_{11}}(L-d)\mu_{2d}}{p},$$
(4.44)

which shows that the parameter derivatives μ_{1p} , μ_{1d} , μ_{2p} , and μ_{2d} are, in fact, not independent. The identity between parameter derivatives similar to Eq. (4.43) was also reported in Appendix A of Ref. 38.

By solving the eigenvalue problem (4.39) up to leading order for μ_{1d} and μ_{2d} , we obtain the following result:

The dispersion relation and eigenvector corresponding to the Bogoliubov phonon are given by

$$\epsilon = c_{\rm ph}k + O(k^2),\tag{4.45}$$

$$\zeta = w_{\rm ph} + z_{\rm ph}c_{\rm ph}k + O(k^2)$$
 (4.46)

with

$$c_{\rm ph}^2 = \frac{g_{11}\rho_1}{m_1} \left(1 + \frac{d}{L} \right) + \frac{g_{22}\rho_2}{m_2} \left(1 - \frac{d}{L} \right),$$
 (4.47)

$$w_{\rm ph} = \sqrt{g_{11}} w_1 + \sqrt{g_{22}} w_2, \ z_{\rm ph} = \frac{1}{2} z_p.$$
 (4.48)

Here, "ph" means the phonon. Strictly speaking, the first order eigenvector $z_{\rm ph}$ may include z_d , but we ignore it because it is not important in order for the first-order equation $H_0\zeta_1=\epsilon_1\zeta_0$ to be satisfied up to $O(\mu_{id})$.

The dispersion relation and eigenvector corresponding to ripplons are given by

$$\epsilon = c_{\text{rip}}k + O(k^2),\tag{4.49}$$

$$\zeta = w_{\text{rip}} + z_{\text{rip}}c_{\text{rip}}k + O(k^2) \tag{4.50}$$

with

$$c_{\text{rip}}^2 = \frac{(L^2 - d^2)(\rho_1 \mu_{1d} - \rho_2 \mu_{2d})}{m_1 \rho_1 (L - d) + m_2 \rho_2 (L + d)} + O(\mu_{id}^2), \tag{4.51}$$

$$w_{\text{rip}} = \left(1 - \frac{d}{L}\right) m_1 w_1 - \left(1 + \frac{d}{L}\right) m_2 w_2,$$
 (4.52)

$$z_{\rm rip} = \frac{L^2 - d^2}{Lc_{\rm rin}^2} z_d + O(\mu_{id}^0). \tag{4.53}$$

Since $\rho_1\mu_{1d} - \rho_2\mu_{2d}$ is exponentially small and negative [Eq. (4.32)], c_{rip} is pure imaginary. Therefore, this dispersion relation represents the existence of unstable modes in a very narrow wavenumber region.

D. Two-state approximation — quadratic dispersion

In the above naive perturbation method, we cannot obtain the dispersion relations of ripplons in the finite-size system $\epsilon \sim \sqrt{L}k^2$. In this subsection, we give a little better treatment to derive this. If the eigenenergy of the Bogoliubov equation is sufficiently small, only ripplon excitations exist. So, the eigenvector is well approximated by a linear combination of two vectors, $w_{\rm rip}$ and $z_{\rm rip}$. Using this fact, we solve the Bogoliubov equation non-perturbatively under the approximation such that the state space is spanned only by these two vectors. The result contains not only the previous complex-coefficient linear dispersion but also the $\sqrt{L}k^2$ behavior. However, even in this treatment, we cannot obtain the dispersion relation and the eigenvector allowing to take the limit $L \to \infty$. The final goal is given in the next subsection.

Let us solve the Bogoliubov equation

$$(H_0 + M_0 k^2) \zeta = \epsilon \zeta \tag{4.54}$$

with the assumption that the eigenstate is given by the linear combination of the above two vectors:

$$\zeta = \alpha w_{\rm rip} + \beta z_d. \tag{4.55}$$

Here, we use z_d instead of $z_{\rm rip}$ as a basis vector, since $z_{\rm rip} \propto z_d$ up to leading order with respect to μ_{id} 's [Eq. (4.53)]. Different from the previous subsection, the coefficients α and β are now k-dependent. Taking the σ -inner product between Eq. (4.54) and $w_{\rm rip}$, z_d , we obtain the 2×2 matrix equation

$$\begin{pmatrix} -\epsilon & \frac{Lc_{\text{rip}}^2}{L^2 - d^2} + k^2 \frac{(z_d, M_0 z_d)_{\sigma}}{(w_{\text{rip}}, z_d)_{\sigma}} \\ k^2 \frac{(w_{\text{rip}}, M_0 w_{\text{rip}})_{\sigma}}{(w_{\text{rip}}, z_d)_{\sigma}} & -\epsilon \end{pmatrix} \begin{pmatrix} \alpha \\ \beta \end{pmatrix} = 0, \tag{4.56}$$

where we have used $(z_i, M_0 w_j)_{\sigma} = 0$, $(w_i, M_0 w_j)_{\sigma} = \delta_{ij} \frac{N_i}{m_i}$ for i, j = 1, 2 and $H_0 z_{\text{rip}} = w_{\text{rip}} \leftrightarrow H_0 z_d = \frac{L c_{\text{rip}}^2}{L^2 - d^2} w_{\text{rip}}$. Let us introduce the notation

$$T_0 := \frac{(z_d, M_0 z_d)_{\sigma}}{2} = \int_{-L}^{L} dx \left(\frac{|\partial_d \psi_1|^2}{2m_1} + \frac{|\partial_d \psi_2|^2}{2m_2} \right), \quad (4.57)$$

which represents the kinetic energy of the DW. By virtue of Eq. (4.12), the *d*-derivative takes up only the gradient energy of the DW, and it ignores the gradient energy near the boundaries $x = \pm L$. This means that the leading value of $(z_d, M_0 z_d)_{\sigma}$ does not depend on a choice of the BC for sufficiently large L, and hence it can be approximated by the kinetic energy of the DW in the infinite-size system:

$$T_0 \simeq \int_{-\infty}^{\infty} \mathrm{d}x \left(\frac{|\partial_x \psi_1|^2}{2m_1} + \frac{|\partial_x \psi_2|^2}{2m_2} \right),\tag{4.58}$$

where we should consider ψ_1 and ψ_2 of the infinite-size system when we use Eq. (4.58). Then, solving Eq. (4.56) yields the

dispersion relation and the eigenvector

$$\epsilon^2 = A_0 k^4 + c_{\rm rip}^2 k^2 = A_0 k^2 (k^2 - k_c^2), \tag{4.59}$$

$$\zeta = \epsilon w_{\text{rip}} + \frac{L^2 - d^2}{L} k^2 z_d, \tag{4.60}$$

$$A_0 := \frac{2(L^2 - d^2)T_0}{m_1\rho_1(L - d) + m_2\rho_2(L + d)},\tag{4.61}$$

$$k_c := \sqrt{-c_{\text{rip}}^2/A_0} = \sqrt{\frac{\rho_2 \mu_{2d} - \rho_1 \mu_{1d}}{2T_0}},$$
 (4.62)

respectively. Note that $A_0 = O(L)$ and k_c is positive and of order $O(\sqrt{L}e^{-\alpha L/2\xi})$ as a result of Eq. (4.32). The very narrow region $0 \le k \le k_c$ gives the unstable modes. If the physical parameters of ψ_1 and ψ_2 are symmetric, i.e., $m_1 = m_2$, d = 0, $\rho_1 = \rho_2$, $\mu_{2d} = -\mu_{1d}$, it reduces to

$$\epsilon^2 = \frac{LT_0}{m_1 \rho_1} k^2 (k^2 - k_c^2), \quad k_c = \sqrt{\frac{-\rho_0 \mu_{1d}}{T_0}}.$$
 (4.63)

If the narrow complex region is ignored, it gives $\epsilon = \sqrt{\frac{LT_0}{m_1\rho_1}}k^2$, as Ref. 32. (Note that the mass is taken as $2m_1 = 1$ in Ref. 32.)

E. k-dependent two-state approximation — interpolating formula

The approximations used so far could not produce dispersion relations and eigenvectors which allow to take the limit $L \to \infty$. To accomplish this, let us construct a modified quasiparticle wavefunction including the asymptotic behavior far from the DW, corresponding to the general procedure (B) in Sec. II C. Let us consider a uniform region $-L + \xi \lesssim x \lesssim d - \xi$ so that the approximate expression $\psi_1 = \sqrt{\rho_1} \mathrm{e}^{\mathrm{i}\theta_1} = \mathrm{const.}$ and $\psi_2 = 0$ can be well applied. Here ξ is a typical healing length of the condensates. We further introduce the notation $F_1 = u_1 \mathrm{e}^{-\mathrm{i}\theta_1} - v_1 \mathrm{e}^{\mathrm{i}\theta_1}$, $G_1 = u_1 \mathrm{e}^{-\mathrm{i}\theta_1} + v_1 \mathrm{e}^{\mathrm{i}\theta_1}$. Then, in this uniform region, the Bogoliubov equation can be written approximately as

$$\frac{-\partial_x^2 + k^2}{2m_1} F_1 = \epsilon G_1, \tag{4.64}$$

$$\left(\frac{-\partial_x^2 + k^2}{2m_1} + 4g_{11}\rho_1\right)G_1 = \epsilon F_1,\tag{4.65}$$

$$\left(\frac{-\partial_x^2 + k^2}{2m_2} + 2(g_{12}\rho_1 - g_{22}\rho_2)\right)u_2 = \epsilon u_2,\tag{4.66}$$

$$-\left(\frac{-\partial_x^2 + k^2}{2m_2} + 2(g_{12}\rho_1 - g_{22}\rho_2)\right)v_2 = \epsilon v_2. \tag{4.67}$$

Let us find a solution under the approximation such that we ignore functions whose decay rates are comparable with the healing lengths of condensates. (See Appendix A for expressions of the healing lengths.) We are interested in the wavenumber of order $k \sim O(L^{-1})$. Correspondingly we assume $\epsilon \sim \sqrt{L}k^2 \sim O(L^{-3/2})$. In this approximation, u_2 and v_2 are ignorable, because if we consider the solution $u_2, v_2 \propto e^{\pm lx}$, we obtain $l = (\kappa_{\rm DW2}^2 + k^2 \pm 2m_2\epsilon)^{1/2} = \kappa_{\rm DW2} + O(L^{-3/2})$,

where $\kappa_{\rm DW2}$ is defined in Eq. (A18). We thus set $u_2 = v_2 = 0$. As for F_1 and G_1 , if we assume $(F_1, G_1) \propto {\rm e}^{\pm lx}$, we obtain $l = \kappa_1 + O(L^{-1})$ and $l = k + O(L^{-2})$, where κ_1 is defined in Eq. (A12). The former solution is ignorable. The latter solution can contribute and the corresponding approximate eigenvector is given by

$$\begin{pmatrix} F_1 \\ G_1 \end{pmatrix} = \begin{pmatrix} 1 + O(L^{-3}) \\ O(L^{-3/2}) \end{pmatrix} e^{\pm kx}$$
(4.68)

Thus, we can set $F_1 = e^{\pm kx}$ and $G_1 = 0$, implying that the density fluctuation is ignorable, as stated in the procedure (B) of Sec. II C. Moreover, following the procedure (B), we impose the Neumann BC at x = -L. Then, we have

$$u_1 e^{-i\theta_1} = -v_1 e^{i\theta_1} = \cosh k(x+L), \quad u_2 = v_2 = 0$$
 (4.69)

for the region $-L + \xi \lesssim x \lesssim d - \xi$. By the same argument, in the right-side uniform region $d + \xi \lesssim x \lesssim L - \xi$, assuming $\psi_1 = 0$ and $\psi_2 = \sqrt{\rho_2} e^{i\theta_2}$, we obtain

$$u_1 = v_1 = 0$$
, $u_2 e^{-i\theta_2} = -v_2 e^{i\theta_2} = \cosh k(x - L)$. (4.70)

We thus obtain

$$\begin{pmatrix} u_1 \\ u_2 \\ v_1 \\ v_2 \end{pmatrix} = \begin{pmatrix} a\theta(d-x)e^{i\theta_1}\cosh k(x+L) \\ b\theta(x-d)e^{i\theta_2}\cosh k(x-L) \\ -a\theta(d-x)e^{-i\theta_1}\cosh k(x+L) \\ -b\theta(x-d)e^{-i\theta_2}\cosh k(x-L) \end{pmatrix},$$
(4.71)

where the coefficients a, b are fixed below. This conclusion is more quickly obtained if we assume that ϵ is small hence ignorable.

Next, by following the procedure (C), we modify the solution (4.71) to include the zero-mode solution $w_{\rm rip}$ [Eq. (4.52)]. Henceforth we write such modified solution as $w_{\rm rip}(k)$. The modified solution must satisfy $w_{\rm rip}(0) = w_{\rm rip}$. From the expression (4.71), we can conceive the replacement $\theta(d-x)e^{i\theta_1} \rightarrow \psi_1/\sqrt{\rho_1}$, $\theta(x-d)e^{i\theta_2} \rightarrow \psi_2/\sqrt{\rho_2}$ to include $w_{\rm rip}$. Then, we obtain

$$w_{\text{rip}}(k) \sim \begin{pmatrix} a'\psi_1 \cosh k(x+L) \\ b'\psi_2 \cosh k(x-L) \\ -a'\psi_1^* \cosh k(x+L) \\ -b'\psi_2^* \cosh k(x-L) \end{pmatrix}. \tag{4.72}$$

Here $a' = a/\sqrt{\rho_1}$ and $b' = b/\sqrt{\rho_2}$. The ratio of the coefficients a', b' is fixed by imposing the condition that $w_{\text{rip}}(k)$ has the same behavior with w_{rip} near the DW, that is,

$$w_{\rm rip}(k) \simeq w_{\rm rip} \quad \text{for } x \simeq d.$$
 (4.73)

Then, we have

$$w_{\text{rip}}(k) = \begin{pmatrix} (1 - \frac{d}{L})m_1 \frac{\cosh k(a+L)}{\cosh k(d+L)} \psi_1 \\ -(1 + \frac{d}{L})m_2 \frac{\cosh k(x-L)}{\cosh k(d-L)} \psi_2 \\ -(1 - \frac{d}{L})m_1 \frac{\cosh k(x+L)}{\cosh k(d-L)} \psi_1^* \\ (1 + \frac{d}{L})m_2 \frac{\cosh k(d-L)}{\cosh k(d-L)} \psi_2^* \end{pmatrix}. \tag{4.74}$$

It is worth noting that this solution can be used for both Dirichlet and Neumann BCs. Now we solve the Bogoliubov equation by the modified ansatz

$$\zeta = \alpha w_{\rm rip}(k) + \beta z_d. \tag{4.75}$$

If we set k=0, i.e., $w_{\rm rip}(k)=w_{\rm rip}(0)=w_{\rm rip}$, the ansatz reduces to that in the previous subsection [Eq. (4.55)]. By taking the σ -inner product between the Bogoliubov equation $(H_0+M_0k^2)\zeta=\epsilon\zeta$ and $w_{\rm rip}(0)$ and z_d , we obtain

$$\begin{pmatrix} -\epsilon & \frac{Lc_{\text{rip}}^{2}}{L^{2}-d^{2}} \frac{(z_{d},w_{\text{rip}}(0))_{\sigma}}{(z_{d},w_{\text{rip}}(k))_{\sigma}} + k^{2} \frac{(z_{d},M_{0}z_{d})_{\sigma}}{(z_{d},w_{\text{rip}}(k))_{\sigma}} \\ k^{2} \frac{(w_{\text{rip}}(0),M_{0}w_{\text{rip}}(k))_{\sigma}}{(w_{\text{rip}}(0),z_{d})_{\sigma}} & -\epsilon \end{pmatrix} \begin{pmatrix} \alpha \\ \beta \end{pmatrix} = 0$$

$$(4.76)$$

where we have used the easily-checked relations $(w_{\rm rip}(0), w_{\rm rip}(k))_{\sigma} = (z_d, M_0 w_{\rm rip}(k))_{\sigma} = 0$. The dispersion becomes

$$\epsilon^2 = A(k)k^2(k^2 - k_c^2),$$
 (4.77)

$$A(k) := \frac{2T_0(w_{\text{rip}}(0), M_0 w_{\text{rip}}(k))_{\sigma}}{(z_d, w_{\text{rip}}(0))_{\sigma}(z_d, w_{\text{rip}}(k))_{\sigma}}, \tag{4.78}$$

where k_c is defined in Eq. (4.62). Let us evaluate the leading order of k-dependent σ -inner products appearing in A(k). In fact, the following rough expression is sufficient for this purpose:

$$|\psi_1|^2 = \rho_1 \theta(x + L)\theta(d - x),$$
 (4.79)

$$|\psi_2|^2 = \rho_2 \theta(x - d)\theta(L - x).$$
 (4.80)

We emphasize that these expressions should not be used to evaluate other σ -inner products such as $2T_0 = (z_d, M_0 z_d)_{\sigma}$. By using Eqs. (4.79) and (4.80), we obtain after some calculations:

$$(z_d, w_{\text{rip}}(k))_{\sigma} = (z_d, w_{\text{rip}}(0))_{\sigma}$$

$$= m_1 \rho_1 (1 - \frac{d}{L}) + m_2 \rho_2 (1 + \frac{d}{L}),$$

$$(w_{\text{rip}}(0), M_0 w_{\text{rip}}(k))_{\sigma}$$
(4.81)

$$= m_1 \rho_1 (1 - \frac{d}{L})^2 \frac{\tanh k(L+d)}{k} + m_2 \rho_2 (1 + \frac{d}{L})^2 \frac{\tanh k(L-d)}{k}.$$
(4.82)

We thus obtain

$$A(k) = \frac{2T_0}{k[m_1\rho_1(L-d) + m_2\rho_2(L+d)]^2} \times \left[m_1\rho_1(L-d)^2 \tanh k(L+d) + m_2\rho_2(L+d)^2 \tanh k(L-d) \right]. \tag{4.83}$$

This A(k) has the following two important limiting cases:

$$A(k) = \begin{cases} A_0 & (kL \ll 1) \\ \frac{2T_0}{k(m_1\rho_1 + m_2\rho_2)} & (L \to \infty). \end{cases}$$
 (4.84)

Here A_0 is introduced in Eq. (4.61) and its size-dependence is $A_0 = O(L)$. Correspondingly, the dispersion relation (4.77) reduces to

$$\epsilon^{2} = \begin{cases} A_{0}k^{2}(k^{2} - k_{c}^{2}) & (kL \ll 1) \\ \frac{2T_{0}k^{3}}{m_{1}\rho_{1} + m_{2}\rho_{2}} & (L \to \infty). \end{cases}$$
(4.85)

We thus have found that the dispersion relation (4.77) includes both $\epsilon \sim \sqrt{L}k^2$ and $\epsilon \sim k^{3/2}$. Furthermore, the formula (4.77) with Eq. (4.83) is valid even for the intermediate region interpolating these two limiting cases.

If the DW is located at the center (d = 0), the expression for the dispersion relation becomes a little simpler:

$$\epsilon^2 = \frac{2T_0}{m_1 \rho_1 + m_2 \rho_2} \frac{\tanh kL}{k} k^2 (k^2 - k_c^2). \tag{4.86}$$

It includes all three behaviors shown in Table I:

$$\epsilon \simeq \sqrt{\frac{2T_0}{m_1\rho_1 + m_2\rho_2}} \times \begin{cases} i\sqrt{L}k_c k, & 0 \le k \le O(e^{-\alpha L/\xi}), \\ \sqrt{L}k^2, & O(e^{-\alpha L/\xi}) \le k \le O(L^{-1}), \\ k^{3/2}, & O(L^{-1}) \le k \le O(\xi^{-1}). \end{cases}$$

$$(4.87)$$

The eigenvector is given by

$$\zeta = \epsilon w_{\text{rip}}(k) + \frac{k^2 A(k) [m_1 \rho_1 (1 - \frac{d}{L}) + m_2 \rho_2 (1 + \frac{d}{L})]}{2T_0} z_d.$$
(4.88)

If we set d = 0 and take the limit $L \to \infty$, we obtain

$$\zeta \propto \frac{\partial}{\partial x} \begin{pmatrix} \psi_1 \\ \psi_2 \\ \psi_1^* \\ \psi_2^* \end{pmatrix} - \sqrt{\frac{2T_0}{m_1 \rho_1 + m_2 \rho_2}} k^{1/2} \begin{pmatrix} m_1 \psi_1 e^{kx} \\ -m_2 \psi_2 e^{-kx} \\ -m_1 \psi_1^* e^{kx} \\ m_2 \psi_2^* e^{-kx} \end{pmatrix}, \quad (4.89)$$

where Eq. (4.33) is used. It describes the quasiparticle wavefunction of ripplons in the infinite system.

V. SUMMARY

In this paper, we have presented the analytical formulas interpolating the integer dispersion in finite-size systems and non-integer dispersion in infinite-size systems for the Kelvin modes along a quantized vortex and the ripplons on a domain wall in superfluids, together with quasiparticle wavefunctions, and have found a complete agreement between our formulas and numerical simulations. The derivations of these formulas are supported in a fully analytical way using the techniques constructed in Ref. 32.

Finally we give a remark on the criteria for emergence of non-integer dispersion relations. In ferromagnets, NGMs such as a ripplon on a domain wall³⁹ and Kelvon on a skyrmion line^{40,41} have quadratic dispersion relations even for large system sizes. This is because the zero modes in these systems are normalizable. On the other hand, in the cases studied in this paper, the zero modes are non-normalizable³².

ACKNOWLEDGMENTS

We thank Hiromitsu Takeuchi and Kenichi Kasamatsu for useful comments. The work of MN is supported in part by Grant-in-Aid for Scientific Research No. 25400268 and by the "Topological Quantum Phenomena" Grant-in-Aid for Scientific Research on Innovative Areas (No. 25103720) from the Ministry of Education, Culture, Sports, Science and Technology (MEXT) of Japan. The work of MK is supported in part by Grant-in-Aid for Scientific Research No. 26870295, by Grant-in-Aid for Scientific Research on Innovative Areas "Fluctuation & Structure" (No. 26103519) from the Ministry of Education, Culture, Sports, Science and Technology of Japan, by the JSPS Core-to-Core program "Non-equilibrium dynamics of soft-matter and information", and by the Supercomputer Center, the Institute for Solid State Physics, the University of Tokyo for the use of the facilities.

Appendix A: Healing lengths of two-component BECs

In this appendix we discuss a few fundamental facts on the two-component BEC model such as conservation laws and healing lengths of the DWs. Let us consider an infinite one-dimensional system. The time-dependent GP equation is given by

$$i\partial_t \psi_1 = \left(-\mu_1 - \frac{1}{2m_1}\partial_x^2 + 2g_{11}|\psi_1|^2 + 2g_{12}|\psi_2|^2\right)\psi_1,$$
 (A1)

$$i\partial_t \psi_2 = \left(-\mu_2 - \frac{1}{2m_2}\partial_x^2 + 2g_{21}|\psi_1|^2 + 2g_{22}|\psi_2|^2\right)\psi_2.$$
 (A2)

Here we write down the conservation laws. The number conservation laws are

$$\frac{\partial}{\partial t} |\psi_i|^2 + \frac{\partial}{\partial x} \left(\frac{i(\psi_{ix}^* \psi_i - \psi_i^* \psi_{ix})}{2m_i} \right) = 0, \quad i = 1, 2.$$
 (A3)

The momentum conservation law is given by

$$\begin{split} \frac{\partial}{\partial t} \left[\sum_{i=1,2} \frac{\mathrm{i}(\psi_{ix}^* \psi_i - \psi_i^* \psi_{ix})}{2} \right] \\ + \frac{\partial}{\partial x} \left[\sum_{i=1,2} \left(\frac{\mathrm{i}(\psi_i^* \psi_{it} - \psi_{it}^* \psi_i)}{2} + \frac{|\psi_{ix}|^2}{2m_i} + \mu_i |\psi_i|^2 \right) \right. \\ \left. - \sum_{i,j=1,2} g_{ij} |\psi_i|^2 |\psi_j|^2 \right] = 0. \end{split} \tag{A4}$$

We omit the energy conservation law because it does not give a new integration constant for a time-independent solution. From these conservation laws, for the stationary solution $\psi_{1t} = \psi_{2t} = 0$, we have the following integration constants:

$$j_i = \frac{i(\psi_{ix}^* \psi_i - \psi_i^* \psi_{ix})}{2m_i}, \quad i = 1, 2,$$
(A5)

$$j_{\text{mom}} = \sum_{i=1,2} \left(\frac{|\psi_{ix}|^2}{2m_i} + \mu_i |\psi_i|^2 \right) - \sum_{i,j=1,2} g_{ij} |\psi_i|^2 |\psi_j|^2.$$
 (A6)

If ψ_1, ψ_2 are real, $j_1 = j_2 = 0$, and hence j_{mom} is the only non-trivial constant.

Let us consider the DW solution having the following asymptotic form:

$$\psi_1 \to \begin{cases} 0 & (x \to +\infty) \\ \sqrt{\rho_1} & (x \to -\infty), \end{cases} \quad \psi_2 \to \begin{cases} \sqrt{\rho_2} & (x \to +\infty) \\ 0 & (x \to -\infty). \end{cases}$$
(A7)

In order for this asymptotic form to become the solution of the GP equation, the values of the chemical potentials should be fixed as

$$\mu_i = 2g_{ii}\rho_i, \quad i = 1, 2.$$
 (A8)

Furthermore, from the *x*-independence of the momentum current density (A6), we obtain the relation

$$j_{\text{mom}} = g_{11}\rho_1^2 = g_{22}\rho_2^2,$$
 (A9)

which is the same with Eq. (4.9). Thus, ρ_1 and ρ_2 cannot be chosen independently. We also note that the meaning of the parameter p is, in fact, the square root of the momentum current: $j_{\text{mom}} = p^2$.

Let us introduce four kinds of healing lengths. We first consider the situation such that only ψ_1 exists. In this case Eq. (A6) reduces to

$$\psi_{1x}^2 = 2m_1 g_{11} (\psi_1^2 - \rho_1)^2, \tag{A10}$$

and a solution is given by the well-known dark soliton solution:

$$\psi_1 = \sqrt{\rho_1} \tanh \frac{\kappa_1 x}{2},\tag{A11}$$

$$\kappa_1 := 2\sqrt{2g_{11}m_1\rho_1}. (A12)$$

This κ_1 describes the inverse of the healing length for the one-component system. In the same way, we obtain that for ψ_2 :

$$\kappa_2 := 2\sqrt{2g_{22}m_2\rho_2}.$$
(A13)

Next let us consider the decay rate of ψ_1 on the right side of the DW, where ψ_2 is dominant. Assuming ψ_1 is small and $\psi_2 \simeq \sqrt{\rho_2}$, the GP equation can be approximated as

$$\frac{-\partial_x^2 \psi_1}{2m_1} + 2(g_{12}\rho_2 - g_{11}\rho_1)\psi_1 = 0, \tag{A14}$$

where the nonlinear term is ignored with assuming small ψ_1 . Then,

$$\psi_1 \propto e^{-\kappa_{\text{DW}1}x},$$
 (A15)

$$\kappa_{\text{DW1}} := 2\sqrt{m_1 \rho_2 (g_{12} - \sqrt{g_{11}g_{22}})}.$$
(A16)

This $\kappa_{\rm DW1}$ represents the decay rate. Here, we have used Eq. (A9) to obtain $g_{12}\rho_2 - g_{11}\rho_1 = \rho_2(g_{12} - \sqrt{g_{11}g_{22}})$. By the same calculation, on the left side of the DW, we can show

$$\psi_2 \propto e^{\kappa_{\text{DW}2}x},$$
 (A17)

$$\kappa_{\text{DW2}} := 2\sqrt{m_2 \rho_1 (g_{12} - \sqrt{g_{11}g_{22}})}.$$
(A18)

Summarizing, we have obtained four inverse healing lengths, κ_1 , κ_2 , κ_{DW1} , and κ_{DW2} . Thus, the term "typical healing length ξ " used in Secs. II and IV precisely means the largest one among these four lengths, i.e.,

$$\xi = \max(\kappa_1^{-1}, \kappa_2^{-1}, \kappa_{\mathrm{DW}_1}^{-1}, \kappa_{\mathrm{DW}_2}^{-1}). \tag{A19}$$

Appendix B: Evaluation of k_c **for the case of** $g_{12} = \infty$

In this appendix, we focus on the system with $g_{12} = +\infty$, in which two condensates ψ_1, ψ_2 are completely decoupled and hence the GP equation reduces that of a single-component BEC. We want to find the leading L-dependence of k_c [Eq. (4.62)], the maximum wavenumber such that the dispersion relation of ripplons becomes complex-valued, in other words, the maximum wavenumber of unstable modes. For simplicity, we only concentrate on the case where the physical parameters of two BECs are symmetric, i. e., $g_{11} = g_{22} = 1$, $2m_1 = 2m_2 = 1$, $N_1 = N_2$. In this case, $\mu_{1d} = -\mu_{2d}$ holds by symmetry.

Both ψ_1 and ψ_2 satisfy the single-component GP equation

$$-\psi'' - \mu\psi + 2\psi^3 = 0, (B1)$$

and the general solution is given by

$$\psi(x; \bar{\rho}, m) = \sqrt{\frac{\bar{\rho}m}{Q(m)}} \operatorname{sn}\left(\sqrt{\frac{\bar{\rho}}{Q(m)}} x \middle| m\right), \tag{B2}$$

$$Q(m) = 1 - \frac{E(m)}{K(m)},\tag{B3}$$

$$\mu = \frac{(1+m)\bar{\rho}}{Q(m)},\tag{B4}$$

where K and E are the complete elliptic integral of the first and second kind, respectively. Here and hereafter, we use Mathematica's notations for the elliptic integrals/functions unless otherwise noted. The solution (B2) is characterized by two parameters m and $\bar{\rho}$. The former is an elliptic parameter and satisfy $0 < m \le 1$. The latter has the physical meaning of the averaged particle number density:

$$\frac{1}{K(m)\sqrt{O(m)/\bar{\rho}}}\int_0^{K(m)\sqrt{Q(m)/\bar{\rho}}} \mathrm{d}x|\psi|^2 = \bar{\rho}.$$
 (B5)

The energy per particle can be calculated as

$$\frac{E}{N} = \frac{\int_0^{K(m)} \sqrt{Q(m)/\bar{\rho}} \, \mathrm{d}x (|\psi'|^2 + |\psi|^4)}{\int_0^{K(m)} \sqrt{Q(m)/\bar{\rho}} \, \mathrm{d}x |\psi|^2} = \frac{[m + (1+m)Q(m)]\bar{\rho}}{3Q(m)^2}.$$
(B6)

Henceforth, we write the physical parameters of ψ_i 's (i = 1, 2) as m_i , $\bar{\rho}_i$, μ_i , N_i , E_i , and so on.

If we use the Dirichlet BC ($\psi_i = 0$ at the boundary), the profiles of ψ_i 's are given by the sn function with one-half of a period. If we use the Neumann BC ($\psi'_i = 0$ at the boundary), the profiles of ψ_i 's are given by the sn function with one-quarter of a period. Therefore, the length L_i of the region that

 ψ_i occupies is given by

$$L_i = \alpha K(m_i) \sqrt{\frac{Q(m_i)}{\bar{\rho}_i}}, \tag{B7}$$

$$\alpha = \begin{cases} 1 & \text{(the Neumann BC)} \\ 2 & \text{(the Dirichlet BC)}. \end{cases}$$
 (B8)

Needless to say, L_1 and L_2 are not independent and satisfy $L_1 + L_2 = 2L$.

Since we want to solve the energy minimization problem with respect to L_1 under the condition that N_1, N_2, L are fixed, we change the independent variables from $m_1, \bar{\rho}_1, m_2, \bar{\rho}_2$ to N_1, L_1, N_2, L_2 . Their relations are given by

$$\bar{\rho}_i = \frac{N_i}{L_i},\tag{B9}$$

$$\frac{L_i N_i}{\alpha^2} = K(m_i)^2 Q(m_i). \tag{B10}$$

Thus, in order to move on to the description by N_i and L_i , we need an inverse function of $K(m)^2 Q(m)$. Though the exact inverse function cannot be written down in a closed form, if $m \simeq 1$ (i.e., if sn is almost tanh), we obtain the following asymptotic expansion:

$$x = K(m)^2 Q(m) \tag{B11}$$

$$\leftrightarrow$$
 $m = 1 - 16e^{-y} + 128e^{-2y} + \cdots, \quad y := 1 + \sqrt{1 + 4x}.$
(B12)

The expansion (B12) can be obtained by using the formulas

$$K(1 - 16\delta) = -\frac{1}{2}\log\delta - 2\delta(2 + \log\delta) + O(\delta^2\log\delta),$$
 (B13)

$$E(1 - 16\delta) = 1 - 4\delta(1 + \log \delta) + O(\delta^2 \log \delta)$$
 (B14)

and solving the equation $x = K^2Q = K^2 - KE$ w.r.t δ iteratively. When Eq. (B12) is applicable, K(m) and Q(m) are given by

$$K(m) = y\left(\frac{1}{2} + 2e^{-y} - 16e^{-2y} + \cdots\right),$$
 (B15)

$$Q(m) = \frac{x}{K(m)^2} = \left(1 - \frac{2}{y}\right) \left(1 - 8e^{-y} + 112e^{-2y} + \cdots\right).$$
(B16)

By using them, the chemical potential and the energy for ψ_i are written as a function of (L_i, N_i) :

$$\mu_i = \frac{2N_i}{L_i} \left(1 + \frac{2}{y} \right) \left(1 - 48e^{-2y} + \dots \right),$$
 (B17)

$$E_i = \frac{N_i^2}{L_i} \left[\left(1 + \frac{8}{3y} \right) - \frac{64}{3} \left(4 + \frac{13}{y} \right) e^{-2y} \right],$$
 (B18)

$$y := 1 + \sqrt{1 + \frac{L_i N_i}{\alpha^2}}$$
 (B19)

Here, the terms of order $O(y^{-a}e^{-2by})$ with $a \ge 2$ or $b \ge 2$ are ignored.

Now, let us write

$$L_1 = L + \delta L, \ L_2 = L - \delta L, \tag{B20}$$

$$N_1 = L\rho_0 + \delta N, \ N_2 = L\rho_0 - \delta N.$$
 (B21)

where $\rho_0 = \frac{N_1 + N_2}{2L}$ is the average of the total particle number density. Let us minimize

$$E_{\text{total}} = E_1 + E_2 \tag{B22}$$

with respect to δL under the constraint that L, ρ_0 , and δN are fixed. If $\delta N = 0 \leftrightarrow N_1 = N_2$, we immediately obtain a trivial solution $\delta L = 0$. Let us find δL for the non-zero imbalance $\delta N \neq 0$. After a little tedious calculation, we obtain

$$\begin{split} \frac{\partial E_{\text{total}}}{\partial \delta L} &= 0 \iff \\ \delta L &\simeq \delta N \left[\frac{1}{\rho_0} \left(1 - \frac{\alpha}{L\sqrt{\rho_0}} \right) + \frac{1024L^2 \rho_0 e^{-2 - \frac{4L\sqrt{\rho_0}}{\alpha}}}{3\alpha^2} \left(1 - \frac{9\alpha}{8L\sqrt{\rho_0}} \right) \right] \\ &+ O(e^{-\frac{8L\sqrt{\rho_0}}{\alpha}}, \delta N^2), \end{split} \tag{B23}$$

where $O(L^{-2})$ terms are ignored in each parenthesis. By using this δL , up to the same approximation, μ_1 can be written as

$$\mu_1 = 2\rho_0 \left(1 + \frac{\alpha}{L\sqrt{\rho_0}}\right) - \delta N \frac{2048\rho_0 L e^{-2 - \frac{4L\sqrt{\rho_0}}{\alpha}}}{3\alpha^2} \left(1 - \frac{3\alpha}{16L\sqrt{\rho_0}}\right).$$
 (B24)

In the present calculation, recalling that we have set $g_{11} = g_{22} = 1$, the parameters p and d introduced in Subsec. IV A are

$$p = \rho_0, \ d = \frac{\delta N}{2\rho_0}.\tag{B25}$$

Thus, the *d*-derivative of μ_1 up to leading order is given by

$$\mu_{1d} = \frac{\partial \mu_1}{\partial d} \simeq -\frac{4096\rho_0^2 L}{3\alpha^2} e^{-2 - \frac{4L\sqrt{\rho_0}}{\alpha}}.$$
 (B26)

It is obviously negative: $\mu_{1d} < 0$. By ignoring the O(1) numerical factor, the main L-dependence can be given by

$$\mu_{1d} \sim \begin{cases} -Le^{-4L\sqrt{\rho_0}} & (\alpha = 1; \text{ Neumann BC}) \\ -Le^{-2L\sqrt{\rho_0}} & (\alpha = 2; \text{ Dirichlet BC}). \end{cases}$$
(B27)

Since $k_c \propto \sqrt{-\mu_{1d}}$ [Eq. (4.63)], we also obtain

$$k_c \sim \begin{cases} \sqrt{L} e^{-2L\sqrt{\rho_0}} & (\alpha = 1; \text{ Neumann BC}) \\ \sqrt{L} e^{-L\sqrt{\rho_0}} & (\alpha = 2; \text{ Dirichlet BC}). \end{cases}$$
 (B28)

We thus have proved the behavior in Eq. (4.32).

Though this result is rigorously applicable only for the special case $g_{12} = \infty$, the numerical results suggest that the above behavior is also true for finite g_{12} if we modify the exponential factor as $e^{-\frac{2L\sqrt{p_0}}{a}} \rightarrow e^{-v\frac{2L\sqrt{p_0}}{a}}$, where $v \sim 1$ is a numerical fitting parameter. See Fig. 12. Thus, we can say that k_c is always exponentially small.

The above result suggests that the Neumann BC can suppress unstable modes more strongly than the Dirichlet BC. For example, if we set L=12 and $\rho_0=1$, then $k_c\sim 10^{-5}$ for the Dirichlet BC and $k_c\sim 10^{-10}$ for the Neumann BC. This means that the typical eigenenergies of the complex-valued regions are given by $|\epsilon|\sim O(k_c^2)\sim 10^{-10}$ for the Dirichlet BC and $|\epsilon|\sim O(k_c^2)\sim 10^{-20}$ for the Neumann BC. While the former might be numerically seen, the latter is impossible to detect in the usual precision. Therefore, the Neumann BC is a powerful tool if one is interested in the infinite-size physics and wants to ignore finite-size effects, though sometimes this BC is not physically realistic. This observation is consistent with the previous numerical study performed in the Neumann BC in Ref. 18, where no unstable mode was found numerically for large L.

^{*} daisuke.takahashi.ss@riken.jp

¹ W. Thomson (Lord Kelvin), Philos. Mag. Ser. 4 **10**, 155 (1871).

² S. Chandrasekhar, Hydrodynamic and Hydromagnetic Stability (Dover Publications, Mineola, New York, 1981).

³ W. Thomson (Lord Kelvin), Philos. Mag. Ser. 5 **42**, 362 (1880).

⁴ L. D. Landau and E. M. Lifshitz, *Fluid Mechanics*, 2nd ed. (Butterworth-Heinemann, Oxford, 1987).

⁵ L. P. Pitaevskii, Sov. Phys. JETP **13**, 451 (1961).

⁶ A. Fetter, Phys. Rev. **162**, 143 (1967).

⁷ E. B. Sonin, Rev. Mod. Phys. **59**, 87 (1987).

⁸ R. J. Donnelly, *Quantized Vortices in Helium II* (Cambridge University Press, Cambridge, 1991).

⁹ V. Bretin, P. Rosenbusch, F. Chevy, G. V. Shlyapnikov, and J. Dalibard, Phys. Rev. Lett. 90, 100403 (2003).

¹⁰ A. L. Fetter, Phys. Rev. A **69**, 043617 (2004).

¹¹ T. P. Simula, T. Mizushima, and K. Machida, Phys. Rev. Lett. 101, 020402 (2008).

¹² B. V. Svistunov, Phys. Rev. B **52**, 3647 (1995).

¹³ W. F. Vinen, Phys. Rev. B **64**, 134520 (2001).

¹⁴ E. Timmermans, Phys. Rev. Lett. **81**, 5718 (1998).

¹⁵ P. Ao and S. T. Chui, Phys. Rev. A **58**, 4836 (1998).

¹⁶ B. Van Schaeybroeck, Phys. Rev. A **78**, 023624 (2008).

¹⁷ I. E. Mazets, Phys. Rev. A **65**, 033618 (2002).

¹⁸ H. Takeuchi and K. Kasamatsu, Phys. Rev. A **88**, 043612 (2013).

¹⁹ N. Suzuki, H. Takeuchi, K. Kasamatsu, M. Tsubota, and H. Saito, Phys. Rev. A **82**, 063604 (2010).

D. Kobyakov, V. Bychkov, E. Lundh, A. Bezett, V. Akkerman, and M. Marklund, Phys. Rev. A 83, 043623 (2011).

²¹ K. Sasaki, N. Suzuki, D. Akamatsu, and H. Saito, Phys. Rev. A 80, 063611 (2009).

²² A. Roy, S. Gautam, and D. Angom, Phys. Rev. A 89, 013617 (2014).

²³ A. Roy and D. Angom, Phys. Rev. A **90**, 023612 (2014).

⁴ A. Roy, S. Gautam, and D. Angom, arXiv:1501.03590 (2015).

²⁵ H. B. Nielsen and S. Chadha, Nucl. Phys. **B105**, 445 (1976).

²⁶ Y. Nambu, J. Stat. Phys. **115**, 7 (2004).

²⁷ H. Watanabe and T. Brauner, Phys.Rev. **D84**, 125013 (2011).

²⁸ H. Watanabe and H. Murayama, Phys.Rev.Lett. **108**, 251602 (2012).

²⁹ Y. Hidaka, Phys.Rev.Lett. **110**, 091601 (2013).

³⁰ H. Watanabe and H. Murayama, Phys. Rev. D **89**, 101701 (2014).

³¹ M. Kobayashi and M. Nitta, Prog. Theor. Exp. Phys. **2014**, 021B01 (2014).

³² D. A. Takahashi and M. Nitta, Ann. Phys. **354**, 101 (2015).

- ³³ N. N. Bogoliubov, J. Phys. (Moscow) **11**, 23 (1947).
- A. L. Fetter, Ann. Phys. (N.Y.) 70, 67 (1972).
 F. Dalfovo, S. Giorgini, L. P. Pitaevskii, and S. Stringari, Rev. Mod. Phys. 71, 463 (1999).
- ³⁶ C. J. Pethick and H. Smith, *Bose-Einstein Condensation in Dilute* Bose Gases (Cambridge University Press, Cambridge, 2002).
- ³⁷ P. H. Roberts, Proc. R. Soc. Lond. A **459**, 597 (2003).
- D. A. Takahashi, Physica D **241**, 1589 (2012).
 M. Kobayashi and M. Nitta, Phys. Rev. Lett. **113**, 120403 (2014).
- $^{\rm 40}$ H. Watanabe and H. Murayama, Phys. Rev. Lett. 112, 191804
- ⁴¹ M. Kobayashi and M. Nitta, Phys. Rev. D **90**, 025010 (2014).