Joint Downlink Base Station Association and Power Control for Max-Min Fairness: Computation and Complexity

Ruoyu Sun, Mingyi Hong, Zhi-Quan Luo

Abstract

In a heterogeneous network (HetNet) with a large number of low power base stations (BSs), proper user-BS association and power control is crucial to achieving desirable system performance. In this paper, we systematically study the joint BS association and power allocation problem for a downlink cellular network under the max-min fairness criterion. First, we show that this problem is NP-hard. Second, we show that the upper bound of the optimal value can be easily computed, and propose a two-stage algorithm to find a high-quality suboptimal solution. Simulation results show that the proposed algorithm is near-optimal in the high-SNR regime. Third, we show that the problem under some additional mild assumptions can be solved to global optima in polynomial time by a semi-distributed algorithm. This result is based on a transformation of the original problem to an assignment problem with gains $log(g_{ij})$, where $\{g_{ij}\}$ are the channel gains.

I. INTRODUCTION

Wireless cellular networks are increasingly relying on using low power transmit nodes such as pico base stations (BS) to provide substantially improved data service. It is predicted that the number of such low power BSs will grow by an order of magnitude in the next few years, and it may soon exceed the number of mobile users [2]. Such densely deployed heterogeneous network (HetNet) architecture has made the user-BS association a key design issue. The conventional greedy scheme that associates receivers with the transmitter providing the strongest signal is no longer effective in a HetNet, as such scheme may cause severe load imbalance. A variant of the greedy scheme called Range Extension [3] can provide better load balance in the downlink by re-adjusting cell boundaries, but is still highly suboptimal during periods of congestion.

A systematic approach for the user-BS association problem is to jointly design the association and power allocation so as to maximize a network-wide utility. Early works in this direction [4], [5] proposed a fixed point iteration to jointly adjust BS association and power allocation in the uplink. The goal was to minimize the total transmit power subject to certain QoS (Quality of Service) constraints for each user. It was shown in [4], [5] that this algorithm converges to a globally optimal solution, provided that the QoS constraints are feasible. This algorithm has later been extended to accommodate extra power budget constraints [6], as well as to work for the downlink setting [7]. The fixed point algorithm in [4], [5] can also be interpreted as an alternating optimization approach: fix the BS association, each user updates its power to satisfy the SINR (Signal to Interference plus Noise Ratio) constraint; fix the power, each user updates its BS association to maximize its SINR. This alternating optimization approach was extended to joint beamforming, power allocation and BS association in the uplink [8].

Recently, there is a surge of renewed interests in the BS association problem, mainly due to the key role it plays in the resource allocation for the HetNet [9]–[12]. Alternating optimization is again a frequently used approach, in which a system utility maximization problem is solved by alternately optimizing over BS association and other system parameters. For instances, reference [10] proposed to maximize the utility by iteratively updating resource partitioning, power allocation and BS association. Reference [11] proposed to maximize the sum rate by iteratively updating power allocation and BS association.

This research is supported in part by a research gift from Huawei Technologies Inc. Part of this paper is published in SPAWC 2012 [1].

the association variable is discrete, it is not known whether these algorithms converge to local optima. A game theoretic approach was adopted in [12], where the BS association problem is formulated as a noncooperative game and solved by a best-response type algorithm with guaranteed convergence to a Nash equilibrium of the game (typically not a local optima of the sum utility).

To circumvent the difficulty of dealing with discrete variables, researchers have proposed to eliminate the discrete variables either by introducing power/beamformer variables for each user-BS pair [13], [14] or by relaxing the binary BS association variables to continuous variables in [0, 1] [15], [16]. Either approach relies on the CoMP (Coordinated Multiple Point) transmission strategy, i.e. one user can be served by multiple BSs that share data via backhaul links. If the system does not support CoMP transmission, the multiple-BS association needs to be converted to a single-BS association such as in [15], resulting in suboptimal solutions.

The computational complexity of maximizing a certain utility function by joint BS association and power allocation has been studied in different scenarios [12], [17], [18]. For the sum rate utility function, the NP hardness of the joint design problem has been established for both the uplink transmission [12] and the downlink transmission [17]. For the *uplink* max-min fairness problem, reference [18] proposed a fixed point algorithm that converges to the global optima in a geometric rate, which implies the pseudo-polynomial time solvability of this problem (note that pseudo-polynomial time solvability does not imply polynomial time solvability). It is not known whether there exists a polynomial time algorithm for the same problem in either the *uplink* or the *downlink* direction.

In this paper, we systematically investigate the max-min fair downlink joint BS association and power allocation problem, under the per-BS power constraint (referred to as problem (P)). Our main contributions are summarized as follows:

- (1) We prove that problem (P) is NP-hard (Theorem 1). Note that with fixed BS association, achieving downlink max-min fairness by using power allocation is polynomial time solvable since it can be solved by a binary search where each subproblem is a linear program [19]. Our results show that the joint design problem is intrinsically much more difficult than the power allocation problem.
- (2) We propose a fixed point algorithm *ULSum* to compute the upper bound on the optimal value of (P) by solving a relaxed version of (P). Based on this fixed point algorithm, we then propose a two-stage algorithm *DLSumA* to find a suboptimal solution to problem (P). Our simulations show that *DLSumA* achieves an objective value that is close to the upper bound in many cases.
- (3) We prove that when there are an equal number of BSs and users, problem (P) under additional constraints that the SINR of each user is at least 0 dB is polynomial time solvable (Theorem 2). The problem can be solved to global optima by a two-stage semi-distributed algorithm *AUFP*: in stage 1, compute the BS association by using the auction algorithm [20] to solve a maximum weighted bipartite matching problem with weights $\{\log(g_{ij})\}$; in stage 2, use a fixed point iteration to solve the power allocation problem. Notably, the auction algorithm in the first stage can be implemented in a fully distributed manner.

We summarize the computational complexity results related to our problem in Table I. Note that all the results are for the case with per-BS power constraint.

TABLE I SUMMARY OF THE COMPLEXITY STATUS OF THE JOINT BS ASSOCIATION AND POWER CONTROL PROBLEM

Setting Objective	Fixed BS association	UL (Uplink) joint	DL (Downlink) joint	UL or DL joint, equal number of BSs and users, $SINR_k \ge 1, \forall k$
Maximize Sum-rate	NP-hard [19]	NP-hard [12]	NP-hard [17]	Unknown
Maximize Min-rate	Polynomial [19]	Pseudo-polynomial [18]	NP-hard (Theorem 1)	Polynomial (Theorem 2)

Remark: The third part mentioned above has appeared in a previous conference publication [1] with the

difference that [1] presents the results and algorithms for uplink transmission. Nevertheless, for one-to-one matching of users and BSs, the uplink and downlink problems are essentially the same.

The rest of the paper is organized as follows. In Section II, we describe the system model and provide the complexity result. In Section III, we first consider the sum power constrained problem and propose a fixed point algorithm to solve it to global optima. We then describe a two-stage fixed point algorithm to solve (P) and discuss two techniques to improve it. In Section IV, we show the polynomial-time solvability of (P₁) with additional SINR assumptions, and present a semi-distributed algorithm to solve (P₁) to global optima. Numerical experiments are reported in Section V to evaluate the performance of the proposed algorithms.

II. SYSTEM MODEL, COMPLEXITY ANALYSIS AND ALGORITHM FOR A SUBPROBLEM

Consider a downlink wireless network where N base stations (BS) intend to transmit data to K mobile users. Both the BSs and the users are equipped with a single antenna, and they share the same time/frequency resource for transmission. Each user is to be associated to exactly one BS, but one BS can serve multiple users. Our goal is to maximize the minimum rate by joint BS association and power allocation, subject to the power constraint of each BS.

Denote by g_{nk} the channel gain between user k and BS n. Let $a = (a_1, a_2, \ldots, a_K)$ denote the association profile, i.e., $a_k = n$ if user k is associated with BS n. Let Ω_n denote the serving set of BS n, i.e.

$$\Omega_n \triangleq \{k \mid a_k = n\}. \tag{1}$$

Denote by p_k the power BS a_k used to transmit the data intended for user k. Suppose the power budget of BS n is \bar{p}_n , then $\sum_{k \in \Omega_n} p_k \leq \bar{p}_n$. Let $\bar{p} = (\bar{p}_1, \dots, \bar{p}_N)$, and $p = (p_1, \dots, p_K)$.

The problem of maximizing the minimum SINR by joint downlink BS association and power allocation is formulated as follows:

$$(P) : \max_{\boldsymbol{p},\boldsymbol{a}} \min_{k=1,\dots,K} SINR_k \triangleq \frac{p_k g_{a_k k}}{\sigma_k^2 + \sum_{i \neq k} p_i g_{a_i k}},$$

s.t. $p_k \ge 0, \ k = 1,\dots,K,$
 $\sum_{k \in \Omega_n} p_k \le \bar{p}_n, \ n = 1,\dots,N,$
 $a_k \in \{1, 2, \dots, N\}, \ k = 1,\dots,K,$

$$(2)$$

where σ_k^2 is the receive noise power at user k.

Optimizing over a with a fixed p seems to be difficult. One possible reason is that the power constraints $\sum_{k \in \Omega_n} p_k \leq \overline{p}_n$ depend on a since the serving sets Ω_n 's are defined by a. One can expect that solving problem (2) over both p and a is also difficult. Indeed, Theorem 1 below shows that the max-min fairness problem by joint BS association and power control with per-BS power constraint is NP-hard. The proof of this result is given in Appendix A.

Theorem 1: Problem (P), i.e. finding the optimal BS association and power control that maximize the minimum SINR, is NP-hard in general.

Optimizing over p with fixed a is easy. Given a BS association a, problem (2) is a max-min fairness power control problem for an IBC (Interfering Broadcast Channel). It can be solved in polynomial time using a binary search strategy whereby a QoS constrained subproblem is solved by an LP (Linear Programming) at each step [19]. In practice, the problem can be alternatively solved to global optima by a fixed point algorithm, which is presented next.

A. A Fixed Point Algorithm for Power Allocation in IBC

In this subsection, we propose a fixed point algorithm to solve the power control problem with fixed BS association. Suppose the BS association a is fixed, we want to solve the following max-min fairness power control problem for an IBC:

$$(\mathbf{P}_{\boldsymbol{a}}) : \max_{\boldsymbol{p}} \min_{k=1,\dots,K} \mathrm{SINR}_{k} \triangleq \frac{p_{k}g_{a_{k}k}}{\sigma_{k}^{2} + \sum_{i \neq k} p_{i}g_{a_{i}k}},$$

s.t. $p_{k} \ge 0, \quad k = 1,\dots,K,$
 $\sum_{k \in \Omega_{n}} p_{k} \le \bar{p}_{n}, \quad n = 1,\dots,N,$

$$(3)$$

where $\Omega_n = \{k \mid a_k = n\}$ is fixed.

As mentioned before, problem (P_a) can be solved by a binary search strategy whereby a QoS constrained subproblem is solved by an LP at each step. Since the binary search can be time-consuming, we present a fixed point algorithm that directly solves (P_a) (see [18] for a comparison of the binary search method and the fixed point algorithm for the uplink max-min fairness problem by joint BS association and power control). This algorithm is a generalization of the algorithm in [21] for SISO IC (Interference Channel) where one BS serves exactly one user.

Define

$$M_{k}(\boldsymbol{p}) \triangleq \frac{\sigma_{k}^{2} + \sum_{i \neq k} p_{i}g_{a_{i}k}}{g_{a_{k}k}},$$

$$M(\boldsymbol{p}) \triangleq (M_{1}(\boldsymbol{p}), \dots, M_{K}(\boldsymbol{p})),$$
(4)

Notice that $M_k(\mathbf{p})$ represents the minimum power needed by BS a_k to achieve an SINR value of 1 with fixed p_i , $\forall j \neq k$. Define

$$\Omega \triangleq \{\Omega_1, \dots, \Omega_N\} = \{1, \cdots, K\},\$$
$$\|\boldsymbol{p}\|_{\Omega} \triangleq \max_n \frac{(\sum_{k \in \Omega_n} p_k)}{\bar{p}_n}.$$
(5)

The power constraints of (P_a) can be rewritten as

$$\|\boldsymbol{p}\|_{\Omega} \leq 1.$$

The proposed algorithm picks a random positive power vector p(0), and updates the power vector as follows:

$$\boldsymbol{p}(t+1) \leftarrow \frac{M(\boldsymbol{p}(t))}{\|M(\boldsymbol{p}(t))\|_{\Omega}}.$$
(6)

Consider a special case where K = N, $\Omega_n = \{n\}$ and $\bar{p}_n = P_{\text{max}}$, i.e. BS *n* only serves user *n* and all BSs have the same power budget. Then the proposed fixed point algorithm (6) becomes

$$p_k(t+1) \leftarrow \frac{M_k(\boldsymbol{p}(t))}{\max_j M_j(\boldsymbol{p}(t))} P_{\max},$$

which is exactly [21, Algorithm 3].

In [21, Algorithm 3], $\|\cdot\|_{\Omega}$ becomes a weighted ℓ_{∞} -norm, while in our algorithm, $\|\cdot\|_{\Omega}$ is a weighted ℓ_{∞}/ℓ_1 -norm. By an argument similar to [18, Theorem 2], we can prove that (6) converges, at a geometric rate, to the optimal solution of (P_a), which is also the solution to the following fixed point equation:

$$\boldsymbol{p} = \frac{M(\boldsymbol{p})}{\|M(\boldsymbol{p})\|_{\Omega}}$$

We omit the proof due to space reason.

III. AN UPPER BOUND AND A TWO-STAGE FIXED-POINT ALGORITHM

In this section, we first compute an upper bound of the optimal value of (P), by solving a relaxed version of (P). We then propose a two-stage algorithm to find a high-quality suboptimal solution to problem (P): the first stage determines the association by solving the relaxed version of (P), and the second stage computes the optimal power allocation corresponding to the association obtained earlier.

A. An Upper Bound via the Sum Power Relaxation

As mentioned in Section II, one difficulty in solving (P) is that the power constraints $\sum_{k \in \Omega_n} p_k \leq \bar{p}_n$, $\forall n$ involve the discrete variable a. To circumvent this difficulty, one can replace the per-BS power constraint in problem (2) by a sum power constraint to obtain the following problem:

$$(\mathbf{P}_{\text{sum}}) : \max_{\boldsymbol{p}, \boldsymbol{a}} \min_{k=1,\dots,K} \text{SINR}_{k} \triangleq \frac{p_{k}g_{a_{k}k}}{\sigma_{k}^{2} + \sum_{i \neq k} p_{i}g_{a_{i}k}},$$

s.t. $p_{k} \ge 0, \ k = 1, \dots, K,$
$$\sum_{k=1}^{K} p_{k} \le \|\bar{\boldsymbol{p}}\|_{1},$$

 $a_{k} \in \{1, 2, \dots, N\}, \ k = 1, \dots, K,$

$$(7)$$

where $\|\bar{p}\|_1 = \sum_{n=1}^{N} \bar{p}_n$.

Problem (P_{sum}) is a relaxation of problem (P) because any (p, a) satisfying the individual power constraints of problem (P) also satisfies the sum power constraints of (P_{sum}). Therefore, the optimal value of (P_{sum}), which is an upper bound of the optimal value of (P), can be used to benchmark algorithms that directly solve (P). Note that formulation (P_{sum}) itself is not as interesting as the original problem since the BSs typically cannot share transmit power. The problem (P_{sum}) with fixed a can also be interpreted as a power control problem in the broadcast channel where there are a single BS with N antennas and K users (see, e.g., [22] for a similar formulation).

The benefit of replacing the per BS power constraint by the sum power constraint is that we can utilize the uplink-downlink duality (see, e.g., [22, Theorem 1]). Consider the uplink problem

$$(\mathbf{P}_{\text{sum}}^{\text{UL}}) : \max_{\boldsymbol{p},\boldsymbol{a}} \min_{k=1,\dots,K} \text{SINR}_{k} \triangleq \frac{g_{a_{k}k}p_{k}}{\delta_{a_{k}}^{2} + \sum_{j \neq k} g_{a_{k}j}p_{j}},$$

s.t. $p_{k} \ge 0, \ k = 1,\dots,K,$
$$\sum_{k=1}^{K} p_{k} \le \|\bar{\boldsymbol{p}}\|_{1},$$

 $a_{k} \in \{1, 2, \dots, N\}, \ k = 1,\dots,K,$

$$(8)$$

where δ_n^2 is the noise power at BS *n*. According to [22, Theorem 1], with fixed BS association *a*, if $\delta_n^2 = \sigma_k^2 = \sigma^2$, $\forall k, n$, then the uplink problem (P_{sum}^{UL}) and the downlink problem (P_{sum}) have the same optimal value. Therefore, the original problems (P_{sum}^{UL}) and (P_{sum}) (with (p, a) being the variable) also have the same optimal value and the same optimal BS association. Such an uplink-downlink duality result is formally stated as below.

Proposition 1: Suppose $(\mathbf{p}^{\text{UL}}, \mathbf{a}^{\text{UL}})$ is an optimal solution of $(P_{\text{sum}}^{\text{UL}})$. If $\delta_n^2 = \sigma_k^2 = \sigma^2$, $\forall k, n$ (i.e. equal noise power), then the following two uplink-downlink duality properties hold:

(1) γ^{UL} , the min-SINR achieved by $(\mathbf{p}^{UL}, \mathbf{a}^{UL})$, is also the optimal value of the downlink problem (P_{sum}); (2) \mathbf{a}^{UL} is also the optimal BS association for the downlink problem (P_{sum}).

Note that p^{UL} is not the optimal downlink power allocation for (P_{sum}) in general.

$$T_k^{(n)}(\boldsymbol{p}) \triangleq \left\{ \frac{\sigma_n^2 + \sum_{j \neq k} g_{nj} p_j}{g_{nk}} \right\},\tag{9}$$

$$T_k(\boldsymbol{p}) \triangleq \min_{1 \le n \le N} T_k^{(n)}(\boldsymbol{p}), \tag{10}$$

$$T(\boldsymbol{p}) \triangleq (T_1(\boldsymbol{p}), \dots, T_K(\boldsymbol{p})), \tag{11}$$

$$A_k(\boldsymbol{p}) \triangleq \arg\min_n T_k^{(n)}(\boldsymbol{p}). \tag{12}$$

Notice that $T_k^{(n)}(\mathbf{p})$ represents the minimum amount of power needed by user k to achieve an SINR value of 1, if its associated BS is n and the power of other users are fixed at $p_j, \forall j \neq k$. The minimum power user k needs to achieve an SINR level of 1 among all possible choices of BS association is defined as $T_k(\mathbf{p})$, and the corresponding BS association is defined as $A_k(\mathbf{p})$ (if there are multiple elements in $\arg \min_n T_k^{(n)}(\mathbf{p})$, let $A_k(\mathbf{p})$ be any one of them). The proposed algorithm is summarized in Table II. By

TABLE II ULSum: A FIXED POINT ALGORITHM FOR (P_{sum}^{UL})

Initialization: pick random positive power vector $\boldsymbol{p}(0)$. Loop t: 1) Compute BS association: $a_k(t) \leftarrow A_k(\boldsymbol{p}(t)), \forall k$. 2) Update power: $\boldsymbol{p}(t+1) \leftarrow \frac{T(\boldsymbol{p}(t))}{\|T(\boldsymbol{p}(t))\|_1} \sum_n \bar{p}_n$; where $\|\boldsymbol{p}\|_1 = \sum_k p_k$. **Iterate until**: $\|\boldsymbol{p}(t) - \boldsymbol{p}(t+1)\| \le \epsilon \|\bar{\boldsymbol{p}}\|$ for some $\epsilon > 0$.

similar arguments as in [18, Theorem 2] and [5, Theorem 4], we can prove the following convergence result (see a detailed proof in Appendix E).

Proposition 2: Suppose the noise power $\delta_n^2 > 0, \forall n$. Then the uplink problem (P_{sum}^{UL}) has a unique optimal power vector \mathbf{p}^{UL} and the algorithm ULSum generates a sequence $\mathbf{p}(t)$ that converges to \mathbf{p}^{UL} at a geometric rate. Denote \mathcal{A}^{UL} as the set of optimal BS associations for the problem (P_{sum}^{UL}) , then the sequence $\mathbf{a}(t)$ generated by ULSum satisfies that there exists T such that $\mathbf{a}(t) \in \mathcal{A}^{UL}$ for all $t \geq T$.

Proposition 2 implies that if (P_{sum}^{UL}) has a unique optimal BS association, then *ULSum* finds this BS association after finite iterations. Theoretically speaking, it is possible that (P_{sum}^{UL}) has more than one optimal BS associations, but in the numerical experiments with random channel gains we find that (P_{sum}^{UL}) always has a unique optimal BS association.

B. Two-stage Fixed Point Algorithm to Solve (P)

One may consider using the solution obtained by *ULSum* as an approximate solution to (P). However this may be problematic because p^{UL} is not always feasible for problem (P). Therefore a second stage is needed to find an admissible power allocation. A natural way to do this is to solve a restricted version of (P) with fixed BS association $a^{\text{UL}} \in \mathcal{A}^{\text{UL}}$ by the algorithm proposed in section II-A. The basic algorithm we propose for solving problem (P), named "*DLSum*", simply combines *ULSum* and the fixed-point iteration (6). It is summarized in Table III.

In the following, we extend algorithm *DLSum* to improve its performance. We will discuss two techniques, both of which can better exploit the special characteristics of the HetNet. We use the notation $P(g_{nk}, \bar{p}_n)$ to represent an instance of problem (P) with channel gains $\{g_{nk}\}$ and power budgets $\{\bar{p}_n\}$;

Stage 1: Compute a BS association a^{UL} that is optimal for (P_{sum}) by ULSum. Stage 2: Given $a = a^{UL}$, compute p^{DL} by (6).

we use val $(P(g_{nk}, \bar{p}_n))$ to denote its optimal value. It is easy to show that for any positive weights $\{\alpha_n\}$, we have

$$\operatorname{val}\left(\mathrm{P}(g_{nk},\bar{p}_n)\right) = \operatorname{val}\left(\mathrm{P}(g_{nk}/\alpha_n,\alpha_n\bar{p}_n)\right). \tag{13}$$

Similarly, we use $P_{sum}(g_{nk}, \sum_n \bar{p}_n)$ to denote an instance of problem (P_{sum}) with channel gains $\{g_{nk}\}$ and a sum power budget $\sum_{n=1}^{N} \bar{p}_n$, and use $val(P_{sum}(g_{nk}, \sum_n \bar{p}_n))$ to denote its optimal value. In general, $val(P_{sum}(g_{nk}, \sum_n \bar{p}_n))$ may not be equal to $val(P_{sum}(g_{nk}/\alpha_n, \sum_n \alpha_n \bar{p}_n))$. As mentioned in Section III-A, $val(P_{sum}(g_{nk}/\alpha_n, \sum_n \alpha_n \bar{p}_n))$ is an upper bound of $val(P(g_{nk}/\alpha_n, \alpha_n \bar{p}_n))$. Combining with (13), we obtain

$$\operatorname{val}\left(\mathrm{P}(g_{nk},\bar{p}_n)\right) \le \operatorname{val}(\mathrm{P}_{\operatorname{sum}}(g_{nk}/\alpha_n,\sum_n \alpha_n \bar{p}_n)), \ \forall \ \alpha_n > 0.$$
(14)

This says problem $P_{sum}(g_{nk}/\alpha_n, \sum_n \alpha_n \bar{p}_n)$ is also a relaxation of $P(g_{nk}/\alpha_n, \alpha_n \bar{p}_n)$. The following discussion depends heavily on this key observation.

The first technique, called "power balancing", intends to eliminate the *power imbalance* effect, which arises in the HetNet when there is a huge difference in the transmit power available to different kinds of BSs. The idea is to scale the power budgets and channel gains simultaneously, so that the original problem is transformed to the one that has the same power budget for each BS. To this end, we choose the weights $\{\alpha_n\}$ to be inversely proportional to the power budgets $\{\bar{p}_n\}$, i.e.

$$\alpha_n = \bar{p}_{\max} / \bar{p}_n,$$

where $\bar{p}_{\max} \triangleq \max_n \bar{p}_n$. By doing the scaling, the original problem $P(g_{nk}, \bar{p}_n)$ is transformed to a new problem $P(\bar{p}_n g_{nk}/\bar{p}_{\max}, \bar{p}_{\max})$, which has the same power budget \bar{p}_{\max} for each BS. We combine *DLSum* (or *ULSum*) with the technique "power balancing" as follows: replace g_{nk} by $\bar{p}_n g_{nk}/\bar{p}_{\max}$ and replace \bar{p}_n by \bar{p}_{\max} for all k, n, then apply *DLSum* (or *ULSum*). The modified algorithm *ULSum* with "power balancing", referred to as *ULSumA* (meaning *ULSum-Advanced*), provides a new upper bound of the optimal value of (P) according to (14) (for a special choice of $\{\alpha_n\}$).

The second technique, called "effective sum-power", is based on the following observation: with fixed BS association a, at the optimality of (P_a) often there are only a few BSs transmitting with full power, while the rest use a small portion of their individual power budget. This observation implies that the total power consumed by the BSs is usually much less than the sum of the power budgets. Therefore, the relaxed sum power constraint $\sum_n p_n \leq \sum_n \bar{p}_n$ can be very loose, in which case $val(P_{sum}(g_{nk}, \bar{p}_n))$ also becomes a loose upper bound for $val(P(g_{nk}, \bar{p}_n))$. A tighter upper bound can be obtained as follows. Suppose the optimal solution of the original problem $P(g_{nk}, \bar{p}_n)$ is (p^*, a^*) . Obviously replacing the original power constraints $p_n \leq \bar{p}_n$ by the effective power constraints $p_n \leq p_n^*$ does not change the optimal value, i.e.

$$\operatorname{val}(\operatorname{P}(g_{nk}, \bar{p}_n)) = \operatorname{val}(\operatorname{P}(g_{nk}, p_n^*)).$$
(15)

Relaxing $P(g_{nk}, p_n^*)$ to the sum power constrained problem $P_{sum}(g_{nk}, \sum_n p_n^*)$, and combining with (15), we obtain a new upper bound of the original optimal value:

$$\operatorname{val}(\operatorname{P}(g_{nk}, \bar{p}_n)) \le \operatorname{val}(\operatorname{P}_{\operatorname{sum}}(g_{nk}, \sum_n p_n^*)).$$
(16)

The new sum power budget $\sum_n p_n^*$ is usually strictly less than $\sum_n \bar{p}_n$, in which case we obtain a strictly better upper bound:

$$\operatorname{val}(\operatorname{P}_{\operatorname{sum}}(g_{nk}, \sum_{n} p_{n}^{*})) < \operatorname{val}(\operatorname{P}_{\operatorname{sum}}(g_{nk}, \sum_{n} \bar{p}_{n}))$$

Of course, $\sum_n p_n^*$ is an unknown value if the optimal power vector p^* is unknown, thus in practice we can only find an approximation of $\sum_n p_n^*$. For any BS association a, denote $p(a) = (p_1(a), \ldots, p_N(a))$ as the optimal power vector corresponding to a. We propose to approximate the unknown $\sum_n p_n^* = \sum_n p_n(a^*)$ by $\sum_n p_n(a^{\text{UL}}) = \sum p_n^{\text{DL}}$, where a^* is an optimal BS association and a^{UL} is the BS association computed in *ULSum* and can be viewed as an approximation of a^* , and p^{DL} is the power vector computed in Stage 2 of *DLSum*. Therefore, we apply the proposed technique "effective sum-power" to *DLSum* as follows: first obtain p^{DL} by *DLSum*, then run *DLSum* again with $\sum_n p_n^{\text{DL}}$ being the sum power budget for Stage 1.

Combining the two techniques, we obtain an improved version of *DLSum*, which is summarized in Table III-B. Note that Step 0 represents the technique "power balancing", while Step 1, Step 2 and the new sum power constrained problem in Step 3 represent the technique "effective sum-power".

 TABLE IV

 DLSumA (ADVANCED VERSION OF DLSum)

The combination of the two ideas of (14) and (16) leads to the following upper bound of the original optimal value:

$$\operatorname{val}\left(\mathrm{P}(g_{nk},\bar{p}_n)\right) \le \min_{\alpha_n > 0, \forall n} \operatorname{val}\left(\mathrm{P}_{\operatorname{sum}}(g_{nk}/\alpha_n, \sum_n \alpha_n p_n^*)\right).$$
(17)

DLSumA can be viewed as a method to compute an approximation of the right hand side of (17): replacing the minimum over all possible $\{\alpha_n\}$ by a special choice of $\{\alpha_n\}$ that balances the transmit power, and replacing the unknown optimal sum power by a special sum power.

IV. ONE-TO-ONE MATCHING: OPTIMALITY AND SEMI-DISTRIBUTED ALGORITHM

In this section, we study a simplified version of the original problem (P), with two extra assumptions:

Assumption A: There are an equal number of (18)

BSs and users, i.e.
$$K = N$$
.

Assumption B: Each BS serves exactly one user. (19)

We remark that Assumption A-B are quite standard in the literature. For example the resulting problem appears in [10], [15], [23] as a subproblem to the joint design of BS association and scheduling. Under

these assumptions, the BS association a becomes a one-to-one matching between BSs and users, and the max-min fairness problem (P) becomes the following problem:

$$(P_{1}): \max_{\boldsymbol{p},\boldsymbol{a}} \min_{k=1,\dots,K} SINR_{k} \triangleq \frac{p_{k}g_{a_{k}k}}{\sigma_{k}^{2} + \sum_{i \neq k} p_{i}g_{a_{i}k}},$$

s.t. $0 \leq p_{k} \leq \bar{p}_{a_{k}}, \ k = 1,\dots,K,$
 $\boldsymbol{a} \text{ is a permutation of } \{1, 2, \dots, K\}.$ (20)

It turns out that problem (P_1) is again NP-hard in general:

Corollary 1: Problem (P_1) , i.e. finding the globally optimal one-to-one user-BS matching and power control that maximize the minimum SINR, is NP hard in general.

The proof of this result is similar to that of Theorem 1. In fact we only need to consider the first two configurations in the proof of Theorem 1 (cf. Fig. 7).

A. Polynomial Time Solvability

In this subsection, we consider problem (20) with additional QoS constraints:

$$(P'_{1}) : \max_{p,a} \min_{k=1,...,K} SINR_{k} \triangleq \frac{p_{k}g_{a_{k}k}}{\sigma_{k}^{2} + \sum_{j \neq k} p_{j}g_{a_{j}k}},$$

s.t. $0 \le p_{k} \le \bar{p}_{a_{k}}, \ k = 1,...,K,$
 $a \text{ is a permutation of } \{1, 2, ..., K\},$
 $SINR_{k} > 1, k = 1,...,K.$ (21)

Note that we have added the constraints that the SINR of each user is at least 0dB. Such constraints are reasonable in practice, because they merely require that the received signal power should be no less than the interference plus noise power.

Assumption B (the assumption of one-to-one matching) can be relaxed with the additional QoS constraints: in fact, (P'_1) is equivalent to the following problem (see Theorem 2):

$$(\mathbf{P}'): \max_{\boldsymbol{p},\boldsymbol{a}} \min_{k=1,\dots,K} \mathrm{SINR}_{k} \triangleq \frac{p_{k}g_{a_{k}k}}{\sigma_{k}^{2} + \sum_{j \neq k} p_{j}g_{a_{j}k}},$$

s.t. $0 \leq p_{k} \leq \bar{p}_{a_{k}}, \ k = 1,\dots,K,$
 $\boldsymbol{a}_{k} \in \{1, 2, \dots, K\}, \ k = 1,\dots,K,$
SINR $_{k} \geq 1, \ k = 1,\dots,K.$ (22)

The following result shows that adding the QoS constraints makes problem (P_1) and (P) (when K = N) tractable.

Theorem 2: Problems (P'_1) and (P'), the QoS constrained joint BS association and power control problems, are equivalent and they are polynomial time solvable.

Remark: The reference [1, Theorem 2] has shown that a similar uplink problem is polynomial time solvable. For one-to-one matchings of BSs and users, the uplink and downlink problems are essentially the same.

Proof of Theorem 2 We first prove that problem (P'_1) is polynomial time solvable. We say a BS association $a = (a_1, \ldots, a_K)$ is a feasible BS association for problem (P'_1) if there is a power vector **p** such that

$$\operatorname{SINR}_{k} = \frac{p_{k}g_{a_{k}k}}{\sigma_{k}^{2} + \sum_{j \neq k} p_{j}g_{a_{j}k}} \ge 1, \ k = 1, \dots, K.$$

The key observation, which will be explained shortly, is that there is at most one feasible BS association for problem (P'_1) . In addition, the unique candidate for a feasible BS association is the solution of a maximum weighted matching problem (also called assignment problem), which is known to be polynomial time solvable.

To facilitate discussion, we need the following definition.

Definition 3: (Assignment problem) Consider K persons and K objects, where G_{ik} is the gain of assigning object i to person k. The assignment problem is to find a one-to-one assignment $a = (a_1, \ldots, a_K)$, such that the total gain $\sum_{k=1}^{K} G_{a_k k}$ is maximized. The following key lemma builds the connection between the assignment problem and the BS association

The following key lemma builds the connection between the assignment problem and the BS association problem. The proof is relegated to Appendix C.

Lemma 1: If a^* is feasible for problem (P'_1), then a^* is the unique optimal solution to the assignment problem with gains $\{\log(g_{ij})\}$.

We illustrate Lemma 1 through a simple example in Fig. 1.

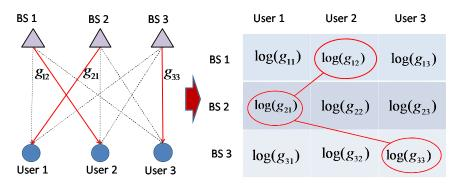


Fig. 1. Relation between the BS association problem and the assignment problem for a 3×3 network: if $a^* = (2, 1, 3)$ is feasible for (P'_1) , then (2, 1, 3) is the solution to the assignment problem with gains $\{\log g_{ij}\}$, i.e. $\log(g_{21}) + \log(g_{12}) + \log(g_{33})$ is the maximal total gain among all gains of the form $\sum_{i=1}^{3} \log g_{a_i i}$.

After computing the unique candidate a^* , we only need to solve problem (P'_1) with fixed BS association $a = a^*$. We present a centralized algorithm that solves problem (P'_1) in Table V.

TABLE V Polynomial Time Algorithm for Problem (P'_1)

Stage 1: Solve the assignment problem with gains $\{\log(g_{ij})\}$ using Hungarian algorithm [24]. Denote the optimal solution as \hat{a} .

Stage 2: Fix $a = \hat{a}$, find the optimal SINR requirement γ^* using a sequence of linear programs with binary search. Denote the optimal power allocation as \hat{p} .

By a simple argument, we readily see that this algorithm indeed solves problem (P'_1) globally. Suppose $\hat{\gamma}$ is the minimum SINR value corresponding to (\hat{p}, \hat{a}) . If $\hat{\gamma} \ge 1$, then the problem (P'_1) is feasible and (\hat{p}, \hat{a}) is an optimal solution. If $\hat{\gamma} < 1$, then we can prove that problem (P'_1) is infeasible: in fact, \hat{a} is the only candidate for a feasible BS association, but $\hat{\gamma} < 1$ implies that \hat{a} is infeasible, thus there is no feasible BS association.

Since both Hungarian algorithm and linear programming can be implemented in polynomial time (see [24] for the analysis of Hungarian algorithm), we have proved that the algorithm presented in Table V is a polynomial time algorithm that solves problem (P'_1) globally.

Next we prove the equivalence of (P'_1) and (P'). We only need to prove that the QoS constraints $SINR_k \ge 1$, $\forall k$ imply that each BS only serves at most one user, then combining with the fact K = N we obtain that any feasible BS association a must be a permutation of $\{1, \ldots, K\}$. The following result builds a more general relationship between the maximum number of users one BS can serve and the achievable min-SINR. We refer the readers to Appendix B for detailed proof.

Proposition 3: In a network with K users and N BSs, let \mathbf{a} be an arbitrary BS association (not necessarily a one-to-one matching). Suppose the min-SINR achieved by a given tuple (\mathbf{p}, \mathbf{a}) is no less

than 1/m, i.e.,

$$\operatorname{SINR}_{k} = \frac{p_{k}g_{a_{k}k}}{\sigma_{k}^{2} + \sum_{j \neq k} p_{j}g_{a_{j}k}} \ge \frac{1}{m}, \quad k = 1, \dots, K,$$

where m is a positive integer. Then $\max_n |\Omega_n| \le m$, that is, each BS is associated with at most m users. A direct consequence of the above result is that the constraints $SINR_k \ge 1$ imply that each BS only serves at most one user. Therefore, (P'_1) and (P') are equivalent. Q.E.D.

Remark 1: One interesting finding is that whenever (P'_1) is feasible, BS association and power allocation can be done *separately*. This is because the feasible BS association only depends on the channel information, not on the power vector (cf. Lemma 1). However, this finding is based on the special structure of problem (P'_1) , and it is not clear whether it can be generalized to the network with more antennas or with an unequal number of BSs and users.

Remark 2: The algorithm in Table V can be used to solve problem (P₁), but the global optimality is not guaranteed. If $\hat{\gamma} \ge 1$, then (\hat{p}, \hat{a}) is clearly the globally optimal solution to problem (P₁). If $\hat{\gamma} < 1$, then (\hat{p}, \hat{a}) can be a suboptimal solution. This algorithm can also be used to solve problem (P) when K = N since any feasible solution of (P₁) is also feasible for (P). If $\hat{\gamma}$ is higher than one, (\hat{p}, \hat{a}) is also the global optimal solution to problem (P).

The previously proposed algorithms *DLSum* and *DLSumA* are designed as suboptimal algorithms for problem (P). An interesting finding is that similar to the algorithm in Table V, *DLSum* and *DLSumA* also globally solve a subclass of problem (P), i.e. (P) for the case K = N if the produced min-SINR is higher than one; see a precise statement in the following Proposition 4. We relegate the proof of Proposition 4 to Appendix D.

Proposition 4: Consider a network with an equal number of BSs and users, i.e. K = N, and equal noise power $\sigma_k^2 = \sigma^2$. Suppose the optimal objective value of (P) is γ^* and the min-SINR achieved by DLSum is γ^{DL} . Then we have:

$$\gamma^* \ge 1 \Longleftrightarrow \gamma^{\rm DL} \ge 1; \tag{23}$$

$$\gamma^{\rm DL} \ge 1 \Longrightarrow \gamma^* = \gamma^{\rm DL}.$$
(24)

If γ^{DL} is defined as the min-SINR achieved by DLSumA, both (23) and (24) still hold.

Proposition 4 implies that *DLSum* and *DLSumA* both solve (P') to global optima. Note that although *DLSum* and *DLSumA* are very efficient in numerical experiments, they are not known to be polynomial time algorithms (in fact, they are pseudo-polynomial time algorithms; see [18] for the analysis for a similar algorithm).

B. AUFP: A Semi-distributed Algorithm

So far, we have proposed *DLSum* (and its variant *DLSumA*) and the algorithm in Table V, which can solve (P') (also (P'_1)) globally. However, they require a central controller that knows all the channel information. In this section, we propose a semi-distributed algorithm that solves (P'_1) globally.

The framework of our semi-distributed algorithm is the same as the algorithm in Table V: solving an assignment problem with gains $\{\log g_{ij}\}$ in Stage 1, and computing the optimal power allocation with fixed BS association in Stage 2. The difference is that in Stage 1 we replace the Hungarian algorithm with the auction algorithm [20], [25], while in Stage 2 we use the fixed point algorithm described in (6). Since we require a to be a one-to-one matching, the norm $\|\cdot\|_{\Omega}$ defined in (5) becomes

$$\|\boldsymbol{p}\|_{\Omega} = \max_{k} \frac{p_{k}}{\bar{p}_{a_{k}}}.$$
(25)

The proposed two-stage algorithm, referred to as *AUFP* (Auction-Fixed-Point algorithm), is presented in Table VI.

For the assignment problem with gains $\{\log(g_{ij})\}\)$, the auction algorithm will terminate in $\frac{\max_{ij} |\log g_{ij}|}{\epsilon}$ iterations if the initial prices are all zeros [20]. Moreover, the total gain of the final assignment computed

Stage 1: Compute a BS association *a*.

Initialization: Fix $\epsilon > 0$. Pick random price vector (w_1, \ldots, w_N) (not necessarily positive). Repeat until convergence:

1) Bidding Phase:

For each unassigned user k:

1.1) Find a BS $b_k \triangleq \arg \max_n \{ \log(g_{nk}) - w_n \}.$

1.2) Compute the bidding increment

$$\gamma_k = (\log(g_{b_k k}) - w_{b_k}) - \max_{n \neq b_k} \{\log(g_{nk}) - w_n\}.$$

2) Assignment Phase:

For each BS n that $U_n \triangleq \{k : b_k = n\}$ is nonempty:

- 2.1) Find the highest bidder $j = \arg \max_{k \in U_n} \gamma_k$.
- 2.2) Update BS association:

The user assigned to BS n becomes unassigned;

 $a_j \longleftarrow n.$

2.3) Update price:
$$w_n \leftarrow w_n + \gamma_j + \epsilon$$
.

Stage 2: Given *a*, compute a power vector **p**. Initialization: pick random power vector $\mathbf{p}(0)$. Loop *t*:

 $p(t+1) \longleftarrow \frac{M(p(t))}{\|M(p(t))\|_{\Omega}},$ where $M(\cdot)$ is defined in (4), $\|\cdot\|_{\Omega}$ is defined in (25).

by the auction algorithm differs from the optimal value by at most $K\epsilon$ [20, Proposition 1]. Therefore the auction algorithm converges to the optimal solution of the assignment problem if ϵ is small enough.

There are several variants of the auction algorithm [20]. One variant is the Gauss-Seidel version, in which a single unassigned user bids at each iteration; in contrast, the version presented here is the Jacobi version where all unassigned users bid at each iteration. Another variant, called ϵ -scaling, executes the auction algorithm for several rounds where decreasing values of ϵ are used at each round. The auction algorithm can also be applied to the sparse problems, in which each user is only allowed to be matched with a given subset of persons. The BS association problem is an example of the sparse problem since typically each user is only allowed to be served by several nearby BSs. Introducing the sparse structure will simplify the auction algorithm, but also make it necessary to detect infeasibility (i.e. the case that no legal one-to-one matching exists). We refer interested readers to [20] for more details of these variants.

Next we illustrate how the auction algorithm can be implemented in a distributed manner. Let U denote the set of BSs that receive at least one bid. At the end of the assignment phase, each BS $n \in U$ updates its "price" w_n and broadcasts $e^{-w_n/2}$. Since the price w_n is nondecreasing throughout the algorithm, the transmit power budget constraint $e^{-w_n} \leq \bar{p}_n$ is satisfied if the initial value of w_n is at least $-\log \bar{p}_n$. In the bidding phase, each user k receives a signal from each BS $n \in U$ with signal power $g_{nk}e^{-w_n} = e^{\log(g_{nk})-w_n}$. Each unassigned user k finds the BS b_k providing the maximal value and the bidding increment γ_k based on the new information $g_{nk}e^{-w_n}$, $n \in U$ and previously stored information $g_{mk}e^{-w_m}$, $m \notin U$ (cf. Step 1.2). User k then sends γ_k to its intended BS b_k . In the assignment phase, let U now denote the new set of BSs that receives bids. Suppose each BS n knows the local channel information g_{nk} , $\forall k$. Each $n \in U$ receives multiple bidding increments γ_k 's and finds the largest one γ_j . BS n then notifies the previously associated user and the new associated user j the change of assignment. As stated earlier, BS n also updates w_n and broadcasts $e^{-w_n/2}$.

As mentioned in Section II-A, the fixed-point algorithm for power allocation in Stage 2 converges to the optimal power vector (for the fixed BS association \hat{a}) at a geometric rate. The fixed-point algorithm in Stage 2 can be implemented in a semi-distributed fashion. In particular, computing $M_k(\mathbf{p}) = (\sigma_k^2 + \sum_{i \neq k} p_i g_{a_ik})/g_{a_kk} = \text{SINR}_k/p_k$ only requires local measurement of SINR and the power p_k computed in the last iteration. Computing $||M(\mathbf{p})||_{\Omega} = \max_k (M_k(\mathbf{p})/\bar{p}_{a_k})$ requires comparison of the information $M_k(\mathbf{p})/\bar{p}_{a_k}$ from each user k, which can be executed in a central controller. Since no global channel information is required, this algorithm can be viewed as a semi-distributed algorithm.

In summary, *AUFP* can be used to solve problem (P'_1) in a semi-distributed fashion, and it finds the global optima of (P'_1) if ϵ is small enough. *AUFP* can also be viewed as an algorithm to solve (P_1) and the original problem (P) when K = N. One can easily verify that (23) and (24) still hold if we replace γ^{DL} by γ^{AUFP} (the min-SINR achieved by *AUFP*). A direct consequence is that if $\gamma^{\text{AUFP}} \ge 1$, then γ^{AUFP} is the optimal value of both (P_1) and (P) when K = N.

V. SIMULATION RESULTS

In this section, we evaluate the performance of the proposed algorithms. Consider a HetNet that consists of $N_{\rm m}$ hexagon macro cells, each containing one macro BS in the center. The distance between adjacent macro BSs is 1000m. There are β pico BSs randomly placed in each macro cell (at least 250m apart from the central macro BS), thus in total there are $N = (\beta + 1)N_{\rm m}$ BSs. Suppose the maximum power of each macro BS is 16dB higher than that of each pico BS. Suppose the noise power at each user is a constant $\sigma^2 = 1$ and the maximum power of each pico BS is $P_{\rm pico}$. Define the signal to noise ratio as SNR = $10 \log_{10}(P_{\rm pico})$. The channel gain from BS *n* to user *k* at a distance d_{nk} is $g_{nk} = S_{nk}(200/d_{ik})^{3.7}$, where $10 \log_{10} S_{i,k} \sim \mathcal{N}(0, 64)$ models the shadowing effect. There are *K* mobile users in the network, and we consider two kinds of user distributions:

- Congested: $\lfloor \sqrt{K} \rfloor$ users are placed randomly in one macro cell, while other users are uniformly distributed in the network area.
- Uni-in-cell: Each user k is uniformly randomly placed in cell φ(k), where φ is a periodic function with period N, i.e. φ_k = φ_{k-N}, ∀k and (φ(1),..., φ(N)) is a random permutation of (1, 2,..., N). For instance, if K = N, then one user is randomly placed in each of the N cells (including both macro cells and pico cells); if K = 2N, then two users are randomly placed in each of the N cells. This setting models the practical scenario that the number of users that are scheduled to be served in each cell in one time/frequency slot is usually close to a constant.

Each point of the plots in this section is obtained by averaging over 500 Monte Carlo runs.

In the first experiment, we examine the effectiveness of the two techniques "power balancing" and "effective sum-power" proposed in section III-B. Specifically, we consider six algorithms: *ULSum*, *DLSum*, *DLSum* combined with "effective sum-power", and these algorithms combined with "power balancing". Note that *ULSum* with "power balancing" is exactly *ULSumA*, and *DLSum* with both "effective sum-power" and "power balancing" is *DLSumA*. We test these algorithms for the user distribution "Uni-in-cell", and consider $N_{\rm m} = 16$ macro cells, $\beta = 2$ pico BSs in each macro cell, N = 48 BSs and K = 75 users. Fig. 2 shows that *ULSum* with "power balancing" provides a tighter upper bound than *ULSum*, especially in low SNR regime. Among the four variants of *DLSum*, the one combining both techniques (*DLSumA*) provides the highest minimum SINR, thus the proposed two techniques improve the performance of *DLSum*.

In the second experiment, we compare the performance of the proposed algorithm *DLSumA* with the upper bound computed by *ULSumA* (i.e. the optimal value of the sum power constrained problem after channel scaling) under different scenarios. We also compare them with the algorithm *Max-SNR*, which computes the BS association based on the maximum receive SNR, i.e. $a_k = \arg \max_n \{g_{nk}\bar{p}_n\}$. For a fair comparison, the optimal power allocation corresponding to *Max-SNR* is then computed by the fixed point iteration (6). We test the three algorithms for "Uni-in-cell" and "Congested"; other settings are the same as in the first experiment. Fig. 3 shows that the gap between *DLSumA* and the upper bound is very small

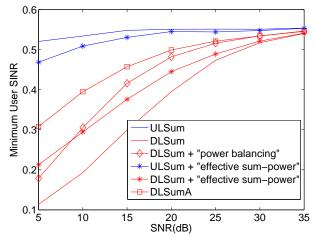


Fig. 2. Comparison of the minimum user SINR achieved by *ULSum*, *DLSum* and their variants, including *ULSum* with "power balancing" (*ULSumA*), *DLSum* with both "effective sum-power" and "power balancing" (*DLSumA*). $N_{\rm m} = 16$ macro cells, $\beta = 2$ pico BSs in each macro cell, N = 48 BSs and K = 75 users.

when $SNR \ge 25$ dB, i.e. *DLSumA* is nearly optimal in high SNR regime. The performance gap between *DLSumA* and *ULSumA* is larger for the user distribution "Congested" than for "Uni-in-cell", which is reasonable since it is difficult to deal with congested networks. Note that the optimal curve should lie between the curves of *DLSumA* and *ULSumA*, thus we can tell approximately how far *Max-SNR* is from the true optima: in all cases, the optimal value is at least 50% higher than the value achieved by *Max-SNR*; in most cases, the performance gain is no more than 100%.

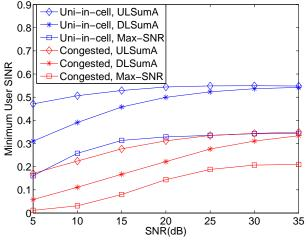


Fig. 3. Comparison of the minimum user SINR achieved by ULSumA, DLSumA and Max-SNR, for two user distributions "Uni-in-cell" and "Congested". $N_{\rm m} = 16$ macro cells, $\beta = 2$ pico BSs in each macro cell, N = 48 BSs and K = 75 users.

In the third experiment, we evaluate the performance of the semi-distributed algorithm AUFP by comparing it with the centralized algorithm *DLSumA* and the distributed algorithm *Max-SNR*. We test these algorithms for the user distribution "Uni-in-cell" with the following parameters: $N_{\rm m} = \{9, 25\}$ macro cells, $\beta = 1$ pico BS per macro cell, $N = \{18, 50\}$ BSs and $K = \{18, 50\}$ users. We show two figures for this experiment. Figure 4 compares the average performance of these methods at different SNR levels. It shows that for both $N_{\rm m} = 9$ and $N_{\rm m} = 25$, *AUFP* significantly outperforms *Max-SNR* in high SNR regimes, and has almost the same performance as *DLSumA* when SNR is higher than 25 dB; however, in low SNR regimes *AUFP* performs worse than *DLSumA*. These facts indicate that the performance of *AUFP* highly depends on the SNR level of the system.

Besides the average performance, we are also interested in the distribution of the obtained min-SINR. In Figure 5 we plot the CDF (Cumulative Distribution Function) of the min-SINR of these methods for the case $N_m = 9$, SNR = 15dB. This plot is obtained through 5000 Monte Carlo runs. For less than 5% of the runs, the achieved min-SINR is higher than 3; we set the min-SINR values of these cases to 3 in order to make the figure more readable. Figure 5 shows that *AUFP* and *DLSumA* achieve exactly the same performance when the min-SINR is higher than 1. This phenomenon matches our theoretical results that both *AUFP* and *DLSumA* achieve γ^* , the global optimal value of (P), as long as $\gamma^* \ge 1$. We also find that *max-SNR* rarely achieves a min-SINR value that is higher than 1. This phenomenon may be explained as follows: *max-SNR* usually associates 2 or more users to one BS, in which case the achieved min-SINR must be smaller than 1 according to Proposition 3.

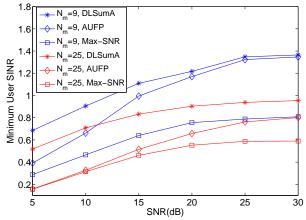


Fig. 4. Comparison of the minimum user SINR achieved by *DLSumA*, *AUFP* and *Max-SNR*. $N_{\rm m} = \{9, 25\}$ macro cells, $\beta = 1$ pico BS in each macro cell, $N = \{18, 50\}$ BSs and K = N users.

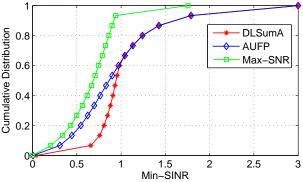


Fig. 5. CDFs (Cumulative Distribution Function) of the min-SINR achieved by *DLSumA*, *AUFP* and *Max-SNR*. SNR = 15dB, $N_{\rm m} = 9$ macro cells, $\beta = 1$ pico BS in each macro cell, N = 18 BSs and K = 18 users.

VI. CONCLUDING REMARKS

In this paper, we systematically investigate the max-min fairness problem by joint BS association and power allocation in a downlink cellular network. We consider two specific types of BS association strategies, analyze their computational complexity, and design efficient algorithms. In particular, we show that for the general case where one BS can serve multiple users, the problem is NP hard. We propose a fixed point algorithm to compute an upper bound of the optimal value, as well as a two-stage fixed point algorithm to solve the original problem, which computes a lower bound. The proposed bounds can be used to evaluate other algorithms, such as the traditional approach that determines BS association based on the maximum receive SINR. We further show that the problem of finding a one-to-one matching between users and BSs is still NP-hard in general, but becomes polynomial time solvable after adding certain SINR constraints. We propose to use the auction algorithm to compute the user-BS matching in this case. One future direction is to solve the problem with multiple time/frequency slots by joint BS association, power control and scheduling. Another interesting direction is to combine BS association with SDNs (Software Defined Networking) [26], [27].

APPENDIX

A. NP Hardness Proof of Theorem 1

Theorem 1 is proved based on a polynomial time transformation from the 3-SAT problem, which is a known NP-complete problem [28]. The 3-SAT problem is described as follows. Given a conjuctive formula $S = C_1 \land \cdots \land C_M$ defined on T Boolean variables $X_1 \cdots, X_T$, where $C_m = Y_1 \lor Y_2 \lor Y_3$ with $Y_i \in \{X_1, \cdots, X_T, \overline{X}_1, \cdots, \overline{X}_T\}$, the problem is to check whether S is satisfiable, i.e. whether there exists a truth assignment for the Boolean variables such that all clauses C_m are satisfied.

Given any formula S with M disjunctive clauses and T variables, we construct an instance of multiple BS multi-user network with M + 2T BSs and M + 2T users. Let $\pi(C_m)$ denote the set of terms consisting clause C_m , i.e., if $C_m = \bar{X}_1 \vee \bar{X}_2 \vee X_4$, then $\pi(C_m) = \{\bar{X}_1, \bar{X}_2, X_4\}$. In the constructed network, we let $\sigma_k^2 = 1$, $\bar{p}_n = 1$, for all k, n. To illustrate the idea of construction, for one clause $C_m = X_1 \vee \bar{X}_2 \vee X_3$, the constructed subnetwork is shown in Fig. 6. In general, we construct one *clause user* c_m and one *clause BS* C_m for each clause C_m ; we construct 2 variable users \bar{x}_t , x_t and 2 variable BSs \bar{X}_t , X_t for each variable X_t . The channel gains are set as follows:

$$h_{C_m,q} = \begin{cases} \frac{2\sqrt{7}+1}{3}, & \text{if } q = c_m, \\ 0, & \text{otherwise.} \end{cases}$$
(26)

$$h_{X_{t,q}} = \begin{cases} 2, & \text{if } q = x_t, \\ 1, & \text{if } q = \bar{x}_t, \\ 1, & \text{if } q = c_m, \text{ and } X_t \in \pi(C_m), \\ 0, & \text{otherwise.} \end{cases}$$
(27)

$$h_{\bar{X}_{t,q}} = \begin{cases} 1, & \text{if } q = x_t, \\ 2, & \text{if } q = \bar{x}_t, \\ 1, & \text{if } q = c_m, \text{ and } \bar{X}_t \in \pi(C_m), \\ 0, & \text{otherwise.} \end{cases}$$
(28)

Note that the clause BS C_m has nonzero channels only to the clause users c_m ; the variable BS X_t (or X_t) has nonzero channels only to the variable users x_t , \bar{x}_t , and the clause users corresponding to the clauses containing variable X_t or \bar{X}_t . As a result, a clause user c_m can only be associated with its corresponding clause BS C_m or the variable BS Y that satisfies $Y \in \pi(C_m)$ (e.g. in Fig. 6, c_m can only be associated with clause BS C_m or variable BS X_1, \bar{X}_2, X_3). A variable user x_t (or \bar{x}_t) can only be associated with BS X_t or \bar{X}_t .

For each $t \in \{1, ..., T\}$, let Γ_t denote the subnetwork that consists of BSs X_t , \bar{X}_t and users x_t , \bar{x}_t (see Fig. 7). Let $\{(Y_{t1}, x_t), (Y_{t2}, \bar{x}_t)\}$ denote the user-BS association that user x_t is associated with BS Y_{t1} and user \bar{x}_t is associated with BS Y_{t2} , where $Y_{t1}, Y_{t2} \in \{X_t, \bar{X}_t\}$. Clearly there are four possible user-BS associations for this subnetwork:

Configuration 1 : { $(X_t, x_t), (\bar{X}_t, \bar{x}_t)$ }; Configuration 2 : { $(X_t, \bar{x}_t), (\bar{X}_t, x_t)$ }; Configuration 3(X_t serves both) : { $(X_t, x_t), (X_t, \bar{x}_t)$ }; Configuration 4(\bar{X}_t serves both) : { $(\bar{X}_t, x_t), (\bar{X}_t, \bar{x}_t)$ };

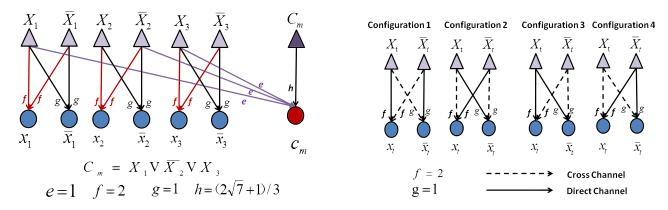


Fig. 6. Construction of the network for clause $C_m = X_1 \vee \overline{X}_2 \vee X_3$.

Fig. 7. Four possible user-BS association among BSs X_t , \bar{X}_t and users x_t , \bar{x}_t .

The following Lemma 2 characterizes the max-min solution of Γ_t . This result implies that an *upper* bound on the min-SINR of the entire network constructed above is $\gamma^* = (\sqrt{7}-1)/3$. The proof of Lemma 2 is given at the end of this Appendix.

Lemma 2: The optimal min-SINR of the subnetwork Γ_t is $\gamma^* = (\sqrt{7} - 1)/3 \approx 0.5486$. This min-SINR is achieved either in configuration 1 with power $p_{X_t}(1) = (\sqrt{7} - 1)/2 \approx 0.8229, p_{\bar{X}_t}(1) = 1$, or in configuration 2 with $p_{X_t}(2) = 1, p_{\bar{X}_t}(2) = (\sqrt{7} - 1)/2 \approx 0.8229$.

In the following, we will show that an instance of 3-SAT is satisfiable if and only if the corresponding network we constructed achieves the min-SINR $\gamma^* = (\sqrt{7} - 1)/3 \approx 0.5486$.

We first prove the "only if" direction. Suppose a formula S is satisfiable, we need to prove that the min-SINR of the corresponding network is γ^* . Suppose $(X_1, \ldots, X_T) = (s_1, \ldots, s_T)$ is a truth assignment that satisfies all clauses. If $s_t = 1$, let the subnetwork Γ_t choose configuration 1, and use power $p_{X_t} = (\sqrt{7} - 1)/2$, $p_{\bar{X}_t} = 1$ to transmit; otherwise, let Γ_t choose configuration 2, and use power $p_{X_t} = (\sqrt{7} - 1)/2$ to transmit. Note that by our construction, $p_Y = (\sqrt{7} - 1)/2$ if $Y \in \{X_t, \bar{X}_t\}$ evaluates to 1. According to Lemma 2, the min-SINR of Γ_t is $\gamma^* = (\sqrt{7} - 1)/3$.

For each $m \in \{1, \ldots, M\}$, we associate user c_m to BS C_m , and let BS C_m transmit with maximum power 1. We prove that the SINR of user C_m is at least $\gamma^* = (\sqrt{7}-1)/3$. Suppose $C_m = Y_1 \vee Y_2 \vee Y_3$ with $Y_i \in \{X_1, \cdots, X_T, \overline{X}_1, \cdots, \overline{X}_T\}$. Since the clause C_m is satisfied, there must exist a term $Y \in \pi(C_m)$ that evaluates to 1; without loss of generality, assume Y_1 evaluates to 1. As mentioned earlier, $p_{Y_1} = (\sqrt{7}-1)/2$, and $p_{Y_2}, p_{Y_3} \leq 1$. By our construction, only the three BSs Y_1, Y_2, Y_3 have interference to the clause user c_m , thus the aggregated interference at user c_m is upper bounded as follows:

$$\sum_{i=1}^{3} h_{Y_i c_m} p_{Y_i} = \sum_{i=1}^{3} p_{Y_i} \le (\sqrt{7} + 3)/2.$$

Consequently, the SINR of user c_m is lower bounded as:

$$\gamma_{c_m} = \frac{1 \times h_{C_m, c_m}}{1 + \sum_{i=1}^3 h_{Y_i c_m} p_{Y_i}} \ge \frac{2\sqrt{7} + 1}{3(1 + \frac{\sqrt{7} + 3}{2})} = \frac{\sqrt{7} - 1}{3}.$$

Therefore, each user in the network achieves an SINR that is at least $\gamma^* = (\sqrt{7} - 1)/3$. Since γ^* is also an upper bound of the optimal min-SINR, we conclude that γ^* is exactly the optimal min-SINR of the network.

We then show the reverse direction. Suppose that the network we constructed achieves a min-SINR $\gamma^* = (\sqrt{7} - 1)/3$, we prove that the formula S is satisfiable. To achieve a min-SINR γ^* , each subnetwork Γ_t must choose either configuration 1 or configuration 2 to transmit, and $\{p_{X_t}, p_{\bar{X}_t}\} = \{1, (\sqrt{7} - 1)/2\}$. Note that the variable BSs X_t, \bar{X}_t cannot serve any clause user c_m , otherwise the min-SINR of Γ_t will be strictly les than γ^* ; thus each clause user c_m must be associated with the clause BS C_m . Define a truth

assignment $(X_1, \ldots, X_T) = (s_1, \ldots, s_T)$ as follows:

$$s_t = \begin{cases} 1, & \text{if } p_{X_t} = \frac{\sqrt{7} - 1}{2}, \\ 0, & \text{else} \end{cases}.$$
(29)

We claim that each clause $C_m = Y_1 \vee Y_2 \vee Y_3$ is satisfied under this truth assignment. In fact, since the SINR of clause user c_m is at least γ^* , the total interference generated by the variable users Y_1, Y_2, Y_3 is at most $\frac{1 \times h_{C_m,c_m}}{\gamma^*} - 1 = 2 + (\sqrt{7} - 1)/2$. Thus at least one variable BS Y_i transmits with power strictly less than one. According to (29), Y_i must evaluate to 1, thus C_m is satisfied. Q.E.D.

Proof of Lemma 2: The max-min fairness solution for the four configurations can be computed explicitly using results in [29], [30] or [21]. Let f = 2, g = 1. For configuration 1, the max-min fairness problem is

$$\max_{p_{X_t}, p_{\bar{X}_t}} \min\left\{\frac{p_{X_t}f}{1 + p_{\bar{X}_t}f}, \frac{p_{\bar{X}_t}g}{1 + p_{X_t}g}\right\},$$
s.t. $0 \le p_{X_t} \le 1, 0 \le p_{\bar{X}_t} \le 1.$
(30)

Define $F \triangleq \begin{bmatrix} 0 & f/f \\ g/g & 0 \end{bmatrix} = \begin{bmatrix} 0 & 1 \\ 1 & 0 \end{bmatrix}$ that consists of cross-link channel gains scaled by direct-link channel gains, and define scaled noise power vector $v \triangleq (1/f, 1/g)$. Let $\rho(A)$ denote the largest eigenvalue of A,

gains, and define scaled noise power vector $v \equiv (1/f, 1/g)$. Let $\rho(A)$ denote the largest eigenvalue of A, and define $e_1 = (1, 0), e_2 = (0, 1)$. By [30, Theorem 9] or [21, Theorem 2], the optimal min-SINR of configuration 1 is given by

$$\gamma(1) = \frac{1}{\rho(F + ve_i^T)},$$
where $i = \arg \min_{j \in \{1,2\}} \frac{1}{\rho(F(1) + ve_j^T)},$
(31)

and the optimal power vector $(p_{X_t}(1), p_{\bar{X}_t}(1))$ is the eigenvector corresponding to the largest eigenvalue of $F + ve_i^T$. It is easy to verify that since f > g, we have i = 2, $\gamma(1) = \frac{2}{1/g + \sqrt{1/g^2 + 4(1+1/f)}} = \frac{\sqrt{7}-1}{3}$, and $p_{X_t}(1) = 1/\gamma(1) - 1/g = (\sqrt{7}-1)/2 \approx 0.8229, p_{\bar{X}_t}(1) = 1$.

Similarly, the optimal min-SINR of configuration 2 is $\gamma(2) = (\sqrt{7} - 1)/3$, and the optimal power $p_{X_t}(2) = 1, p_{\bar{X}_t}(2) = (\sqrt{7} - 1)/2 \approx 0.8229$.

For configuration 3, the max-min fairness problem is

W

$$\max_{p_{x_t}, p_{\bar{x}_t}} \min\left\{ \frac{p_{x_t} f}{1 + p_{\bar{x}_t} f}, \frac{p_{\bar{x}_t} g}{1 + p_{x_t} g} \right\},$$
s.t. $p_{x_t} + p_{\bar{x}_t} \le 1,$
(32)

where p_{x_t} and $p_{\bar{x}_t}$ are the power of BS X_t used to serve user x_t and \bar{x}_t respectively. Problem (32) has the same channel gain matrix $F = \begin{bmatrix} 0 & 1 \\ 1 & 0 \end{bmatrix}$ as (30), but the difference is that (32) has a sum power constraint. According to [30, Theorem 7], the optimal min-SINR of configuration 3 is

$$\gamma(3) = \frac{1}{\rho(F(1) + ve_1^T + ve_2^T)} = \frac{1}{1/f + 1/g + 1} = 0.4.$$

Similarly, the optimal min-SINR of configuration 4 is $\gamma(4) = 0.4$.

Combining the results above, the optimal min-SINR of the subnetwork Γ_t is

$$\gamma^* = \max_{1 \le i \le 4} \gamma(i) = \gamma(1) = \frac{\sqrt{7} - 1}{3},$$

and γ^* is achieved either in configuration 1 with power $p_{X_t}(1) = (\sqrt{7} - 1)/2, p_{\bar{X}_t}(1) = 1$, or in configuration 2 with $p_{X_t}(2) = 1, p_{\bar{X}_t}(2) = (\sqrt{7} - 1)/2$.

B. Proof of Proposition 3

Define $\Omega_n = \{k \mid a_k = n\}$, then we need to prove $\max_n |\Omega_n| \leq m$. Assume the contrary, that $\max_n |\Omega_n| > m + 1$. Without loss of generality, suppose $|\Omega_1| = \max_n |\Omega_n|$, and $\{1, \ldots, m + 1\} \subseteq \Omega_1$. Since the min-SINR is no less than 1/m, we have

$$\operatorname{SINR}_{k} = \frac{p_{k}g_{a_{k}k}}{\sigma_{k}^{2} + \sum_{j \neq k} p_{j}g_{a_{j}k}} \ge \frac{1}{m}, \quad \forall \ k$$
$$\Rightarrow p_{k}g_{a_{k}k} \ge \frac{\sigma_{k}^{2} + \sum_{j \neq k} p_{j}g_{a_{j}k}}{m}, \quad \forall \ k.$$

For $k \in \Omega_1$, we have $a_k = 1$, thus

=

$$p_{k}g_{1k} > \frac{\sum_{j \neq k, 1 \leq j \leq m+1} p_{j}g_{1k}}{m}, \quad k = 1, \dots, m+1.$$

$$\implies p_{k} > \frac{\sum_{j \neq k, 1 \leq j \leq m+1} p_{j}}{m}, \quad k = 1, \dots, m+1.$$
(33)

Without loss of generality, assume $p_1 = \min_{1 \le k \le m+1} p_k$. This implies $p_1 \le (\sum_{j=2}^{m+1} p_j)/m$, which contradicts (33). Q.E.D.

C. Proof of Lemma 1

Without loss of generality, assume $a_k^* = k, k = 1, ..., K$. Since a^* is feasible, there exists a power vector p such that $\frac{p_k g_{a_k^*k}}{\sigma_k^2 + \sum_{j \neq k} p_j g_{a_j^*k}} \ge 1, \forall k$. Therefore, we have

$$p_k g_{kk} > \sum_{j \neq k} p_j g_{jk}, k = 1, \dots, K.$$
 (34)

Consider any assignment $a = (a_1, \ldots, a_K) \neq a^*$. If $a_k \neq k$, from (34) it follows that $p_k g_{kk} > p_{a_k} g_{a_kk}$; if $a_k = k$, we have $p_k g_{kk} = p_{a_k} g_{a_kk}$. Combining the two cases, we obtain

$$p_k g_{kk} \ge p_{a_k} g_{a_k k}, \forall k. \tag{35}$$

The equality holds if and only if $a_k = k$. Since there exists some j s.t. $a_j \neq j$, inequality (35) is strict for k = j.

Multiplying (35) for k = 1, ..., K, we have

$$\Pi_{k=1}^{K}(p_{k}g_{kk}) > \Pi_{k=1}^{K}(p_{a_{k}}g_{a_{k}k}).$$
(36)

Note that $\Pi_{k=1}^{K} p_{k} = \Pi_{k=1}^{K} p_{a_{k}} > 0$, thus

$$\Pi_{k=1}^{K} g_{kk} > \Pi_{k=1}^{K} g_{a_k k}.$$
(37)

Taking logarithm of both sides, we get

for

$$\sum_{k=1}^{K} \log(g_{kk}) > \sum_{k=1}^{K} \log(g_{a_kk}),$$
(38)
any permutation $\boldsymbol{a} = (a_1, \dots, a_K) \neq \boldsymbol{a}^*.$

The inequality (38) implies that $a^* = (1, ..., K)$ is the unique optimal solution to the assignment problem with gains $\{\log(g_{ij})\}$, thus Lemma 1 is proved. Q.E.D.

D. Proof of Proposition 4

We first prove the following claim.

Claim 1: Consider a network with an equal number of BSs and users, i.e. K = N, and equal noise power $\sigma_k^2 = \sigma^2$. Suppose the optimal objective value of (P) is γ^* . If $\gamma^* \ge 1$, then both algorithms DLSum and DLSumA achieve γ^* .

Proof: Suppose the optimal value of the sum power constrained problem P_{sum} is γ_{sum} , then $\gamma_{sum} \ge \gamma^* \ge 1$. By the same argument of Lemma 1 we can show that a^{UL} (corresponding to γ_{sum}) must be the unique solution to the assignment problem with gains $\{\log g_{ij}\}$. According to Lemma 1, a^{UL} must be the optimal BS association for problem (P). Since Stage 2 of *DLSum* solves problem (P) with fixed association a^{UL} to global optima, *DLSum* achieves γ^* .

Next we consider the algorithm *DLSumA*. The scaling of channel gains in Step 0 does not affect the optimal value of (P), thus without loss of generality we just assume $\bar{p}_n = \bar{p}_{max}$. Under this assumption, in Step 0 we just scale each channel gain by 1, then Step 1 and Step 2 of *DLSumA* are the same as *DLSum*. We have proved that $(\boldsymbol{p}^{DL}, \boldsymbol{a}^{UL})$ computed in Step 1-2 (i.e. by *DLSum*) is an optimal solution to problem (P). In Step 3, the problem with the new sum power constraint $P_{sum}^{UL}(g_{nk}, p_n^{DL})$ still has an optimal value that is no less than 1 since

$$\begin{aligned} val(\mathbf{P}_{\text{sum}}^{\text{UL}}(g_{nk}, p_n^{\text{DL}})) &= val(\mathbf{P}_{\text{sum}}(g_{nk}, p_n^{\text{DL}})) & (Proposition1) \\ &\geq val(\mathbf{P}(g_{nk}, p_n^{\text{DL}})) & (P_{\text{sum}}^{\text{UL}}(g_{nk}, p_n^{\text{DL}}) \text{ is a relaxed version of } P(g_{nk}, p_n^{\text{DL}})) \\ &= val(\mathbf{P}(g_{nk}, \bar{p}_{\max})) & ((\boldsymbol{p}^{\text{DL}}, \boldsymbol{a}^{\text{UL}}) \text{ computed by } DLSum \text{ is optimal to } (\mathbf{P})) \\ &= \gamma^* \geq 1. \end{aligned}$$

Again, by the same argument of Lemma 1 we can show that \hat{a}^{UL} , the optimal BS association of the new problem $P_{\text{sum}}^{\text{UL}}(g_{nk}, p_n^{\text{DL}})$, is still the unique solution to the assignment problem with gains $\{\log g_{ij}\}$. Since Step 4 of *DLSum* solves problem (P) with fixed association \hat{a}^{UL} to global optima, we conclude that *DLSumA* achieves γ^* . Q.E.D.

To finish the proof of Proposition 4, suppose the min-SINR achieved by *DLSum* is γ^{DL} . If $\gamma^{\text{DL}} \ge 1$, we infer that $\gamma^* \ge 1$ since the optimal min-SINR γ^* must be no less than the achievable min-SINR. If $\gamma^* \ge 1$, according to Claim 1, $\gamma^{\text{DL}} = \gamma^* \ge 1$. Thus we have proved that $\gamma^{\text{DL}} \ge 1$ if and only if $\gamma^* \ge 1$, i.e. (23). Combining (23) and Claim 1 immediately leads to (24).

E. Proof of Proposition 2

Denote

$$\bar{p}_{\text{sum}} \triangleq \|\bar{\boldsymbol{p}}\|_{1},\tag{39}$$

then the power constraint of (P_{sum}^{UL}) becomes

$$\sum_{k} p_k \le \bar{p}_{\text{sum}}.$$
(40)

Lemma 3: Suppose (p^*, a^*) is an optimal solution to problem (P_{sum}^{UL}) (i.e. (8)), then p^* satisfies the following equation:

$$\boldsymbol{p}^* = \frac{T(\boldsymbol{p}^*)}{\|\boldsymbol{T}(\boldsymbol{p}^*)\|_1} \bar{p}_{\text{sum}},\tag{41}$$

or equivalently,

$$p^* = \frac{T(p^*)}{\|T(p^*)\|_{s}},$$
(42)

where the scaled ℓ_1 norm $\|\cdot\|_s$ is defined as

$$\|\boldsymbol{x}\|_s = \frac{\|\boldsymbol{x}\|_1}{\bar{p}_{\mathrm{sum}}}.$$

Proof of Lemma 3: For a given power allocation p^* , the optimal BS association is $a_k^* = A_k(p^*) = \arg \min_n T_k^{(n)}(p^*)$. Therefore, the SINR of user k at optimality is

$$\operatorname{SINR}_{k}^{*} = \frac{p_{k}^{*}}{T_{k}^{(a_{k}^{*})}(\boldsymbol{p}^{*})} = \frac{p_{k}^{*}}{\min_{n} T_{k}^{(n)}(\boldsymbol{p}^{*})} = \frac{p_{k}^{*}}{T_{k}(\boldsymbol{p}^{*})}.$$
(43)

Let γ^* denote the optimal value $\min_k \text{SINR}_k^*$, then we have

$$\operatorname{SINR}_{k}^{*} = \gamma^{*}, \quad \forall \ k.$$
 (44)

In fact, if $\text{SINR}_{j}^{*} > \gamma^{*}$ for some j, then we can reduce the power of user j so that SINR_{j} decreases and all other SINR_{k} increase, yielding a minimum SINR that is higher than γ^{*} . This contradicts the optimality of γ^{*} , thus (44) is proved.

According to (43) and (44), we have

$$\gamma^* T_k(\boldsymbol{p}^*) = p_k^*, \quad \forall \ k. \tag{45}$$

Next, we show that the maximum sum power is achieved at optimality, i.e.

$$\sum_{k} p_k^* = \bar{p}_{\text{sum}}.$$
(46)

Assume $\mu = \frac{\sum_k p_k^*}{\bar{p}_{sum}} < 1$. Define a new power vector $\boldsymbol{p} = \boldsymbol{p}^*/\mu$, then \boldsymbol{p} satisfies the power constraints $\sum_k p_k^* = \bar{p}_{sum}$. The SINR of user k achieved by $(\boldsymbol{p}, \boldsymbol{a}^*)$ is

$$\operatorname{SINR}_{k} = \frac{p_{k}}{T_{k}^{(a_{k}^{*})}(\boldsymbol{p})} = \frac{p_{k}^{*}}{\mu T_{k}^{(a_{k}^{*})}(\boldsymbol{p}^{*}/\mu)} > \frac{p_{k}^{*}}{T_{k}^{(a_{k}^{*})}(\boldsymbol{p}^{*})} = \operatorname{SINR}_{k}^{*}, \tag{47}$$

which contradicts the optimality of (p^*, a^*) ; therefore, (46) is proved. The inequality in (47) is due to the fact that for any k, n, p and $0 < \mu < 1$,

$$\mu T_k^{(n)}(\boldsymbol{p}/\mu) = \mu \frac{\delta_n^2 + \sum_{j \neq k} g_{nj} p_j / \mu}{g_{nk}} = \frac{\mu \delta_n^2 + \sum_{j \neq k} g_{nj} p_j}{g_{nk}} < \frac{\delta_n^2 + \sum_{j \neq k} g_{nj} p_j}{g_{nk}} = T_k^{(n)}(\boldsymbol{p}).$$

Plugging (45) into (46), we obtain

$$\sum_{k} \gamma^* T_k(\boldsymbol{p}^*) = \bar{p}_{\text{sum}} \Longrightarrow \gamma^* = \frac{\bar{p}_{\text{sum}}}{\sum_k T_k(\boldsymbol{p}^*)} = \frac{\bar{p}_{\text{sum}}}{\|T(\boldsymbol{p}^*)\|_1}.$$
(48)

Plugging (48) into (45), we obtain

$$p_k^* = \frac{p_{\text{sum}}}{\|T(\boldsymbol{p}^*)\|_1} T_k(\boldsymbol{p}^*),$$

i.e. (41). Q.E.D.

By definition (10), the mapping $T(\mathbf{p}) = (T_1(\mathbf{p}), \ldots, T_K(\mathbf{p})) : \mathbb{R}_+^K \to \mathbb{R}_+^K$ is the pointwise minimum of affine linear mappings $T^{(n)}(\mathbf{p}) = (T_1^{(n)}(\mathbf{p}), \ldots, T_K^{(n)}(\mathbf{p}))$, for $n = 1, \ldots, N$. It follows that T is a concave mapping (i.e. each component function of T is a concave function). According to the concave Perron-Frobenius theory [31, Theorem 1], (42) has a unique fixed point, denoted as \mathbf{p}^{UL} , and the sequence $\{\mathbf{p}(t)\}$ generated by *ULSum* converges to \mathbf{p}^{UL} . According to Lemma 3, any optimal power vector of problem $(\mathbb{P}_{\text{sum}}^{\text{UL}})$ is a fixed point of (41), thus problem $(\mathbb{P}_{\text{sum}}^{\text{UL}})$ has a unique optimal power vector \mathbf{p}^{UL} and $\{\mathbf{p}(t)\}$ converges to \mathbf{p}^{UL} .

To show the geometric convergence, we define

$$U \triangleq \{ \boldsymbol{p} \mid \| \boldsymbol{p} \|_{s} = 1 \} = \{ \boldsymbol{p} \mid \| \boldsymbol{p} \|_{1} = \bar{p}_{sum} \}.$$
(49)

Then we have

$$\frac{\delta_n^2}{g_{nk}} \le T_k^{(n)}(\boldsymbol{p}) = \frac{\delta_n^2 + \sum_{j \neq k} g_{nj} p_j}{g_{nk}} \le \frac{\delta_n^2 + \bar{p}_{\text{sum}} \max_j g_{nj}}{g_{nk}}, \forall \ \boldsymbol{p} \in U.$$

Therefore,

$$A_k \le T_k(\boldsymbol{p}) \le B_k, \quad \forall \ \boldsymbol{p} \in U,$$
(50)

where

$$A_k \triangleq \min_n \frac{\delta_n^2}{g_{nk}} > 0, \quad B_k \triangleq \min_n \frac{\delta_n^2 + \bar{p}_{\text{sum}} \max_j g_{nj}}{g_{nk}}.$$
(51)

are both constants that only depend on the problem data. For two vectors x, y, we denote $x \ge y$ if $x_k \ge y_k, \forall k$. Define

$$\kappa = 1 - \min_{k} \frac{A_k}{B_k} \in (0, 1) \tag{52}$$

and

$$\boldsymbol{e}=(B_1,\ldots,B_K)>0.$$

Then (50) implies

$$(1-\kappa)\boldsymbol{e} \le T(\boldsymbol{p}) \le \boldsymbol{e}, \quad \forall \ \boldsymbol{p} \in U.$$
 (53)

According to the concave Perron-Frobenius theory [32, Lemma 3, Theorem], if T is a concave mapping and satisfies (53), then the fixed point algorithm *ULSum* converges geometrically at the rate κ .

We then prove the convergence to the optimal BS association set \mathcal{A}^{UL} by contradiction. Assume the contrary, that there exists an infinite sequence $a(t_i), i = 1, 2, ...$ such that

$$a(t_i) \notin \mathcal{A}^{\mathrm{UL}}.\tag{54}$$

Define $f_k(\boldsymbol{p}, \boldsymbol{a})$ as the function that maps a power vector \boldsymbol{p} and a BS association \boldsymbol{a} into the corresponding SINR of user k, k = 1, 2, ..., K. Note that f_k is a continuous function of \boldsymbol{p} . The algorithm *ULSum* generates a sequence $(\boldsymbol{p}(t), \boldsymbol{a}(t))$ that $f_k(\boldsymbol{p}(t), \boldsymbol{a}(t)) \longrightarrow \gamma^*, k = 1, ..., K$. Since $\boldsymbol{p}(t) \longrightarrow \boldsymbol{p}^{\text{UL}}$ and f_k is continuous over \boldsymbol{p} , we have

$$f_k(\boldsymbol{p}^{\mathrm{UL}}, \boldsymbol{a}(t)) \longrightarrow \gamma^*, \ t \longrightarrow \infty.$$
 (55)

Note that $\mathcal{A}^{\text{UL}} = \{ \boldsymbol{a} \mid f_k(\boldsymbol{p}^{\text{UL}}, \boldsymbol{a}) = \gamma^* \}$. Denote $(\mathcal{A}^{\text{UL}})^c$ as the complement of \mathcal{A}^{UL} , i.e. $(\mathcal{A}^{\text{UL}})^c$ is the set of BS associations that are not in \mathcal{A}^{UL} . Each $\boldsymbol{a} \in (\mathcal{A}^{\text{UL}})^c$ corresponds to an SINR value $f_k(\boldsymbol{p}^{\text{UL}}, \boldsymbol{a})$ that is strictly less than γ^* , and there are a finite number of BS associations in the set $(\mathcal{A}^{\text{UL}})^c$. Thus all these SINR values are bounded above by a constant that is strictly less than γ^* , i.e.

$$\gamma^{c} \triangleq \max_{\boldsymbol{a} \in (\mathcal{A}^{\mathrm{UL}})^{c}} f_{k}(\boldsymbol{p}^{\mathrm{UL}}, \boldsymbol{a}) < \gamma^{*}.$$
(56)

According to (54) and (56), we have $f_k(\boldsymbol{p}^{\text{UL}}, \boldsymbol{a}(t_i)) \leq \gamma^c < \gamma^*, \forall i$, which contradicts (55).

REFERENCES

- [1] R. Sun, M. Hong, and Z.-Q. Luo, "Optimal joint base station assignment and power allocation in a cellular network," in *Int. Workshop on Signal Process. Advances in Wireless Commun. (SPAWC)*, 2012, pp. 234–238.
- [2] J. Andrews, "Seven ways that HetNets are a cellular paradigm shift," *IEEE Communications Mag.*, vol. 51, no. 3, pp. 136–144, Mar. 2013.
- [3] A. Khandekar, N. Bhushan, T. Ji, and V. Vanghi, "LTE-Advanced: Heterogeneous networks," in European Wireless Conf. (EW), 2010.
- [4] R. D. Yates and C.-Y. Huang, "Integrated power control and base station assignment," *IEEE Trans. Veh. Technol.*, vol. 44, no. 3, pp. 638–644, 1995.
- [5] S. V. Hanly, "An algorithm for combined cell-site selection and power control to maximize cellular spread spectrum capacity," *IEEE J. Sel. Areas Commun.*, vol. 13, no. 7, pp. 1332–1340, 1995.
- [6] R. Yates, "A framework for uplink power control in cellular radio systems," *IEEE J. Sel. Areas Commun.*, vol. 13, no. 7, pp. 1341–1347, 1995.
- [7] F. Rashid-Farrokhi, K. J. R. Liu, and L. Tassiulas, "Downlink power control and base station assignment," *IEEE Commun. Lett.*, vol. 1, no. 4, pp. 102–104, 1997.
- [8] F. Rashid-Farrokhi, L. Tassiulas, and K. J. R. Liu, "Joint optimal power control and beamforming in wireless networks using antenna arrays," *IEEE Trans. Commun.*, vol. 46, no. 10, pp. 1313–1324, 1998.
- [9] G. Scutari S. Sardellitti and S. Barbarossa, "Joint cell selection and MIMO precoding in heterogeneous networks via successive convex approximation," 2013, submitted for publication.

- [10] R. Madan, J. Borran, A. Sampath, N. Bhushan, A. Khandekar, and T. Ji, "Cell association and interference coordination in heterogeneous LTE-A cellular networks," *IEEE J. Sel. Areas Commun.*, vol. 28, no. 9, pp. 1479–1489, 2010.
- [11] Q. Kuang, J. Speidel, and H. Droste, "Joint base-station association, channel assignment, beamforming and power control in heterogeneous networks," in Proc. IEEE 75th Veh. Technol. Conf. (VTC Spring), 2012, pp. 1–5.
- [12] M. Hong and Z.-Q. Luo, "Joint linear precoder optimization and base station selection for an uplink mimo network: A game theoretic approach," in Proc. IEEE Int. Conf. Acoust., Speech, Signal Process. (ICASSP), 2012, pp. 2941–2944.
- [13] L. Smolyar, I. Bergel, and H. Messer, "Unified approach to joint power allocation and base assignment in nonorthogonal networks," *IEEE Trans. Veh. Technol.*, vol. 58, no. 8, pp. 4576–4586, 2009.
- [14] M. Hong, R. Sun, H. Baligh, and Z.-Q. Luo, "Joint base station clustering and beamformer design for partial coordinated transmission in heterogeneous networks," *IEEE J. Sel. Areas Commun.*, vol. 31, no. 2, pp. 226–240, 2013.
- [15] Q. Ye, B. Rong, Y. Chen, M. Al-Shalash, C. Caramanis, and J. Andrews, "User association for load balancing in heterogeneous cellular networks," *IEEE Trans. Wireless Commun.*, 2012.
- [16] R. Sun, H. Baligh, and Z.-Q. Luo, "Long-term transmit point association for coordinated multipoint transmission by stochastic optimization," in *Int. Workshop on Signal Process. Advances in Wireless Commun. (SPAWC)*, 2013, pp. 330–334.
- [17] M. Sanjabi, M. Razaviyayn, and Z.-Q. Luo, "Optimal joint base station assignment and downlink beamforming for heterogeneous networks," in Proc. IEEE Int. Conf. Acoust., Speech, Signal Process. (ICASSP), 2012, pp. 2821–2824.
- [18] R. Sun and Z.-Q. Luo, "Globally optimal joint uplink base station association and power control for max-min fairness," in *Proc. IEEE Int. Conf. Acoust., Speech, Signal Process. (ICASSP).*
- [19] Z.-Q. Luo and S. Zhang, "Dynamic spectrum management: Complexity and duality," IEEE J. Sel. Areas Commun., vol. 2, no. 1, pp. 57–73, 2008.
- [20] D. P. Bertsekas, "Auction algorithms for network flow problems: A tutorial introduction," *Computational Optimization and Applications*, vol. 1, no. 1, pp. 7–66, 1992.
- [21] C. W. Tan, M. Chiang, and R. Srikant, "Fast algorithms and performance bounds for sum rate maximization in wireless networks," in *Proc. IEEE INFOCOM*, 2009, pp. 1350–1358.
- [22] Martin Schubert and Holger Boche, "Solution of the multiuser downlink beamforming problem with individual sinr constraints," *IEEE Transactions on Vehicular Technology*, vol. 53, no. 1, pp. 18–28, 2004.
- [23] D. Fooladivanda and C. Rosenberg, "Joint resource allocation and user association for heterogeneous wireless cellular networks," *IEEE Trans. Wireless Commun.*, vol. 12, no. 1, pp. 248–257, 2013.
- [24] James Munkres, "Algorithms for the assignment and transportation problems," Journal of the Society for Industrial & Applied Mathematics, vol. 5, no. 1, pp. 32–38, 1957.
- [25] D. P. Bertsekas, "The auction algorithm: A distributed relaxation method for the assignment problem," *Annals of operations research*, vol. 14, no. 1, pp. 105–123, 1988.
- [26] Open Networking Fundation, "Software-defined networking: The new norm for networks," ONF White Paper, 2012.
- [27] W.-C. Liao, M. Hong, H. Farmanbar, X. Li, Z.-Q. Luo, and H. Zhang, "Min flow rate maximization for backhaul constrained heterogeneous wireless network," to appear in IEEE Journal on Selected Areas in Communications, Sep. 2014.
- [28] M. R. Garey and D. S. Johnson, Computers and Intractability: A Guide to the Theory of NP-completeness, WH Freeman and Company, New York, 1979.
- [29] V. D. Blondel, L. Ninove, and P. Van Dooren, "An affine eigenvalue problem on the nonnegative orthant," *Linear Algebra and its Applications*, vol. 404, pp. 69–84, 2005.
- [30] H. Mahdavi-Doost, M. Ebrahimi, and A. K. Khandani, "Characterization of SINR region for interfering links with constrained power," *IEEE Trans. Inf. Theory*, vol. 56, no. 6, pp. 2816–2828, 2010.
- [31] U. Krause, "Concave Perron–Frobenius theory and applications," *Nonlinear Analysis: Theory, Methods & Applications*, vol. 47, no. 3, pp. 1457–1466, 2001.
- [32] U. Krause, "Relative stability for ascending and positively homogeneous operators on Banach spaces," *Journal of Mathematical Analysis and Applications*, vol. 188, no. 1, pp. 182–202, 1994.