Scalable Coordinated Beamforming for Dense Wireless Cooperative Networks

Yuanming Shi, Jun Zhang, and Khaled B. Letaief, *Fellow, IEEE* Dept. of ECE, The Hong Kong University of Science and Technology E-mail: {yshiac, eejzhang, eekhaled}@ust.hk

Abstract-To meet the ever growing demand for both high throughput and uniform coverage in future wireless networks, dense network deployment will be ubiquitous, for which cooperation among the access points is critical. Considering the computational complexity of designing coordinated beamformers for dense networks, low-complexity and suboptimal precoding strategies are often adopted. However, it is not clear how much performance loss will be caused. To enable optimal coordinated beamforming, in this paper, we propose a framework to design a scalable beamforming algorithm based on the alternative direction method of multipliers (ADMM) method. Specifically, we first propose to apply the matrix stuffing technique to transform the original optimization problem to an equivalent ADMM-compliant problem, which is much more efficient than the widely-used modeling framework CVX. We will then propose to use the ADMM algorithm, a.k.a. the operator splitting method, to solve the transformed ADMM-compliant problem efficiently. In particular, the subproblems of the ADMM algorithm at each iteration can be solved with closed-forms and in parallel. Simulation results show that the proposed techniques can result in significant computational efficiency compared to the stateof-the-art interior-point solvers. Furthermore, the simulation results demonstrate that the optimal coordinated beamforming can significantly improve the system performance compared to sub-optimal zero forcing beamforming.

I. INTRODUCTION

The proliferation of smart mobile devices, coupled with new types of wireless applications, has led to an exponential growth of wireless and mobile data traffic. In order to meet the data explosion, many advanced network architectures with dense deployment and coordination among the access points (APs) have been proposed for 5G cellular networks. For instance, in network MIMO systems [1], all the APs are connected through the backhaul links such that the channel state information (CSI) and user data can be shared among the APs. By deploying a large number of APs, a large-scale full cooperative network will be created. In the recently proposed Cloud-RAN [?], [2], all the baseband signal processing is shifted to a single baseband unit (BBU) pool with very powerful computational capability. The centralized signal processing is performed at the BBU pool, to support large-scale cooperative transmission/reception among APs.

With the increasing demand of high capacity, it is critical to design efficient coordinated beamforming to take advantage of the full cooperation in dense networks. Considering the computational complexity, zero-forcing (ZF), regularized zero-forcing (RZF), and maximum ratio transmission (MRT) precoding are often adopted. However, such low-complexity strategies might significantly degrade system performance. The existing works on designing optimal coordinated beamforming either apply the advanced off-the-shelf interior-point solvers like SeDuMi [3] or exploit the problem structures to design the custom solver, e.g., using the uplink-downlink duality theory [4]. Although these algorithms have polynomial time complexity, such second-order methods still are not efficient for the coordinated beamforming problems with a large dimension. For practical implementation, the first-order method ADMM [5] has recently been widely used to solve large-scale optimization problems to modest accuracy within reasonable time. However, most existing works (e.g., [6]) on applying the ADMM algorithms still need to solve convex problems (e.g., semidefinite programming (SDP) problem) for the subproblems at each iteration, though they enjoy the distributed implementation property. Therefore, in order to improve the efficiency of the ADMM algorithm, we need to reduce the computational complexity for solving the subproblems in the ADMM algorithm.

In this paper, we propose a framework to design a scalable optimization algorithm based on the ADMM method to solve the coordinated beamforming problems in dense networks, with the number of cooperating APs as high as 100. By introducing a new variable for each subexpression in the original coordinated beamforming problem based on the Smith form reformulation [7], we transform the original problem into the equivalent ADMM-compliant problem. For any fixed size networks (i.e., given the number of APs and MUs), the structure of the ADMM-compliant problem is fixed. Therefore, we can first generate and store the structure of the ADMMcompliant problem for any network with a fixed size, which can be done offline. For any particular network realization, we only need to copy the parameters of the original problem to the ADMM-compliant problem. A similar idea was presented in [7] for embedded systems, called the *matrix stuffing* technique. Compared to the modeling framework CVX [8], this method only needs to copy the memory and can be much more efficient. We shall propose to use the ADMM method to solve the transformed ADMM-compliant problem. With the special structure of the transformed ADMM-compliant problem, we can solve the subproblems of the corresponding ADMM algorithm at each iteration with closed-forms and in parallel. Simulation results will demonstrate speedups of several orders of magnitude of the proposed techniques for large-scale coordinated beamforming over the state-of-theart interior-point solvers. Furthermore, simulation results will

show that the optimal coordinated beamforming outperforms zero forcing beamforming significantly.

II. COORDINATED BEAMFORMING FOR MAXIMIZING THE MINIMUM NETWORK-WIDE ACHIEVABLE RATE

Consider a cellular network with L access points (APs), where the *l*-th AP is equipped with N_l antennas, and with K single-antenna mobile users (MUs). We mainly consider the full cooperative networks, though the algorithms proposed in this paper can be easily extended to other kinds of cooperation strategies. The critical question is how to take full advantage of the cooperation with scalable and efficient coordinated beamforming algorithms instead of simply adopting the suboptimal strategies such as zero-forcing beamforming. In this paper, we mainly focus on maximizing the minimum network-wide achievable rate. This problem is formulated as the following max-min fairness optimization problem with per-AP transmit power constraints:

$$\begin{array}{ll} \underset{\mathbf{v}}{\operatorname{maximize}} & \left(\underset{1 \leq k \leq K}{\min} \, \omega_k \log_2(1 + \Gamma_k(\mathbf{v}; \mathbf{h}_k)) \right) \\ \text{subject to} & \sum_{k=1}^{K} \|\mathbf{v}_{lk}\|_2^2 \leq P_l, \forall l, \end{array}$$
(1)

where $\omega_k > 0$ is the weight for MU k and $\Gamma_k(\mathbf{v}; \mathbf{h}_k)$ is the achievable SINR at MU k using the single user detection

$$\Gamma_k(\mathbf{v}; \mathbf{h}_k) = \frac{|\mathbf{h}_k^{\mathsf{H}} \mathbf{v}_k|^2}{\sum_{i \neq k} |\mathbf{h}_k^{\mathsf{H}} \mathbf{v}_i|^2 + \sigma_k^2}, \forall k,$$
(2)

where $\mathbf{h}_{k} = [\mathbf{h}_{k1}^{T}, \mathbf{h}_{k2}^{T}, \dots, \mathbf{h}_{kL}^{T}]^{T} \in \mathbb{C}^{N}$ with $\mathbf{h}_{kl} \in \mathbb{C}^{N_{l}}$ as the channel coefficient vector between AP l and MU k and $N = \sum_{l=1}^{L} N_l$, and $\mathbf{v}_k = [\mathbf{v}_{1k}^T, \mathbf{v}_{2k}^T, \dots, \mathbf{v}_{Lk}^T]^T \in \mathbb{C}^N$ with $\mathbf{v}_{lk} \in \mathbb{C}^{N_l}$ as the beamforming vector at AP l for MU k, and P_l is the maximum transmit power at AP l.

Problem (1) can be solved by a bi-section method [9]. Specifically, given a threshold γ , we need to solve the following optimization problem

$$\mathcal{P}: \text{minimize} \quad \|\mathbf{v}\|_{2}$$

subject to $\omega_{k} \log_{2}(1 + \Gamma_{k}(\mathbf{v}; \mathbf{h}_{k})) \geq \gamma, \forall k$
 $\sum_{k=1}^{K} \|\mathbf{v}_{lk}\|_{2}^{2} \leq P_{l}, \forall l,$ (3)

which can be reformulated as an SOCP problem [?], [4]. Therefore, the max-min fairness optimization algorithm is presented as Algorithm 1.

Algorithm 1: Max-min Fairness Optimization Algorithm

- Initialize the $\gamma_{low} = 0$ and $\gamma_{up} = \gamma_{max}$;
- Repeat
 - 1) Set $\gamma \leftarrow (\gamma_{\text{low}} + \gamma_{\text{up}})/2;$
 - set $\gamma_{\text{low}} \leftarrow \gamma$; otherwise, set $\gamma_{\text{up}} \leftarrow \gamma$;
- Until $r_{up} r_{low} < \epsilon$, where ϵ represents the accuracy requirement.

A. Problem Analysis

The main computational complexity of the optimal coordinated beamforming is solving the convex optimization problem \mathcal{P} with different SINR thresholds. In order to solve the problem \mathcal{P} , one might use the advanced off-the-shelf interiorpoint solvers like SeDuMi [3]. But such second-order method is unable to handle problems with a large dimension, as it has the computational complexity $\mathcal{O}(N^{3.5}K^{3.5})$. Moreover, in order to use the standard interior-point solvers, one needs to transform the problem \mathcal{P} into a standard form. The modeling framework CVX [8] can carry out a sequence of equivalence transformations to yield a problem that can be handled by a standard interior-point solver. But this procedure is not efficient, as for each problem instance (i.e., given the problem parameters), CVX will check the convexity of the problem \mathcal{P} and then transform it to a standard form using the graph implementation [10] to represent the convex functions. In order to solve the large-scale optimization problem \mathcal{P} , in this paper, we propose a framework based on the ADMM method.

1) ADMM Algorithm: For practical implementation of the coordinated beamforming, we propose to use the first-order method, i.e., the ADMM algorithm, to solve the large-scale optimization problem \mathcal{P} . Consider the following convex optimization problem of the form

$$\begin{array}{l} \underset{\mathbf{x},\mathbf{y}}{\operatorname{maximize}} \quad f(\mathbf{x}) + g(\mathbf{y}) \\ \text{subject to} \quad \mathbf{x} - \mathbf{y} = \mathbf{0}, \end{array}$$
(4)

where $f(\mathbf{x})$ and $q(\mathbf{y})$ are convex functions. The ADMM algorithm solves problem (4) iteratively by the following three steps at each iteration k:

$$\mathbf{x}^{[k+1]} = \arg\min_{\mathbf{x}} (f(\mathbf{x}) + (\rho/2) \|\mathbf{x} - \mathbf{y}^{[k]} + \boldsymbol{\lambda}^{[k]} \|_2^2), \quad (5)$$

$$\mathbf{y}^{[k+1]} = \arg\min_{\mathbf{y}} (g(\mathbf{y}) + (\rho/2) \|\mathbf{x}^{[k+1]} - \mathbf{y} + \boldsymbol{\lambda}^{[k]}\|_2^2),$$
(6)

$$\boldsymbol{\lambda}^{[k+1]} = \boldsymbol{\lambda}^{[k]} + \mathbf{x}^{[k+1]} - \mathbf{y}^{[k+1]}, \tag{7}$$

where $\rho > 0$ is a step size parameter and λ is the dual variable associated with the constraint $\mathbf{x} - \mathbf{y} = \mathbf{0}$. Under some very mild conditions [5, Section 3.2] (e.g., the functions f and g are closed, proper, and convex), the solutions obtained from the ADMM algorithm converge to a global optimal solution, i.e., $f(\mathbf{x}^{[k]}) + q(\mathbf{y}^{[k]})$ converges to the optimal value, $\boldsymbol{\lambda}^{[k]}$ converges to an optimal dual variable, and $\mathbf{x}^{[k]} - \mathbf{y}^{[k]}$ converges to zero.

The main advantage of the ADMM algorithm is that the subproblems (5) and (6) can be solved with closed-form and in parallel in many applications, e.g., in machine learning and high dimensional statistics. However, for the coordinated beamforming problem \mathcal{P} , it is not clear how to reformulate the problem \mathscr{P} such that the subproblems of the corresponding ADMM algorithm can be solved with closed-forms and in parallel. Although there are some works applying the ADMM algorithm to solve the coordinated beamforming problems [6] 2) Solve problem \mathscr{P} with the given γ ; if it is feasible, with distributed implementation, they still need to solve SDP problems for the subproblems of the ADMM algorithm at each iteration. This is not efficient in terms of computational complexity.

> To apply the ADMM algorithm to solve the large-scale optimization problem \mathcal{P} efficiently, in this paper, we propose

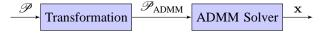


Fig. 1. The framework of the large-scale optimization algorithm

a framework as shown in Fig. 1. It will first transform the original problem \mathcal{P} to the equivalent ADMM-compliant form \mathcal{P}_{ADMM} as follows based the Smith form reformulation [7]:

$$\mathcal{P}_{\text{ADMM}} : \underset{\boldsymbol{\nu}, \boldsymbol{\mu}}{\text{minimize}} \quad \mathbf{c}^{T} \boldsymbol{\nu}$$

subject to $\mathbf{A}\boldsymbol{\nu} + \boldsymbol{\mu} = \mathbf{b}$
 $(\boldsymbol{\nu}, \boldsymbol{\mu}) \in \mathbb{R}^{n} \times \mathcal{V}.$ (8)

where $\boldsymbol{\nu} \in \mathbb{R}^n$ and $\boldsymbol{\mu} \in \mathbb{R}^m$ are the optimization variables, $\mathcal{V} = \{0\}^r \times \mathcal{Q}^{m_1} \times \cdots \times \mathcal{Q}^{m_q}$ with $\mathcal{Q}^p = \{(t, \mathbf{x}) \in \mathbb{R} \times \mathbb{R}^{p-1} | \|\mathbf{x}\| \leq t\}$ as the second-order cone of dimension p, and \mathcal{Q}^1 is defined as the cone of nonnegative reals, i.e., \mathbb{R}_+ . Here, each \mathcal{Q}^i has dimension m_i such that $(r + \sum_{i=1}^q m_i) = m$, $\mathbf{A} \in \mathbb{R}^{m \times n}$, $\mathbf{b} \in \mathbb{R}^m$, $\mathbf{c} \in \mathbb{R}^n$. The idea of Smith form reformulation is simple and we only need to introduce a new variable for each subexpression in the original problem \mathscr{P} . We then propose to use the ADMM algorithm to solve the homogeneous self-dual embedding [11] of the problem $\mathscr{P}_{\text{ADMM}}$. As a result, each subproblem in the corresponding ADMM algorithm can be solved with closed-forms and in parallel. This will be much more efficient than the previous works on applying the ADMM algorithms to design the coordinated beamformers [6].

III. MATRIX STUFFING FOR FAST TRANSFORMATION

In this section, we propose a framework to transform the original problem \mathscr{P} to the equivalent ADMM-compliant problem \mathscr{P}_{ADMM} , i.e., for the first stage of Fig. 1. Although CVX can perform this procedure automatically, it needs to carry out a sequence of equivalence transformations. This is not efficient, especially with a large number of constraints in a dense network.

Instead, in this paper, we propose to transform the original problem \mathscr{P} using the Smith form reformulation, which involves introducing a new variable for each subexpression in the functions of problem \mathscr{P} . This transformation has two advantages: first, the parameters in the original problem \mathscr{P} only appear in the affine functions of the transformed ADMMcompliant problem \mathscr{P}_{ADMM} , which is suitable for matrix stuffing as will be shown in Section III-B; second, the cone in \mathscr{P}_{ADMM} is a Cartesian product of the standard cones, thus the subproblems (5) and (6) of the corresponding ADMM algorithm can be solved with closed-forms and in parallel. We first deal with the real-field case, the extension to the complexfield case will be discussed in Section III-C.

A. ADMM-Compliant Form Reformulation for Problem \mathscr{P}

In this subsection, we reformulate the real-field problem \mathscr{P} by introducing a new variable for each subexpression in \mathscr{P} , resulting in the equivalent ADMM-compliant form \mathscr{P}_{ADMM} .

Specifically, for the objective function $f(\mathbf{v}) = \|\mathbf{v}\|_2$, by introducing the new variables x_0 and \mathbf{x}_1 , minimizing $f(\mathbf{v})$ is equivalent to minimizing x_0 with the following constraints

$$\mathcal{G}_{1}: \begin{cases} (x_{0}, \mathbf{x}_{1}) \in \mathcal{Q}^{M+1} \\ \mathbf{x}_{1} = \mathbf{v} \in \mathbb{R}^{M}, \end{cases}$$
(9)

where M = KN. With variable $[x_0; \mathbf{v}]$ and the same order of equations as in \mathcal{G}_1 , \mathcal{G}_1 can be rewritten as

$$\mathbf{M}[x_0; \mathbf{v}] + \boldsymbol{\mu}_1 = \mathbf{m},\tag{10}$$

with $\mathbf{M} = \text{blkdiag}\{-1, -\mathbf{I}_M\} \in \mathbb{R}^{(M+1) \times (M+1)}$ and $\mathbf{m} = [0, \mathbf{0}_M^T]^T$ and $\boldsymbol{\mu}_1 \in \mathcal{Q}^{M+1}$.

For the per-AP transmit power constraint $\|\tilde{\mathbf{v}}_l\|_2 \leq \sqrt{P_l}$ with $\tilde{\mathbf{v}}_l = [\mathbf{v}_{l1}^T, \dots, \mathbf{v}_{lK}^T]^T \in \mathbb{R}^{KN_l}$, we first have the following equivalent expressions

$$\|\tilde{\mathbf{v}}_l\|_2 \le \sqrt{P_l} \Longrightarrow \|\mathbf{D}_l \mathbf{v}\|_2 \le \sqrt{P_l},\tag{11}$$

where $\mathbf{D}_{l} = \text{blkdiag}\{\mathbf{D}_{l}^{1}, \dots, \mathbf{D}_{l}^{K}\} \in \mathbb{R}^{KN_{l} \times M}$ with $\mathbf{D}_{l}^{k} = \begin{bmatrix} \mathbf{0}_{N_{l} \times \sum_{i=1}^{l-1} N_{i}}, \mathbf{I}_{N_{l} \times N_{l}}, \mathbf{0}_{N_{l} \times \sum_{i=l+1}^{L} N_{i}} \end{bmatrix} \in \mathbb{R}^{N_{l} \times N}$ such that $\mathbf{D}_{l}\mathbf{v} \triangleq \tilde{\mathbf{v}}_{l}$. By introducing the new variables y_{0}^{l} and \mathbf{y}_{1}^{l} , we have the following equivalent formulation for the constraint $\|\mathbf{D}_{l}\mathbf{v}\|_{2} \leq \sqrt{P_{l}}$, i.e.,

$$\mathcal{G}_{2}(l): \begin{cases} (y_{0}^{l}, \mathbf{y}_{1}^{l}) \in \mathcal{Q}^{KN_{l}+1} \\ y_{0}^{l} = \sqrt{P_{l}} \in \mathbb{R} \\ \mathbf{y}_{1}^{l} = \mathbf{D}_{l} \mathbf{v} \in \mathbb{R}^{KN_{l}}. \end{cases}$$
(12)

With variable $[y_0^l; \mathbf{v}]$ and the same order of equations as in $\mathcal{G}_2(l), \mathcal{G}_2(l)$ can be rewritten as

$$\mathbf{P}^{l}[y_{0}^{l};\mathbf{v}] + \boldsymbol{\mu}_{2}^{l} = \mathbf{p}^{l}, \qquad (13)$$

where

$$\mathbf{P}^{l} = \begin{bmatrix} 1\\ -1\\ -\mathbf{D}_{l} \end{bmatrix} \in \mathbb{R}^{(KN_{l}+2)\times(M+1)}, \mathbf{p}^{l} = \begin{bmatrix} \sqrt{P_{l}}\\ 0\\ \mathbf{0}_{KN_{l}} \end{bmatrix}, (14)$$

and $\boldsymbol{\mu}_2^l \in \mathcal{Q}^1 \times \mathcal{Q}^{KN_l+1}$.

For the QoS constraint of MU k, let $\theta_k = 2^{\gamma/\omega_k} - 1$, we have the following equivalent expressions

$$\frac{|\mathbf{h}_{k}^{T}\mathbf{v}_{k}|^{2}}{\sum_{i\neq k}|\mathbf{h}_{k}^{T}\mathbf{v}_{i}|^{2} + \sigma_{k}^{2}} \ge \theta_{k} \Longrightarrow \|\mathbf{C}_{k}\mathbf{v} + \mathbf{g}_{k}\|_{2} \le \beta_{k}\mathbf{r}_{k}^{T}\mathbf{v}, (15)$$

where $\beta_k = \sqrt{1 + 1/\theta_k} \in \mathbb{R}$, $\mathbf{g}_k = [\mathbf{0}_K^T, \sigma_k]^T \in \mathbb{R}^{K+1}$, $\mathbf{C}_k \in \mathbb{R}^{(K+1) \times M}$ is given by

$$\mathbf{C}_{k} = \begin{bmatrix} \mathbf{h}_{k}^{T} \\ \ddots \\ \vdots \\ \vdots \\ \mathbf{h}_{k}^{T} \end{bmatrix} \in \mathbb{R}^{(K+1) \times M}, \quad (16)$$

and $\mathbf{r}_k = \left[\mathbf{0}_{(k-1)\sum_{l=1}^{L}N_l}^T, \mathbf{h}_k^T, \mathbf{0}_{(K-k)\sum_{l=1}^{L}N_l}^T\right]^T \in \mathbb{R}^M$. By introducing the new variables t_0^k and \mathbf{t}_1^k , we have the following equivalent formulation for $\|\mathbf{C}_k \mathbf{v} + \mathbf{g}_k\|_2 \leq \beta_k \mathbf{r}_k^T \mathbf{v}$, i.e.,

$$\mathcal{G}_{3}(k): \begin{cases} (t_{0}^{k}, \mathbf{t}_{1}^{k}) \in \mathcal{Q}^{K+1} \\ t_{0}^{k} = \beta_{k} \mathbf{r}_{k}^{T} \mathbf{v} \in \mathbb{R} \\ \mathbf{t}_{1}^{k} = \mathbf{t}_{2}^{k} + \mathbf{t}_{3}^{k} \in \mathbb{R}^{K+1} \\ \mathbf{t}_{2}^{k} = \mathbf{C}_{k} \mathbf{v} \in \mathbb{R}^{K+1} \\ \mathbf{t}_{3}^{k} = \mathbf{g}_{k} \in \mathbb{R}^{K+1}. \end{cases}$$
(17)

As a result, with variable $[t_0^k; \mathbf{v}]$ and the same order of equations as in $\mathcal{G}_3(k)$, $\mathcal{G}_3(k)$ can be rewritten as

$$\mathbf{Q}^{k}[t_{0}^{k};\mathbf{v}] + \boldsymbol{\mu}_{3}^{k} = \mathbf{q}^{k}, \qquad (18)$$

where

$$\mathbf{Q}^{k} = \begin{bmatrix} \frac{1 - \beta_{k} \mathbf{r}_{k}^{T}}{-1} \\ -\mathbf{C}_{k} \end{bmatrix} \in \mathbb{R}^{(K+3) \times (M+1)}, \mathbf{q}^{k} = \begin{bmatrix} 0\\0\\\mathbf{g}_{k} \end{bmatrix}, (19)$$

and $\boldsymbol{\mu}_3^k \in \mathcal{Q}^1 \times \mathcal{Q}^{K+2}$.

Now we arrive at the following ADMM-compliant problem \mathscr{P}_{ADMM} with the optimization variables given by $\boldsymbol{\nu} = [x_0; y_0^1; \ldots; y_0^L; t_0^1; \ldots, t_0^K; \mathbf{v}] \in \mathbb{R}^n$ and $\mathbf{c} = [1; \mathbf{0}_{n-1}]$. The ADMM-compliant problem \mathscr{P}_{ADMM} structure is characterized by the following data

$$n = 1 + L + K + M,$$
 (20)

$$m = (L+K) + (M+1) + \sum_{l=1}^{L} (KN_l + 1) + K(K+2), \quad (21)$$

$$\mathcal{V} = \underbrace{\mathcal{Q}^{1} \times \cdots \times \mathcal{Q}^{1}}_{L+K} \times \underbrace{\mathcal{Q}^{K+1}}_{K} \times \underbrace{\mathcal{Q}^{KN_{1}+1} \times \cdots \times \mathcal{Q}^{KN_{L}+1}}_{L}, \qquad (22)$$

where \mathcal{V} is the Cartesian product of 2(L + K) + 1 closed convex ones, and **A** and **b** are given as follows:

B. Matrix Stuffing for Transformation

Given the network size, i.e., the number of APs and MUs, the structure of the ADMM-compliant problem \mathscr{P}_{ADMM} is fixed. Therefore, we can first generate and store the problem structure of \mathscr{P}_{ADMM} for a fixed-size network, i.e., the structure of **A**, **b**, **c**, and the descriptions of \mathcal{V} . This procedure can be done offline as the number of APs and MUs will keep constant for a long period. Then for any specific network realization, we only need to copy the parameters of the original problem to the corresponding data in \mathscr{P}_{ADMM} . Specifically, we only need to copy the parameters of the maximum transmit power P_l 's to the data of the ADMM-compliant problem, i.e., $\sqrt{P_l}$'s in b, copy the parameters of the SINR thresholds γ to the data of the ADMM-compliant problem, i.e., β_k 's in A, and copy the parameters of the channel realizations \mathbf{h}_k 's to the data of the ADMM-compliant problem, i.e., \mathbf{r}_k 's and \mathbf{C}_k 's in A. As we only need to perform copying the memory for the transformation, this procedure can be very efficient compared to the state-of-the-art modeling framework CVX.

C. Extension to the Complex Case

In this subsection, we present how to extend the real-field problem to the complex-field problem. For $\mathbf{h}_k \in \mathbb{C}^N, \mathbf{v}_i \in \mathbb{C}^N$, we have

$$\mathbf{h}_{k}^{\mathsf{H}}\mathbf{v}_{i} \Longrightarrow \underbrace{\left[\begin{array}{c} \Re(\mathbf{h}_{k}) - \mathfrak{J}(\mathbf{h}_{k}) \\ \mathfrak{J}(\mathbf{h}_{k}) & \Re(\mathbf{h}_{k}) \end{array}\right]^{T}}_{\tilde{\mathbf{h}}_{k}} \underbrace{\left[\begin{array}{c} \Re(\mathbf{v}_{i}) \\ \mathfrak{J}(\mathbf{v}_{i}) \end{array}\right]}_{\tilde{\mathbf{v}}_{i}}, \qquad (24)$$

where $\tilde{\mathbf{h}}_k \in \mathbb{R}^{2N \times 2N}$ and $\tilde{\mathbf{v}}_i \in \mathbb{R}^{2N}$. Therefore, the complexfield problem can be changed into the real-field problem by the transformations: $\mathbf{h}_k \Rightarrow \tilde{\mathbf{h}}_k$ and $\mathbf{v}_i \Rightarrow \tilde{\mathbf{v}}_i$.

IV. THE ADMM ALGORITHM FOR LARGE-SCALE COORDINATED BEAMFORMING

In this section, we propose to use the ADMM algorithm [5], a.k.a. the operator splitting method [12], to solve the ADMM-compliant problem \mathscr{P}_{ADMM} . Specifically, we first introduce the homogeneous self-dual embedding [11] for the ADMM-compliant problem \mathscr{P}_{ADMM} . Then we use the ADMM algorithm [5], [12] instead of the interior-point method to solve the embeddings with a large dimension. This approach can solve large-scale optimization problems to modest accuracy very efficiently and can also be parallelizable across multiple processors.

A. Homogeneous Self-Dual Embedding

The dual problem of \mathcal{P}_{ADMM} is given by

$$\mathcal{D}_{\text{ADMM}} : \underset{\boldsymbol{\eta}, \boldsymbol{\lambda}}{\text{minimize } -\mathbf{b}^{T}\boldsymbol{\eta}}$$

subject to $-\mathbf{A}^{T}\boldsymbol{\eta} + \boldsymbol{\lambda} = \mathbf{c}$
 $(\boldsymbol{\lambda}, \boldsymbol{\eta}) \in \{0\}^{n} \times \mathcal{V}^{*},$ (25)

where $\lambda \in \mathbb{C}^n$ and $\eta \in \mathbb{C}^m$ are the dual variables, \mathcal{V}^* is the dual cone of the non-empty closed convex cone \mathcal{V} and $\{0\}^n$ is the dual cone of \mathbb{R}^n . The Karush-Kuhn-Tucker (KKT) conditions are necessary and sufficient for optimality when strong duality holds. Specifically, when

$$\mathbf{A}\boldsymbol{\nu}^{\star} + \boldsymbol{\mu}^{\star} = \mathbf{b}, \boldsymbol{\mu}^{\star} \in \mathcal{V}, \mathbf{c}^{T}\boldsymbol{\nu}^{\star} + \mathbf{b}^{T}\boldsymbol{\eta}^{\star} = \mathbf{0},$$
$$\mathbf{A}^{T}\boldsymbol{\eta}^{\star} + \mathbf{c} = \boldsymbol{\lambda}^{\star}, \boldsymbol{\lambda}^{\star} = \mathbf{0}, \boldsymbol{\eta}^{\star} \in \mathcal{V}^{\star},$$
(26)

 $(\nu^{\star}, \mu^{\star}, \lambda^{\star}, \eta^{\star})$ satisfies the KKT conditions and is primaldual optimal. By introducing two new nonnegative variables τ and κ , the original primal-dual problems \mathscr{P}_{ADMM} and \mathscr{D}_{ADMM} can be converted into a single feasibility problem by embedding the Karush-Kuhn-Tucker (KKT) conditions into the following single system of equations, i.e., the homogeneous self-dual embedding [11]:

$$\underbrace{\begin{bmatrix} \boldsymbol{\lambda} \\ \boldsymbol{\mu} \\ \boldsymbol{\kappa} \end{bmatrix}}_{\mathbf{y}} = \underbrace{\begin{bmatrix} \mathbf{0} & \mathbf{A}^T & \mathbf{c} \\ -\mathbf{A} & \mathbf{0} & \mathbf{b} \\ -\mathbf{c}^T & -\mathbf{b}^T & \mathbf{0} \end{bmatrix}}_{\mathbf{Q}} \underbrace{\begin{bmatrix} \boldsymbol{\nu} \\ \boldsymbol{\eta} \\ \boldsymbol{\tau} \end{bmatrix}}_{\mathbf{x}}, \quad (27)$$

where $(\mathbf{x}, \mathbf{y}) \in \mathcal{C} \times \mathcal{C}^*$ with $\mathcal{C} = \mathbb{R}^n \times \mathcal{V}^* \times \mathbb{R}_+$ and $\mathcal{C}^* = \{0\}^n \times \mathcal{V} \times \mathbb{R}_+$.

B. ADMM Algorithm for the Homogeneous Self-Dual Embedding

To apply the ADMM algorithm, we first transform the embedding system (27) to the following ADMM form

$$\mathcal{P}_{\text{Emb}} : \underset{\mathbf{x}, \tilde{\mathbf{x}}, \mathbf{y}, \tilde{\mathbf{y}}}{\text{minimize}} I_{\mathcal{C} \times \mathcal{C}^*}(\mathbf{x}, \mathbf{y}) + I_{\mathbf{Q}\tilde{\mathbf{x}} = \tilde{\mathbf{y}}}(\tilde{\mathbf{x}}, \tilde{\mathbf{y}})$$

subject to $(\mathbf{x}, \mathbf{y}) = (\tilde{\mathbf{x}}, \tilde{\mathbf{y}}),$ (28)

where I_S is the indicator function of the set S. Applying the ADMM algorithm to the problem \mathscr{P}_{Emb} , the final algorithm is shown as follows [12]:

$$\tilde{\mathbf{x}}^{[i+1]} = (\mathbf{I} + \mathbf{Q})^{-1} (\mathbf{x}^{[i]} + \mathbf{y}^{[i]})$$
(29)

$$\mathbf{x}^{[i+1]} = \Pi_{\mathcal{C}}(\tilde{\mathbf{x}}^{[i+1]} - \mathbf{y}^{[i]})$$
(30)

$$\mathbf{y}^{[i+1]} = \mathbf{y}^{[i]} - \tilde{\mathbf{x}}^{[i+1]} + \mathbf{x}^{[i+1]}, \qquad (31)$$

where $\Pi_{\mathcal{S}}(\mathbf{x})$ denotes the Euclidean projection of \mathbf{x} onto the set \mathcal{S} . The first step is performing projection onto a subspace, i.e., solving a linear system with the coefficient matrix $\mathbf{I} + \mathbf{Q}$. Some efficient algorithms can be found in [12]. The last step is computationally trivial. The second step is performing projection onto the cone \mathcal{C} . As \mathcal{C} is the Cartesian produce of the cones \mathcal{C}_i , we can project onto \mathcal{C} by projecting onto \mathcal{C}_i separately and in parallel. Furthermore, the projection onto cones can be done with closed-forms and can be very efficient. For instance, for $\mathcal{C}_i = \mathbb{R}_+$, we have that [13, Section 6.3]

$$\Pi_{\mathcal{C}_i}(\boldsymbol{\omega}) = \boldsymbol{\omega}_+,\tag{32}$$

where the nonnegative part operator $(\cdot)_+$ is taken elementwise. For the second-order cone $C_i = \{(t, \mathbf{x}) \in \mathbb{R} \times \mathbb{R}^{p-1} | ||\mathbf{x}|| \le t\}$, we have that [13, Section 6.3]

$$\Pi_{\mathcal{C}_{i}}(\boldsymbol{\omega},\tau) = \begin{cases} 0, \|\boldsymbol{\omega}\|_{2} \leq -\tau \\ (\boldsymbol{\omega},\tau), \|\boldsymbol{\omega}\|_{2} \leq \tau \\ (1/2)(1+\tau/\|\boldsymbol{\omega}\|_{2})(\boldsymbol{\omega},\|\boldsymbol{\omega}\|_{2}), \|\boldsymbol{\omega}\|_{2} \geq \tau. \end{cases}$$
(33)

The details on the convergence and termination criteria of this ADMM algorithm can be found in [12].

V. SIMULATION RESULTS

In this section, we simulate the large-scale optimization framework consists of matrix stuffing and the ADMM solver for the large-scale coordinated beamforming problems. We consider the following channel model for the link between the k-th MU and the l-th AP:

$$\mathbf{h}_{kl} = \underbrace{10^{-L(d_{kl})/20} \sqrt{\varphi_{kl} s_{kl}}}_{D_{kl}} \mathbf{f}_{kl}, \forall k, l,$$
(34)

 TABLE I

 TIME IN [S] COMPARISON WITH CVX AND PROPOSED MATRIX STUFFING

SINR [dB]	0	2	4	6	8
CVX	18.87	17.86	17.53	17.36	17.17
Matrix Stuffing	0.26	0.24	0.24	0.24	0.27

 TABLE II

 TIME IN [S] COMPARISON WITH DIFFERENT SOLVERS

SINR [dB]	0	2	4	6	8
SeDuMi	2668.43	2255.29	1879.07	1518.83	1569.06
SCS	1.17	2.29	3.99	6.29	10.06

TABLE III Comparison with the Optimal Values IN [dBm] of Different Algorithms

SINR [dB]	0	2	4	6	8
CVX+SeDuMi	33.29	35.49	37.69	39.86	41.99
Matrix Stuffing+ SCS	33.28	35.49	37.69	39.86	41.99

where $L(d_{kl})$ is the path-loss at distance d_{kl} , as given in [?, Table I], s_{kl} is the shadowing coefficient, φ_{kl} is the antenna gain and \mathbf{f}_{kl} is the small-scale fading coefficient. We use the standard cellular network parameters as showed in [?, Table I]. All the simulations are carried out on a personal computer with 2.3 GHz Intel Core i7 processor and 8 GB of RAM running OS X 10.9.2.

A. Comparison with CVX and SeDuMi

In this section, we compare the proposed matrix stuffing and ADMM algorithm (implemented in the software package SCS¹) with the modeling framework CVX and the interiorpoint solver SeDuMi. Consider a network with L = 1002-antenna RRHs and K = 50 single-antenna MUs uniformly and independently distributed in the square region $[-1000, 1000] \times [-1000, 1000]$ meters. We consider a particular network realization for the optimization problem \mathscr{P}^2 .

Table I compares the time consumption of the proposed matrix stuffing and CVX for transforming the original problem \mathscr{P} to the equivalent ADMM-compliant problem \mathscr{P}_{ADMM} . This table demonstrates that the time for transformation of proposed matrix stuffing technique is less than one second and can speedup about 200 times compared to the modeling framework CVX.

Table II compares the ADMM method with the interiorpoint method. With closed-form solutions for the subproblems in the ADMM algorithm and parallelized projection on the cones (30), the ADMM algorithm can speedup in several orders of magnitude over the interior-point method (i.e., about 1000 times from this table).

Table III presents the optimal values obtained from the modeling framework CVX with the interior-point solver SeDuMi and the proposed large-scale optimization framework. We can see that the proposed framework can provide a solution to modest accuracy with much less time.

¹https://github.com/cvxgrp/scs.

²The channel coefficients can be found at http://ihome.ust.hk/~yshiac/.

B. Minimum Network-Wide Achievable Rate Versus SNR

Consider a network with L = 100 single-antenna RRHs and K = 50 single-antenna MUs uniformly and independently distributed in the square region $[-5000, 5000] \times [-5000, 5000]$ meters. Fig. 2 demonstrates the minimum network-wide achievable rate versus different SNRs. Each point of the simulation results is averaged over 1000 randomly generated network realizations. From this figure, we can see that the optimal coordinated beamforming can improve the per-user rate by 2.0 bps/Hz compared to the zero-forcing beamforming, which is quite an improvement at low to medium SNRs. This motives us to develop the large-scale optimization algorithm to find the optimal coordinated beamformers to improve the spectral efficiency.

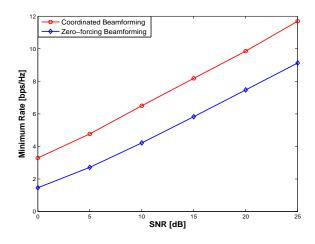


Fig. 2. The minimum network-wide achievable versus transmit SNR.

C. Capacity Scaling Law of Large-Scale Networks

Consider a network with L 2-antenna RRHs and K singleantenna MUs uniformly and independently distributed in the square region $[-5000, 5000] \times [-5000, 5000]$ meters. The SNR is set as 10 dB. We keep the ratio of $\beta = K/L = 1$ and investigate the rate scaling law of large-scale cooperative networks. Fig. 3 demonstrates the minimum network-wide achievable rate versus the user density. Each point of the simulation results is averaged over 400 randomly generated network realizations. From this figure, we can see that the performance gap between the optimal coordinated beamforming and the zero-forcing beamforming becomes larger when the network density is higher. Thus optimal beamforming is required for dense networks.

VI. CONCLUSIONS

In this paper, we proposed a framework for large-scale optimization for coordinated beamforming in dense wireless cooperative networks. We first proposed to use the matrix stuffing method to transform the original problem to the equivalent ADMM-compliant problem. The ADMM algorithm was then applied to solve the transformed ADMM-compliant problem. Simulation results have demonstrated the advantage

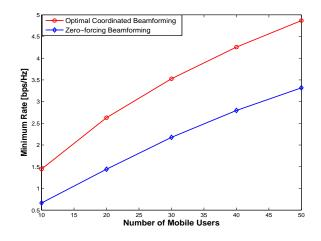


Fig. 3. The minimum network-wide achievable rate versus user density.

and thus the necessity of the proposed large-scale optimal beamforming algorithm.

REFERENCES

- A. Lozano, R. Heath, and J. Andrews, "Fundamental limits of cooperation," *IEEE Trans. Inf. Theory*, vol. 59, pp. 5213–5226, Sep. 2013.
- [2] Y. Shi, J. Zhang, and K. B. Letaief, "Optimal stochastic coordinated beamforming with compressive CSI acquisition for Cloud-RAN (longer version with detailed proofs)," arXiv preprint arXiv:1312.0363, 2013.
- [3] J. F. Sturm, "Using SeDuMi 1.02, a MATLAB toolbox for optimization over symmetric cones," *Optim. Methods Softw.*, vol. 11, no. 1-4, pp. 625– 653, 1999.
- [4] H. Dahrouj and W. Yu, "Coordinated beamforming for the multicell multi-antenna wireless system," *IEEE Trans. Wireless Commun.*, vol. 9, pp. 1748–1759, Sep. 2010.
- [5] S. Boyd, N. Parikh, E. Chu, B. Peleato, and J. Eckstein, "Distributed optimization and statistical learning via the alternating direction method of multipliers," *Foundations and Trends in Machine Learning*, vol. 3, pp. 1–122, Jul. 2011.
- [6] C. Shen, T.-H. Chang, K.-Y. Wang, Z. Qiu, and C.-Y. Chi, "Distributed robust multicell coordinated beamforming with imperfect CSI: an ADMM approach," *IEEE Trans. Signal Process.*, vol. 60, pp. 2988– 3003, Jun. 2012.
- [7] E. Chu, N. Parikh, A. Domahidi, and S. Boyd, "Code generation for embedded second-order cone programming," in *Control Conference* (ECC), 2013 European, pp. 1547–1552, Jul. 2013.
- [8] CVX Research, Inc., "CVX: Matlab software for disciplined convex programming, version 2.0 (beta)," 2013.
- [9] S. P. Boyd and L. Vandenberghe, *Convex optimization*. Cambridge university press, 2004.
- [10] M. C. Grant and S. P. Boyd, "Graph implementations for nonsmooth convex programs," in *Recent advances in learning and control*, pp. 95– 110, Springer, 2008.
- [11] Y. Ye, M. J. Todd, and S. Mizuno, "An O(√nL)-iteration homogeneous and self-dual linear programming algorithm," *Math. Oper. Res.*, vol. 19, no. 1, pp. 53–67, 1994.
- [12] B. O'Donoghue, E. Chu, N. Parikh, and S. Boyd, "Operator splitting for conic optimization via homogeneous self-dual embedding," arXiv preprint arXiv:1312.3039, 2013.
- [13] N. Parikh and S. Boyd, "Proximal algorithms," Foundations and trends in optimization, vol. 1, Jan. 2014.