currents.

Suppression of spontaneous currents in Sr₂RuO₄ by surface disorder

Samuel Lederer¹, Wen Huang², Edward Taylor², Srinivas Raghu^{1,3}, and Catherine Kallin^{2,4}

¹Department of Physics, Stanford University, Stanford, California, 94305, USA

²Department of Physics and Astronomy, McMaster University, Hamilton, Ontario, L8S 4M1, Canada

³SLAC National Accelerator Laboratory, 2575 Sand Hill Road, Menlo Park, CA 94025 and

⁴Canadian Institute for Advanced Research, Toronto, Ontario M5G 1Z8, Canada

A major challenge to the chiral p-wave hypothesis for the pairing symmetry of the unconventional superconductor Sr_2RuO_4 is the null result of sensitive scanning magnetometry experiments designed to detect the expected spontaneous charge currents. Motivated by junction tunneling conductance measurements which indicate the quenching of superconductivity at the surfaces of even high-purity samples, we examine the spontaneous currents in a chiral p-wave superconductor near a normal metal / superconductor interface using the lattice Bogoliubov-de Gennes equations and Ginzburg-Landau theory, and find that the edge current is suppressed by more than an order of magnitude compared to previous estimates. These calculations demonstrate that interface details can have a quantitatively meaningful effect on the expectations for magnetometry experiments.

I. INTRODUCTION

Strontium Ruthenate, Sr_2RuO_4 , is an unconventional superconductor $(T_c=1.5K)^1$ for which there exists substantial evidence for odd-parity pairing^{2–5} as well as for the spontaneous breaking of time reversal symmetry below T_c^{6-8} . These observations lead naturally to the conclusion that the pairing symmetry is chiral p-wave $(p_x \pm ip_y)$, a two dimensional analog of the A-phase of superfluid 3 He. Though this is the leading phenomenological hypothesis, it is seemingly contradicted by several experiments. Prominent among these are high reso-

lution scanning magnetometry measurements^{9,10}, which im-

age magnetic fields across several um of sample (including

the sample edge) and see no sign of the expected spontaneous

The presence of spontaneous, persistent charge currents at edges and domain walls is a robust consequence of time-reversal symmetry breaking superconductivity. However, the magnitude of these currents is determined by microscopic details – they are neither quantized nor universal. The reason that the null result of the scanning magnetometry experiments poses such a challenge to the chiral p-wave hypothesis is quantitative – spontaneous currents of size comparable to theoretical estimates $^{11-15}$ would give a magnetic signal more than two orders of magnitude greater than the experimental resolution. Magnetometry measurements on mesoscopic samples also see no signs of these currents.

In this paper we calculate the spontaneous surface currents for a family of models consistent with the phenomenology of superconductivity in $\rm Sr_2RuO_4$. Motivated by a-axis tunneling experiments 16 , we employ a different interface condition than previous studies, modeling the surface region as a normal metal layer adjoining the superconducting bulk. We find that, compared to previous estimates, the expected magnetic signal from edge currents is reduced by over an order of magnitude. These calculations demonstrate that interface details can have a quantitatively meaningful effect on the expectations for magnetometry experiments.

II. SURFACE IMPERFECTION

The assumption of specular surface scattering as employed in $^{11-15}$ requires an atomically smooth surface. ab faces of $\rm Sr_2RuO_4$ can be cleaved, but ac and bc faces are typically polished to a smoothness of several nm^9 , on the order of ten lattice constants. In a-axis junction tunneling conductance measurements, signatures of superconductivity at the surface are present only at the sub-1% level on top of a substantial smooth background 16 , as shown in Fig. 2 of that reference. Accordingly, the best indication from experiment is that the edge region is metallic 17 , with a superconducting gap developing only further into the sample.

Such a scenario is plausible given the fragility of unconventional superconductivity to elastic scattering (i.e. the inapplicability of Anderson's Theorem to a sign-changing order parameter), which has been explicitly verified for this material 18. Rough or pair-breaking surface effects have been shown 19,20 to sharply reduce the superconducting order parameter at the surface, although not to meaningfully alter the surface density of states. Accordingly, the observation of metallic behavior suggests that there is a higher density of defects near the surface (presumably introduced during crystal growth or preparation procedures), leading to a reduced mean free path and the quenching of superconductivity near the surface.

To facilitate calculations, we do not directly treat a rough surface or defects in the surface region, but rather adopt a model consisting of a clean interface between vacuum and a metallic region, which in turn has a clean interface with the superconducting bulk. The metallic region is arranged by setting appropriate coupling constants to zero in lattice Bogoliubov de-Gennes Hamiltonians. This introduces artifacts which will be discussed in section VII.

III. MODEL HAMILTONIANS

We consider spinless fermions on a 2D square lattice corresponding to the RuO_2 plane, and work in a cylinder geometry: periodic boundary conditions are taken in the y direction, and open boundary conditions in x. We will consider two different

Bogoliubov-de-Gennes Hamiltonians:

$$H_{\gamma} = -\sum_{i,j} T_{ij}^{z} c_{z,i}^{\dagger} c_{z,j}$$

$$+ \sum_{i} \left[\Delta_{x}^{\gamma}(i) c_{z,i}^{\dagger} c_{z,i+\hat{x}}^{\dagger} + \Delta_{y}^{\gamma}(i) c_{z,i}^{\dagger} c_{z,i+\hat{y}}^{\dagger} + h.c. \right]$$
(1)

$$H_{\alpha\beta} = -\sum_{i,j} \sum_{\eta=x,y} T_{ij}^{\eta} c_{\eta,i}^{\dagger} c_{\eta,j}$$

$$-t' \sum_{i} \sum_{s=\pm 1} s \left[c_{x,i}^{\dagger} c_{y,i+\hat{x}+s\hat{y}} + h.c. \right]$$

$$+ \sum_{i} \sum_{s=\pm 1} \left[\Delta_{x}^{\alpha\beta}(i) c_{x,i}^{\dagger} c_{x,i+\hat{x}+s\hat{y}}^{\dagger} + s \Delta_{y}^{\alpha\beta}(i) c_{y,i}^{\dagger} c_{y,i+\hat{x}+s\hat{y}}^{\dagger} + h.c. \right]$$

$$(2)$$

 H_{γ} is a minimal Hamiltonian for chiral p-wave superconductivity on the γ band of $\mathrm{Sr}_2\mathrm{RuO}_4$, which arises principally from Ru 4d d_{xy} orbitals (represented by the index z on fermion operators), for which we include the tight binding matrix elements $t_z \equiv T^z_{i,i\pm\hat{x}} = T^z_{i,i\pm\hat{y}}, \ t'_z \equiv T^z_{i,i\pm\hat{x}\pm\hat{y}}, \ \mu_z \equiv T^z_{i,i}. \ H_{\alpha\beta}$ corresponds to the quasi-one-dimensional α and β bands, which arise principally from the d_{xz} and d_{yz} orbitals (fermion indices x and y respectively), with tight binding matrix elements $t \equiv T^x_{i,i\pm\hat{x}} = T^y_{i,i\pm\hat{y}}, \ t_{\perp} \equiv T^x_{i,i\pm\hat{y}} = T^y_{i,i\pm\hat{x}}, \ \mu \equiv T^x_{i,i} = T^y_{i,i}$. For this model there is also an important next-nearest-neighbor orbital hybridization matrix element t', whose presence is crucial for establishing a chiral superconducting gap. We take values $\{t,t_{\perp},t',\mu,t_z,t'_z,\mu_z\} = \{1,0.1,0.1,1,0.8,0.3,1.15\}$ which are consistent with the Fermi surface measured in ARPES²¹ and the quasiparticle effective masses measured in quantum oscillations²².

Nearest-neighbor pairing for the d_{xy} orbital and nextnearest neighbor pairing for the d_{xz} and d_{yz} orbitals represent the lowest lattice harmonics consistent with a weak coupling analysis²³, which predicts a fully gapped d_{xy} orbital and "accidental" nodes on d_{xz} and d_{yz} which are lifted to parametrically deep gap minima in the presence of orbital mixing t'. Calculations are performed with the selfconsistency conditions $\Delta_x^{\gamma}(i) = -g_{\gamma}(i) \langle c_{z,i+\hat{x}} c_{z,i} \rangle, \Delta_y^{\gamma}(i) =$ $\begin{array}{ll} -g_{\gamma}(i)\langle c_{z,i+\hat{y}}c_{z,i}\rangle, & \Delta_x^{\alpha\beta}(i) = -g_{\alpha\beta}(i)\langle c_{x,i+\hat{x}+\hat{y}}c_{x,i}\rangle, \\ \Delta_y^{\alpha\beta}(i) = -g_{\alpha\beta}(i)\langle c_{y,i+\hat{x}+\hat{y}}c_{y,i}\rangle \text{ with attractive interactions} \end{array}$ $g_{\alpha\beta}(i)$ and $g_{\gamma}(i)$ which are allowed to vary along the x direction. We model the metallic edge region adjoining the superconducting bulk by setting $g_{\alpha\beta}$ and g_{γ} to zero in a region of width N_m sites, and nonzero and uniform in a region of width N_s sites, with value chosen to yield the desired bulk values of $\Delta^{\alpha\beta}$ and Δ^{γ} . In this model, superconductivity arises independently on the quasi-two-dimensional γ band and on the quasi-one-dimensional α and β bands (i.e. there is no interband proximity effect) and our estimate for the Sr₂RuO₄ edge current will be the sum of contributions from H_{γ} and $H_{\alpha\beta}$. The consequences of this artificial assumption will be considered in section VII.

The current operator for the link from site i to site j can be derived from the lattice version of the equation of continuity

and the Heisenberg equation of motion. It has an intra-orbital part

$$\hat{J}_{i,j}^{\eta} = iT_{i,j}^{\eta} \left[c_{\eta,i}^{\dagger} c_{\eta,j} - h.c. \right]$$
 (3)

where $\eta=x,y,z$ is the orbital index. For the model of the α and β bands there is also an inter-orbital part for the current between next-nearest neighbors

$$\hat{J}_{i,i+s_1\hat{x}+s_2\hat{y}}^{xy} = it's_1s_2 \left[c_{x,i}^{\dagger}, c_{y,i+s_1\hat{x}+s_2\hat{y}} + c_{y,i}^{\dagger}, c_{x,i+s_1\hat{x}+s_2\hat{y}} - h.c. \right]$$

$$(4)$$

where $s_1, s_2 = \pm 1$.

We neglect the effect of screening, whose effects have been explored elsewhere 11,12,19 . Accordingly, our figure of merit for edge currents will be the total amount of current I flowing through the metal region and half of the superconducting bulk, i.e.

$$I = \sum_{n=1}^{N_m + N_s/2} \langle \hat{J}_{n\hat{x}, n\hat{x} + \hat{y}} + \hat{J}_{n\hat{x}, n\hat{x} + \hat{x} + \hat{y}} \rangle$$
 (5)

where the two terms in the sum are for nearest neighbor and next-nearest neighbor links, including intra- and inter-orbital contributions as appropriate, and the angle brackets represent a thermal average. Note that only net currents in the \hat{y} direction are allowed by continuity in the cylinder geometry.

IV. GINZBURG LANDAU THEORY

Ginzburg-Landau theory represents an approximate solution to the BdG equations that becomes exact in the limit $T-T_c\to 0^-$, but provides valuable intuition even at low temperatures. The expression for the free energy can be found in the literature²⁴:

$$F = r (|\psi_x|^2 + |\psi_y|^2) + K_1 (|\partial_x \psi_x|^2 + |\partial_y \psi_y|^2)$$

$$+ K_2 (|\partial_y \psi_x|^2 + |\partial_x \psi_y|^2)$$

$$+ K_3 ([\partial_x \psi_x]^* [\partial_y \psi_y] + [\partial_y \psi_x]^* [\partial_x \psi_y] + c.c.)$$
+ higher order terms. (6)

For our purposes, we need not treat quartic terms or those with more than two derivatives. The equations for the order parameter fields must be supplemented by appropriate conditions for a boundary at fixed x:

$$\psi_x = 0$$
, $\partial_x \psi_y = 0$, insulating boundary (7)

$$\partial_x \psi_x = \frac{\psi_x}{b_x}, \quad \partial_x \psi_y = \frac{\psi_y}{b_y}, \quad \text{metallic boundary (8)}$$

The conditions for an insulating boundary follow from the fact that specular scattering is fully pair-breaking for ψ_x (which is by construction odd under $x \to -x$)²⁵. The conditions for a metallic boundary involve phenomenological parameters $b_{x,y}$ which capture the fact that a metal interface is partially pair-breaking for both components²⁶.

We continue to ignore screening, and focus on the spontaneous current (i.e. the current which exists in the absence of phase gradients imposed by an external field):

$$J_{spont} \propto -iK_3 \left(\psi_y [\partial_x \psi_x]^* + \psi_x [\partial_x \psi_y]^* - c.c. \right)$$

$$\propto K_3 \left(|\psi_y| \partial_x |\psi_x| - |\psi_x| \partial_x |\psi_y| \right)$$
(9)

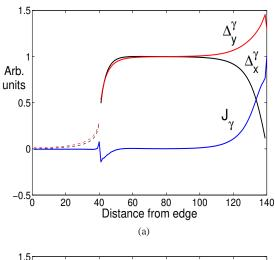
In these expressions we have implemented translation symmetry in the y direction and assumed a uniform relative phase factor of i between ψ_x and ψ_y (i.e. positive chirality). Here the coefficients K_1 and K_2 determine the coherence lengths of the two order parameter components, the inter-component gradient coupling K_3 sets the scale of the currents, and $r \propto T - T_c$ is the usual parameter which tunes through the critical point. The coefficients can be treated as phenomenological parameters or computed directly from the microscopic Hamiltonians given above.

V. BDG RESULTS

As previously mentioned, our estimate for the edge current in $\mathrm{Sr}_2\mathrm{RuO}_4$ is the sum of contributions due to the quasi-2D γ band and the quasi-1D α,β bands; we initially plot and discuss these contributions separately. Values of net current are given in units of $I_0\equiv 0.073et/\hbar$, which is the net current due to the γ band with an insulating interface $(N_m=0)$ at $T=0.2T_c$, in the weak coupling limit $\Delta_0^\gamma\to 0^+$. I_0 is approximately equal to the value of the total current per spin in a quasi-classical approximation (such as the Matsumoto-Sigrist prediction used in 9,10) when screening is neglected. If our model predicts a current I and screening alters our predictions in the same way as it does the quasi-classical results of Matsumoto-Sigrist, then our prediction of a magnetic signal (such as the peak flux) is equal to the Matsumoto-Sigrist prediction times I/I_0 .

Plots of the current and both components of the order parameter as a function of distance from the edge are shown in Figures 1. Figures 2 show the two current contributions versus temperature for several choices of N_m . Data points near T_c are not included due to computational cost. Figures 3 show the current contributions as a function of the bulk order parameter (Δ^{γ} and $\Delta^{\alpha\beta}$ respectively, with fixed values of T/T_c and N_m/ξ_0 . Before considering the effect of the normal-metal region, we note basic results for a clean insulator (or vacuum) / superconductor (IS) interface ($N_m=0$). In that case, compared to the contribution from H_{γ} , the net current from $H_{\alpha\beta}$ is reduced by a factor of approximately three at zero temperature and six at the experimental temperature of $0.2T_c$.

Turning to the results for a normal metal / superconductor (NS) interface (i.e. $N_m \neq 0$), one feature of the I-T curves for different values of N_m is that they all coincide at zero temperature and at sufficiently high temperature, differing only in an intermediate crossover region. This follows from the proximity effect: while the superconducting gap $\Delta(i) \equiv -g\langle cc \rangle$ is zero in the metal (where g=0), pair correlations $\langle cc \rangle$ do penetrate. The length scale for this penetration is set by v_F/T , (where v_F is the Fermi velocity), and thus diverges



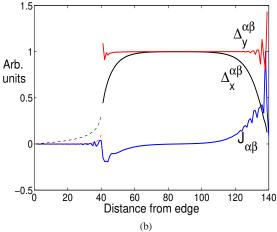


Figure 1: Current and the two components of the order parameter as a function of position for (a) H_{γ} and (b) $H_{\alpha\beta}$. The first 40 sites are the metallic region, in which the gap vanishes, and clean interfaces with vacuum are present at positions 0 and 140. Pair correlations in the metallic region are shown in dashed lines. The bulk order parameter values

are $\Delta_0^{\alpha\beta} = \Delta_0^{\gamma} = 0.05t$, $T = 0.2T_c$

at zero temperature, so that the width of the metallic region is effectively zero. By contrast, at temperatures such that $v_F/T < N_m$, pairing correlations decay to zero before the edge is encountered, so that the metallic region is effectively infinite. In both cases, an increase in N_m should have a negligible effect on the currents, consistent with the calculation.

For $v_F/T < N_m$ there is a pronounced suppression of the current in both the one and quasi-1D cases compared with the current without a metallic region $(N_m=0)$. The amount of this suppression depends on the size of the pairing gap. For ${\rm Sr_2RuO_4}$, the pairing gap is on the order of $10^{-3}t$, so that extrapolation to the weak coupling limit $\Delta_0 \to 0^+$ is necessary for a quantitative estimate. For a model including all three bands in this weak coupling limit, we find a suppression of approximately twenty compared to the initial Matsumoto-

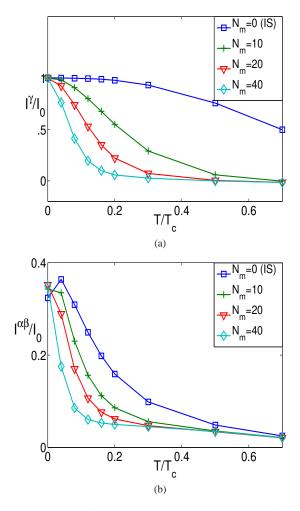


Figure 2: Contributions to the current near a metallic edge region from (a) the γ band and (b) the α , β bands vs. temperature for several values of N_m , the thickness of this metallic edge region abutting the superconducting bulk. The superconducting bulk is of width $N_s=100$ sites, and currents are quoted in units of I_0 , which is essentially the Matsumoto-Sigrist result¹¹ in the absence of screening. The bulk order parameter values are $\Delta_0^{\alpha\beta}=\Delta_0^{\gamma}=0.05t$. For the current from α , β there are finite size effects associated with near-nodal quasiparticles which render the results at very low temperature less well behaved. We have verified that the zero-temperature current values in the thermodynamic limit are within 15% of those shown here.

Sigrist predictions.

VI. QUALITATIVE EXPLANATION FROM GINZBURG-LANDAU THEORY

The results of the previous section can be summarized as follows: 1) the contribution from the α , β bands is a several times smaller than that of the γ band for the IS geometry. 2) both contributions are substantially suppressed in the NS ge-

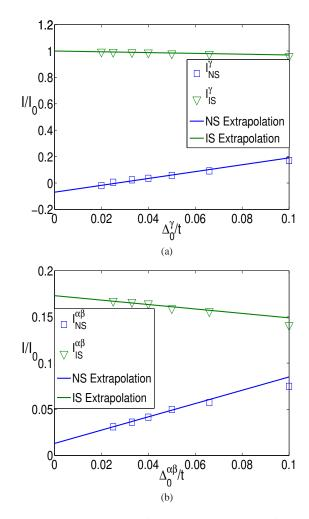


Figure 3: Extrapolation of current contributions of (a) the γ band and (b) the α,β bands to the weak coupling limit $\Delta_0^{\alpha\beta}, \Delta_0^{\gamma} \to 0^+$ for the both insulator/superconductor (IS) and normal metal/superconductor (NS) interfaces. Currents are quoted in units of I_0 which is essentially the Matsumoto-Sigrist result^11 in the absence of screening. As the bulk gap is reduced, the temperature is reduced and the length scales N_m, N_s are increased in order to fix the values $T/T_c=0.2, N_m/\xi\approx 4, N_s/\xi\approx 12$. The metallic boundary leads to suppression of over an order of magnitude in both the quasi-1D and quasi-2D cases.

ometry. 3) the suppression due to the NS geometry is considerably larger for the γ band than for the α,β bands. Ginzburg-Landau theory, though it is not quantitatively valid at low temperatures, can nonetheless qualitatively explain each of these results.

1) With a conventional insulating interface, the scale of spontaneous currents is set by the coefficient K_3 . In the quasi-2D model, this is a number of order one, whereas in the quasi-1D model, it vanishes in the limit of zero inter-orbital mixing t'. Since t'=0.1t, it follows that $K_3^{\alpha\beta}$ is substantially smaller than K_3^{γ} and similarly for the currents. A microscopic calculation gives $K_3^{\alpha\beta}\approx 0.02K_3^{\gamma}$.

2) The suppression in current in the NS geometry can be viewed as a consequence of the different boundary conditions on the order parameter. The boundary values of of $|\psi_x|$ and $|\psi_y|$ are respectively increased and decreased compared to the insulating case. At a fixed distance from the edge $|\psi_x|$ and $\partial_x |\psi_y|$ are larger while $|\psi_y|$ and $\partial_x |\psi_x|$ are smaller than their corresponding values for the insulating boundary. Eq. (9) for the current shows that this yields a numerical (though not parametric) reduction in the current for any choice of G-L coefficients.

3) The tremendous suppression of the current in the quasi-2D NS model is a lattice effect. For the fine-tuned case $K_1=K_2$, one can show that $b_x=b_y$ and the two components of the order parameter heal away from the metal in precisely the same way, leading to a vanishing current in lowest-order G-L theory¹⁹. For a quadratic dispersion and an order parameter k_x+ik_y , as is often used to describe the γ band k_y band k_y the coefficients satisfy $k_y = 3K_y$. However, for a lattice-compatible order parameter $k_x + i \sin k_y$ as treated here and for an appropriate tight-binding band structure for the k_y band, $k_y = 0.71K_y$. The large suppression of the k_y band current due to the NS geometry can be roughly identified with the proximity of this result to the fine-tuned case $k_y = K_y$.

VII. DISCUSSION

Superconductivity on the quasi-1D bands was previously conjectured²³ to lead to dramatically reduced edge currents compared to a quasi-2D scenario due to trivial topology (i.e. the Chern numbers of the two bands add to zero, yielding no net chiral edge modes). The results shown above for the IS interface show a substantial reduction (by a factor between three and six), but nonetheless of order one, falsifying the initial conjecture and illustrating the tenuous connection between topology and edge currents in chiral p-wave superconductors (this topic will be treated in depth in a forthcoming paper).

Even if the quasi-1D bands had vastly reduced currents in the IS case, the contribution from the γ band would generically be large, even if it were not the "dominant" band. The neglect of the current contribution from the subdominant band(s) is only justified if the experimental temperature exceeds the subdominant gap scale. However, thermodynamic evidence shows that the gaps on all bands are at least comparable to $T_c=1.5K\approx .13meV^{27}$. At low temperatures, the edge currents should then correspond to the sum of contributions from the quasi-1D and quasi-2D bands, with the weak coupling limit taken for both $\Delta^{\alpha\beta}$ and Δ^{γ} . At low temperatures and with a clean interface, the generic scale of edge currents is "of order one" regardless of microscopic mechanism details such as the identity of the dominant band(s).

Though there does not seem to be any physical reason for a parametric suppression of edge currents, we find a meaningful quantitative reduction of over an order of magnitude compared to previous estimates by considering the effect of surface imperfection. Within a model of a clean metal of width $\sim 4\xi_0$ abutting a clean superconductor, with $T=0.2T_c$, the

total current from all three bands is suppressed by a factor of more than twenty in the weak coupling limit compared to the result for the γ band and an IS interface. Within our model, there is essentially no suppression in the limit of sufficiently low temperatures and/or narrow metallic regions, where superconducting correlations induced by the proximity effect extend all the way to the edge. This is an artifact of our model, however, which does not treat surface roughness or disorder directly. For example, pair-breaking and diffuse scattering effects are known to reduce the zero-temperature current 19,20 .

The calculations presented here are not expected to be quantitatively correct for the actual superconducting gap structure and surface physics of Sr₂RuO₄. Our model of spinless fermions entirely neglects spin-orbit coupling (SOC), which has been proposed to qualitatively affect pairing²⁸. However, as far as the edge current is concerned, the primary effect of SOC is to modestly renormalize the band structure; hence, its explicit inclusion would not change any of our results substantially. A more serious unphysical assumption is the neglect of the inter-band proximity effect, without which superconductivity would generically arise at very different temperatures on the γ and α/β bands. While interband proximity coupling would not change the additivity of the current contributions from the different bands, it would alter the length scale over which the various order parameter components heal away from an interface. The resulting currents could be reduced or increased compared to our results, depending on microscopic details.

These defects notwithstanding, the model treated above illustrates that substantial reductions in magnetic signal can arise from interface effects. We now consider the consequences of a twenty-fold reduction for the interpretation of magnetometry experiments. Even with this reduction the magnetic signal at the edge would still be estimated to be several times the resolution of scanning magnetometry experiments, and should therefore be observable. However, if multiple domains of sufficiently small size are present in the sample and intersect the edge, the magnetic fields from spontaneous currents would be unobservable. Kirtley et al⁹ find that, to be consistent with the Matsumoto-Sigrist predictions¹¹, ab-plane domains below about $1.5\mu m$ in size are necessary. To be consistent with a prediction twenty times smaller, the domains could be as large as perhaps $5\mu m$. However, the presence of multiple ab-plane domains within the sample would lead to spontaneous currents at the domain walls, which have not been treated here. Unless domain walls are pinned by crystal defects that, like a rough edge, lead to quenched superconductivity (an unlikely proposition), the suppression indicated in the foregoing calculations would not apply to the domain wall currents.

One scenario for the lack of an edge signal which would not imply a signal at interior domain boundaries is the c-axis stacking of planar domains of macroscopic horizontal extent and alternating chirality. The energetic cost of the domain boundaries would be small, due to the very weak dispersion of the electronic band structure along the c direction, and symmetry requires that no spontaneous current would flow at these boundaries. The measurements of Hicks et al¹⁰ place an up-

per bound of 20-400nm on the height of such domains (depending on microscopic domain details, and again assuming Matsumoto-Sigrist predictions for edge currents¹¹). Here, a twenty-fold reduction of expected edge currents for a single domain would revise upward the experimental bound on domain size, possibly reconciling the null result of scanning magnetometry experiments with the spontaneous time reversal symmetry breaking seen in Kerr effect measurements with mesoscopic spot size ($\sim 50\mu m$) and skin depth ($\sim 150nm^{29}$).

We have shown that spontaneous currents in a chiral p-wave superconductor are highly sensitive to interface details, in particular that surface disorder leading to a μm -thickness metallic surface region can cause a suppression of more than an order of magnitude compared to naive estimates. We pro-

pose that a scenario of c-axis domain stacking, along with surface disorder, might resolve the seeming disagreement between scanning magnetometry and Kerr probes, and further suggest that the edge of a crystal fractured in vacuum might host a much lower defect density, and potentially lead to observable edge currents.

Acknowledgements: SL thanks Aharon Kapitulnik, Steven Kivelson, Kathryn Moler, and Boris Spivak for helpful discussions. This work is supported by NSERC and CIFAR at McMaster and by the Canada Research Chair and Canada Council Killam programs (CK). At Stanford, this work is supported in part by the DOE Office of Basic Energy Sciences, contract DE-AC02-76SF00515 (SL and SR), an ABB fellowship (SL), and the Alfred P. Sloan Foundation (SR).

¹ A. Mackenzie and Y. Maeno, Rev. Mod. Phys. **75**, 657 (2003).

² K. Ishida, H. Mukuda, Y. Kitaoka, K. Asayama, Z. Q. Mao, Y. Mori, and Y. Maeno, Nature 396, 658 (1998).

³ K. D. Nelson, Z. Q. Mao, Y. Maeno, and Y. Liu, Science **306**, 1151 (2004).

⁴ F. Kidwingira, J. D. Strand, D. J. Van Harlingen, and Y. Maeno, Science **314**, 1267 (2006).

J. Jang, D. G. Ferguson, V. Vakaryuk, R. Budakian, S. B. Chung, P. M. Goldbart, and Y. Maeno, Science 331, 186 (2011).

⁶ G. M. Luke, Y. Fudamoto, K. M. Kojima, M. I. Larkin, J. Merrin, B. Nachumi, Y. J. Uemura, Y. Maeno, Z. Q. Mao, Y. Mori, et al., Nature 394, 558 (1998).

⁷ G. M. Luke, Y. Fudamoto, K. M. Kojima, M. I. Larkin, B. Nachumi, Y. J. Uemura, J. E. Sonier, Y. Maeno, Z. Q. Mao, Y. Mori, et al., Physica B 289-290, 373 (2000).

⁸ J. Xia, Y. Maeno, P. Beyersdorf, M. Fejer, and A. Kapitulnik, Phys. Rev. Lett. **97**, 167002 (2006).

⁹ J. Kirtley, C. Kallin, C. Hicks, E.-A. Kim, Y. Liu, K. Moler, Y. Maeno, and K. Nelson, Phys. Rev. B 76, 014526 (2007).

C. W. Hicks, J. R. Kirtley, T. M. Lippman, N. C. Koshnick, M. E. Huber, Y. Maeno, W. M. Yuhasz, M. B. Maple, and K. A. Moler, Phys. Rev. B 81, 214501 (2010).

¹¹ M. Matsumoto and M. Sigrist, J. Phys. Soc. Japan **68**, 994 (1999).

A. Furusaki, M. Matsumoto, and M. Sigrist, Phys. Rev. B 64, 054514 (2001), 0102143v1.

¹³ M. Stone and R. Roy, Phys. Rev. B **69**, 184511 (2004).

Y. Imai, K. Wakabayashi, and M. Sigrist, Phys. Rev. B 85, 174532 (2012).

¹⁵ J. A. Sauls, Phys. Rev. B **84**, 214509 (2011).

¹⁶ S. Kashiwaya, H. Kashiwaya, H. Kambara, T. Furuta, H. Yaguchi, Y. Tanaka, and Y. Maeno, Phys. Rev. Lett. **107**, 077003 (2011).

¹⁷ S. Kashiwaya, Private communication (2014).

¹⁸ A. Mackenzie and R. Haselwimmer, Phys. Rev. Lett. 80, 161 (1998).

¹⁹ P. Ashby and C. Kallin, Phys. Rev. B **79**, 224509 (2009).

²⁰ Y. Nagato, M. Yamamoto, and K. Nagai, J. Low Temp. Phys. **110**, 1135 (1998).

A. Damascelli, D. H. Lu, K. M. Shen, N. P. Armitage, F. Ronning, D. L. Feng, C. Kim, T. Kimura, Y. Tokura, Z. Q. Mao, et al., Phys. Rev. Lett. 85, 5194 (2000), 0008462v2.

²² C. Bergemann, A. P. Mackenzie, S. R. Julian, D. Forsythe, and E. Ohmichi, Adv. Phys. **52**, 639 (2003).

²³ S. Raghu, A. Kapitulnik, and S. A. Kivelson, Phys. Rev. Lett. **105**, 163401 (2010).

²⁴ M. Sigrist and K. Ueda, Rev. Mod. Phys. **63**, 239 (1991).

²⁵ V. Ambegaokar, P. DeGennes, and D. Rainer, Phys. Rev. A 9, 2676 (1974).

²⁶ P. de Gennes, Superconductivity of Metals and Alloys (1991).

²⁷ I. A. Firmo, S. Lederer, C. Lupien, A. P. Mackenzie, J. C. Davis, and S. A. Kivelson, Phys. Rev. B 88, 134521 (2013).

²⁸ C. Veenstra, Z.-H. Zhu, M. Raichle, B. Ludbrook, a. Nicolaou, B. Slomski, G. Landolt, S. Kittaka, Y. Maeno, J. Dil, et al., Phys. Rev. Lett. 112, 127002 (2014).

²⁹ A. Kapitulnik, Private communication (2014).