Non-empirical Generalized Gradient Approximation Free Energy Functional for Orbital-free Simulations

Valentin V. Karasiev,^{1,*} Debajit Chakraborty,¹ Olga A. Shukruto,¹ and S.B. Trickey¹

¹Quantum Theory Project, Departments of Physics and of Chemistry,

P.O. Box 118435, University of Florida, Gainesville FL 32611-8435

(Dated: revised 08 October 2013)

We report the first *wholly non-empirical* generalized gradient approximation, non-interacting free energy functional for orbital-free density functional theory and use that new functional to provide forces for finite-temperature molecular dynamics simulations in the warm dense matter (WDM) regime The new functional provides good-to-excellent agreement with reference Kohn-Sham calculations under WDM conditions at a minuscule fraction of the computational cost of corresponding orbital-based simulations.

PACS numbers: 31.15.E-, 71.15.Mb, 05.70.Ce, 65.40.G-

Compared to ordinary condensed matter, the warm dense matter (WDM) regime [1, 2] poses experimental accessibility issues (e.g. inertial confinement fusion hohlraums [3]) that make computational characterization of WDM thermodynamics particularly significant. Current practice, for example Refs. [4, 5], is *ab initio* molecular dynamics (AIMD) with Born-Oppenheimer electronic forces on the ions from finite-T Kohn-Sham (KS) density functional [6–8] calculations. Computational costs for KS-AIMD scale no better than N_b^3 per MD step, with N_b the number of occupied KS orbitals. N_b grows unfavorably with increasing T. KS-AIMD thus becomes prohibitively expensive at elevated T and path integral Monte Carlo (PIMC) simulations, which have comparable computational cost, come into play [2].

A long-standing potential alternative to KS-DFT, orbital-free DFT (OFDFT), would scale linearly with system size. Use of OFDFT for WDM has been limited by clearly inadequate functionals, *e.g.* Thomas-Fermi [9], for the non-interacting kinetic energy (KE) part \mathcal{T}_s of the free energy (though TF is, of course, the proper KS limit for high T and high material densities [5]). Ground-state two-point orbital-free KE functionals [10] are, unfortunately, of little utility for extension to WDM because those two-point functionals which treat different material phases equally well are both parameterized and introduce substantial extra computational complexity. Therefore we have focused on single-point functionals.

Here we provide a new, non-empirical, generalized gradient approximation (GGA) \mathcal{T}_s functional and its associated entropy functional. They extend and rationalize the constraint-based, mildly empirically parameterized GGA functionals recently published [11]. We show that the new functionals make OFDFT-AIMD competitive with finite-T KS-AIMD calculations for accuracy and far faster. For deuterium in the WDM regime, the OFDFT AIMD and reference KS results agree well at intermediate T, $6 \times 10^4 \rightarrow 1.8 \times 10^5$ K. In the range $2 \times 10^5 \rightarrow 4 \times 10^6$ K, where computational cost makes KS-AIMD data unavailable, the OFDFT AIMD and allelectron PIMC results [12] compare well. Similarly, the OFDFT-AIMD electron heat capacities for H at different material densities agree well with reference KS calculations up to $T = 1 \times 10^6$ K.

Ref. [11] showed that well-behaved non-interacting free-energy GGA functionals should be defined in terms of distinct KE and entropic enhancement factors, $F_{\tau}(s_{\tau})$ and $F_{\sigma}(s_{\sigma})$, and showed that a useful approximation to their exact thermodynamic relationship is $F_{\sigma}(s_{\sigma}) \approx$ $2 - F_{\tau}(s_{\sigma})$. Each is a function of reduced density gradients with distinct explicit *T*-dependence, $s_{\tau}(n, \nabla n, t)$ and $s_{\sigma}(n, \nabla n, t)$, shown in detail in Ref. [11]. Here the reduced temperature is $t = T/T_{\rm F} = 2/\beta[3\pi^2 n(\mathbf{r})]^{2/3}$, with $\beta = (k_{\rm B}T)^{-1}$. Both s_{τ} and s_{σ} go to the reduced density gradient familiar in exchange GGA functionals, $s(n, \nabla n) = |\nabla n|/\{2(3\pi^2)^{1/3}n^{4/3}\}$ as $T \to 0$ K. The GGA form for the non-interacting (KS system) free energy thus is

$$\mathcal{F}_{\rm s}^{\rm GGA}[n,T] = \int d\mathbf{r} \tau_0^{\rm TF}(n) \{\xi(t) F_\tau(s_\tau) - \zeta(t) F_\sigma(s_\sigma)\}, \quad (1)$$

where τ_0^{TF} is the zero-*T* TF KE density. The functions $\xi(t)$ and $\zeta(t)$ are smooth, well-behaved combinations of Fermi-Dirac integrals, with forms given explicitly in [11]. The unaddressed problem in Ref. [11], which we resolve here, is how to get a reliable, wholly non-empirical representation of F_{τ} .

In Eq. (1), t appears such that the T = 0 K limit of the GGA free-energy is a ground-state OF-KE functional defined by the enhancement factor $F_{\tau}(s)$, that is

$$\lim_{T \to 0} \mathcal{F}_{\mathrm{s}}^{\mathrm{GGA}}[n,T] = \int d\mathbf{r} \tau_0^{\mathrm{TF}}(n) F_{\tau}(s) = \mathrm{T}_{\mathrm{s}}^{\mathrm{GGA}}[n]. \quad (2)$$

Therefore the enhancement factor $F_{\tau}(s)$ and the functional Eq. (2) are subject to T = 0 K KE constraints. These include (i) recovery of the second-order gradient expansion (GE) in the small-s limit [13], $F_{\tau}(s) \approx$ $1 + (5/27)s^2$; (ii) a non-negative Pauli potential [14–16],

$$v_{\theta}([n]; \mathbf{r}) := \frac{\delta \mathbf{T}_{\theta}}{\delta n} \equiv \frac{\delta(\mathbf{T}_{s}[n] - \mathbf{T}_{vW}[n])}{\delta n(\mathbf{r})} \ge 0, \ \forall \ \mathbf{r}, \quad (3)$$

with $T_{vW}[n] = \int d\mathbf{r} \tau_0^{TF}(n) (5s^2/3)$ the von Weizsäcker (vW) functional [17]; and (iii) recovery of vW behavior in the large-s limit.

Constraint (i) guarantees a correct description for uniform and slow-varying densities. As shown in Refs. [18, 19], positivity of v_{θ} is required to achieve molecular and solid binding. Constraint (iii) follows from the character of charge densities far from any nucleus and the so-called IP theorem [15]. However, the analytical form of the KE enhancement factor is a matter of design choice, sometimes motivated by the conjointness conjecture [20], to wit $F_{\tau}(s) \propto F_{\rm x}(s)$. Thus, the non-empirical APBEK [21] T = 0 K functional uses the PBE X enhancement factor form [22]. Manifestly it violates constraint (iii). As to (i), the GE coefficient for APBEK is 0.23889, which corresponds to the modified gradient expansion [21]. But v_{θ} from APBEK violates constraint (ii) in that $v_{\theta}^{\text{APBEK}}$ has negative singularities at nuclear positions. The behavior of v_{θ} near a nucleus, $r \approx 0$, follows from the Kato nuclear-cusp condition [23]

$$n(r) \sim e^{-2Zr} = (1 - 2Zr) + O(r^2).$$
 (4)

Thus $v_{\theta}^{\text{APBEK}}(r) \sim a/r$ with a < 0 for $r \approx 0$.

To satisfy constraints (i) and (ii) simultaneously and incorporate (iii) therefore requires a more flexible form. Constraint (iii) also occurs in the VT{84} X enhancement factor [24], so we adopt a suitably modified form for F_{τ} ,

$$F_{\tau}^{\rm VT84F}(s) = 1 - \frac{\mu s^2 e^{-\alpha s^2}}{1 + \mu s^2} + (1 - e^{-\alpha s^{m/2}})(s^{-n/2} - 1) + \frac{5s^2}{3}$$
(5)

with m = 8, n = 4. ("F" in "VT84F" denotes this free-energy adaptation.) The last term in Eq. (5) provides the correct large-s limit, constraint (iii). The parameters μ and α then must be determined from constraints (i) and (ii). Expansion of Eq. (5) at small-s gives $F_{\tau}^{\text{VT84F}}(s) = 1 + (5/3 + \alpha - \mu)s^2 + O(s^4)$. Constraint (i) imposes a relation between the two parameters, $\alpha = \mu - 5/3 + 5/27$. Evaluation of the Pauli potential for small-r from the density Eq. (4), shows that the singular term a/r becomes marginally positive for $\mu = 2.778$. That gives $\alpha = 1.2965$. Eq. (5) then fixes the kinetic and entropic enhancement factors in the free-energy functional Eq. (1), $F_{\tau}^{VT84F}(s_{\tau})$ and $F_{\sigma}^{\text{VT84F}}(s_{\sigma}) = 2 - F_{\tau}^{\text{VT84F}}(s_{\sigma})$. For comparison, we also built the non-interacting free-energy functional APBEF from the zero-T APBEK KE [21] by use of the same prescription, that is $F_{\tau}^{\text{APBEF}}(s_{\tau}) = 1 + \mu s_{\tau}^2 / (1 + s_{\tau}^2 \mu / \kappa)$

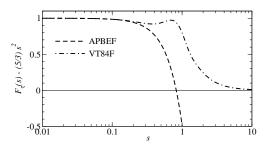


FIG. 1: VT84F and APBEF Pauli term enhancement factors $F_{\tau}(s) - (5s^2/3)$ as a function of s (T = 0 K).

TABLE I: Equilibrium lattice constants a and bulk moduli B calculated with the VT84F KE functional. OFDFT calculations with APBEK do not yield equilibrium configurations. KS LDA values are shown for comparison. All OFDFT calculations with T-independent LDA XC [28].

System/Method	a (Å)	B (GPa)
<u>sc-H</u>		
OFDFT (VT84F+LDA)	1.353	175.3
KS (LDA)[11]	1.446	108.4
fcc-Al		
OFDFT (VT84F+LDA)	4.095	120.4
KS $(LDA)[29]$	4.020	79.66

and $F_{\sigma}^{\text{APBEF}}(s_{\sigma}) = 2 - F_{\tau}^{\text{APBEF}}(s_{\sigma})$ with $\mu = 0.23889$, $\kappa = 0.804$.

Fig. 1 shows the two main differences between the VT84F and APBEF Pauli enhancement factors, $F_{\tau}(s) - (5s^2/3)$. For VT84F, $F_{\tau}(s) - (5s^2/3)$ is non-negative and vanishes at large-s and has positive slope near $s \approx 0.39$ to provide the correct sign of the corresponding $v_{\theta}^{\text{VT84F}}$ near nuclear sites. APBEF has neither feature. At small-s, both functions have similar behavior defined by the gradient expansion with similar coefficients.

We have implemented these functionals in a modified version of the PROFESS [25] code which we have interfaced to the QUANTUM ESPRESSO code [26] to support KS and OFDFT AIMD calculations on the same footing [27]. The data in Table I illustrate the critical importance of satisfying constraint Eq. (3). (Both these calculations used Perdew-Zunger local density approximation (LDA) exchange-correlation (XC) [28].) At T = 0 K, the VT84F KE functional gives binding in sc-H and fcc-Al with lattice constants underestimated by about 6% for sc-H and about 2% for fcc-Al. The APBEK functional has typical ordinary GGA KE functional behavior. It fails to yield binding because of violation of constraint Eq. (3) [18]. The bulk moduli from VT84F, however, are higher than the reference KS values.

To test the OF functionals at finite T, we started from static calculations with cold nuclei and hot electrons. Such a situation arises, for example, when a target is

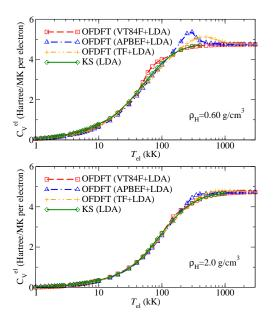


FIG. 2: Electronic heat capacity, $C_{\rm V}^{\rm el}$, as a function of electronic T for sc-H at material density $\rho_{\rm H}$ =0.60 and 2.0 g/cm³.

irradiated by a femtosecond laser pulse [30]. Calculations were done for sc-H at material density $\rho_{\rm H} = 0.60$ and 2.0 g/cm³ ($r_s = 1.650$ and 1.105 bohr respectively) with 64 atoms in the simulation cell. The reference KS calculations used 8 atoms in a supercell and a $13 \times 13 \times 13$ Monkhorst-Pack Brillouin zone grid [31]. Our transferable PAW data set [32] was employed in the KS calculations, and a similarly transferable local pseudopotential [11] was used in the OFDFT calculations. For this stage of testing, ordinary PZ LDA XC again was used [28]. Owing to machine-time limitations, we were able to complete KS calculations only up to $T = 4 \times 10^5$ K for $\rho_{\rm H} = 0.60$ g/cm³ and to 10^6 K for $\rho_{\rm H} = 2.0$ g/cm³.

Fig. 2 compares the electronic heat capacity, $C_{\rm V}^{\rm el} =$ $(\partial E^{\rm el}/\partial T_{\rm el})_{\rm V}$, where $E^{\rm el}$ is the electronic internal energy and $T_{\rm el}$ is the electronic temperature and the units are per atom. At low T, $C_{\rm V}^{\rm el}$ goes linearly with T. In the high-Tlimit, it goes to the classical ideal gas value, $(3/2)k_{\rm B} =$ 4.750 Hartree/megaK per particle. Values from the new VT84F functional agree quite well with the KS data for the whole range of T, except for a small deviation near 80 kK for $\rho_{\rm H} = 0.60 \text{ g/cm}^3$. Both the VT84F and KS values exhibit only a weak dependence on material density and converge slowly to the TF limit, which is reached at $T \approx$ 1500 kK. By comparison, $C_{\rm V}^{\rm el}$ values from the APBEF and TF functionals agree well with the KS data for low T, up to about 60 kK for $\rho_{\rm H} = 2.0$ g/cm³. But for the lower density, the APBEF results deviate from the KS data up to 20% for $T_{\rm el}$ between approximately 150 kK and 600 kK, whereas the TF results have a comparable deviation in the range of about 200 kK < T < 900 kK. A

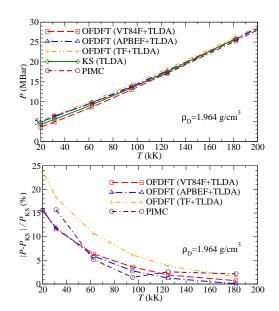


FIG. 3: Upper panel: pressures for OFDFT and KS AIMD, both with explicitly *T*-dependent XC [34]) compared with PIMC [12] results for Deuterium at $\rho_{\rm D} = 1.964$ g/cm³ ($r_{\rm s} = 1.40$ bohr). Lower panel: relative differences of OFDFT and PIMC pressures with respect to KS values.

technical point is that the second derivative discontinuity of fits used in the OFDFT calculations (see Ref. [11]) affects the OFDFT results for $C_{\rm V}^{\rm el}$ at $T \approx T_{\rm F}/2$.

The second finite-T test of our new functional was to calculate the deuterium equation of state (EOS) in the WDM regime [33]. All the AIMD simulations were performed with 64-512 atoms in the simulation cell (depending on material density) using the NVT ensemble regulated by the Andersen thermostat. For KS calculations at $T \leq 31,250$ K, we used a $3 \times 3 \times 3$ Monkhorst-Pack k-grid [31], while for higher T a single Γ -point was used. All the calculations used an explicitly T-dependent LDA (TLDA) XC functional [34]; see Ref. [32] for justification.

The upper panel of Fig. 3 compares pressures for deuterium at $\rho_{\rm D}$ =1.964 g/cm³ ($r_{\rm s}$ = 1.40 bohr) from OFDFT and KS AIMD simulations, along with PIMC results. Our VT84F functional tends to underestimate the pressure while both TF and APBEF overestimate it. However, our new functional reduces the error at T = 200 kK to 15% compared to the TF error of 24%. Note that APBEF, which fails to predict an equilibrium ground state, nevertheless gives about the same relative pressure error as VT84F, hence provides an inconsistent description. The error in the OFDFT values decreases with increasing T, such that at T = 95,250 K that error is about 3 % for the two GGAs versus 6 % for TF. At T = 181,825 K (the highest T for which we were able to complete the KS AIMD simulation), that error is 1.5 %for TF compared to tenths of a percent for VT84F (and for APBEF as well). Comparison of PIMC to KS gives

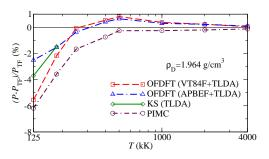


FIG. 4: Excess pressure relative to the TF model for OFDFT (APBEK and VT84F functionals), KS and PIMC [12], for deuterium at material density $\rho_{\rm D} = 1.964$ g/cm³ ($r_{\rm s} = 1.40$ bohr).

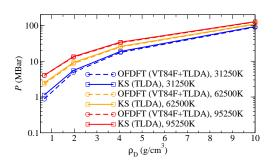


FIG. 5: Pressure vs. material density for selected temperatures calculated by OFDFT and KS AIMD for deuterium.

relative differences of essentially the same magnitude as the OFDFT calculations which use the new functionals. At the lowest temperature, T = 31,250 K, PIMC overestimates the pressure by 15%, with the error decreasing rapidly with increasing T.

In the high-T TF limit, the system goes over to a fully ionized electron-ion plasma. Fig. 4 shows the excess pressure relative to the TF model for $125,000 \leq T \leq 4,000,000$ K. For T = 125,000 and 181,825 K, where KS data are available, both VT84F and APBEF, provide excellent agreement (within about 2%). Our OFDFT results also are in reasonably good agreement with the PIMC data (almost within the margin of numerical error).

Fig. 5 compares KS and OFDFT pressures for deuterium as a function of $\rho_{\rm D}$ for three temperatures. The small deviations of the values from the VT84F functional with respect to the KS values at lowest density, $\rho_{\rm D} = 0.674$ g/cm³, T=31,250 K, diminish quickly with increasing $\rho_{\rm D}$ or increasing T.

Fig. 6 compares KS and OFDFT ion pair-correlation functions (PCF) for two temperatures. The upper panel (T = 31, 250 K) demonstrates that all the OFDFT calculations predict structural properties at this temperature in reasonable agreement with the KS results, except for some discrepancies (peaks) near r = 1.0Å. We suspect,

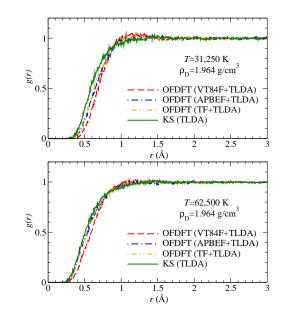


FIG. 6: The OFDFT and KS ion pair-correlation function for T=31,250 K (upper panel) and T=62,500 K (lower panel.

but have not been able to confirm, that those peaks are related to nuclear site singularities in the GGA Pauli potential, Eq. (3). Those singularities could lead to peaks such as seen in hard- or soft-sphere liquid PCFs [35]. Note also that the peaks are consistent with the overly large bulk moduli via the compressibility sum rule [36]. In any event, for T = 62,500 K and above, the agreement between OFDFT and KS PCFs becomes satisfactory.

Comparison of computational times per AIMD step for OFDFT and KS is in Fig. 7. The calculations were done on a single CPU to provide the most favorable case for KS (no parallel overhead). The OFDFT timings are essentially independent of T and faster than corresponding KS AIMD runs by from one to two orders of magnitude for the range of T shown. In practice, the KS calculations typically need 8 to 64 CPUs for reasonable turn-around. In that case, the OFDFT advantage is substantially greater.

In summary, we have presented a new, wholly nonempirical parameterization of a ground-state orbital-free KE functional and used it to generate new kinetic and entropic non-interacting free-energy functionals. These new functionals have several virtues. First, the groundstate part gives a reasonable description of the groundstate solid for sc H and fcc Al, something not achieved by any other non-empirical KE GGA. Second, the consequent free-energy functionals give good WDM properties for sc-H in the static lattice case (*e.g.* electronic heat capacity) and provide a competitive-quality AIMD simulation of the deuterium EOS. All of this is with the longpromised computational speed advantage of OFDFT.

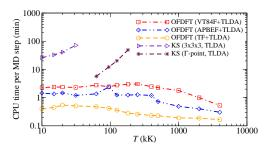


FIG. 7: CPU time per AIMD step as a function of T for OFDFT-MD calculations compared to the KS-MD data. Deuterium at $\rho_{\rm D} = 1.964$ g/cm³ ($r_{\rm s} = 1.40$ bohr), 128 atoms in simulation cell.

We thank T. Sjostrom for valuable discussions. This work was supported by the U.S. Dept. of Energy TMS grant DE-SC0002139. We also acknowledge the University of Florida High-Performance Computing Center for providing computational resources and technical assistance.

- * Electronic address: vkarasev@qtp.ufl.edu
- M.P. Surh, T.W. Barbee III, and L.H. Yang, Phys. Rev. Lett. 86, 5958 (2001).
- [2] K.P. Driver and B. Militzer, Phys. Rev. Lett. 108, 115502 (2012).
- [3] Basic Research Needs for High Energy Density Laboratory Physics U.S. Dept. Energy (2010); Chap. 6 and refs. therein.
- [4] M.P. Desjarlais, J.D. Kress, and L.A. Collins, Phys. Rev. E 66, 025401 (2002).
- [5] D.A. Horner, F. Lambert, J.D. Kress, and L.A. Collins, Phys. Rev. B 80, 024305 (2009).
- [6] N.D. Mermin, Phys. Rev. 137, A1441 (1965).
- [7] M.V. Stoitsov and I.Zh. Petkov, Annals Phys. 185, 121 (1988).
- [8] R.M. Dreizler in *The Nuclear Equation of State, Part* A, W. Greiner and H. Stöcker eds., NATO ASI B216 (Plenum, NY, 1989) 521.
- [9] R.P. Feynman, N. Metropolis, and E. Teller, Phys. Rev. 75, 1561 (1949).
- [10] J. Xia and E.A. Carter, Phys. Rev. B 86, 235109 (2012) and refs. therein.
- [11] V.V. Karasiev, T. Sjostrom, and S.B. Trickey Phys. Rev. B 86, 115101 (2012).

- [12] S.X. Hu, B. Militzer, V.N. Goncharov, and S. Skupsky, Phys. Rev. B 84 224109 (2011).
- [13] C.H. Hodges, Can. J. Phys. **51**, 1428 (1973).
- [14] M. Levy, and H. Ou-Yang, Phys. Rev. A 38, 625 (1988).
- [15] M. Levy, J.P. Perdew, and V. Sahni, Phys. Rev. A 30, 2745 (1984).
- [16] C. Herring, Phys. Rev. A 34, 2614 (1986).
- [17] C.F. von Weizsäcker, Z. Phys. 96, 431 (1935).
- [18] V.V. Karasiev, R.S. Jones, S.B. Trickey, and F.E. Harris, Phys. Rev. B 80, 245120 (2009).
- [19] V.V. Karasiev and S.B. Trickey, Comput. Phys. Commun. 183, 2519 (2012).
- [20] H. Lee, C. Lee, and R.G. Parr, Phys. Rev. A 44, 768 (1991).
- [21] L.A. Constantin, E. Fabiano, S. Laricchia, and F. Della Sala, Phys. Rev. Lett. 106, 186406 (2011).
- [22] J.P. Perdew, K. Burke, and M. Ernzerhof, Phys. Rev. Lett. 77, 3865 (1996); erratum Phys. Rev. Lett. 78, 1396 (1997).
- [23] T. Kato, Commun. Pure Appl. Math. 10, 151 (1957).
- [24] A. Vela, J.C. Pacheco-Kato, J.L. Gázquez, J.M. del Campo, and S.B. Trickey, J. Chem. Phys. 136, 144115 (2012).
- [25] G.S. Ho, V.L. Lignères, and E.A. Carter, Comput. Phys. Commun. **179**, 839 (2008); L. Hung, C. Huang, I. Shin, G.S. Ho, V.L. Lignères, and E.A. Carter, Comput. Phys. Commun. **181**, 2208 (2010).
- [26] P. Giannozzi *et al.*, J. Phys.: Condens. Matter **21**, 395502 (2009).
- [27] V.V. Karasiev, T. Sjostrom, and S.B. Trickey, to be published.
- [28] J.P. Perdew, and A. Zunger, Phys. Rev. B 23, 5048 (1981).
- [29] J.C. Boettger and S.B. Trickey, Phys. Rev. B 53, 3007 (1996).
- [30] R. Ernstorfer, M. Harb, C.T. Hebeisen, G. Sciaini, T. Dartigalongue, and R.J.D. Miller, Science 323, 1033 (2009).
- [31] H.J. Monkhorst and J.D. Pack, Phys. Rev. B 13, 5188 (1976).
- [32] V.V. Karasiev, T. Sjostrom, and S.B. Trickey, Phys. Rev. E 86, 056704 (2012).
- [33] J.M. McMahon, M.A. Morales, C. Pierleoni, and D.M. Ceperley, Rev. Mod. Phys. 84, 1607 (2012).
- [34] F. Perrot and M.W.C. Dharma-wardana, Phys. Rev. B 62, 16536 (2000); *ibid.* 67, 079901 (2003).
- [35] H.C. Anderson, J.D. Weeks, and D. Chandler, Phys. Rev. A 4, 1997 (1971).
- [36] J.S. Rowlinson, Rpt. Prog. Phys. 28, 169 (1965). See Eq. (3.16).