BOTTOMONIUM AND BOTTOMONIUM-LIKE STATES AND DECAYS AT BELLE

G. TATISHVILI^a

Pacific Northwest National Laboratory 902 Battelle Boulevard, Richland, WA, USA

Recent results from the Belle experiment are presented. We report the results of the first observation of P-wave spin-singlet Bottomonium states, observation of two charged Bottomonium-like resonances and the first observation of the radiative transition $h_b(1P) \rightarrow \eta_b(1S)\gamma$ at the $\Upsilon(5S)$ resonance region.

We report the results of the first observation of P-wave spin-singlet Bottomonium states $h_b(1P)$ and $h_b(2P)$ produced in the $\Upsilon(5S)$ region. We used a 121.4 fb⁻¹ data sample collected near the peak of the $\Upsilon(5S)$ resonance with the Belle detector at the KEKB asymmetric-energy e⁺e⁻ collider. The Belle detector is a large-solid-angle magnetic spectrometer consisting of a central drift chamber, an array of aerogel threshold Cherenkov counters, electromagnetic calorimeter composed of CsI(Tl) crystals located inside a superconducting solenoid with 1.5 T magnetic field. The detector is described in detail elsewhere ¹.

The $h_b(nP)$ states were produced via $e^+e^- \rightarrow h_b(nP)\pi^+\pi^-$ and observed in the $\pi^+\pi^-$ missing mass spectrum of hadronic events ². The $\pi^+\pi^-$ missing mass was calculated by formula $M^2_{\text{miss}} = (P_{\Upsilon(5S)} - P_{\pi+\pi^-})^2$, where $P_{\Upsilon(5S)}$ (4-momentum of the $\Upsilon(5S)$) was determined from the beam momenta. $P_{\pi+\pi^-}$ is the 4-momentum of the $\pi^+\pi^-$ system. The background subtracted inclusive M_{miss} spectrum is presented in Fig.1. To determine the number of produced resonant decays the M_{miss} spectrum was fitted separately into three adjacent regions. The measured masses of $h_b(1P)$ and $h_b(2P)$ states are $M=(9898.2_{-1.0-1.1}^{+1.1+1.0})$ MeV/c² and $M=(10259.8\pm0.6_{-1.0}^{+1.4})$ MeV/c², respectively. Using the measured h_b and world average masses of $\chi_{bJ}(nP)$ states we determine the hyperfine

^a On behalf of the Belle Collaboration

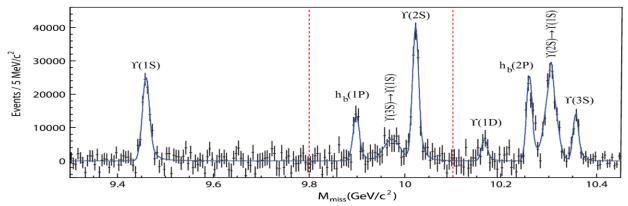


FIG. 1 The background subtracted inclusive M_{miss} spectrum (points with errors). The vertical lines indicate boundaries of the fit regions. Overlaid smooth curve is the resulting fit function.

splittings to be $\Delta M_{\rm HF} = (\pm 1.7 \pm 1.5)$ and $(\pm 0.5 \ ^{\pm 1.6}_{-1.2})$ MeV/c² for $h_b(1P)$ and $h_b(2P)$, respectively which are consistent with zero. We measured the ratio of cross sections $R = \sigma(h_b(nP)\pi^+\pi^-) / \sigma(\Upsilon(2S)\pi^+\pi^-)$ to be $0.45\pm0.08 \ ^{\pm 0.07}_{-0.12}$ for the $h_b(1P)$ and $0.77\pm0.08 \ ^{\pm 0.22}_{-0.17}$ for the $h_b(2P)$, which indicates that $h_b(nP)\pi^+\pi^-$ and $\Upsilon(2S)\pi^+\pi^-$ proceed at similar rates despite the fact that the production of $h_b(nP)$ requires a spin flip of a *b* quark. The angular analysis of the $\Upsilon(5S) \rightarrow h_b(1P)\pi^+\pi^-$ transition indicates spin parity of $J^P=1^+$ for the $h_b(1P)$ state. We also analyzed 711fb⁻¹ data at the $\Upsilon(4S)$ resonance to search for $h_b(1P)\pi^+\pi^-$ transition and set an upper limit on the ratio of $\sigma(e^+e^- \rightarrow h_b(1P)\pi^+\pi^-)$ at the $\Upsilon(4S)$ to that at the $\Upsilon(5S)$ of 0.27 at 90% C.L.

The analysis of di-pion transition of $\Upsilon(5S)$ resonance shows a high rates of $\Upsilon(5S) \rightarrow \Upsilon(nS)\pi^{+}\pi^{-}$ (n=1,2,3) and $\Upsilon(5S) \rightarrow h_{b}(mP)\pi^{+}\pi^{-}$ (m=1,2) which indicates contribution of exotic mechanisms in the $\Upsilon(5S)$ decays. We report results of study of resonant substructure in the decays of $\Upsilon(5S) \rightarrow \Upsilon(nS)\pi^{+}\pi^{-}$ (n=1,2,3) and $\Upsilon(5S) \rightarrow h_{b}(mP)\pi^{+}\pi^{-}$ $(m=1,2)^{-3}$. Fig.2 (a) and 2(b) show Dalitz distributions – the maximum value of the two $M^{2}[\Upsilon(2S)\pi^{\pm}]$ versus $M^{2}(\pi^{+}\pi^{-})$ for $\Upsilon(2S)$ sideband and signal regions, respectively. Two horizontal bands in Fig. 2(b) indicate existence of structures in $\Upsilon(nS)\pi$ system near 10.61 GeV/c² ($Z_{b}(10610)$) and 10.65 GeV/c² ($Z_{b}(10650)$). Fig.3 show the yield of $\Upsilon(5S) \rightarrow h_{b}(mP)\pi^{+}\pi^{-}$ (m=1,2) as a function of pion missing mass. A clear two-peak structure indicates the production of $Z_{b}(10610)$ and $Z_{b}(10650)$. In total we observed two $Z_{b}(10610)$ and $Z_{b}(10650)$ Bottomonium-like resonances in five different decay channels $\Upsilon(nS)\pi^{\pm}$ (n=1,2,3) and $h_{b}(mP)\pi^{\pm}$ (m=1,2). The minimal quark content of the $Z_{b}(10610)$

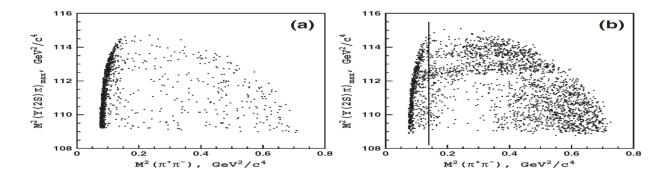


FIG. 2 Dalitz plots for the $\Upsilon(2S)$ sideband (a) and $\Upsilon(2S)$ signal (b) regions. Vertical line shows the cut which allows to remove a background from photon conversions in the detector elements.

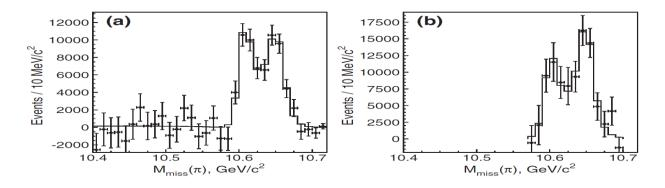


FIG. 3. The $h_b(1P)$ (a) and $h_b(2P)$ (b) yields as a function of the missing mass recoiling against the pion. Fit results are presented as a histograms.

and $Z_b(10650)$ requires a four quark combination. Weighted average values of masses and widths over all five channels are $M=10607.2\pm2.0 \text{ MeV/c}^2$, $\Gamma=18.4\pm2.4 \text{ MeV}$ for the $Z_b(10610)$ and $M=10652.2\pm1.5 \text{ MeV/c}^2$, $\Gamma=11.5\pm2.2 \text{ MeV}$ for the $Z_b(10650)$. The measured masses of these states are a few MeV/c² above the thresholds for the open beauty channels which suggests that their internal dynamics is dominated by the coupling to *B* meson pairs ⁴.

The radiative transition to the $\eta_b(1S)$ is expected to be one of the dominant decay modes of the $h_b(1P)$. We report the first observation of the radiative transition $h_b(1P) \rightarrow \eta_b(1S)\gamma^5$. In the decay chain $\Upsilon(5S) \rightarrow Z^+_b \pi^-, Z^+_b \rightarrow h_b(1P)\pi +, h_b(1P) \rightarrow \eta_b(1S)\gamma$ we reconstruct only the $\pi -, \pi +$ and γ . We search for the $\eta_b(1S)$ signal in the distribution of $\Delta M_{\text{miss}}(\pi^+\pi^-\gamma) - M_{\text{miss}}(\pi^+\pi^-) + m[h_b(1P)]$ (see Fig.4). Observed signal parameterized by a non-relativistic Breit-Wigner function, the combinatorial background – by an exponential function.

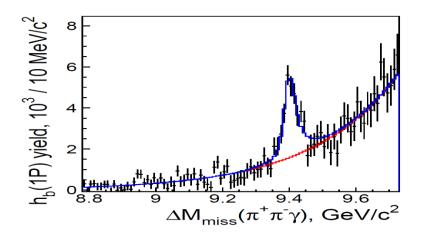


FIG. 4 $\Delta M_{\text{miss}}(\pi^+\pi^-\gamma)$ distribution of the $h_b(1P)$ yield with fit result superimposed.

We obtained the single most precise measurement of the $\eta_b(1S)$ mass, $(9401.0\pm1.9_{-2.4}^{+1.4})$ MeV/c², which corresponds to the hyperfine splitting $\Delta M_{\text{HF}}[\eta_b(1S)] = (59.3\pm1.9_{-1.4}^{+2.4})$ MeV/c². We report the first measurement of the $\eta_b(1S)$ width (12.4 _4.6-3.4) MeV. For the branching fraction we find $B[h_b(1P) \rightarrow \eta_b(1S)\gamma] = (49.8\pm6.8_{-5.2}^{+10.9})$ % which agrees with the theoretical expectations ⁶.

Acknowledgments

We thank the KEKB group for excellent operation of the accelerator; the KEK cryogenics group for efficient solenoid operations; the KEK computer group and the NII for valuable computing and SINET4 network support. We acknowledge support from MEXT, JSPS and Nagoya's TLPRC (Japan); ARC and DIISR (Australia); NSFC (China); MSMT (Czechia); DST (India); MEST, NRF, NSDC of KISTI, and WCU (Korea); MNiSW (Poland); MES and RFAAE (Russia); ARRS (Slovenia); SNSF (Switzerland); NSC and MOE (Taiwan); and DOE and NSF (USA).

References

- 1. S.Kurokawa and E.Kikutani, Nucl. Instrum. Methods Phys. Res. Sect. A 499, 1(2003).
- 2. I. Adachi et al, Phys. Rev. Lett. 108, 032001 (2012).
- 3. A. Bondar et al, Phys. Rev. Lett. 108, 122001 (2012).
- 4. A. Bondar et al, Phys. Rev. D 84, 054010 (2011).
- 5. I. Adachi et al, arXiv:1110.3934v1 [hep-ex] 18 Oct 2011.
- 6. S. Godfrey and J. L. Rosner, *Phys. Rev.* D 66, 014012 (2002).