1	Field-control, phase-transitions, and life's emergence
2	
3	
4	Gargi Mitra-Delmotte 1* and A.N. Mitra 2*
5	
6	
7	¹ 39 Cite de l'Ocean, Montgaillard, St.Denis 97400, REUNION.
8	e.mail : <u>gargijj@orange.fr</u>
9	2
10	² Emeritius Professor, Department of Physics, Delhi University, INDIA; 244 Tagore Park,
11	Delhi 110009, INDIA;
12	e.mail : <u>ganmitra@nde.vsnl.net.in</u>
13	
14	
15	
16	
17	
18	*Correspondence:
19 20	Gargi Mitra-Delmotte ¹
20 21	e.mail : <u>gargijj@orange.fr</u>
21	c.mail. gargijj@orange.m
22	A.N. Mitra ²
23 24	e.mail : <u>ganmitra@nde.vsnl.net.in</u>
2 4 25	e.man : gammua@nde.vsm.net.m
25 26	
20	
28	
29	
30	
31	
32	
33	
34	
35	
36	
37	
38	Number of words: ~11511 (without Abstract, references, tables, and figure legends)
39	7 figures (plus two figures in supplementary information files).
40	
41	
42	
43	
44	
45	
46	

47 Abstract

Instances of critical-like characteristics in living systems at each organizational level (bio-molecules to ecosystems) as well as the spontaneous emergence of computation (Langton), do suggest the relevance of self-organized criticality (SOC). But extrapolating complex bio-systems to life's origins, brings up a paradox: how could simple organics--lacking the 'soft matter' response properties of today's complex bio-molecules--have dissipated energy from primordial reactions (eventually reducing CO₂) in a controlled manner for their 'ordering'? Nevertheless, a causal link of life's macroscopic irreversible dynamics to the microscopic reversible laws of statistical mechanics is indicated via the 'functional-takeover' of a soft magnetic scaffold by organics (c.f. Cairns-Smith's "crystal-scaffold"). A field-controlled structure offers a mechanism for bootstrapping--bottom-up assembly with top-down control: its super-paramagnetic colloidal components obey reversible dynamics, but its dissipation of magnetic (H)-field energy for aggregation breaks time-reversal symmetry. The responsive adjustments of the controlled (host) mineral system to environmental changes would bring about mutual coupling between random organic sets supported by it; here the generation of long-range correlations within organic (guest) networks could include SOC-like mechanisms. And, such cooperative adjustments enable the *selection* of the *functional* configuration by altering the inorganic dipolar network's capacity to assist a spontaneous process. A non-equilibrium dynamics could now drive the kinetically-oriented system (trimming the phase-space via sterically-coupled organics) towards a series of phase-transitions with appropriate organic replacements "taking-over" its functions. Where available, experiments are cited in support of these speculations and for designing appropriate tests. Key words: field-controlled colloids; proto-metabolic cycle; slow driving; long-range correlation; organic "takeover"; phase-transition; feedback

93 **1 Introduction**

94

The implications of minerals in life's emergence were first envisaged by Goldschmidt 95 96 (1952) and Bernal (1949); these included concentration (adsorption) and catalysis, besides chirality of organics via association with crystal-surfaces. This motivated many 97 works (see Arrhenius 2003; Carter 1978; Ferris 1999; Hazen and Sverjensky 2010; 98 Jacoby 2002; Lahav 1999; Lambert 2008; Schoonen et al 2004; Seigel and Seigel 1981, 99 100 and references therein), and inspired scenarios exploring the resemblance of ancient enzyme-clusters to mineral ones in metabolism-first approaches to life's origins (Cody et 101 102 al 2000; McGlynn et al 2009; Russell and coworkers (Sect.6.3); Wachtershauser 1988). Hazen (2006) reviews the role of mineral surfaces for assistance at two stages of 103 increasing complexity, viz. (1) emergence of biomolecules, and (2) emergence of 104 macromolecular systems. These in turn cover three aspects: (i) possible enhanced self-105 assembly of lipids in the presence of minerals (Deamer and Pashley 1989; Luisi 1989; 106 Hanczyc et al 2003; Chen et al 2004); (ii) polymerization of amino acids and nucleic 107 acids, (Sowerby 1996; Uchihashi et al 1999; Lahav et al 1978; Ferris 1993; Liu and Orgel 108 109 1998; Orgel 1998) where Smith (1998) uses channels of zeolites as a packing constraint to help polymerization; and (iii) selective adsorption onto mineral surfaces, of organics 110 (Churchill et al 2004; Carter 1978; Lowenstam and Weiner 1989). The latter include 111 112 chiral molecules (Lahav 1999; Jacoby 2002; Hazen and Sholl 2003), although Hazen (2006) also mentions other mechanisms for chiral selection like determinate vs chance 113 local processes. Apart from parity violation in beta-decay; he considers chiral-selective 114 photolysis by circular-polarized synchrotron radiation from neutron stars (Bailey et al. 115 1998; Podlech 1999); magnetochiral photochemistry (Rikken and Raupach 2000); and at 116 smaller scales the amplification of slight chiral excesses via Bose-Einstein condensation 117 (Chela-Flores 1994), or chiral self-assembly of polymers (Bolli et al. 1997; Lippmann 118 and Dix 1999; Saghatelian et al. 2001) or simply crystals (Eckert et al. 1993; Lahav and 119 Leiserowitz 1999). 120

121

According to Hazen (2006), Cairns-Smith's (1968) theory is the most extreme form of 122 mineral-based hypotheses positing that clay crystals were the precursors of today's 123 replicators. As we see it, in this two-level scenario, the *hosting* inorganic layer or the 124 125 crystal-organization—call it level-I (depicted as a white pin board in Figure 1a), -- offers top-down control and assistance for the bottom-up assembly of organic materials into 126 complex patterns building up from *randomly* reacting/interacting entities in the 'guest' 127 layer—call it level-II (depicted with coloured beads, lower Figure 1a). In the latter, 128 chemical reactions lead to building blocks, small polymers, proto-metabolic reactions, 129 etc. while weak physical interactions (e.g. Hunding et al 2006) lead to small assemblies. 130 131 Now, level-I's own crude *functional organization* acts as a selection/'trimming' mechanism for 'fishing out' constructs with superior function (information-propagation 132 capacity) from the multitude of species forming at level-II. This leads to a gradual 133 134 replacement of the inorganic organization by organic modules (coloured pattern, upper Figure 1a), whose recruitment by a functional system --aided by complementary 135 interactions-- is crucial for their dynamic stability (see Sect.3); conceptually too, this 136 137 relates structure of the organic module to its function. Also, level-II products favouring propagation of template-information (level-I) enable *feedback* between the levels. But, 138

unlike hard crystals, a soft fractal organization seems a more natural origin for biocomplexity. To that end, a colloidal-gel scaffold (Sect.6) seems promising as a
dynamically stable confining medium compatible with the key role of diffusioncontrolled reactions in cellular biochemistry (Kopelman 1989; Konkoli 2009). A gradual
'telescurr' bu ensurie medules is also assist to visualize visualize a demensio increasion

- 143 'takeover' by organic modules is also easier to visualize via a dynamic inorganic modular 144 organization, e.g. soft colloids (Russell et al 1990), provided one can associate them with
- 145 a crystal-like organization, towards a formal theory.
- 146

Now, unlike mineral-based bottom-up approaches adhering to the "metabolism-first" 147 camp, the crystal-scaffold theory proposes a pre-existing template-organization, thus 148 upholding the "genes-first" one. The former tells how local mineral-organic interactions 149 can assist guest-level-II reactions, while the latter considers global aspects, i.e., bio-like 150 functions linked to a cooperative organization of mineral-hosts. Indeed, these are 151 complementary, and roughly correspond to the 2-tier organization of living systems: the 152 control-network-level-I of complex biomolecules (proteins, nucleic acids, lipids, 153 carbohydrates, etc) maps to the hosting functional mineral-organization, and the 154 155 metabolic network-level-II maps to the (guest) organic reactions/interactions. In this federal-like anatomy of a living system, each tier/sub-system functions independently-156 albeit constrained by feedback-coupling (c.f. life's irreducible structure (Polyani 1968)). 157 Now, the second correspondence-- between guest reactions/interactions and metabolic-158 network-level-II-- is easier to visualize than the first one (Sect.3). Indeed, while 159 *macroscopic energy flow* in the metabolic reaction cycles can be mapped to that in 160 similar organic attractors in abiogenesis, we still need a mapping -- albeit in terms of 161 inorganic matter-- for the control-network (level-I) capable of microscopic energy 162 transactions. This can be seen at the level of the components undergoing infinitesimal 163 conformational changes to traverse a continuous energy landscape, or even at the global 164 system level, where diverse closely spaced states in genotype-space are accessible via 165 environmental fluctuations. Sure enough, open living systems can harness fluctuations --166 at component (for work-cycles) and (evolving) system levels—unlike technological 167 devices, sealing off external noise. 168

169

Now, mechanisms consuming free energy in the least time provide a natural basis for 170 171 energy flows to select (pre-biotic/genetic) amongst dissipative structures (Annila and Salthe 2012). And selection could have started on "technologically simpler" (Cairns-172 Smith 2008) variations in energy channeling mechanisms (c.f. complex organic 173 functional networks building up from scratch): Analogous to interdependent metabolism 174 and replication, in abiogenesis, a spontaneous process provides a thermodynamic 175 incentive for sustaining the continuity of an *environment-coupled cooperative network* 176 assisting its occurrence (function). Complex replacements of the network could have 177 arisen via different mechanisms, including self-organized criticality (SOC; Sect.2) among 178 candidates despite its lack of a predictable framework. Note that otherwise in the origins 179 of life its role seems limited if only guest-level-II processes are considered, since proto-180 metabolic reactions or weak interactions between organics dispersed in random mixtures 181 alone cannot suffice for SOC to be effective. [As for relative orders of magnitude, bond 182 183 energies involved in covalent bonds vs those for Van der Waals clusters bear the ratio: several eV vs a fraction of an eV (Kreuzer 2005), compared to thermal energy (k_BT) of 184

 \sim hundredth of an eV]. In the absence of an instructional principle, a random process of 185 putting together simple organic building blocks (or mineral-particle-bound ones), into an 186 intricate informational system would seem futile in view of the negligible probabilities at 187 188 each step, for one wonders what interactive mechanisms are needed to ensure that random mixtures be *stable* enough to stay together to facilitate long-range correlations 189 between them. Thus to reconcile the slow evolution of pure thermodynamic processes 190 with the faster one of life's, a mechanism (e.g. trimming phase-space) is needed to break 191 192 free from the constraints of thermodynamics, while paying obeisance to it. To that end, inspired by Cairns-Smith's pre-existing crystal-organization, we look to the signatures of 193 194 *fields* on some collectively interacting entities at the inorganic-host-level-I that could have conferred on them the capacity to assist in the advanced stages of complexity, viz. 195 emergence of replicators evolving via natural selection (Hazen 2006). In particular, the 196 advantage of an external H-field-cum-magnetic nano-particles (MNPs), vis-à-vis say an 197 electric field controlled system of particles, relates to the diamagnetic properties of nano-198 sized organics; thus anchoring the latter to mineral colloids responsive to an H-field can 199 be used as an indirect means to exert control on them (there being associated dielectric 200 201 properties with both mineral and organic colloids).

202

Among possible scenarios, one may consider its potential to give its responsive nano-203 scale materials 1) a dynamical basis of orientation in a liquid phase enabling formation of 204 aggregates due to dipolar interactions (Taketomi 2011), leading to 2) a response to the 205 external by the generated internal field in the interacting system (Huke and Lücke 2004; 206 Sect.4), whose global evolution would also depend on the susceptibility of its materials to 207 external factors (such as temperature). This quintessential analogue-information system 208 (Palm and Korenivski 2009) seems plausible as a scaffold for the emergence of life as it 209 has potential for cooperative interactions at two levels: a) a colloid component, whose 210 spins (exchange-coupled in MNP lattice) constitute the particle's composite spin, and b) 211 the dipolar interactions between the components themselves. Indeed, anisotropic dipolar 212 interactions in fluids impinge on fundamentals, such as direction dependence, intrinsic 213 long range nature and susceptibility to external forces (Wei and Patey 1992; Weis et al 214 1992; see Klapp 2005 plus references; Sect.4), and are biologically intriguing (Tavares et 215 al 1999). In ferrofluids (single-domain MNP suspensions in carrier liquids), these can 216 lead to correlations between neighbouring dipoles in growing fractal clusters, wherein to 217 minimize dipolar energy, dipoles prefer to be parallel head-to-tail or antiparallel side-to-218 side (Pastor-Satorras and Rubí 1995; 1998). In zero-field (for particles with large 219 magnetic moments) dipolar interactions can lead to isotropic fractal aggregates. 220 qualifying them as SOC systems (no external driving). Thus the expected field-induced 221 scaling behaviour was described as the response of this fractal equilibrium system at the 222 critical point to the small external field conjugated to its order parameter (Botet et al 223 2001). Now, the change from zero-field with diffusion-limited aggregation to a field-224 driven one in moderate fields is expected to reduce the fractal dimension of the reversible 225 structures (c.f. micro-particles, Domínguez-García and Rubio 2010). The intermediate 226 regime suggests an access to statistical features like scaling on the one hand, as well as 227 controlled mobility on the other, via field-control. These ingredients offer a confined 228 biological-like (level-I) system with potential for feedback effects: its susceptible global-229 configuration—dictating function-- cannot be determined from properties of its 230

- components alone, and it can *influence* the orientations/dynamics of sterically-coupled
- 232 organics at guest-level-II (Sect.5). Here, responsive adjustments to changing external
- 233 influences (via size and magnetic moment of incoming MNPs, reactions or interactions at
- level-II, fluxes, etc) can affect the network's capacity to 'function' (say transport,
- 235 Sect.4.6), thus providing a basis for selection of a configuration. The potential to
- collectively respond to external changes seems an important requirement for a hosting-
- 237 scaffold (level-I) in view of the penetrating influence of the environment upon a living
- 238 system whose internal state adjusts to changes in the former.
- 239

Further, the ability of far-from-equilibrium living systems to act as conduits of energy 240 flow equips them with dynamic stability. The construction of their dynamical nano-241 components/subsystems calls for a scaffold-medium with reversible interactions enabling 242 their interplay with external fluxes, thermal motion, etc. (c.f. convergence of energies, 243 Fig.2 in Phillip and Quake (2006)) Such a controlled organization with reversible 244 dynamics (Whitesides and Boncheva 2002) —as a starting-point for a cell-like 245 organization-- seems inaccessible to a host medium with irreversible linkages such as 246 247 rock pores or thermally linked inorganic gels (despite their importance for generating abiogenics, or compatibility with other magnetic/physical effects). Again, in contrast to 248 organics randomly floating within aqueous spaces entrapped in liposomal sacs or rock 249 250 pores, the suggested *flow-reactor-type scenario* enables association only of entities actively coupled with the field-controlled system, such as organics bound to mineral-251 particles, or those interacting with bound organics, etc. (Sect.3.3). To that end the 252 microfluidic system by Park and Kim (2010) seems promising. Furthermore, Ranganath 253 and Glorius (2011) draw attention to the advantages of using externally-controllable 254 super-paramagnetic particles in a range of applications -- from quasi-homogeneous 255 256 catalytic systems to data storage. Figure 1b depicts the idea that a field-controlled and dynamically stable inorganic modular organization (c.f. Cairns-Smith 1985) can i) 257 support the gradual evolution of organic mixtures at guest-level-II, ii) be compatible with 258 the simultaneous emergence of different kinds of organic networks/autocatalytic 259 subsystems (c.f. Gánti's (2003) 3 sub-systems), iii) simultaneously affect any coupled 260 subsystems and thus hasten their mutual cooperative interactions, thanks to the influence 261 of the environment on its own *d.o.f.s*, e.g. via an SOC mechanism, and iv) by virtue of its 262 263 capacity for some *primitive functions*, provide a *selection basis* towards its own 'takeover' by superiorly functioning organic networks. Note that this crucial role 264 envisaged for an inorganic functional scaffold only concerns the initial stages of life's 265 emergence, for providing a feedback circuit between levels I and II till both became 266 organic-based. 267

268



Increasing Complexity



Replicating templates



(b)

Reaction-diffusion patterns

Metabolic-networks

(a)

269

270

271 Figure 1272

To get an intuitive feel for the organizing power of a field, think of system-components as compasses detecting/responding to magnetic field lines, or iron filings showing the lines of force from a bar magnet. Similarly liquid-dispersed magnetic nano-particles form north-to-south chains, joining together end-to-end, while adjacent strings show a repelling property. In a similarly polarized ferrofluid

278 (<u>http://en.mobile.wikipedia.org/wiki/File:Ferrofluid_poles.jpg</u>) this particle alignment effect is spread

279 uniformly throughout the liquid medium and a sufficient field for overcoming

- 280 gravity/surface tension can make spikes appear (e.g. see Peter Terren's website
- 281 <u>http://tesladownunder.com/Ferrofluid.htm</u>). In fact, the remarkable similarity of magnetic/electric fields
- on MNP/thread suspensions, respectively, to the mitotic spindle, led Rosenberg et al

283 (1965) to study the effect of fields on cell division and related applications. Also, the

- dimensions of a cell~ 10 -100 micrometer; protein ~5-50 nm; gene~2nm wide and 10 -
- 100nm long (Pankhurst et al 2003), show that MNPs have the same length scale as
 biomolecules, thus making it possible to apply magnetic-field induced clustering and cell
- signaling using these tiny magnets as ligands (Mannix et al 2008; see also Chen 2008),
- and also enhance the potential of field-effects in origins-of-life research. The crucial role
- of fields in biology today underlying cooperative effects (see Ho 1997 and ref), also
- 290 provides a natural motivation to look for *coherent* influences in the origins of life that
- could have caused *cooperative interactions*.
- 292

293 In this review, Sect.2 considers the implications of SOC in life's emergence, after a brief

- look at biological-systems and SOC. Sect.3 studies Cairns-Smith's "crystal-scaffold"
- organization using an LC-medium, and the potential of a soft-scaffold for assisting

- bottom-up approaches via kinetic aspects. Towards a 'boot-strapping' scenario, we
- 297 briefly look at field-induced dynamical structures in Sect.4 to see how field-control can
- 298 cause confinement of particles, influence their global configuration, and render them as
- 299 carriers for transferring heat and electrons. Sect.5 studies how these controlled-systems
- 300 could have caused cooperative transitions in organic-matter. Sect.6 briefly considers
- 301 fractal structures and their implications for harnessing gradients, and studies the
- 302 hydrothermal mound scenario with potential for forming such structures, before
- 303 conclusions in Sect.7.
- 304

305 2 Living systems and SOC; implications of SOC in life's emergence

306

307 2.1 Living systems and SOC

Biological systems are self-organizing systems with a globally coherent pattern emerging 308 spontaneously, thanks to the cooperative local interactions of its components. Important 309 universal facets include: 1) distributed control, with all elements functioning as 310 independent units in parallel, e.g. heterarchy in an ant colony (Dréo and Siarry 2004); 2) 311 312 controlled work-cycles of nano-machine *components*; for example, motors require a slow input from a non-equilibrium source (homogeneous) plus rectified thermal fluctuations, 313 thanks to the *asymmetric* nature of their surfaces appropriate for ratchet dynamics 314 (Astumian and Derenyi 1998; Astumian and Hangii 2002); 3) controlled global dynamics 315 of the system undergoing slow and adaptive alterations in response to environmental 316 fluctuations; 4) chirality and polar asymmetry of building blocks for asymmetric 317 dynamics; and 5) fractal (nested) nature of organization (Ho 1997), enabling components 318 to locally operate close-to-equilibrium (see point 2) with optimal efficiency despite 319 staying globally far-from-equilibrium. A similar fluctuation-driven formation of order 320 321 from disorder is a familiar phenomenon in equilibrium systems undergoing phase transitions (see Box-I)--a typical form of spontaneous symmetry breaking. Note that 322 potential energy is an integrated effect of interactions of specific arrangements (e.g. 323 parallel/anti-parallel spins), signifying order, unlike fluctuations that characterize 324 disorder. And spontaneous symmetry-breaking means that despite the system's equations 325 of motion being symmetrical, the instability in the internal chemistry of its components, 326 causes a loss of homogeneity/symmetry to the system's state (Anderson and Stein 1985). 327 328 Transitory self-organized patterns are also seen in turbulent thermodynamic systems farfrom-equilibrium, e.g. convection but they do not match those of robust living systems 329 that exhibit stability and control at each point of their dynamics, despite dissipating 330 energy and creating entropy to maintain their structure (Anderson and Stein 1985). 331 Again, in vortices, typically macroscopic perturbations or higher-level structures do not 332 modify the (internal) structure of the molecular components, unlike the bi-directional 333 334 informational flows between different levels of bio-organization (Hartwell et al 1999). On the other hand, the fractal patterns in diffusion-limited aggregation (DLA) processes 335 are somewhat reminiscent of *structural* complexities of their bio-counterparts, especially 336 337 in the transporting role of diffusion (Witten and Sander 1981). 338 The analogy to slowly evolving living systems becomes clearer for certain slowly driven 339

The analogy to slowly evolving living systems becomes clearer for certain slowly driven
 non-equilibrium systems that can "self-organize" into a robust stationary state with a

341 scale-invariant macroscopic behaviour, owing to dissipative transport processes

associated with a critical variable (Bak et al 1987; 1988). This phenomenon--dubbed as 342 343 self-organized criticality (SOC) —shares some commonalities with the equilibrium concept of second order phase transition (see Box-I), usually associated with scale-344 345 invariance, maintained by fine-tuning with a parameter like temperature (T). But unlike its equilibrium counterpart, the *critical state is an attractor of the dynamics in SOC* 346 requiring a separation of time-scales between external driving and internal relaxation (see 347 Bonachela Fajardo 2008). Rather paradoxically, by providing a condition for toppling, 348 the presence of a threshold offers a condition for stability. With a zero threshold, the 349 component sites would be always in an active state, with the system perpetually 350 undergoing avalanches involving many (interacting) sites but little stored energy. At the 351 other extreme (infinite threshold) each site would store the energy received, without 352 interactions or transport of energy; thus making the system undergo unitary sized 353 avalanches. But a non-trivial threshold, plus a conservative rule for redistribution of 354 energy, can lead to correlations between the sites, thus making for a spatially extended 355 response to an external local perturbation. Thanks to closely spaced metastable states, the 356 system can evolve by hopping from one to the other in response to perturbation-triggered 357 358 avalanches where instantaneous relaxations involving the entire system occur (Bonachela Fajardo 2008). 359

Box-I

360 361

362 363

364 365

366 367

368

369

370

371

372 373

374

375

376

377

378 379

380

381

Phase transitions; order parameter

• Phase transitions were classified by Eherenfest as:

a) First order if there is a discontinuity in the first derivative of the free energy, in the form of a finite energy shift where the order parameter exhibits a discontinuous jump at the transition temperature T with an associated release (or absorption) of latent heat, e.g. as in crystallization
b) Second order if the first derivatives of the free energy – nemely the entropy and the

b) Second order if the first derivatives of the free energy—namely the entropy and the magnetization --are continuous (no latent heat) at the critical point, but the second derivatives of the free energy-- namely the specific heat as well as the magnetic susceptibility —show a discontinuity in the form of a divergence (or singularity), as in magnetization of a ferromagnet.

• It was Landau who first introduced a quantitative measure of order appearing at the phase transition, through his definition of an "**order parameter**" (valid at or near equilibrium). It signifies the range over which fluctuations in one region of a system could be affected by those in another. In the case of a ferromagnet, the order parameter is magnetization (M).

382 383

384 385

This kind of dynamics steadily goads the system towards a state in which the outgoing energy balances the incoming one on average, leading to a scale-free behavior. Unfortunately its meaning remains restricted, by limited consensus (see Halley and Winkler 2008; Turcotte 2001), to the sand-pile model (Bak et al 1987; 1988) whose principal feature is that the (last) `fractal pile'-- symbolizing the critical state -- gets upset by even the addition of an extra grain of sand on top of it due to the local slope of

the pile crossing a threshold. This can lead to the toppling of only two grains to an 392 393 avalanche affecting the entire pile surface with sand-loss at the boundaries, thereby maintaining the stationary critical state (Adami 1995; Bonachela Fajardo 2008; Dickman 394 395 et al 2000). To generalize to similar phenomena for greater universality, explanations for such "unguided" critical dynamics have been proposed via their implicit association with 396 a tuning parameter (Dickman et al 1998; Sornette et al 1995) like in equilibrium critical 397 phenomena. In an absorbing-state (AS) phase transition, a tuning parameter--the particle 398 399 density -- determines whether the system is in an active phase (changing in time) or in an inactive phase (stuck in one configuration). The order parameter of these transitions is the 400 density of sites about to topple, called the activity (Dickman et al 1998). The coupling 401 between order and control parameters helps attract the latter to its critical value and 402 brings about the phase transition, as well as shows the possibility of a role-reversal 403 (Sornette et al 1995). This makes SOC a plausible candidate among scenarios for long 404 range correlations underlying complex bio-systems (c.f. Anderson's (1983) spin-glass 405 model). This is since the susceptibility of the organism as a whole (changes in functional 406 patterns manifest in nucleic acid sequence space) to the environment controlling its 407 408 evolution, betrays an intrinsic *memory* mechanism, enabling it to *sense* and *respond* to its external conditions by changing its internal configuration—via an analogous coupling of 409 control and order parameters. To that end it uses a *diversity of closely-spaced* 410 (metastable) states, resulting from co-operative interactions between many d.o.f.s-all 411 typical ingredients of SOC.

412 413

414 2.2 Implications of SOC in life's emergence

It is interesting to consider a similar control/order parameter coupling-scenario between an environment and its system to understand evolution by natural selection as well as

417 life's emergence. Indeed, for insights into the major transitions in evolution (Maynard

418 Smith and Szathmáry 1995), leading for instance to improved functionality in an

organism, another study (Suki 2012) proposes that phase transitions in the network

structure associated with that function can facilitate the transition to improved functions.

421

422 Now, computer simulations have provided numerous insights (Kauffman 1993;

Kauffman et al 2004; see Gershenson 2010) into the ramifications of lower-scale network parameters on the global dynamics (robustness, evolvability, adaptability). And for

424 parameters on the global dynamics (robustless, evolvability, adaptability). And for
 425 insights into complex bio-processes, wherein higher-level behaviour results from

426 interactions at the lower-level, and which cannot be predicted from the latter's (unit/sub-

427 process) details, it is worthwhile to study systems comprising *non-linearly interacting*

entities, i.e. whose state depends on their mutual interactions. Thus, focusing on the

nature (inhibiting/activating) of interactions between lower-level units, as well as the
 network-topology, makes functional bio-networks appear as computing/task-performing

431 devices. Also, network features like modularity, redundancy, and scale-free topology can

help the system exploit noise--an asset for functioning in a robust manner despite

433 fluctuations (Fernández and Solé 2004). Furthermore, natural selection may well have

434 exploited such methods to guide the self-organization of genetic regulatory networks

towards the critical regime (Gershenson 2010). But this also brings up the intriguing

436 possibility that such networks had themselves emerged via similar tinkering of precedent

437 ones—in a continuous gradual process. More explicitly, we ask if the computing power

of organisms that is inherent in the adaptive process (Hartwell et al 1999) could be
extrapolated backwards to a rudimentary information processing system in the pre-biotic
era that may have guided the evolution of random chemical networks. Indeed CairnsSmith's (2008) abstraction of control-organization from these computing systems frees
them from the material details and helps to extrapolate the LUCA back in time. Here,

starting from the pre-biotic era, transitions (c.f. Suki 2012) between information-

- 444 processing machinery by changing materials/architecture/mechanisms,--in response to
- environment fluctuations -- require functions associated with the ancestor to be fulfilledby its replacements.
- 447

448 3 Liquid crystals (LCs); scaffold paradigm; and bottom-up approaches. 449

450 3.1 LC medium as a scaffold-organization

Complex bio-molecules-important components of the control-network-are capable of 451 *large response-effects a la* de Gennes (2005), typical of soft-matter, thanks to correlated 452 motions of their constituent atoms. They display liquid crystalline phases both in vivo and 453 *in vitro*. The relevance of an LC medium to biology (see Table–I, adapted from Bisovi 454 and Kumar 2010), owes it to a feature of cooperativity that facilitates responses to 455 external stimuli (apart from control and stability), but one which is missing in a random 456 mixture of its constituent building blocks (amino-acids, nucleotides, etc.). Besides its 457 intrinsic properties, it can act as an influential host medium for the evolution of its 458 embedded materials by controlling their orientation, helping assembly, and transferring 459 its own sensitivity to external-fields due to *steric-coupling* (point 6, Table 1; Sect.5.1), 460 and thus makes it easier to understand Cairns-Smith's (2008) scaffold paradigm. As non-461 equilibrium states are stable when they act as energy carriers, in the absence of any new 462 functional structures appearing, this medium of cooperatively acting components can 463 offer its own (rudimentary) capacity to act as an energy conduit. Conversely, it can be 464 dispensed with in favour of new emerging structures with superior functions. Thus such 465 dynamic stability ensuing from cooperativity in a medium would have provided time for 466 the interactions between its randomly engendered materials to lead to the gradual 467 appearance of constructs of *increasingly higher specificity* and *lower connectivity* (c.f. 468 Kauffman 1969), that could range from structures to complex spatio-temporal patterns, 469 capable of canalizing energy more efficiently. This gels with Langton's (1990) emphasis 470 on the vital dependence of complex computations requiring diverging correlations in time 471 (for memory), and length (for communications), on phase transitions, in the context of 472 life's emergence, by insisting on the primitive functions required for computation, viz., 473 the transmission, storage, and modification of information, so that it can spontaneously 474 emerge as an important factor in the dynamics of a system. 475 476

- 476 477
- 478
- 479
- 480
- 481
- 482
- 483 484

485	Table –I:	The importance of being liquid crystalli	ne.

Iuc	The importance of being inquid crystannie.	
1.	Capacity to combine order and mobility underlies its crucial role in self-organization and structure formation in biology.	Hamley 2010
2.	Important biopolymers e.g. lipids, proteins, carbohydrates and nucleic acids display liquid crystalline phases both <i>in</i> <i>vivo</i> and <i>in vitro</i> .	Hamley 2010
3.	Like cells LCs can amplify and transmit information	Goodby, et al 2008
4.	Like cells, they can dynamically respond to a large number of external stimuli e.g. changing chemical concentration, temperature, light, electric, magnetic fields and other environmental changes	Demus et al 1998
5.	Liquid crystals have potential for electron, ion, molecular transport, besides sensory, catalytic, optical properties	Kato et al 2006
6.	Control effects: A scaffold mediumas a 'precursor' template <i>a la</i> host-level-Ican exert its influence upon its dispersed materials— <i>a la</i> guest-level-II (see text).	Bisoyi and Kumar 2011
6а	Far from inducing distortions various nano-materials dispersed in LC media have been observed to enhance their physical properties.	Hegmann et al 2007
бb	The anisotropic nature and tenability of LC media can facilitate the alignment and self-assembly of nano-materials <i>randomly</i> dispersed within.	Kumar 2007 ; Hegmann et al 2007
6с	Thanks to the sensitivity of LC media to small external stimuli, the latter can thereby influence the dispersed materials that are <i>sterically coupled to the host's dynamics</i> .	Bisoyi and Kumar 2011

486 487

488 3.2 The scaffold as a controlled cooperative organization

Rather than suggesting the spontaneous emergence of context-laden biological language 489 490 from random processes alone, the scaffold-paradigm offers a pre-existing environmentresponsive functional inorganic *control-organization*-- level-I-- to host/guide the 491 (irreversible) evolution of random organic reactions/assemblies-- level-II. Conceptually, 492 assistance from collective crystal-vibrations (Cairns-Smith 2008) would have elevated the 493 status of a thermodynamically-motivated proto-metabolic process to that of a *function*, 494 while gradual organic 'takeover' of level-I would lead to today's control-network (level-495 I) *feedback-coupled* with the metabolic-network (level-II), supplying energy and building 496 blocks. Note that in contrast to living systems-- whose ordering source comes from their 497 dissipation of energy (closure; Shapiro 2007), a scaffold awaiting 'takeover' is not 498 constrained to follow this pattern. But it does need a sustained source for its ordering and 499 access to non-equilibrium sources. Now autocatalytic cycles, e.g. reverse citric-acid cycle 500 (Morowitz et al 2000), may have served as disequilibrium-releasing channels besides 501 providing building blocks for the control-network (Copley et al 2005), although they 502 503 require mechanisms providing kinetic assistance and pruning of side reactions. Today, regulated enzymes lower activation energy barriers by controlling the orientations of the 504 reactants. True, it is hard to imagine a corresponding variety of enzyme-like specifically-505 506 binding surfaces via a crystalline matrix (see Orgel's (2000) perplexity at

507 Wachtershauser's conclusion). Nevertheless, the *effect eventually caused* by the different 508 enzymes, viz. of *trimming the phase-space of the reacting species* (level-II), could have 509 been achieved via the association of some pre-existing control organization --level-I--510 with the random pre-biotic reactions.

511 512

3.3 How cooperativity could complement bottom-up approaches

513

Approaches considering the emergence of a non-genomic replicator by random drift 514 through autocatalytic closure of simple catalytic molecules before template-replicators 515 (Bollobas and Rasmussen 1989; Dyson 1982; Kauffman 1986; see Hordijk et al 2010) 516 may have overlooked such a 'top-down' pre-existing kinetic principle helping its onset. 517 Besides, a cooperative colloidal system assisting a spontaneous process (function) seems 518 the appropriate medium for supporting/awaiting cooperative phase-transitions in random 519 networks, and selecting gradually emerging ones "taking over" its functions. Now, in 520 looking for the "ultimate ancestors of modern enzymes", Dyson indeed considers the 521 possible role of clay crystals or iron sulphide membranes, but merely as *passively* 522 confining surfaces, which obscures their possible impact on the probabilities of a gradual 523 transition from a random collection of catalytic units to a *co-operative* population, say via 524 the mean-field approximation (c.f., Curie-Weiss model of a ferromagnet), since the 525 526 population of molecules slowly diffuses over the transition barrier. Nonetheless, taking inspiration from Dyson's (1999) 'cells-first' model, we explore the possibility of a 527 directed way to more structured quasi-stationary states -- "possibly with active 528 biochemical cycles and higher rates of metabolism"-- from within a random and 529 disorganized population of molecules, "in an assemblage of many droplets existing for a 530 long time". As mentioned (Sect. 1), binding to field-controlled MNPs would have caused 531 532 a drastic reduction in the phase space available to the reacting organics towards bringing about such a transition thanks to the invisibility of H-fields to organics. It is logical to 533 suppose that magnetic-interactions would restrict the possible orientations of the organic-534 bound mineral-particle; this physically rules out some interactions/reactions, while 535 kinetically assisting the feasible ones thanks to the flexibility of the magnetic 'template-536 surfaces' (Ommering 2010; Baudry et al 2006; Sect.5). 537

538

539 As a scaffold hosting random reactions, the field-organized system of nano-particles has potential to fulfill the requirements of distributed-control and kinetic assistance in top-540 down and bottom-up approaches, respectively, to the origins of life (c.f. Sun 2007). And 541 as the interplay of order and disorder at all scales is also feasible via magnetic d.o.f.s, the 542 emergence of dissipative living systems (c.f. Nicolis and Prigogine 1977) is postulated to 543 have started from such a scaffold-organization dissipating (coherent) field energy for its 544 formation. Although close-to equilibrium initially, over time it got slowly pushed further 545 and further away from equilibrium upon gradual "takeover" by (its selected) organic-546 based complex components, with an analogous capacity of dissipating homogeneous 547 sources of energy for sustaining their stable and "mutually interdependent dynamics" 548 (Cairns-Smith 2008). This is plausible since the entropy of the super-system---the 549 controlled system plus its environment—would then increase at a faster rate. This field-550 551 controlled system offers a mechanism for i) confining adsorbed organics, ii) giving access to diffusing-in 'food'/materials, iii) permitting generated 'wastes' to diffuse out, hence acting like a flow reactor with analogy to Dyson's pre-biotic "cell".

554 555

556 4 Field-controlled scaffold organization

557

From among a variety of magnetic effects having implications for life's emergence the 558 chief emphasis will be on reversible field-induced aggregates to simulate an evolving 559 biosystem. That such aggregates can form (Taketomi 2011) encourages the assumption of 560 their presence in pre-biotic locales, although here one expects greater system-complexity 561 than in the following studies, since there could have been no control on parameters 562 (particle sizes, composition, etc.). But a chief concern is the absence of steric-effects in 563 surface-modified synthetic ferrofluids, to avoid short-range attractive forces. This leaves 564 unaltered action-at-a-distance effects like co-localization of particle-anchored organics, 565 but could affect the scenario of a field-controlled scaffold. Nevertheless, the mutual 566 interplay of magnetic-attraction and charge-repulsion —as in framboid formation 567 (Sect.6)—shows a way to register short-range repulsion between particles. 568

- 569
- 570 4.1 Brief background
- 571 Thanks to thermal fluctuations, magnetic single-domain nano-particles --key players in
- 572 this scenario--are disoriented at room temperature. A moderate H-field suffices to break
- the rotational symmetry of such nano- particles, by imposing a directional order against
- their thermal fluctuations, see Figure 2, taken from Chantrell (1982; see also
- 575 Klokkenburg et al 2006; Richardi et al 2008). Li et al (2007) describe field-induced
- aggregates as a phase separation of a particle-concentrated phase from a dilute one. These
- 577 (close-to-equilibrium) ordered structures --requiring about tens of milli-Tesla fields for 578 their formation-- are dissipative in nature, breaking up when the field is switched off.
- They are also amenable to control parameters like field strength, sweep rate,
- 580 concentration, strip- width and strip-thickness. Thus, with the external H- field exceeding
- a critical value, the original magnetic nanoparticles started to agglomerate into magnetic
- columns and, with its further increase, formed several levels of ordered structures (Yang
- et al 2003). As checked by small angle neutron scattering, chain size also depends on the
- strength of inter-particle interactions (Barrett et al 2011).
- 585

<mark>ଡ</mark>ଡ଼୍ଡ୍ଡ୍ଡ୍ଡ୍ଡ୍ଡ୍ଡ୍ର୍୍ର୍ 900000 g 0000 00000 Field direction 9999₉₀ De 0000 0000 P ତତ୍ତ୍ତ୍ତ୍ତ୍ତ୍ତ୍ର GG (1) OE

(a)

(b)

Figure 2

An important property of magnetic nano-particles is that of anisotropy (see the classical Stoner-Wohlfarth (1948) model); so that the applied field helps the hysteretic rotation of the magnetization to jump over the magnetic-anisotropy barrier. Next, in general, the relaxation of a single-domain nano-particle can take place via two distinct mechanisms: 1) Brownian- the individual magnetic moments, are rigidly fixed against the nano-particle's crystal lattice so that the particle rotates as a whole; 2) Neel- the individual magnetic moments rotate within the (fixed) nanoparticle. But this would also depend on its physical state. Thus, taking particles whose magnetization is not completely frozen (Neel relaxation time much faster than their measurement time), and dispersing them in a liquid medium would give the colloidal particle's magnetization both Neel and Brownian modes of relaxation. The latter-- proportional to the crystal volume-- characterizes the viscous rotation of the entire particle (irrelevant for dry powders), unlike the former (an exponential function of the volume). Therefore the Brownian mode for return to equilibrium becomes the dominant process for large single-domain particles suspended in a liquid medium. Its characteristic time scale can be studied via ac susceptibility; thus an increase in hydrodynamic radius, such as upon binding to organic ligand --e.g. biotin to avidin-coated nanoparticle (Chung et al 2004)— resulted in a shift in the magnetic

- susceptibility peak vs frequency curve at 210Hz to 120 Hz. Importantly, the degree of *inter-particle-interactions* (c.f. Mørup et al 2010) can significantly affect this relaxation
 mode (relevant for further diffusing-in particles into an aggregate). Recall also that over
 and above the orienting effect of a field, a further enhancement of the magneto-viscous
 effect (velocity-gradient caused rotation of suspended particles, hindered by field applied
- 612 perpendicular to sheer flow) was attributed to structure formation (Pop and Odenbach
- 613 2006). Furthermore, since the dipolar interaction between two neighbouring particles
- 614 increases with decrease in intercrystal distance, the particle's aggregation-state should
- have an effect on the Neel relaxation, due to the dipolar inter-crystal coupling aspect ofthe anisotropy (Laurent et al 2008).
- 617
- 618 4.2 Analog for confinement

619 Field-induced (dipolar) interactions offer a ready mechanism for confinement of MNPs by overcoming thermal fluctuations, see Figure 2 (reproduced from Chantrell 1982). The 620 dynamical aggregates, whose components interact via weak reversible complementary 621 dipolar forces, are analogous to living systems with *distributed control* and whose 622 623 components dissipate homogeneous sources of energy. Other than such magnetic field induced aggregation—likely a second-order phase-transition (Taketomi 2011)-- magnetic 624 dispersions can also be ordered by other coherent sources, e.g. light (Köhler and 625 626 Hoffmann 2003), and electric field (Riley et al 2002; Duan et al 2001). This expands the scope of field-control for access to scaffolds that could have been present in a variety of 627 pre-biotic environments. Now, agglomeration of H-field aligned nano-particles--628 dispersed in a fluid-- leads naturally to a bottom-up assembly compliant to top-down 629 control (see Chantrell 1982; Rosensweig 1985), wherein the spread of the aggregate is 630 defined by the field's zone of influence (~ inverse square law). An equilibrium state is 631 reached when the number of particles leaving the aggregate balances those getting 632 attached (Fang et al 2008). Next, we suggest that in an open system, the possibility of 633 further particles diffusing into it and aligning to the assembly "layers" would provide an 634 analog for "replication"/growth. 635

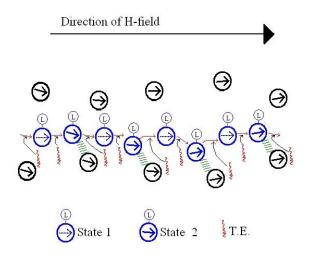
- 636
- 637 4.3 Correspondence to machine-like components

That bio-systems choose to function near the cooperative transitions of their *myriad different* bio-molecules also gels with 'takeover' from pre-existing modules functioning primitively via collective effects. Bio-molecular machines are many-atom containing molecules whose dynamics seems to be governed by the fluctuation-dissipation theorem (FDT) (Bustamante et al 2005). Their cooperative atomic motions enable reversible switching between conformational states for work cycles. This seems analogous to the capacity of exchange-coupled magnetic moments in an MNP lattice to change their spin orientation in response to local variations of the external H-field (via Zeeman effect).

- 645 646
- 647 4.3.1 Diffusion aided processes
- 648 Imagine further incoming MNPs, diffusing into *their* field-induced aggregate of MNPs in
- an aqueous medium (see Figure 2b; c.f. work cycles of a molecular motor moving on a
- template). Now as a dipole (depicted in blue in Fig.3) diffusively migrates through the
- 651 'layers' of the aggregate (depicted in black), in addition to the H-field and bath
- 652 fluctuations, its orientational state is influenced by the local H-field of its "template"

partners forming the aggregate. We also imagine a gentle H-field gradient --stemming 653 from (inhomogeneous) magnetic rocks (Mitra-Delmotte and Mitra 2010a)--that provides 654 both detailed-balance-breaking non-equilibrium as well as asymmetry, to a diffusing 655 magnetic dipole undergoing infinitesimal spin-alignment changes. The gentle gradient-656 driven diffusion of the migrating dipole (c.f. thermophoresis Duhr and Braun 2006) 657 would thus be periodically perturbed by local H-fields of its 'template'-partners, leading 658 to alternating low and high-'template'-affinity states due to the dipole's magnetic d.o.f., 659 rather analogous to the isothermal release/binding cycles in the priming/operative phases 660 of the molecular machine (Schneider 1991). Within a common FDT framework for 661 asymmetric movements, these changes would be similarly facilitated by thermal 662 excitations from bath, with rectification by either the gentle H-field gradient or the fields 663 of its local 'template'-partners (see Figure 3 legend). Note also that binding to non-664 magnetic ligands (e.g. organics) would increase the net potential energy barrier of the 665 particles for interacting with their 'template'-partners, compared to their ligand-free 666 counterparts. Hence, greater diffusive exploration of the organic-bound particles leads to 667 a bio-molecular motor-like scenario, while the entrapment of the isotropically unshielded 668 669 ones into an expanding network of dipolar interactions has the appearance of growth phenomena. 670

671



672 673 Figure 3

674

Now, a magnetic ratchet seems promising for the controlled directed transport of 675 micrometer-sized colloids at the solid-liquid interface, as displayed by bio-nano-676 machines using the ingredients of non-equilibrium source, asymmetry, and a periodically 677 varying potential in space/time. Tierno et al (2008) achieved this on the surface of a 678 ferrite garnet film with a magnetic domain pattern forming a periodic array of stripes with 679 magnetization alternating up and down, and applying time-dependent external magnetic 680 field pulses. Their video-microscopy tracked experiments show the transversal motion of 681 particles on the hard film providing the local 'template' fields (Tierno et al 2010). This 682 seems to have potential for being scaled down to nanometer-sized heterogeneities 683 towards a magnetic shift register. Further, tunable heterogeneous field-variations on the 684 nano-scale have not only been used for the controlled movement of aqueous phase 685

dispersed MNPs, but also for their separation based on size of the particles (Tierno et al 2008). The fact that the latter could be used to separate complementary oligonucleotides via a "hot zone" for melting the DNA strands, shows their compatibility with the energyscales required for controlled biomolecular interactions, and suggests their relevance for envisaged scaffold effects. Also, an interplay of magnetic with micro-convection (Mast and Braun 2010) effects could have potential to cause periodic binding and de-binding between interacting particles.

693

Plausible mechanisms for 'organic-takeover' include the autonomous motion of Janus
particles whose surfaces are designed to have asymmetric chemical properties (see
Baraban et al 2012). For example, the catalytic action at one end of the particle generates
an anisotropic chemical gradient across its surface, and this self-generated force drives
the particle's movement through a liquid medium. Initially during the transition, an
external field's orienting effect may well have guided such directed migration (as in
Kline 2005; Gregori et al 2010) before other control mechanisms such as today's

- 701 chirality-based ones got installed.
- 702

It is important that the size scales of the non-magnetic colloids be kept in mind, when 703 assembling bio-molecules using magnetic effects. For instance, in a magnetizable fluid, 704 large non-magnetic colloids ~ 100nm have been shown to be pulled towards the lower 705 end of the field-gradient (exactly opposite to their magnetic counterparts) called negative 706 magnetophoresis (Halverson 2008; Yellen et al 2005)-a method used for their 707 708 manipulation and assembly by magnetic fields. This volume effect is likely to be negligible for organic ligands, like small peptides considered here; for comparison, a 709 large 20kDa peptide (~170 amino-acids) has an R_{min} of 1.78nm (Erickson 2009). 710

711

712 4.3.2 Magneto-structural transitions

Now, secondary effects of magnetism in a substance are caused by couplings between its 713 different physical properties: magneto-caloric, magneto-electric, magneto-optic, 714 magneto-striction (De Lacheisserie et al 2005), analogously to similarly coupled d.o.f.s 715 (thermal, elastic, electric, etc) of complex biomolecules (Cope 1975). This raises the 716 717 possibility that similar transitions in magnetic mineral particles (Hemberger et al 2006) 718 comprising field-structured aggregates had assisted some work-cycles, especially since surface-to-volume effects become sizeable at the nanoscale. For example, in the priming 719 step in molecular machine functioning (Schneider 1991), energy is supplied by a field-720 like (homogeneous) source, typically ATP, plus thermal motions captured from the bath. 721 This is followed by the operating phase wherein dissipative ordering for information gain 722 -recognizing a surface and reducing its conformational uncertainty—and release of 723 724 entropy to the bath, takes place. The energy-shift via entropy reduction is effectively a first-order phase-transition. In the corresponding magnetic scenario for directed 725 transport, an accompanying *magneto-caloric effect* can permit an interchange between 726 system-entropy and bath temperature under isothermal conditions; also a magnetic field-727 controlled nano-particle assembly mimics recognition-based binding interactions between 728 particle surfaces. Again similar to spatial field inhomogeneities causing motor-like 729 730 effects, temporal field-variations can cause binding/release cycles between interacting MNPs, analogously to complementary bio-surfaces. 731

732

733 Note that heat released from a reaction, can alter the magnetization of the particles, vide Neel's (1949) study. Further, two analogies of magnetic mechanisms to bio-molecular 734 735 ones are intriguing: 1) the activation energy of a substrate in a chemical reaction is similar to the anisotropic energy hump of a single domain magnetic nano-particle, 736 flipping from one easy direction to the other; and 2) the interconnections between 737 magnetic elastic and thermal properties in magnetic shape memory materials are rather 738 739 reminiscent of enzyme dynamics. For example, a change in the material's magnetization by changing an external H-field can not only bring about its deformation (magnetoelastic 740 741 effect) but also an entropy variation (magnetocaloric); likewise a deformation due to an applied stress, can cause both a magnetization and an entropy change (Giudici 2009; c.f. 742 martensitic-like transformations in cylindrical protein crystals, Olson and Hartman 1982). 743 Alternatively, similar shape-memory effects could also have been effectuated by the 744 diffusive entry of small thermo-responsive polymers, and subsequent binding to 745 magnetically heatable colloids in the scaffolds (Mohr et al 2006; Schmidt 2007; Zheng et 746 al 2009). 747

748

749 4.4 Global evolution of aggregates

The field-induced assembly of dispersed nano-particles falls under the general category 750 of granular systems with complex interactions (Aranson and Tsimring 2006), with weak 751 magnetic dipolar interactions providing a global correlation mechanism. The analogy 752 between electric dipolar interaction-based organization in living systems and magnetic 753 dipole interactions in a reversible aggregate (Taketomi 2011) wherein the latter can be 754 influenced by an externally applied H-field, makes them interesting as scaffold-systems a 755 la Cairns-Smith. Ideally, a completely reversible system can capture the interplay 756 757 between several competing factors, such as magnetic dipolar interactions, thermal fluctuations, screening effects of the medium (Pastor-Satorras and Rubi 2000). 758 Intriguingly, the complex effects of the long-range magnetic dipolar interaction (Huke 759 and Lücke 2004 plus references) ----itself dependent on the macroscopic distribution of 760 the particles-- leads to feedback between the external and internally generated fields. This 761 scenario seems to be analogous to the sensitivity of the internal state of living systems to 762 763 external influences. Although we are unaware of experiments that correspond exactly to these speculations, nevertheless, some insights can be had from the seminal associative 764 memory model of Hopfield extrapolating from physical systems to spontaneous bio-765 computation as a collective property of autonomously functioning units (Hopfield 1982). 766 Also, the simulations (Ban and Korenivski 2006, Palm and Korenivski 2009) employ a 767 ferrofluid -based associative neural network for pattern storage, wherein inhomogeneous 768 H-fields influence dipole-dipole interactions in the network, with the respective transition 769 770 probabilities satisfying detailed balance.

771

In this context, Brevik (2001) first used a life-like system of magnetic floating objects
plus thermocycler, as instantiation of uncertainty reduction in producing complementary
sequences, and for relating thermodynamics to information—defined as the shared
entropy (via patterns) between two independent structures—in living systems. Even
without catalysis, spontaneous interactions between monomers bound to a polymer
resulted in complementary-string formation in response to environmental temperature

fluctuations, thereby demonstrating the self-organization of template-replicating

constructs towards Darwinian evolution. Although he used macroscopic objects, thisscenario is down-sizeable.

781

782 4.5 Far-from-equilibrium regime

Organic bonds (at level-II) could prevent dissociation of field-induced aggregates and 783 enable their drift to locations providing non-equilibrium conditions (c.f. Goubalt et al 784 2003). For unlike static-field induced equilibrium-like clusters, alternating fields can 785 provide interesting configurations, e.g. dynamical self-healing membranes (Osterman et 786 al 2009), and swimmers (Dreyfus et al 2005). Further, spinning ferromagnetic disks at the 787 liquid-air interface assembled into patterns due to interplay of repulsive hydrodynamic 788 (vortex-vortex) and attractive magnetic (coupling to average field of rotating external bar-789 magnet) interactions (Grzybowski et al 2000; 2009; Whitesides and Grzybowski 2002). 790 Again, dynamic elongated self-assembled structures -- suspended at the liquid-air 791 interface-- emerged in a certain range of excitation parameters owing to competition 792 793 between magnetic and hydrodynamic forces. Furthermore, self-propelled "swimmers" 794 formed upon spontaneous symmetry breaking of the self-induced hydrodynamic flows

- 795 (Snezkho 2011).
- 796

Now, the formation of dissipative organic assemblies at level-II requires an energy
source, which a scaffold with a *capacity to store* (coherent) energy can support. Indeed,
field-tunable aggregates can store polarized (retrievable) light, its wavelength being
determined via the refractive index of microcavities formed by the aligned spheres (Patel
and Mehta 2011).

802

803 4.6 Transfer of heat; electron transmission

Tunable dipole-dipole interactions between MNPs -- via external field strength and its 804 orientation, etc. -- can influence heat *percolation* through the network. Recent results 805 (Philip et al 2008; Shima et al 2009) show a 3-fold enhancement of thermal conductivity 806 of a ferrofluid over the base fluid's, thus suggesting an efficient percolation mechanism 807 via field-induced aggregation of 3-10nm magnetic particles. Very large conductivity is 808 observed with parallel fields versus low values for the perpendicular mode. Similarly, a 809 810 field-induced magnetic dipolar network, can also transport (spin-polarized tunneling) electrons (Pu et al 2007). The possibility of percolation of heat and spin-transmission of 811 electrons-- via dipolar interactions-- in a field-induced MNP-network, hosting reactions 812 makes it interesting to consider feedback effects. A reaction at level-II could impact the 813 MNP-network configuration at level-I, say by releasing heat and increasing local 814 temperature or altering the redox state and thereby the magnetic moment of the hosting 815 816 particle/s (at level-I) (see supplementary information).

817

Now, thermionic emission via the Richardson effect could have provided single electrons
 (c.f. pairs from redox reactions) to inorganic-scaffolds, which is interesting in view of the
 possible role of electron-bifurcation via crossed-over redox potentials in the emergence of

metabolism (Nitschke and Russell 2011). Indeed, the gradient-rich mound-scenario

studies geological constraints for insights into the emergence of the universally conserved

proton-pump--an energy-producing vectorial process (Lane et al 2010; Nitchske and

- Russell 2009), and where far-from-equilibrium conditions can produce dynamic-cum-
- catalytic mineral structures (Mielke et al 2011; Sect.6.3). The higher temperature inside
- the mound could have caused electrons (thermionic emission from alloys) to flow in the
- 827 direction of the redox gradient. It is interesting to consider the electron passage through
- field-induced aggregates --expected to be substantial at the gradient boundary-- wherein a
- reversibly bound particle would suffer a torque effect; this homopolar-motor-like
- 830 movement may have implications as precursors of rotary motors.
- 831
- 832
- 833 Table-II: Field-controlled colloids for a "scaffold-organization" *a la* Cairns-Smith

	Field-control assisted	Living system like	Speculation based on
	'function'	characteristics	theory/ reference/s
1a	Field-controlled aggregates	Confined, environment-	Botet et al. 2001;
	(c.f. mineral layer sequences in	susceptible organization;	Chantrell et al 1982;
	crystal-organization (Cairns-	distributed control on	Klokkenburg et al
	Smith 1982)). MNP- network	independent interacting	2006; Li et al 2007;
	configuration susceptible to	units; global dynamics	Pastor-Satorras and
	external influences: size of	irreducible to lower-level	Rubi 2000; Richardi
	incoming MNPs, fluxes, H-	components, yet	et al 2008;
	field, hosted reactions (could	constrained by feedback;	Rosenweig 1985; see
	change local temperature or	closely-spaced configurat-	Klapp 2005, Sect.4,
	MNP's redox state, thus its	ions (c.f. Anderson 1983);	and references.
	magnetic moment, etc.); these	heterogeneity for reaction-	
	could impact transport (§4.6).	diffusion patterns.	
1b	Coherent fields (H-field, light,	Dissipating homogeneous	Taketomi 2011;
	electric field) for alignment,	energy sources (ATP) to	Köhler and
	confinement of MNPs into	order components into	Hoffmann 2003;
	cooperative network; resemble	cooperative organization.	Riley et al 2002;
	2 nd -order phase- transitions.		Duan and Luo 2001
2	Close-to-equilibrium:	:) I iba maab	a
	i) Weak, reversible dipolar	i) Like weak	Component-level:
	interactions ~ k_BT , sustain	complementary binding	exchange-coupling in
	organization in space & time	sustains organization in space & replicator in time	particle-lattice.
	ii) external fluctuations can be	ii) fluctuations harnessed	
	harnessed at component as	by components (work-	System-level:
	well as at system level	cycles), and evolving	dipolar-coupling
	wen as at system level	system	force
2a	Diffusing-in MNPs aligning &	'template'-aided growth	Speculation for open
2a	expanding MNP-network	(see (\$4.3.1))	system.
	Directed transport e.g.	Ratchet-dynamics of	Tierno et al 2008;
	nucleotide oligomer-bound	molecular motors (see	Tierno et al 2000,
	MNPs on garnet film)	§4.3.1)	1101110 Ct ul 2010
2b	Magneto-structural transitions	<i>Component-level:</i> as in	De Lacheisserie et al
	(like 1^{st} –order) in particle	work cycles of enzymes,	2005, see magnetic
	components	motors.	materials (§4.3.2)
	ponento		

varying crystal sequencesto 'environment'/Cairns-Smith 1982) in responseevolution/analog memory	Hopfield 1982; Huke
Cairns-Smith 1982) in response <i>evolution</i> /analog memory	
	and Lücke 2004;
	Palm and Korenivski
6	2009;
	c.f. Baudry et al
in reactions plus trimmed juxtaposition of reactants	2006
	see §1; c.f. Park and
limits possible reactions (<i>c.f.</i> phase space of bound	Kim 2010
<i>"side activity" in crystal</i> reactants, curtailing side	
paradigm Cairns-Smith 2008) reactions.	
4 Far-from-equilibrium: New self-organized	Gryzbowski et al
Dynamical structures via structures like swimmers,	2000, 2009;
alternating H-fields/non- self-healing structures, and	Osterman et al 2009;
equilibrium conditions. others not seen in a static	Snezhko 2011;
Potential magnon-mode for field.	Dreyfus et al 2005
energy propagation (<i>c.f.</i> Field-tunable dispersions	Patel and Mehta
phonons in crystal lattice can store optical energy	(2011)
(Cairns-Smith 2008) (like homogeneous ATP).	
5 Transfer of heat through Long range energy transfer	Phillip et al 2008;
aligned aggregate.	Shima et al 2009
6aTransfer of electrons (spin-Long range electron	Pu et al 2007
polarized) through aggregate tunneling	
	Naaman and Zager
6bField-aligned aggregate forChiral assemblies for	
0 00 0	2011
spin-transmission (above) selective spin-transmission	0
spin-transmission (above)selective spin-transmissionMagneto-optical properties:Analogous to properties of	2011
spin-transmission (above)selective spin-transmissionMagneto-optical properties:Analogous to properties of	2011 Davies and Llewelyn
spin-transmission (above)selective spin-transmissionMagneto-optical properties: field-induced birefringence;Analogous to properties of biological matter	2011 Davies and Llewelyn
spin-transmission (above)selective spin-transmissionMagneto-optical properties: field-induced birefringence; Faraday rotation, ellipticity; linear, circular dichroismAnalogous to properties of 	2011 Davies and Llewelyn
spin-transmission (above)selective spin-transmissionMagneto-optical properties: field-induced birefringence; Faraday rotation, ellipticity; linear, circular dichroismAnalogous to properties of 	2011 Davies and Llewelyn 1980
spin-transmission (above)selective spin-transmissionMagneto-optical properties: field-induced birefringence; Faraday rotation, ellipticity; linear, circular dichroismAnalogous to properties of biological matter6cCurrent carrying particle a la homo-polar motor, §4.6Vectorial proton-transfer for torque in rotary motor	2011 Davies and Llewelyn 1980
spin-transmission (above)selective spin-transmissionMagneto-optical properties: field-induced birefringence; Faraday rotation, ellipticity; linear, circular dichroismAnalogous to properties of biological matter6cCurrent carrying particle <i>a la</i> homo-polar motor, §4.6Vectorial proton-transfer for torque in rotary motor7Effect of H/electric-fields onResemblance to mitotic	2011 Davies and Llewelyn 1980 due to Lorentz force
spin-transmission (above)selective spin-transmissionMagneto-optical properties: field-induced birefringence; Faraday rotation, ellipticity; linear, circular dichroismAnalogous to properties of biological matter6cCurrent carrying particle a la homo-polar motor, §4.6Vectorial proton-transfer for torque in rotary motor7Effect of H/electric-fields on MNP/thread suspensionsResemblance to mitotic spindle	2011 Davies and Llewelyn 1980 due to Lorentz force see Rosenberg et al

834

835

836 **5 Towards cooperative transitions**

In general, depletion forces (Asakura and Oosawa 1958; Marenduzzo et al 2006) can 837 enable aggregation in a given location provided there is an excess above a critical 838 concentration of interacting particles due to specific binding or anisotropic forces. Above 839 a threshold concentration, packing (translational) entropy stemming from shape 840 841 anisotropy (causing decrease in orientational at the cost of positional entropy) could help overcome rotational entropy and break orientation symmetry, thus maximizing total 842 entropy (Onsager 1949; Dogic and Fraden 2005). This route could have been accessible to 843 844 rod-like mineral colloids (Davidson and Gabriel 2005; see Hamley 2003). Indeed, mineral liquid crystals (Gabriel and Davidson 2003; Lemaire et al 2002; Vroege et al 845

2006; van den Pol et al 2010) appear promising as "readily available" candidates with 846 potential to provide a cooperative medium with sensitivity to environmental stimuli 847 (Cairns-Smith 2008), and this calls for a database of such minerals in prebiotic locales. 848 849 The route to LC phases has also been attempted directly from a mixture of organics using entropic forces for achieving self-assembly. Nakata et al (2007) elegantly demonstrated 850 the assembly of short complementary double stranded DNA into LC aggregates. The 851 unpaired oligomers maximize their entropy via phase-separation of the rigid duplex-852 forming oligomers into LC droplets (minimizing their volume). As mentioned earlier 853 (Sect.1, 3), to serve as effective conduits for energy flow the components of aggregates 854 en-route to life need to bind via weak cooperative interactions (c.f. weak/reversible and 855 transient yet specific complementary interactions enable execution of bio-functions). 856 Now we shall briefly review some experiments to explore the potential of field-controlled 857 aggregates to influence the phase-space of their organic guests, noting that *alignment*, 858 complementary binding interactions, and homo-chirality are important requirements 859 towards decreasing the excluded volume of packed molecules as in liquid crystalline 860 phases (Table-I). 861

862

863 5.1 Alignment/orientations of mineral-anchored organics

864

865 Field-aligned particles seem equipped for the scaffold requirement of influencing their guest particles by transferring their externally-induced orienting ability to their anchored 866 organics. We imagine that in locations enriched in interacting organics (see below), 867 transitions in abiogenic polydisperse organics to LC-phases could have been aided via 868 coupling of their orientations with those of 'doping' low volume concentrations of 869 external field-aligned ferromagnetic particles (*a la* "ferronematic" phases coined by 870 Brochard and de Gennes 1970), which could have increased the effective susceptibility of 871 the fledgling organic LCs. This decrease in the effective magnetic Frederiks threshold 872 could have led to their alignment and fractionation in the presence of weak H-fields. 873 Moreover, recent work (Podoliak et al 2011) suggests that although ferromagnetic 874 particles induce a low-field response, the intrinsic diamagnetic susceptibility of the 875 ferronematic comes to dominate its magnetic response behaviour-- a scenario intriguingly 876 reminiscent of Cairns-Smith's 'organic take-over'. 877

878

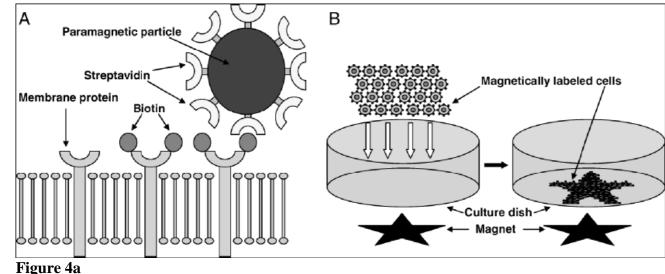
5.2 Increasing co-localization of interacting organic pairs

880

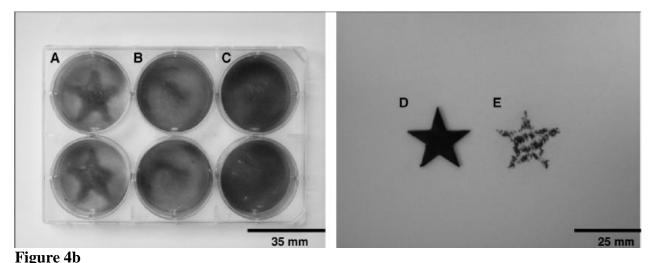
As abiogenic organics were unlikely to possess shape anisotropy, a high concentration of 881 complementary binding pairs with specific interactions would have been crucial for the 882 formation of LC phases. Indeed, for reasonable probabilities of collective transitions 883 from disordered to ordered mutually catalytic ensembles, the ingredients required are 884 simply stable and confined populations of molecules, whereby chance discrimination of 885 specific interactions could bring about catalysis; and increasing number of such mutual 886 interactions eventually causing catalytic reproduction of the whole set (Dyson 1999; 887 Kauffman 1993). Now, Hunding et al (2006) propose that a web of aggregates resulting 888 from selection and growth by complementary-binding between diverse pairs of molecules 889 890 across pre-biotic locales, can explain the emergence of specific interactions between like and unlike molecules in life-processes. But abiogenics could have been present in diluted 891

892 solutions as well as high local concentrations via physical mechanisms (Budin and 893 Szostak 2010). To increase the concentration of complementary organic pairs in a given location, consider a possible magnetic d.o.f. of the organic-bound mineral particles 894 895 (Sect.1). In contrast to specific binding interactions, non-specific binding in concentrated media can be overcome by magnetic forces, thus offering a way to select pairs with 896 binding capacity above a threshold (see Ommering 2010). We suggest that, thanks to a 897 field's 'action at a distance' capacity, its responsive particles—in the event of being 898 899 bound to one of a pair of complementary-binding organics – have the potential to 1) aid the pairs to find each other by facilitating their detection in dilute to concentrated media 900 (e.g. Pan et al 2012); and 2) *chaperone* the recognition process to assist their binding (e.g. 901 Baudry et al 2006) thanks to flexibility of the colloidal field-aligned 'templates'. Baudry 902 et al (2006) demonstrate how one-dimensional confinement of magnetic colloids in the 903 presence of an H-field considerably accelerates the recognition rate between grafted 904 receptors and their ligands, as measured by turbidometric detection of complexes in the 905 absence of the field. They suggest that since confinement significantly augments the 906 colliding frequency, the same also causes a large increase in the attempt frequency of 907 recognition. An extension of such experiments by first feeding the (open) system with a 908 slow input of nano-particles chemically conjugated to moieties like nucleotides/small 909 peptides-- and consequently checking for the incorporation of labeled complementary 910 units-- could be done in the absence/presence of an applied moderate H-field. Figures 4a 911 and 4b reproduce the experiments by Slater's group (Ho et al 2009) who have used 912 magnetic templates to adhere magnetically labeled cells, to illustrate how a local field, 913 914 say from magnetic rocks (Sect.6) could have influenced the dynamics of magnetic particle-anchored organics. 915

916



- 917
- 918 919
- 920



921 922

923

925

924 5.3 Homo-chirality

926 Perhaps the most intriguing implication of a role of magnetic-fields in life's emergence comes from the *homo-chiral* nature of its building blocks that respond differently to 927 left/right circularly-polarized light. Indeed, the findings (Carmeli et al; Naaman and 928 Zager 2011) have further fuelled this speculation by relating the capacity of scaled up 929 chiral assemblies of these building blocks to selectively transmit electrons according to 930 their spin-polarization. To explain in slightly more detail, Rosenfeld's (Wagniere 2007) 931 932 chiral 'rotational strength' parameter m.d (a unique combination of P, T violating joint PT conservation !) brings out the role of the magnetic part of the e.m. field in 933 'twisting/reorienting' the magnetic moment about the field axis. Its interaction with the 934 935 electrical e.m.f. component causing electronic orbital transitions (by polarizing electron cloud across the molecule) thus leads to transitions in a chiral molecule, with d and m 936 components being parallel and antiparallel, respectively, hence averaging out to zero for a 937 938 symmetric molecule. Feedback makes these interactions complex since oscillating Hfields can cause charges to move and vice versa. A moving charge in turn affects the 939 properties of the carrier transporting it, and electrons have both charge and spin. Just as 940 an electron's response to an electric or magnetic field shows up as a translation (via 941 charge) or rotation (via spin), likewise the response of its carrier to the electric and 942 magnetic fields is one of charge-translation or spin- rotation, respectively. In this context 943 recall the hypothesis of Garay et al (1973), viz. the electron magnetic moment and the 944 magnetic transition moment of the electronically excited chiral molecules could interact. 945 Thus, the magnetic transition dipole could influence the probability of the triplet state of 946 the optically active molecules, electron transport, and stereo-selectivity. Now, the 947 948 findings of Naaman's group on orienting effects of weak H-fields on bio-membranes, suggest that spin-transmission in the scaled-up versions of the chiral building blocks 949 950 follow analogous rules of magnetic interaction to those of the individual building blocks. 951 They reported *unexpectedly high* selectivity in transmission of spin-polarized electrons that are consistent with giant magneto spin selectivity in inorganic magnetic films and 952 related colossal magneto-resistance effects. Here charge-transfer from metal substrate 953 954 converted adsorbed chiral bio-molecular layers from electric to magnetic dipoles, due to cooperative effects. Charge redistribution leads to altered electronic structure via unpaired 955

electrons on adsorbed molecules, rendering them paramagnetic. Although spin-filtering
effects are achieved in spintronics by applying an external field to induce magnetization
in ferromagnetic thin films, magnetization in their bio-counterpart, i.e. a layered assembly
of dipolar chiral molecules, is based on two stages: 1) the H-field-created by transfer of
charge (electron/hole) through chiral molecules aligns the magnetic dipole of the charge
transferred; 2) subsequent exchange interactions in the layered domain keeps them
aligned.

963

These observations by Naaman's group link up two seemingly unrelated aspects of 964 homo-chiral biological units, viz. selective spin-transmission by their scaled-up 965 assembled versions. It is gratifying to note that this irreducible picture can be roughly met 966 via H-field aligned colloids (Pu et al 2007; Sect.4.6). Next, consider the latter as hosts of 967 a proto-metabolic reaction: the picture of high energy electrons transferred to sinks like 968 CO_2 (Trefil et al 2009) at level-II, seems consistent with that of functional 'takeover' (c.f. 969 Cairns-Smith 2008) of the (spin-polarized) electron carriers at level-I by chiral organic 970 assemblies, whose formation from building blocks would cause phase-space reduction. 971 972 This is since chiral asymmetric structures, such as helices, provide further scope of entropic interaction-driven phase transitions: the excluded volume decreases in going 973 from packing parallel helices that are out-of-phase to in-phase ones, and at an angle to 974 facilitate interpenetration into each other's chiral grooves (Barry et al 2006). As to the 975 source of engendered building blocks-- again in agreement with the two-level scaffold 976 paradigm -- note that field-controlled aggregates also have the potential to host the 977 978 formation of chiral organic guests. Although using a different source, Rosenberg (2011) has demonstrated that substantial chiral-specific chemistry was induced by spin-polarized 979 electrons which were provided by radiating the magnetic substrate, adsorbing the chiral 980 organics, by an ionizing source. (The spin dependence of DOS near the Fermi energy in 981 magnetic matter suggests how the colloids could act as spin filters). This is apart from the 982 implications of field-controllable particles in asymmetric chemical synthesis (Ranganath 983 984 and Glorius 2011), and controlling chemical reactivity via spins (Buchachenko 2000). 985

986

987 **6 Magnetic framboids; the mound scenario; a fractal scaffold**

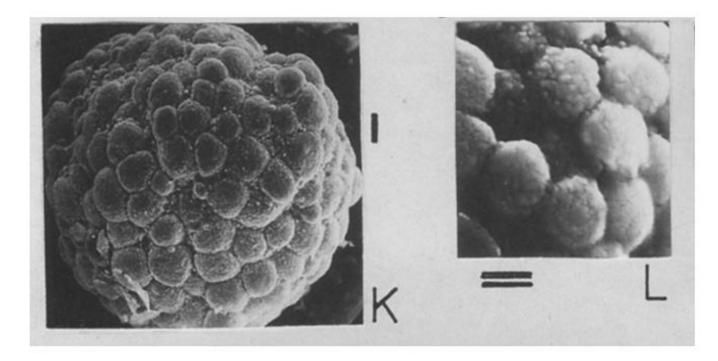
988

989 6.1 Framboids and fractal framboids

As a possible scenario towards realizing a field-controlled scaffold, we briefly look at 990 framboids, whose raspberry-patterns inspire their nomenclature. A number of structurally 991 different minerals other than pyrite, i.e. copper and zinc sulphides, greigite, magnetite, 992 magnesioferrite, hematite, goethite, garnet, dolomite, opal, and even in phosphoric 993 derivatives of allophone (Sawlowicz 2000)—form framboids, suggesting a physical 994 mechanism of formation. Their formation is a dynamical self-organizing process: The 995 nucleation of a supersaturated solution by the first-formed crystal triggers the separation 996 of many crystals of the same size. Their ordering is an outcome of the interplay of close-997 packing attractive (such as surface-tension, magnetic) and repulsive (e.g. electric) forces 998 (see Sawlowicz 2000). Next, studying their presence in sedimentary environments, 999 Sawlowicz (1993) found framboids to be structured over a hierarchy of three size-scales: 1000 microframboids, to framboids, to polyframboids; he suggested the formation of nano-1001

1002 framboids, comprising microcluster aggregations (~ 100atoms), by analogy with the 3scale framboidal hierarchy. Pictures of polyframboids and aggregations of minute 1003 particles forming spherical grains (microframboids) in framboid are reproduced in Figure 1004 1005 5, from Sawlowicz (1993). Based on observations, Sawlowicz proposed a formation mechanism by which the original super-saturated gel-droplet would undergo subsequent 1006 1007 divisions into immiscible smaller droplets; further subdivisions would depend on a 1008 number of factors (e.g. initial size, iron concentration, gel stabilization, viscosity, activity 1009 of sulphur species), wherein a key role is played by the colloid-gel phase in leading to the fractal forms. Also, the exclusion of organic compounds led to simple framboid 1010 1011 formation via an aggregation mechanism, while in experiments with organic substance stabilized gel-droplets, fractal framboids formed by particulation. 1012

- 1013
- 1014



1015 1016

1017 Figure 5

- 1018
- 1019 6.2.1 Mineral 'relics'

1020 Besides having a striking resemblance to FeS clusters in ancient enzymes (Sect.6.3), the mineral greigite has magnetic properties. Now today's enzymes control electron transfers 1021 in FeS clusters (Noodleman et al 1995; 2002) exploiting their sensitivity to local micro-1022 1023 environment fields (organic ligand, solvent, etc). This gels with the picture of controlling enzymes 'taking over' from functioning catalytic-cum-magnetic components of a field-1024 1025 controlled network. Further, from observations of (bio-mineralized) fractal greigite 1026 framboids (Preisinger and Aslanian 2004), it seems to be compatible with a nested organization; it can also be found in the magnetosomes of many bacteria (Reitner et al 1027 2005; Simmons et al 2006). Indeed, magnetic mechanisms are hardly "unfamiliar" to 1028 1029 living systems, being present across the kingdoms, and evolved at different times (Kirschvink and Hagadorn 2000; Posfai et al 2001; Winklhofer and Kirschvink 2010). 1030

1032 6.2.2 Wilkin and Barnes model

1034 Wilkin and Barnes (1997) have explained the formation/stability of micro-meter sized pyrite framboids, using an interplay of negatively charged repulsive and magnetically 1035 attractive forces (in precursor greigite), where a size > 100nm would orient crystals to the 1036 weak geo-magnetic field ~ 70 microTesla. Assuming a spherical geometry, the critical 1037 1038 grain diameter of constituent crystallites comprising the framboid interior $d_c = 2a$, where a > 1, is given by $d_c = (6k_BT/\mu_0\pi M_{sat}|H|)^{1/3}$. This result can be obtained from the 1039 inequality $W_{WB} > k_B T$ where we define $W_{WB} \equiv \mu_0 M_{sat} V H$. Here k_B is Boltzmann's 1040 1041 constant and μ_0 the permeability of vacuum. When aligned parallel to the weak geomagnetic field (~ 70μ T), d_c = 0.1 μ m. [Ferrimagnetic greigite has a saturation 1042 magnetization value M_{sat} at 298K ranging between 110 and 130 kA/m. On the basis of 1043 1044 microscopic observations by Hoffmann (1992) of natural greigite crystals, single-domain particles are roughly less than a micrometer in size]. 1045 1046

1047 Now for an extension of this field-assembly mechanism to the nano-scale, an extrapolation using the above formula for d_c shows that an H-field for accreting 10nm 1048 sized particles--as for ferrofluids-- would have to be ~1000-fold stronger than the weak 1049 1050 geo-magnetic field. And as there was no trace of any geo-magnetic field at $\sim 4.1-4.2$ Ga 1051 (Hazen et al 2008), the time when Life is believed to have been already initiated (4.2-4.3 Ga) (Russell and Hall 1997; 2006), we need extra-terrestrial sources, eg. meteoritic 1052 1053 *matter*, for providing local H-fields (for e.g. see Sect.6.3 (next), Mitra-Delmotte and 1054 Mitra 2010a).

1055 1056

1058

1031

1033

1057 6.3 The hydrothermal alkaline mound scenario

A colloid-gel environment in the Hadean with potential for magnetically formed 1059 framboids (Mielke et al 2011) is the alkaline seepage site mound scenario (Russell et al 1060 1061 1994; see Sect.4.6), wherein greigite (Fe_3S_4) provides the 'continuity' link to iron-sulphur clusters (Sect.6.2.1). Briefly (see Figure 6 reproduced from Russell and Martin (2004), 1062 1063 and Russell and Hall (2006)), water percolating down through cracks in the hot ocean crusts would react exothermically with ferrous iron minerals, and return in convective 1064 updrafts infused with H₂, NH₃, HCOO⁻, HS⁻, CH⁻₃; this fluid (pH ~ $10 \le 120$ C) would 1065 exhale into CO₂, Fe²⁺ bearing ocean waters (pH ~ 5.5, \leq 20 C), and create porous mounds 1066 1067 consisting of brucite, Mg-rich clays, carbonates, Fe-Ni sulphide and green rust-- selfrestoring reactors for titrating the hydrothermal fluid with the sea-water (Russell and 1068 1069 Arndt 2005)-- towards reducing CO_2 (Russell et al 2005). Despite the low levels of bisulphide in alkaline solutions, (Mielke et al. 2010) have shown the potential of the 1070 1071 hydrothermal solution to dissolve sulphydryl ions from sulphides in the crust that are 1072 expected to flow over ~30,000 years-- fulfilling the continuity of conditions required for 1073 abiogenesis. Here, the ensuing super-saturation in response to gradients (stark contrast of pH, temperature, etc.) would spontaneously result in colloidal precipitates of FeS 1074 1075 (amongst other compounds, e.g. traces of W, Mo); these barriers would obstruct further 1076 mixing of the solutions, leading to the creation of non-equilibrium gradients (pH, redox,

temperature; see Sect. 4.5-4.6) across these catalytic membranes, growing by
hydrothermal inflation. And, abiogenic molecules (corresponding to metabolic/control
levels) would coordinate with each other (Milner-White and Russell 2010; 2011) in
inorganic compartments and dynamically ordered framboidal reaction sacs (Russell et al
1989).

1082

1083 Indeed, spherical, ordered aggregates of framboidal pyrite (~ 5µm diameter) were found in fossil hydrothermal chimneys (Boyce et al. 1983; Larter et al. 1981; see Figure 7 1084 provided by Boyce (PhD. Thesis, 1990). Further, Russell et al (1990) have noted the size 1085 similarities between magnetosome crystals and pyrite crystallites (~ 100nm in diameter) 1086 1087 comprising the interior of framboids that seemed to have grown inorganically from the spherical shells of iron-sulphide gel. And, it is gratifying to see laboratory-formed 1088 membranes under non-equilibrium conditions revealing globular clusters that comprise or 1089 1090 are attached to, the inner walls consisting of mackinawite and greigite (Mielke et al 2011). These clusters ($\sim 1-10$ micrometer diameter) resembling framboids, appeared 1091 similar to those in the fossilized chimneys, while the outermost crystalline layers were 1092 1093 primarily composed of ferrous hydroxide [Fe(OH)₂] with an admixture of nanocrystalline mackinawite; the latter were located where the highly alkaline flow could have 1094 1095 intercepted the ferrous iron-bearing fluid, and the former where the acidulous iron-1096 bearing solutions could access the alkaline interior of the chimneys walls with concomitant precipitation of the framboids. 1097

1098

1099 6.3.1 Extension of mound scenario

1100

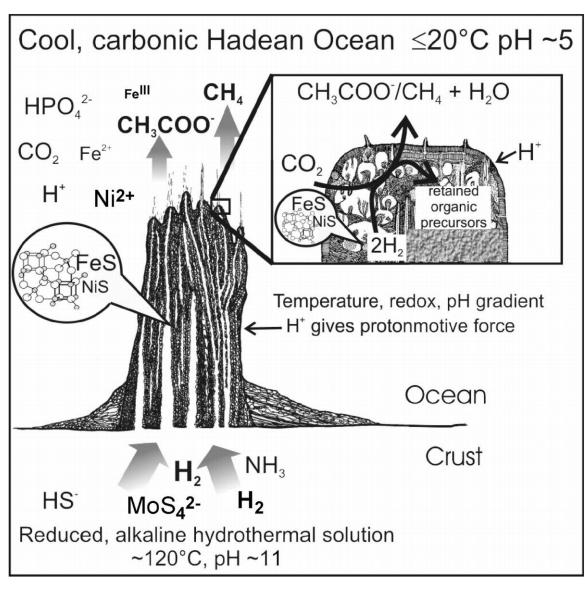
0.5.1 Extension of mound scenario

Note that negatively-charged mineral greigite forming under mound conditions, where 1101 pH is well above 3 (Wilkins and Barnes 1997), resembles an aqueous-based ferrofluid. 1102 Significantly, the key to stabilizing its colloidal-gel state lies with organics (Rickard et al 1103 2001). The formation of colloidal magnetic minerals like greigite in the mound scenario 1104 makes it relevant to look for a control mechanism via an H-field, such as provided by 1105 rocks at the base of the mound. Primary magnetism is plausible via extraterrestrial 1106 meteoritic particles (unpublished work of Ostro and Russell; see Mitra-Delmotte and 1107 Mitra 2010a). And, this is expected to be reinforced by secondary magnetism thanks to 1108 1109 serpentinization and production of magnetite. Magnetic networks can also bring together mechanisms harnessing different gradients via further colloidal/mineral precipitates 1110 enveloping the mound (c.f. H-field-influenced growth pattern of precipitated tubular 1111 1112 structures, Stone and Goldstein 2004).

1113

We saw (above) that the formation of precipitates leads to progressive growth of the 1114 1115 chimneys: their growing front is soft and gel-like, whereas the chimney parts lower down harden as a result of aging. The progressive precipitation of colloidal particles containing 1116 1117 magnetic components could have led to detrital remanent magnetism in the chimneys, thanks to the magnetic rock-field at the base of the mound, causing the physical 1118 alignment of the magnetic particles at the time of deposition. Thus chimneys/dendrites 1119 comprising magnetic minerals, and growing as a result of slower diffusion-aided 1120 processes, suggest that further magnetic ramifications such as spin-effects may have 1121 occurred within the thermal gels at the soft growing chimney front. Also, fractal 1122

aggregates—dendrites, framboids, etc.—show the possibility of reduction to lower size
scales, and of being controlled by external fields (Botet et al 2001; c.f. electric-field, Tan
et al 2000).



- **Figure 6**

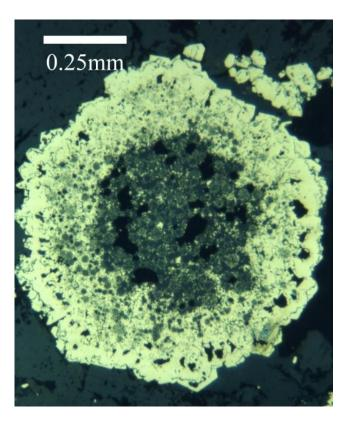


Figure 7

1136 1137

1139

1134 1135

1138 6.4 Fractal-network: inorganic scaffold

The influence of network topology on its properties has attracted interest (Albert et al. 1140 2000; Aldana and Cluzel 2003; Amaral et al. 2000)-- e.g. robustness via scale-free 1141 networks, fast communication through small world networks, etc.-- although no 1142 consensus exists on its relationship to biology (Khanin and Wit 2006). While ubiquitous 1143 fractal patterns in biology at the controlling level-I are likely to be the fruits of evolution 1144 1145 and selection, in life's origins such nested architecture could have been accessed via 1146 (host) inorganic scaffolds assisting/controlling guest-level-II processes. Fractals (West and Goldberger 1987) have been noted for their capacity for "Fitting nearly infinite 1147 networks into finite spaces" (Onaral and Cammarota 2000). Indeed, a nested organization 1148 in biosystems permits processes to operate locally at equilibrium despite the whole 1149 system/subsystem maintaining itself far-from-equilibrium (Ho 1997). Further, these 1150 dynamical patterns are realized via reversible gel-sol transitions, using the capacity of 1151 living systems to exist at the boundary of solid and liquid states (Trevors and Pollack 1152 2005). Since field-induced (dipolar) ordering offers an interaction mechanism that does 1153 not make use of any chemical or geometrical constraints of the particles, we speculate 1154 1155 that this would enable the independently acting components to explore structural configurations at every scale. And, inspired by the observations of Russell et al (1989; 1156 1990), Sawlowicz (1993; 2000), and Preisinger and Aslanian (2004), we have 1157 1158 conjectured that moderate local magnetic fields could cause nested formations at the nano-scale as soft scaffolds for life's emergence (see Merali 2007; Mitra and Mitra-1159

Delmotte 2011; Mitra-Delmotte and Mitra 2010a; 2010b; 2012). Further, in gradient-rich 1160 1161 (redox, pH, temperature) environments, as in the mound, gradient-dissipating organic fractal structures (Seely and Macklem 2012)-- assembling from building blocks at level-1162 1163 II-- could have gradually replaced the functioning modules of the control-level-I inorganic networks. The tunability of inter-particle distances in the colloidal networks 1164 (above) via an H-field (and influencing percolation of heat and electrons (Sect.4.6)), also 1165 suggests a route for modulating the *connectivity* of organic networks (Kauffman 1993), 1166 the former providing an underlying manifold for guiding (c.f. Gershenson 2010) the 1167 organization of the latter. Furthermore, a heterogeneous inorganic organization can assist 1168

reaction-diffusion patterns (Turing 1952; Kopelman 1989; Russell et al 1994).

1169

1170

1171 **7 Conclusions and scope**

1172 LC assemblies can be regarded as the minimal units of living systems sharing their 1173 1174 environment-response behaviour that can be traced to cooperative interactions. Next, a simplified 2-tier projection of living systems shows the interdependence between the 1175 1176 metabolic network (level-II) and the control network of complex biomolecules with LC properties (level-I). Extrapolating this scenario to life's origins, shows that macroscopic 1177 energy flow in the metabolic reaction cycles at level-II can be mapped to that in similar 1178 attractor cycles in pre-biotic locales. But no corresponding organic equivalents seem to be 1179 available for the control network (level-I), with microscopic energy transfers, and which 1180 lower kinetic barriers and catalyze level-II reactions. To that end, Cairns-Smith's crystal-1181 scaffold-- a level-I organization-- is extended to field-responsive mineral particles, since 1182 the intermediate regime between diffusion-limited and field-driven aggregation of 1183 anisotropic colloids seems capable of accessing the features of scaling and controlled 1184 mobility in disordered liquid medium. Such a cooperative manifold of reversible 1185 interactions achieved via coherent sources enables confinement (solid-phase-like), yet 1186 allows random sets of (MNP-bound) organics to interact (liquid-phase-like). Further, this 1187 LC-like cooperative organization is susceptible to external influences (size and magnetic 1188 moment of incoming MNPs, fluxes, etc) that can change its function-associated 1189 1190 configuration, leading to feedback between guest and host levels. A function-of assisting a spontaneous process—associated with an organizational "whole" corresponds 1191 to the anatomy of bio-networks, and induces selection of the functional configuration. 1192 Again, via this susceptible configuration, the inorganic network can influence the 1193 evolution (irreversible) of its sterically-coupled organic guests (level-II) and cause their 1194 mutual coupling, say, via an SOC-like mechanism (among those for generating long 1195 range correlations). We speculate that the capacity to act as a low resistance channel of 1196 energy flow would have been a pre-requisite for a long range correlation scenario, 1197 towards becoming a computing system. Moreover its influence on the phase-space of its 1198 associated organics (Sect.5) would have oriented their assembly and dynamics towards a 1199 kinetic (Pross 2005) direction (breaking free from thermodynamic constraints). This 1200 would have poised the system for a series of phase-transitions with appropriate 1201 replacements "taking-over" the sustenance and continuity of its functions, till 1202 achievement of closure and life's emergence. We hope the testable ideas presented here 1203 will motivate further research. 1204

1205

1206	Acknowledgements
1207 1208 1209 1210 1211 1212 1213 1214 1215 1216 1217 1218 1219 1220	We are grateful to Prof. Michael Russell for inspiration and support (data, figures, key references). We thank him and Kirt Robinson for bringing the work of the Naaman's group to our notice. For kind permission to reproduce their work we thank Dr. Adrian Boyce (labeled framboid pictures); Prof. Roy Chantrell (simulation of field-induced ordering in ferrofluids); Prof.Nigel Slater (magnetic cell patterning); and Prof. Z. Sawlowicz, (framboid pictures). We are grateful to the Reviewers for valuable suggestions and references, (e.g. Seely and Macklem 2012). GM-D is grateful to organizers and participants of the LIO Spring School for discussions, especially to Prof.Eors Szathmary for his criticism and suggestions on presentation. We thank Dr. B.M. Sodermark for suggestions (fractal structures); Prof. Anand K Bachhawat for encouragement; Gaetan Delmotte, Clarisse Grand for Hama-bead patterns (Figure 1); and Mr.Guy Delmotte for computer support. We are grateful to Dr. Jean-Jacques Delmotte for providing financial and infrastructural support.
1221 1222	
1223	References
1224	
1225 1226	Adami, C. (1995). Self-organized criticality in living systems. <i>Phys. Lett. A</i> 203, 29-32.
1227 1228 1229	Albert, R., Jeong, H., and Barabasi, A.L. (2000). Error and attack tolerance of complex networks. <i>Nature</i> 406, 378-82.
1230 1231	Aldana, M., Cluzel, P. (2003). A natural class of robust networks. <i>Proc. Natl. Acad. Sci. U.S.A.</i> 100 (15), 8710–8714.
1232 1233 1234	Amaral, L.A., Scala, A., Barthelemy, M., and Stanley, H.E. (2000). Classes of small-world networks. <i>Proc. Natl. Acad. Sci. U. S. A.</i> 97 (21), 11149-11152.
1235 1236 1237	Anderson, P.W. (1983). Suggested model for prebiotic evolution: The use of chaos. <i>Proc. Natl. Acad. Sci. U.S.A.</i> 80, 3386-3390.
1238 1239 1240 1241	Anderson, P.W., and Stein, D.L. (1985). "Broken Symmetry, Emergent Properties, Dissipative Structures, Life Are They Related?" in <i>Self-Organizing Systems: The Emergence of Order</i> ed. E. F. Yates (Plenum), Chap. 23, 445-457.
1242 1243 1244	Annila, A., and Salthe, S. (2012) Threads of time. <i>ISRN Thermodynamics</i> , 2012, Article ID 850957, 7 pages doi:10.5402/2012/850957
1245 1246 1247	Aranson, I.S., and Tsimring, L.S. (2006). Patterns and collective behavior in granular media: Theoretical concepts. <i>Rev. Mod. Phys.</i> 78, 641–692.
1248 1249 1250	Arrhenius, G.O. (2003). Crystals and Life. Helv. Chim Acta 86, 1569-1586.

1251 1252	Asakura, S., and Oosawa, F. (1958). Interaction between particles suspended in solutions of macromolecules. <i>J. Polym. Sci.</i> 33, 183-92;
1253 1254 1255	Astumian, R. D., and Derényi, I. (1998). Fluctuation driven transport and models of molecular motors and pumps. <i>Eur. Biophys. J.</i> 27: 474–489.
1255	molecular motors and pumps. Eur. Biophys. J. 27. 474–489.
1257 1258	Astumian, R.D., and Hangii, P. (2002). Brownian motors. Phys. Today 55(11), 33-39.
1259 1260 1261 1262	Bailey, J., Chrysostomou, A., Hough, J.H., Gledhill, T.M., McCall, A., Clark, S., Menard, F., and Tamura, M. (1998). Circular polarization in star-formation regions: implications for biomolecular homochirality. <i>Science</i> 281, 672–674.
1262 1263 1264 1265	Bak, P., Tang, C., and Wiesenfeld, K. (1987). Self-organized criticality: an explanation of 1/f noise. <i>Phys. Rev. Lett.</i> 59, 381–384.
1266 1267	Bak, P., Tang, C., and Wiesenfeld, K. (1988). Self-organized criticality. <i>Phys. Rev. A</i> 38, 364–374.
1268 1269 1270	Ban, S., and Korenivski, V. (2006). Pattern storage and recognition using ferrofluids. J. Appl. Phys. 99, 08R907.
1271 1272 1273 1274	Baraban, L., Tasinkevych, M., Popescu, M.N., Sanchez, S., Dietrich, S., and Schmidt, O.G. (2011). Transport of cargo by catalytic Janus micro-motors. <i>Soft Matter</i> 8, 48-52
1275 1276 1277	Barrett, M., Deschner, A., Embs, J.P., and Rheinstädter, M.C. (2011). Chain formation in a magnetic fluid under the influence of strong external magnetic fields studied by small angle neutron scattering. <i>Soft Matter</i> 7, 6678-83.
1278 1279 1280 1281 1282	Barry, E., Hensel, Z., Dogic, Z., Shribak, M., and Oldenbourg, R. (2006). Entropy driven formation of a chiral liquid crystalline phase of helical filaments. <i>Phys. Rev. Lett.</i> 96, Issue 1, id. 018305
1283 1284 1285 1286	Baudry, J., Rouzeau, C., Goubault, C., Robic, C., Cohen-Tannoudji, L., Koenig, A., Bertrand, E., and Bibette, J. (2006). Acceleration of the recognition rate between grafted ligands and receptors with magnetic forces. <i>Proc. Natl. Acad. Sci. U.S.A.</i> 103(44), 16076-8.
1287 1288 1289 1290	Bernal, J.D. (1949). The physical basis of life. Proc. R. Soc. Lond. 357A, 537-58
1291 1292	Bisoyi, H.K., and Kumar, S. (2011). Liquid-crystal nanoscience: an emerging avenue of soft self-assembly. <i>Chem. Soc. Rev.</i> 40, 306–319
1293 1294 1295 1296	Bolli, M., Micura, R., and Eschenmoser, A. (1997). Pyranosyl-RNA: chiroselective self-assembly of base sequences by ligative oligomerization of tetranucleotide-2',3'-cyclophosphates (with a commentary concerning the origin of biomolecular

1297	homochirality). Chem. Biol. 4, 309–320.
1298 1299	Bollobas, B., and Rasmussen, S. (1989). First cycles in random directed graph processes.
1299	Discrete Math. 75, 55–68.
1300	Discrete Math. 15, 55–66.
1301	Bonachela Fajardo, J.A. (2008). Universality in Self-Organized Criticality. PhD Thesis
1303	University of Granada, Spain.
1304	
1305	Botet, R., Trohidou, K.N., Blackman, J.A., and Kechrakos, D. (2001). Scaling laws in
1306	magneto-optical properties of aggregated ferrofluids. Phys. Rev. E 64, 031401
1307	
1308	Boyce, A.J., Coleman, M.L., and Russell, M.J. (1983). Formation of fossil hydrothermal
1309	chimneys and mounds from Silvermines, Ireland. <i>Nature</i> , 306, 545-550.
1310	
1311	Breivik, J. (2001). Self-Organization of Template-Replicating Polymers and the
1312	Spontaneous Rise of Genetic Information, Entropy 3, 273-279.
1313	
1314	Brochard, F., and deGennes, P.G. (1970). Theory of magnetic suspensions in liquid
1315	crystals. J. Phys. (Paris) 31, 691-708
1316	
1317	Buchachenko, A.L. (2000). Recent advances in spin chemistry. Pure Appl. Chem.
1318	72 (12), 2243-2258.
1319	
1320	Budin, I., and Szostak, J.W. (2010). Expanding Roles for Diverse Physical Phenomena
1321	During the Origin of Life. Annu. Rev. Biophys. 39, 245-63
1322	
1323	Bustamante, C., Liphardt, J., and Ritort, F. (2005). The nonequilibrium thermodynamics
1324	of small systems, Phys. Today 58, 43-48.
1325	
1326	Cairns-Smith, A.G. (1968). The origin of life and the nature of the primitive gene. J.
1327	<i>Theor. Biol.</i> 10, 53–88.
1328	
1329	Cairns-Smith, A.G. (1982). Genetic Takeover and the Mineral Origin of Life. Cambridge:
1330	Cambridge University Press.
1331	
1332	Cairns-Smith, A.G. (1985). Seven clues to the origin of life. Cambridge: Cambridge
1333	University Press.
1334	
1335	Cairns-Smith, A.G. (2008). Chemistry and the Missing Era of Evolution. Chem. Eur. J.
1336	14, 3830-3839.
1337	
1338	Carter, P.W. (1978). Adsorption of amino acids-containing organic matter by calcite and
1339	quartz. Geochim. Cosmochim. Acta 42, 1239–1242.
1340	

1341	Carmeli, I., Skakalova, V., Naaman, R., and Vager, Z. (2002). Magnetization of Chiral
1342	Monolayers of Polypeptide: A Possible Source of Magnetism in Some Biological
1343	Membranes. Angew. Chem. Int. Edit. 41 (5), 761.
1344	
1345	Chantrell, R.W., Bradbury, A., Popplewell, J., and Charles, S.W. (1982). Agglomeration
1346	formation in magnetic fluid. J. Appl. Phys. 53(3), 2742-4.
1347	
1348	Chela-Flores, J. (1994). The origin of chirality in protein amino acids. <i>Chirality</i> 6,
1349	165–168.
1350	
1351	Chen, C.S. (2008). Biotechnology: Remote control of living cells. Nature Nanotech. 3, 13
1352	- 14
1353	
1354	Chen, I.A., Roberts, R.W., and Szostak, J.W. (2004). The emergence of competition
1355	between model protocells. Science 305, 1474–1476.
1356	-
1357	Chung, S.H., Hoffmann, A., Bader, S.D., Liu, C., Kay, B., Makowski, L., and Chen, L.
1358	(2004). Biological sensors based on Brownian relaxation of magnetic nanoparticles. Appl.
1359	Phys. Lett. 85, 2971-3.
1360	
1361	Churchill, H., Teng, H., and Hazen, R.M. (2004). Correlation of pH-dependent surface
1362	interaction forces to amino acid adsorption: implications for the origin of life.
1363	Am. Mineral. 89, 1048–1055.
1364	
1365	Cody, G.D., Boctor, N.Z., Filley, T.R., Hazen, R.M., Scott, J.H., Sharma, A., and Yoder
1366	Jr., H.S. (2000). Primordial carbonylated iron-sulfur compounds and the synthesis of
1367	pyruvate. Science 289, 1337–1340
1368	
1369	Cope, F.W. (1975). The solid-state physics of electron and ion transport in biology. A
1370	review of the applications of solid state physics concepts to biological systems. J. Biol.
1371	<i>Phys.</i> 3, 1-41.
1372	
1373	Copley, S.D., Smith, E., and Morowitz, H.J. (2005). A mechanism for the association of
1374	amino acids with their codons and the origin of the genetic code. Proc. Natl. Acad. Sci.
1375	U.S.A. 102(12), 4442-4447.
1376	
1377	Davidson, P., and Gabriel, J.C.P. (2005). Mineral liquid crystals. Curr. Opin. Colloid
1378	Interface Sci. 9, 377-83
1379	
1380	Davies, H.W., and Llewellyn, J.P. (1980). Magneto-optic effects in ferrofluids. J.Phys.D:
1381	Appl.Phys. 13, 2327
1382	
1383	Deamer, D.W., and Pashley, R.M. (1989). Amphiphilic components of the Murchison
1384	carbonaceous chondrite: Surface properties and membrane formation. Orig. Life Evol.
1385	Biosph. 19, 21–38.
1386	

1387	De Gennes, PG. (2005). Soft matter: more than words. Soft Matter 1, 16.
1388	De Lashaissaria E du T. Cignoux C. and Schlanker M. (Eds.) (2005). Magnetism
1389	De Lacheisserie, E.du T., Gignoux, G., and Schlenker, M. (Eds.) (2005). <i>Magnetism</i> –
1390	Fundamentals. Grenoble Sciences, (Springer, Verlag), 99-101.
1391	Demus D. Coodby, I. Croy, C.W. Spiess, H.W. and Vill, V. (Eds.) (1009)
1392	Demus, D., Goodby, J., Gray, G.W., Spiess, HW., and Vill, V. (Eds.) (1998).
1393	Handbook of Liquid Crystals. Wiley-VCH, Weinheim, vol. 1–3.
1394	Distron D. Muñoz M.A. Vasnisnani D. and Zannari S. (2000). Daths to salf
1395	Dickman, R., Muñoz, M.A., Vespignani, R., and Zapperi, S. (2000). Paths to self-
1396	organized criticality. <i>Brazilian Journ. Phys.</i> 30, 27-42; arXiv:cond-mat/9910454v2
1397	[cond-mat.stat-mech]
1398	Dialman B. Vacnianani A. and Zannani S. (1008). Salf ananizad anticolity as an
1399	Dickman, R., Vespignani, A., and Zapperi, S. (1998). Self-organized criticality as an
1400	absorbing-state phase transition. Phys. Rev. E 57 (5), 5095-5105.
1401	Desis 7 and Freder S (2005) Ordered rhouse of filementance virging Comm. Oniv
1402	Dogic, Z., and Fraden, S. (2005). Ordered phases of filamentous viruses. <i>Curr. Opin.</i>
1403	Colloid Sci. 9, 47-55
1404	Dominguog Carrie D and Dubie MA (2010) Three dimensional membalagy of field
1405	Domínguez-García, P., and Rubio, M.A. (2010). Three-dimensional morphology of field- induced shain like appropriate of superperpendentia microparticles. <i>Collisida Surf.</i> A:
1406	induced chain-like aggregates of superparamagnetic microparticles. <i>Colloids Surf. A:</i>
1407	Physicochem. Eng. Aspects 358, 21–27
1408	Dría I and Siamu D (2004) Continuous interacting ant colony closerither based on
1409	Dréo, J., and Siarry, P. (2004). Continuous interacting ant colony algorithm based on dense heterarchy. <i>Future Gener. Comp. Sy.</i> 20, 841–856.
1410	dense neteratory. Future Gener. Comp. Sy. 20, 841–850.
1411	Dreyfus, R., Baudry, J., Roper, M.L., Fermigier, M., Stone, H.A., and Bibette, J. (2005).
1412 1413	Microscopic artificial swimmers. <i>Nature</i> 437, 862-865
	Microscopic aruncial swinners. <i>Nature</i> 457, 802-805
1414 1415	Duan, X., and Luo, W. (2001). Evidence of Second Order Phase Transition of Ferrofluid
1415	in External Electric Field. Int. J. Mod. Phys. B 15 (6-7), 837-841
1410	In External Electric Pield. Int. J. Mod. Phys. D 15 (0-7), 857-841
1417	Duhr, S., and Braun, D. (2006). Why molecules move along a temperature gradient. Proc.
1418	Natl. Acad. Sci. U.S.A. 103, 19678–19682.
1419	Nall. Acau. Sci. 0.5.A. 105, 19076–19062.
1420	Dyson, F. (1982). A model for the origin of life. J. Mol. Evol. 18, 344–350.
1421	Dyson, P. (1962). A model for the origin of me. J. Mot. Evol. 16, $544-550$.
1422	Dyson FJ (1999). Origins of Life. (2nd ed.) Cambridge Univ Press, Cambridge
1423	Eckert, C.J., Peachey, M.N., Swanson, D.R., Tackacs, J.M., Khan, M.A., Gong, K., Kim,
1424	J.H., Wang, J., and Uphaus, R.A. (1993). Synthesis of chiral phases in monolayer
1425	crystals of racemic amphiphiles. <i>Nature</i> 362, 614–616.
1420	crystals of facefine ampliphines. Nature 302, 014–010.
1427	Erickson, H.P. (2009). Size and shape of protein molecules at the nanometer level
1428	determined by sedimentation, gel filtration, and electron microscopy. <i>Biol. Proced.</i>
1429	Online 11, 32–51.
1430	<i>Omme</i> 11, <i>52</i> – <i>5</i> 1.
1401	

1432 1433	Fang, WX., He, ZH., Chen, DH., and Zhao, YE. (2008). A Diffusion Model of Field-Induced Aggregation in Ferrofluid Film. <i>Chin. Phys. Lett.</i> 25(9), 3418.
1434 1435 1436 1437	Fernández, P., and Solé, R.V. (2004). "The role of computation in complex regulatory networks". in: <i>Power Laws, Scale-Free Networks and Genome Biology</i> , ed. E.V. Koonin, Y.I. Wolf, G.P. Karev (Landes Bioscience), 206-225.
1438 1439 1440 1441	Ferris, J.P. (1993). Catalysis and prebiotic synthesis. Orig. Life Evol. Biosph. 23, 307–315.
1442 1443 1444	Ferris J. P. (1999). Prebiotic synthesis on minerals: Bridging the prebiotic and RNA worlds. <i>Biol. Bull.</i> 196, 311–314.
1445 1446 1447	Gabriel, JC. P., and Davidson, P. (2003). Mineral Liquid Crystals from Self-Assembly of Anisotropic Nanosystems. <i>Top. Curr. Chem.</i> 226: 119–172
1448 1449 1450	Gánti, T. (2003). <i>Chemoton theory: theory of living systems</i> . Oxford University Press, Oxford
1451 1452 1453	Garay, A.S., Czégé, J., Tolvaj, L., Tóth, M., and Szabó, M. (1973). Biological significance of molecular chirality in energy balance and metabolism. <i>Acta Biotheor</i> . XII (I): 34-43,
1454 1455 1456 1457	Gershenson, C. (2010). Guiding the Self-organization of Random Boolean Networks. <i>Theor. Biosci.</i> (in press); arXiv:1005.5733v2 [nlin.AO].
1457 1458 1459 1460	Giudici, L. (2009). Magneto-structural phase transitions and magnetocaloric effect. <i>PhD</i> . <i>Thesis</i> Polytechnic University of Turin, Turin.
1461 1462 1463	Goldschmidt, V.M. (1952). Geochemical aspects of the origin of complex organic molecules on the Earth, as precusors to organic life. <i>New Biol.</i> 1952, 12:97-105.
1464 1465 1466 1467 1468	Goodby, J. W., Saez, I. M., Cowling, S. J., Gortz, V., Draper, M., Hall, A. W., Sia, S., Cosquer, G., Lee, SE., and Raynes, E. P. (2008). Transmission and amplification of information and properties in nanostructured liquid crystals. <i>Angew. Chem. Int. Edit.</i> , 2008, 47, 2754–2787.
1469 1470 1471	Goubault, C., Jop, P., Fermigier, M., Baudry, J., Bertrand, E., and Bibette, J. (2003). Flexible magnetic filaments as micromechanical sensors. <i>Phys. Rev. Lett.</i> 91, 260802.
1471 1472 1473 1474 1475	Gregori M., Llatser, I., Cabellos-Aparicioa, A., and Alarcóna, E., (2010). Physical channel characterization for medium-range nanonetworks using catalytic nanomotors. <i>Nano Commun. Netw.</i> 1 (2), 102–107

1476 1477	Grzybowski, B.A., Stone, H.A., and Whitesides, G.M. (2000). Dynamic self-assembly of magnetized, millimeter-sized objects rotating at a liquid-air interface. <i>Nature</i> 405(6790),
1478 1479	1033.
1480 1481	Grzybowski, B.A., Wilmer, C.E., Kim, J., Browne, K.P., and Bishop, K.J.M. (2009). Self-assembly: from crystals to cells. <i>Soft Matter</i> 5, 1110–1128.
1482 1483 1484 1485	Hanczyc, M.M., Fujikawa, S.M., and Szostak, J.W. (2003). Experimental models of primitive cellular compartments: Encapsulation, growth, and division. <i>Science</i> 302, 618–622.
1486 1487	Halley, J.D., and Winkler, D.A. (2008). Critical-like self-organization and natural
1488 1489	selection: Two facets of a single evolutionary process? <i>Biosystems</i> 92, 148–158.
1490 1491 1492	Halverson, D.S. (2008). Magnetic Manipulation of Colloids at the Micro and Nanoscale. <i>PhD. Thesis</i> Drexel University.
1493 1494	Hamley, I.W. (2010). Soft Matter 6, 1863–1871, .
1495 1496 1497	Hamley, I.W. (2003). Nanotechnology with soft materials. <i>Angew. Chem. Int. Edit.</i> , 42, 1692–1712
1498 1499 1500	Hartwell, L.H., Hopfield, J.J., Leibler, S., and Murray, A.W. (1999). From molecular to modular cell biology. <i>Nature</i> 402, c47-c52.
1501 1502	Hazen, R.M. (2006). Mineral surfaces and the prebiotic selection and organization of biomolecules. <i>Am. Mineral.</i> 91, pages 1715–1729.
1503 1504 1505 1506	Hazen, R.M., Papineau, D., Bleeker, W., Downs, R.T., Ferry, J.M., McCoy, T.J., Sverjensky, D.A., and Yang, H. (2008). Mineral evolution. <i>Am. Mineral.</i> 93, 1693-1720.
1500 1507 1508 1509	Hazen, R.M. and Sholl, D.S. (2003). Chiral selection on inorganic crystalline surfaces. <i>Nature Mater.</i> 2, 367–374.
1507 1510 1511 1512	Hazen, R.M., and Sverjensky D.A. (2010). Mineral Surfaces, Geochemical Complexities, and the Origins of Life. <i>Cold Spring Harb. Perspect. Biol.</i> 2010 May; 2(5): a002162.
1513 1514 1515	Hegmann, T., Qi, H., and Marx, V.M. (2007). Nanoparticles in Liquid Crystals: Synthesis, Self-Assembly, Defect Formation and Potential Applications. <i>J. Inorg.</i> <i>Organomet. Polym. Mater.</i> 17, 483–508.
1516 1517 1518 1519 1520	Hemberger, J., Lunkenheimer, P., Fichtl, R., Weber, S., Tsurkan, V., and Loidl, A. (2006). Multiferroicity and colossal magneto-capacitance in Cr-thiospinels. <i>Phase Trans</i> . 79, 1065-1082.
1520	

- Ho, M.W. (1997). Towards a theory of the organism. Integr. Psychol. Behav. Sci. 32(4), 1521 1522 343-363. 1523 1524 Ho, V.H.B., Müller, K.H., Darton, N. J., Darling, D.C., Farzaneh, F., and Slater, N.K.H. (2009). Simple magnetic cell patterning using streptavidin paramagnetic particles, *Exp.* 1525 Biol. Med. 234, 332-341 1526 1527 Hoffmann, V. (1992). Greigite (Fe3S4): magnetic properties and first domain 1528 observations. Phys. Earth Planet. Interiors 70, 288-301. 1529 1530 1531 Hopfield, J.J. (1982). Neural networks and physical systems with emergent collective computational abilities. Proc. Natl. Acad. Sci. U. S. A., 79, pp. 2554-2558 1532 1533 Hordijk, W.. Hein, J., and Steel, M. (2010). Autocatalytic Sets and the Origin of Life. 1534 Entropy 12, 1733-1742; doi:10.3390/e12071733 1535 1536 1537 Huke, B., and Lücke, M. (2004). Magnetic properties of colloidal suspensions of interacting magnetic particles. Rep. Prog. Phys. 67 1731 1538 1539 1540 Hunding, A., Kepes, F., Lancet, D., Minsky, A., Norris, V., Raine, D., Sriram, K., Root-1541 Bernstein, R. (2006). Compositional complementarity and prebiotic ecology in the origin of life. Bioessays 28(4), 399-412. 1542 1543 Jacoby, M. (2002). 2-D stereoselectivity. Chem. Eng. News 25, 1544 43-46. 1545 1546 Kato, T., Mizoshita, N., and Kishimoto, K. (2006). Functional Liquid-Crystalline 1547 Assemblies: Self-Organized Soft Materials. Angew. Chem. Int. Ed. 45, 38-68. 1548 1549 Kauffman, S.A. (1969). Metabolic Stability and Epigenesis in Randomly Constructed 1550 Genetic Nets. J. Theor. Biol. 22, 437-467 1551 1552 1553 Kauffman, S.A. (1986). Autocatalytic Sets of Proteins. J. Theor. Biol. 119, 1-24. 1554 Kauffman, S.A. (1993). The Origins of Order. Oxford University Press. 1555 1556 Kauffman, S.A., Peterson, C., Samuelsson, B., and Troein C. (2004). Genetic networks 1557 with canalyzing Boolean rules are always stable. Proc. Natl. Acad. Sci. U.S.A. 101(49), 1558 1559 17102-17107 1560 Khanin R., and Wit E. (2006). How scale-free are biological networks? J. Comput. Biol. 1561 1562 13(3), 810-8. 1563 Kirschvink, J.L., and Hagadorn, J.W. (2000). "A Grand Unified theory of 1564 1565 Biomineralization". in *Biomineralization*, ed. E. Bäuerlein (Weinheim, Germany:
- 1566 Wiley-VCH Verlag GmbH), 139-150.

1567	
1568	Klapp, S.H.L. (2005). Dipolar fluids under external perturbations.
1569	J. Phys.: Condens. Matter 17 (2005) R525–R550 doi:10.1088/0953-8984/17/15/R02
1570	
1571	Kline, T.R., Paxton, W.F., Mallouk, T.E., Sen, A. (2005). Catalytic Nanomotors:
1572	Remote-Controlled Autonomous Movement of Striped Metallic Nanorods. <i>Angew. Chem.</i>
1572	Int. Ed. 44, 744;
1574	ии. Би. тт, / тт,
1575	Klokkenburg, M., Erné, B.H., Meeldijk, J.D., Wiedenmann, A., Petukhov, A.V., Dullens,
1576	R.P., and Philipse, A.P. (2006). In situ imaging of field-induced hexagonal columns in
1570	magnetite ferrofluids. Phys. Rev. Lett. 97(18), 185702
	<u>inagnetite terroriulus</u> . Phys. Rev. Lett. 97(18), 183702
1578	Köhler P. and Hoffmann W. (2002) Powersible light induced eluster formation of
1579	Köhler, B., and Hoffmann, W. (2003). Reversible light-induced cluster formation of
1580	magnetic colloids. J. Mag. Mag. Mater. 262, 289–293.
1581	Kaulali 7 (2000) "Differing and all damaging floatesting deminested line time
1582	Konkoli, Z. (2009). "Diffusion controlled reactions, fluctuation dominated kinetics, and
1583	living cell biochemistry", in <i>Fifth Workshop on Developments in Computational</i>
1584	Models—Computational Models From Nature EPTCS, eds. S.B. Cooper, and V. Danos,
1585	9, pp. 98–107
1586	
1587	Kopelman, R. (1989). "Diffusion-controlled reaction kinetics" in <i>The fractal approach to</i>
1588	heterogenous chemistry, ed. D. Avnir (New York: John Wiley) 295-309
1589	
1590	Kreuzer, H.J. (2005). Physics and Chemistry under Large External Forces: Making and
1591	Breaking Bonds for Nanotechnology. Chin. J. Phys. 43 (1-II), 249-272.
1592	
1593	Kumar, S. (2007). Discotic-Functionalized Nanomaterials. Synth. React. Inorg. MetOrg.
1594	Nano-Met. Chem. 37, 327–331.
1595	
1596	Lahav, N., White, D., and Chang, S. (1978). Peptide formation in the prebiotic era:
1597	Thermal condensation of glycine in fluctuating clay environments. Science, 201,
1598	67–69.
1599	
1600	Lahav, N. (1999). Biogenesis: Theories of Life's Origin, p. 259. Oxford University Press,
1601	New York.
1602	
1603	Lahav, M., and Leiserowitz, L. (1999). Spontaneous resolution: From three-dimensional
1604	crystals to two-dimensional magic nanoclusters. Angew. Chem. Int. Ed. Engl. 38, 2533-
1605	2535.
1606	
1607	Lambert, J.F. (2008). Adsorption and polymerization of amino acids on mineral surfaces:
1608	a review. Orig. Life Evol. Biosph. 38(3):211-42.
1609	
1610	Lane, N., Allen, J.F., and Martin, W. (2010). How did LUCA make a living?
1611	Chemiosmosis in the origin of life. <i>Bioessays</i> 32, 271–280.
1612	

Langton, C.G. (1990). Computation at the edge of chaos: Phase transitions and emergent 1613 1614 computation. Physica D 42 12-37. 1615 1616 Larter, R.C.L., Boyce, A.J., and Russell, M.J. (1981). Hydrothermal pyrite chimneys from the Ballynoe baryte deposit, Silvermines, County Tipperary, Ireland. Miner. 1617 Deposita 16, 309-317. 1618 1619 1620 Laurent, S., Forge, D., Port, M., Roch, A., Robic. C., Vander Elst, L., and Muller, R.N. (2008). Magnetic Iron Oxide Nanoparticles: Synthesis, Stabilization, Vectorization, 1621 1622 Physicochemical Characterizations, and Biological Applications. Chem. Rev. 108, 2064-2110. 1623 1624 Lemaire, B.J., Davidson, P., Ferré, J., Jamet, J.P., Panine, P., Dozov, I., and Jolivet, J.P. 1625 (2002). Outstanding Magnetic Properties of Nematic Suspensions of Goethite (α-1626 FeOOH) Nanorods, Phys. Rev. Lett. 88, 125507 1627 1628 1629 Li, J., Huang, Y., Liu, X., Lin, Y., Bai, L., and Li, Q. (2007). Effect of aggregates on the magnetization property of ferrofluids: a model of gaslike compression. Sci. Technol. Adv. 1630 Mater. 8 (6), 448-454 1631 1632 Lippmann, D.Z., and Dix, J. (1999). "Possible mechanisms for spontaneous production of 1633 enantiomeric excess", in Adv. Biochiral. G. Pályi, C. Zucchi and L. Caglioti, eds., (New 1634 York: Elsevier), 85–98. 1635 1636 Liu, R., and Orgel, L.E. (1998). Polymerization on the rocks: β -amino acids and arginine. 1637 1638 Orig. Life Evol. Biosph. 28, 245–257. 1639 1640 Lowenstam, H.A., and Weiner, S. (1989). On biomineralization. New York: Oxford University Press. 1641 1642 Luisi, P.L. (1989). "The chemical implementation of autopoesis". In G.R. Fleischaker, S. 1643 1644 Colonna, and P.L. Luisi, Eds., Self-Production of Supramolecular Structures, p. 1645 (Dordrecht: Kluwer Academic Press) 179–197. 1646 Mast, C.B., and Braun, D. (2010). Thermal Trap for DNA Replication. Phys. Rev. Lett. 1647 104, 188102. 1648 1649 Mannix, R.J., Kumar, S., Cassiola, f., Montoya-Zavala, M., Feinstein, E., Prentiss, M., 1650 1651 and Ingber, D.E. (2008). Nanomagnetic actuation of receptor-mediated signal transduction. Nature Nanotech. 3, 36-40 1652 1653 1654 Marenduzzo, D., Finan K., and Cook P.R. (2006). The depletion attraction: an 1655 underappreciated force driving cellular organization. J. Cell Biol. 175, No. 5, December 4,2006 681-686 1656 1657

- 1658 Maynard Smith, J., and Szathmáry, E. (1995). *The MajorTransitions in Evolution*.
- 1659 Oxford: W. H. Freeman/Spektrum.
- 1660
- 1661 McGlynn, S.E., Mulder, D.W., Shepard, E.M., Broderick, J.B., and Peters, J.W. (2009).
- Hydrogenase cluster biosynthesis: organometallic chemistry nature's way. *Dalton Trans.* 22, 4274-4285.
- 1664
- Merali, Z. (2007). Was life forged in a quantum crucible? New Scientist
 196(2633), 8 Dec, 6-7
- 1667
- Mielke, R.E., Russell, M.J., Wilson, P.R., McGlynn, S., Coleman, M., Kidd, R., and
 Kanik, I. (2010). Design, Fabrication and Test of a Hydrothermal Reactor for Origin-OfLife Experiments, *Astrobiology* 10(8), 799-810.
- Mielke, R.E., Robinson, K.J., White, L.M., McGlynn, S.E., McEachern, K., Bhartia, R.,
 Kanik, I., and Russell, M.J. (2011). Iron-Sulfide-Bearing Chimneys as Potential Catalytic
 Energy Traps at Life's Emergence. *Astrobiology* 11(10), 933-950.
- 1675
- Milner-White, E.J., and Russell, M.J. (2010). Polyphosphate-Peptide Synergy and the
 Organic Takeover at the Emergence of Life. *J. Cosmol.* 10, 3217-3229.
- Milner-White, E.J., and Russell, M.J. (2011). Functional Capabilities of the Earliest
 Peptides and the Emergence of Life. *Genes* 2, 671-688
- 1681

1684

- Mitra, A.N., and Mitra-Delmotte, G. (2011). Consciousness: A Direct Link to Life's
 Origins? J. Cosmol. 14, 4792–4799; arXiv:1102.3158v1 [physics.hist-ph]
- Mitra-Delmotte, G., and Mitra, A. N., (2010a). Magnetism, entropy, and the first nanomachines. *Cent. Eur. J. Phys.* 8(3), 259-272.
- 1687
- Mitra-Delmotte, G., and Mitra, A. N. (2010b). "Magnetism, FeS colloids, and the origins of life". in *The Legacy of Alladi Ramakrishnan in the Mathematical Sciences*, ed. K.
- 1690 Alladi, J.R. Klauder, C.R. Rao (New York: Springer), 529-564.
- Mitra-Delmotte, G., and Mitra, A.N. (2012). Softening the "Crystal Scaffold" for Life's
 Emergence. *Phys. Res. Int.* Article ID 232864, 13 pagesdoi:10.1155/2012/232864
- 1694
- Mohr, R., Kratz, K., Weigel, T., Lucka-Gabor, M., Moneke, M., and Lendlein, A. (2006).
 Initiation of shape-memory effect by inductive heating of magnetic nanoparticles in
 thermoplastic polymers. *Proc. Natl. Acad. Sci. U.S.A.* 103(10) 3540–3545.
- 1697
- Morowitz, H. J., Kostelnik, J. D., Yang, J., and Cody, G. D. (2000). Reverse citric-acid cycle. *Proc. Natl. Acad. Sci. U.S.A.* 97, 7704–7708.
- 1701
- 1702 Mørup, S., Hansen, M.F., and Frandsen, C. (2010). Magnetic interactions between
- 1703 nanoparticles. *Beilstein J Nanotechnol.* 1, 182–190.

1704	
1705	Naaman, R., and Zager, V. (2011). Spin Selective Electron Transmission Through
1706	Monolayers of Chiral Molecules. Top. Curr. Chem. 298, 237–257.
1707	J I /
1708	Nakata, M., Zanchetta, G., Chapman, B.D., Jones, C.D., Cross, J.O., Pindak, R., Bellini,
1709	T., Clark, N.A. (2007). End-to-end stacking and liquid crystal condensation of 6 to 20
1710	base pair DNA duplexes. Science 318:1276–79
1711	
1712	Néel, L. (1949). Théorie du traînage magnétique des ferromagnétiques en grains fins avec
1713	application aux terres cuites, Ann. Geophys. 5, 99-136.
1714	
1715	Nicolis, G., and Prigogine, I. (1977). Self-organization in nonequilibrium systems: from
1716	dissipative structures to order through fluctuations. John Wiley and Sons, New York.
1717	
1718	Nitschke, W., and Russell, M.J. (2009). Hydrothermal focusing of chemical and
1719	chemiosmotic energy, supported by delivery of catalytic Fe, Ni, Mo/W, Co, S and Se,
1720	forced life to emerge. J. Mol. Evol. 69, 481-496.
1721	
1722	Nitschke, W., and Russell, M.J. (2011). Redox bifurcations: Mechanisms and importance
1723	to life now, and at its origin A widespread means of energy conversion in biology
1724	unfolds Bioessays DOI 10.1002/bies.201100134.
1725	
1726	Noodleman, L., Lovell, T., Liu, T., Himo, F., and Torres, R.A. (2002). Insights into
1727	properties and energetics of iron-sulfur proteins from simple clusters to nitrogenase.
1728	Curr. Opin. Chem. Biol. 6, 259–273.
1729	
1730	Noodleman, L., Peng, C.Y., Case, D.A., and Mouesca, JM. (1995). Orbital Interactions,
1731	electron delocalization, and spin coupling in iron-sulfur clusters. Coordination Chem.
1732	<i>Rev.</i> 144, 199-244.
1733	
1734	Olson, G.B., and Hartman, H. (1982). Martensite and life : displacive transformations as
1735	biological processes. Proc. ICOMAT-82, J. de Physique 43, C4-855.
1736	
1737	Ommering, K. van (2010). Dynamics of individual magnetic particles near a biosensor
1738	surface. PhD. Thesis Eindhoven: Technische Universiteit Eindhoven. Chapter I,
1739	
1740	Onaral, B., and Cammarota, J.P. (2000). "Complexity, Scaling, and Fractals in
1741	Biomedical Signals" in <i>The Biomedical Engineering HandBook</i> , ed. J. Bronzino (Boca
1742	Raton: CRC Press LLC), chap. 59
1743	
1744	Onsager, L., (1949). The effects of shape on the interaction of colloidal particles. <i>Ann NY</i>
1745	Acad Sci. 51, 627
1746	
1747	Orgel, L.E. (1998). Polymerization on the rocks: Theoretical introduction. <i>Orig. Life</i>
1748	Evol. Biosph. 28, 227–234.
1749	

1750 1751 1752	Orgel, L.E. (2000). Self-organizing biochemical cycles. <i>Proc. Natl. Acad. Sci. U.S.A.</i> 97(23), 12503–12507.
1753 1754 1755	Osterman, N., Peberaj, I., Dobnikar, J., Frenkel, D., Ziherl, P., and Babic, D. (2009). Field-Induced Self-Assembly of Suspended Colloidal Membranes. <i>Phys. Rev. Lett.</i> 103, 228301.
1756 1757 1758 1759	Palm,R., and Korenivski, V. (2009). A ferrofluid based neural network: design of an analogue associative memory. <i>New J. Phys.</i> 11, 023003 (30pp).
1760 1761 1762	Pan, Y., Du, X. W., Zhao, F., and Xu, B. (2012). "Magnetic nanoparticles for the manipulation of proteins and cells", <i>Chem. Soc. Rev.</i> , 2012 , <i>41</i> , 2912-2942.)
1763 1764 1765	Pankhurst, Q.A., Connolly, J., Jones, S.K., Dobson, J. (2003). Applications of magnetic nanoparticles in biomedicine. <i>J. Phys. D: Appl. Phys.</i> 36 R167–R181
1766 1767 1768 1769	Park, C.P., and Kim, DP. (2010). A Microchemical System with Continuous Recovery and Recirculation of Catalyst-Immobilized Magnetic Particles. <i>Angew. Chem. Int. Edit.</i> 49(38), 6825–6829.
1770 1771 1772	Pastor-Satorras, R., and Rubí, J.M. (1995). Particle-cluster aggregation with dipolar interactions. <i>Phys.Rev. E</i> 51(6), 5994-6003.
1773 1774 1775	Pastor-Satorras, R., and Rubí, J.M. (1998). Fractal properties of cluster of colloidal magnetic particles. <i>Prog. Colloid Polym. Sci.</i> 110, 29-33.
1776 1777	Pastor-Satorras, R., and Rubí, J.M. (2000). J. Magn. Magn. Mater. 221(1-2), 124
1778 1779 1780	Patel, R., and Mehta, R.V. (2011). Ferrodispersion: a promising candidate for an optical capacitor. <i>Appl. Optics</i> 50 (31), G17-G22.
1781 1782 1783 1784	Philip, J., Shima, P.D., and Raj, B. (2008). Evidence for enhanced thermal conduction through percolating structures in nanofluids, <i>Nanotechnology</i> 19 305706, doi:10.1088/0957-4484/19/30/305706.
1785 1786 1787	Phillips, R., and Quake, S.R. (2006). The biological frontier of physics. <i>Physics Today</i> 59(5), 38-43
1788 1789 1790	Podlech, J. (1999). New insight into the source of biomolecular homochirality: An extraterrestrial origin for molecules of life. <i>Angew. Chem. Int. Ed. Engl.</i> 38, 477–478.
1791 1792 1793 1794	Podoliak, N., Buchnev, O., Buluy, O., D'Alessandro, G., Kaczmarek, M. Reznikov, Y., and Sluckin, J. (2011). Macroscopic optical effects in low concentration ferronematics. <i>Soft Matter</i> 7, 4742-9.
1794	Polyani, M. (1968). Life's irreducible structure. Science 160 (3834), 1308-1312

1796	
1797	Pop L.M., and Odenbach S. (2006). Investigation of the microscopic reason for the
1798	magnetoviscous effect in ferrofluids studied by small angle neutron scattering. J. Phys.
1799	:Condens. Matter 18, S2785.
1800	
1801	Pósfai, M., Buseck, P.R., Bazylinski, D.A., and Frankel, R.B. (1998). Iron sulfides from
1802	magnetotactic bacteria: Structure, composition, and phase transitions. <i>Am. Mineral.</i> 83,
1802	1469-1481.
1804	
1805	Pross, A. (2005). On the emergence of biological complexity: life as a kinetic state of
1805	matter. Orig. Life Evol. Biosph. 35, 151–166.
1807	matel: 011g. Life Lvoi. Diospii. 35, 151-100.
1808	Preisinger, A., and Aslanian, S. (2004). The formation of framboidal greigites in the
1809	Black Sea. <i>Geophysical Research Abstracts</i> , 6, Article ID 02702, (SRef-ID: 1607-
1810	7962/gra/EGU04-A-
1810	02702).
1811	02702).
1812	Pu, S., Chen, Z., Di, Z., Geng, T., and Xia, Y. (2007). Electrical properties of
1813	nanostructured magnetic colloid and influence of magnetic field. <i>Chin. Phys. Lett.</i> 24(11)
1814	3253-3256.
1815	5255-5250.
1810	Ranganath, K.V.S., and Glorius F. (2011). Superparamagnetic nanoparticles for
1818	asymmetric catalysis—a perfect match. Catal. Sci.Technol. 1, 13-22
1819 1820	Reitner, J., Peckmann, J., Reimer, A., Schumann, G., and Thiel, V. (2005). Methane-
	derived carbonate build-ups and associated microbial communities at cold seeps on the
1821	lower Crimean shelf (Black Sea). <i>Facies</i> 51, 66–79.
1822	lower Chinean shen (Black Sea). Fucles 51, 00–79.
1823	Richardi J., Pileni M.P., and Weiss JJ. (2008). Self-organization of magnetic
1824	nanoparticles: A Monte Carlo study. <i>Phys Rev E</i> 77 061510-1-9
1825	nanoparticles. A Monte Carlo study. Phys Rev E 77 001310-1-9
1826	Distand D. Dutlan I.D. and Oldnovid A (2001) A neural inen sulphide mineral suvitab
1827	Rickard, D., Butler, I.B., and Oldroyd, A. (2001). A novel iron sulphide mineral switch
1828	and its implications for Earth and planetary science, Earth Planet. Sci. Letts. 189, 85-91.
1829	Rikken, G.L.J.A. and Raupach, E. (2000). Enantioselective magnetochiral
1830	
1831	photochemistry. <i>Nature</i> 405, 932–935.
1832 1833	
1844	Dilay D. Dhottophomyo A. Johnson M. Duon V. and Luc W. (2002) Electric Electric
	Riley, B., Bhattacharya, A., Johnson, M., Duan, X., and Luo, W. (2002). Electric-Field-
1834	Induced Lamellar Structures in Magnetic Fluids - A 2D Diffusion Model. Int. J. Mod.
1834 1835	
1834 1835 1836	Induced Lamellar Structures in Magnetic Fluids - A 2D Diffusion Model. Int. J. Mod. Phys. B 16(17-18), 2341-2344.
1834 1835 1836 1837	 Induced Lamellar Structures in Magnetic Fluids - A 2D Diffusion Model. <i>Int. J. Mod. Phys. B</i> 16(17-18), 2341-2344. Rosenberg, B., VanCamp, L., and Krigas, T. (1965). Inhibition of cell division in E. coli
1834 1835 1836 1837 1838	Induced Lamellar Structures in Magnetic Fluids - A 2D Diffusion Model. Int. J. Mod. Phys. B 16(17-18), 2341-2344.
1834 1835 1836 1837 1838 1839	 Induced Lamellar Structures in Magnetic Fluids - A 2D Diffusion Model. <i>Int. J. Mod. Phys. B</i> 16(17-18), 2341-2344. Rosenberg, B., VanCamp, L., and Krigas, T. (1965). Inhibition of cell division in E. coli by electrolysis products from a platinum electrode, <i>Nature</i> 205, 698-699.
1834 1835 1836 1837 1838	 Induced Lamellar Structures in Magnetic Fluids - A 2D Diffusion Model. <i>Int. J. Mod. Phys. B</i> 16(17-18), 2341-2344. Rosenberg, B., VanCamp, L., and Krigas, T. (1965). Inhibition of cell division in E. coli

1842	
1843	Rosensweig, R.E. (1985). Ferrohydrodynamics, ISBN 0-486-67834-2, Cambridge
1844	University Press, page 70.
1845	
1846	Russell, M.J., and Arndt, N.T. (2005). Geodynamic and metabolic cycles in the Hadean.
1847	Biogeosciences 2, 97-111.
1848	
1849	Russell, M.J., Daniel, R.M., Hall, and A.J., Sherringham, J.A. (1994). A hydrothermally
1850	precipitated catalytic iron sulphide membrane as a first step toward life. J. Mol. Evol. 39,
1851	231-243.
1852	
1853	Russell, M.J., and Hall, A.J. (1997). The emergence of life from iron monosulphide
1854	bubbles at a submarine hydrothermal redox and pH front. J. Geol. Soc. Lond. 154, 377-
1855	402.
1856	
1857	Russell, M.J., and Hall, A.J., (2006). "The onset and early evolution of life", in Evolution
1858	of early earth's atmosphere, hydrosphere, and biosphere-constraints from ore deposits,
1859	ed. S.E. Kesler, H. Ohmoto, Geological Society of America Bulletin, Memoir,
1860	(doi:10.1130/2006.1198(01)), 198, 1-32
1861	
1862	Russell, M.J., Hall, A.J., Fallick, A.E., and Boyce, A.J. (2005). On hydrothermal
1863	convection systems and the emergence of life. <i>Econ. Geol.</i> 100, 419-438.
1864	
1865	Russell, M.J., Hall, A.J., and Gize, A.P. (1990). Pyrite and the origin of life. <i>Nature</i> 344,
1866	387.
1867	
1868	Russell, M.J., Hall, A.J., and Turner, D. (1989). In vitro growth of iron sulphide
1869	chimneys: possible culture chambers for originof-life experiments. <i>Terra Nova</i> 1, 238–
1870	241.
1871	
1872	Russell, M.J., and Martin, W. (2004). The rocky roots of the acetyl coenzyme-A pathway.
1873	Trends Biochem. Sci. 24, 358-363.
1874	
1875	Saghatelian, A., Yokobayashi, Y., Soltani, K., and Ghadiri, M.R. (2001). A chiroselective
1876	peptide replicator. Nature, 409, 797-801.
1877	
1878	Sawlowicz, Z. (1993). Pyrite framboids and their development: a new conceptual
1879	mechanism. Int. J. Earth Sci. 82, 148-156.
1880	
1881	Sawlowicz, Z. (2000). Framboids: from their origin to application. <i>Prace Mineralogiczne</i>
1882	88, 1-80.
1883	
1884	Schmidt, A.M. (2007). Thermoresponsive magnetic colloids. Colloid Polym. Sci. 285,
1885	953–966.
1886	

1887 1888	Schneider, T.D. (1991). Theory of molecular machines I: channel capacity of molecular machines. <i>J. Theor. Biol.</i> 148, 83–123.
1889 1890 1891	Schoonen, M, Smirnov A, and Cohn C. (2004). A perspective on the role of minerals in prebiotic synthesis. <i>Ambio.</i> 33(8), 539-51.
1892 1893 1894	Seely, A., and Macklem, P.T. (2012). Fractal variability: An emergent property of complex dissipative systems <i>Chaos</i> 22, 013108
1895 1896 1897	Siegel, B.Z., and Siegel, S.M. (1981). Enzyme-mimicking properties of silicates and other minerals. <i>Adv. Space Res.</i> 1(14): 27-36.
1898 1899 1900	Shapiro, R. (2007). A simpler origin of life. Sci. Am. 296, 46-53.
1901 1902	Shima, P.D., Philip, J., and Raj, B. (2009). Magnetically controllable nanofluid with tunable thermal conductivity and viscosity. <i>Appl. Phys. Lett.</i> 95, 133112.
1903 1904 1905	Simmons, S.L., Bazylinski, D.A., and Edwards, K.J. (2006). South-Seeking Magnetotactic Bacteria in the Northern Hemisphere. <i>Science</i> 311, 371-374.
1906 1907 1908 1909	Smith, J.V. (1998). Biochemical evolution. I. Polymerization on internal, organophilic silica surfaces of dealuminated zeolites and feldspars. <i>Proc. Natl. Acad. Sci. U. S. A.</i> , 95, 3370–3375.
1910 1911 1912 1913	Snezhko, A. (2011). Non-equilibrium magnetic colloidal dispersions at liquid–air interfaces: dynamic patterns, magnetic order and self-assembled swimmers. <i>J. Phys.: Condens. Matter</i> 23 153101 (21pp).
1914 1915 1916	Sornette, D., Johansen, A., and Dornic, I. (1995). Mapping Self.Organized Criticality onto Criticality. <i>J. Phys. I France</i> 5, 325-335.
1917 1918 1919 1920	Sowerby, S.J., Heckl, W.M., and Petersen, G.B. (1996). Chiral symmetry breaking during the self-assembly of monolayers from achiral purine molecules. <i>J. Mol. Evol.</i> 43, 419–424.
1921 1922 1923	Stone, D.A., and Goldstein, R.E. (2004). Tubular precipitation and redox gradients on a bubbling template. <i>Proc. Natl. Acad. Sci. U.S.A.</i> 101, 11537-11541.
1924 1925 1926	Stoner, E.C., and Wohlfarth, E.P. (1948). A mechanism of magnetic hysteresis in heterogeneous alloys. <i>Phil. Trans. R. Soc. Lond. A</i> 240, 599.
1927 1928 1929 1930	Suki, B. (2012). The major transitions of life from a network perspective. <i>Front. Physio</i> . 3, 94. doi: 10.3389/fphys.2012.00094

1931 1932 1933	Sun, J, Zhang, Y., Chen, Z., and Gu, N. (2007). Fibrous aggregation of magnetite nanoparticles induced by a time-varied magnetic field. <i>Angew. Chem. Int. Ed.</i> 46, 4767-4770
1934 1935 1936	Taketomi, S. (2011). Aggregation of Magnetic Fluids under an External Field: Micelle Formation: A Review. <i>Jordan J. Phys.</i> 4(1), 1-37
1937 1938	Tan, ZJ., Zou, XW., Zhang, WB., and Jin, ZZ. (2000). Influence of external field on
1939	diffusion-limited aggregation. <i>Phys. Lett. A</i> 268, 112–116.
1940 1941 1942 1943	Tavares, J. M., Weis, J. J., and Telo da Gama, M. M. (1999). Strongly dipolar fluids at low densities compared to living polymers. <i>Phys. Rev. E</i> 59, 4388–4395 (1999)
1943 1944 1945 1946 1947	Tierno, P., Reddy, S.V., Roper, M.G., Johansen, T.H., and Fischer, T.M. (2008). Transport and Separation of Biomolecular Cargo on Paramagnetic Colloidal Particles in a Magnetic Ratchet. <i>J. Phys. Chem. B</i> 112, 3833-3837
1947 1948 1949 1950	Tierno, P., Reimann, P., Johansen, T.H., and Sagués, F. (2010). Giant Transversal Particle Diffusion in a Longitudinal Magnetic Ratchet. <i>Phys. Rev. Lett.</i> 105, 230602
1950 1951 1952	Trefil, J., Morowitz, H.J., and Smith, E. (2009). The Origin of Life. Am. Sci. 97, 206-213.
1953 1954 1955	Trevors, J.T., and Pollack, G.H. (2005). Hypothesis: the origin of life in a hydrogel environment. <i>Prog. Biophys. Mol. Biol.</i> 89(1), 1-8.
1956 1957 1958	Turcotte, D.L. (2001). Self-organized criticality: Does it have anything to do with criticality and is it useful? <i>Nonlin. Processes Geophys.</i> 8, 193–196.
1958 1959 1960 1961	Turing, A.M. (1952). The Chemical Basis of Morphogenesis. <i>Philos. Trans. R. Soc. London Ser. B</i> 237, 37
1961 1962 1963 1964 1965	Uchihashi, T., Okada, T., Sugawara, Y., Yokoyama, K., and Morita, S. (1999). Self- assembled monolayer of adenine base on graphite studied by noncontact atomic force microscopy. <i>Phys. Rev.</i> B60, 8309–8313.
1966 1967 1968 1969	van den Pol, E., Lupascu, A., Davidson, P., and Vroege, G.J. (2010). The isotropic- nematic interface of colloidal goethite in an external magnetic field. <i>J. Chem. Phys.</i> 133, 164504.
1970 1971 1972	Vroege, G.J., Thies-Weesie, D.M.E., Petukhov, A.V., Lemaire, B.J., and Davidson, P. (2006). Smectic Liquid-Crystalline Order in Suspensions of Highly Polydisperse Goethite Nanorods. <i>Adv. Mater.</i> 18, 2565
1973 1974 1975 1976	Wachtershauser, G. (1988). Before enzymes and templates: theory of surface metabolism. <i>Microbiol. Rev.</i> 52, 452-484.

1977 1978 1979	Wagnière, G.H. (2007). On Chirality and the Universal Asymmetry. Reflections on Image and Mirror Image. Verlag Helvetica Chimica Acta: Zurich, Switzerland.
1980 1981	Wei, D.Q., Patey, G.N. (1992). Orientational Order in Simple Dipolar Liquids: Computer Simulation of a Ferroelectric Nematic Phase. <i>Phys. Rev. Lett.</i> 6 8, 2043
1982 1983 1984	Weis, JJ., Levesque, D., Zarragoicoechea, G.J. (1992). Orientational order in simple dipolar liquid-crystal models. <i>Phys. Rev. Lett.</i> 69, 913
1985 1986 1987	West, B.J., and Goldberger, A. (1987). Physiology in fractal dimensions. Am. Sci. 75, 354.
1988 1989 1990 1991 1992	Whitesides, G.M., and Boncheva, M. (2002). Beyond molecules: Self-assembly of mesoscopic and macroscopic components. <i>Proc. Natl. Acad. Sci. U. S. A.</i> , 99 (8), 4769-4774
1992 1993 1994 1995	Whitesides, G.M., and Grzybowski, B.A. (2002). Self-Assembly at All Scales. <i>Science</i> 295, 2418-2421.
1996 1997	Wilkin, R.T., and Barnes, H.L. (1997). Formation processes of framboidal pyrite. <i>Geochim. Cosmochim. Acta</i> 61, 323-339.
1998 1999 2000 2001	Winklhofer, M., and Kirschvink, J.L. (2010). A quantitative assessment of torque- transducer models for magnetoreception. <i>J. R. Soc. Interface</i> doi: 10.1098/rsif.2009.0435.focus.
2002 2003 2004	Witten, T.A., and Sander, L.M. (1981). Diffusion-limited aggregation, a kinetic critical phenomenon. <i>Phys. Rev. Lett.</i> 47(19), 1400-3.
2005 2006 2007	Wolthers, M., Van Der Gaast, S.J., and Rickard, D. (2003). The structure of disordered mackinawite. <i>Am. Mineral.</i> 88, 2007-2015.
2008 2009 2010 2011 2012 2012	Yang, S. Y., Horng, H. E., Hong, CY., Yang, H. C., Chou, M. C., Pan, C. T., and Chao, Y. H. (2003). Control method for the tunable ordered structures in magnetic fluid microstrips. <i>J. Appl. Phys.</i> 93(6), 3457-3460.
2013 2014 2015	Yellen, B.B., Hovorka, O., and Friedman, G. (2005). Arranging matter by magnetic nanoparticle assemblers. <i>Proc. Natl. Acad. Sci. U.S.A.</i> 102(25), 8860–8864
2016 2017 2018 2019 2020	Zheng, X., Zhou, S., Xiao, Y., Yu, X., Li, X., and Wu, P. (2009). Shape memory effect of poly(d,l-lactide)/Fe ₃ O ₄ nanocomposites by inductive heating of magnetite particles. <i>Colloids Surf. B. Biointerfaces</i> 71, 67–72.
2020 2021 2022	

2023 Figure legends:

2024

Figure 1: Towards facilitating the evolution of organic reactions/interactions (guest 2025 2026 level-II) via a controlled inorganic scaffold (host-level-I) a la Cairns-Smith: a) The probability of forming complex stable dynamical patterns decreases with increasing 2027 number of organic molecules. This can be aided via selection by a pre-existing 2028 2029 functioning organization—the crystal-scaffold or level-I (represented by a white pin 2030 board) acting as 'traps' for functioning assembled modules from level-II (represented by a 'bottom-up assembly' of coloured beads). For eg., a variety of recognition-like 2031 2032 interactions between organic 'building blocks' are required (not all are shown) to construct the unit leading up to the four-fold symmetric structure. Shown on top is the 2033 new organic organization which has functionally replaced the original crystal one at 2034 2035 level-I. b) To make this scenario compatible with soft colloidal dynamics and facilitate the 'takeover' of level-I by a hierarchy of functioning modules, we suggest a reversible 2036 field-stabilized scaffold with a modular organization—represented by a transparent pin 2037 2038 board. A stable inorganic scaffold is also compatible with the simultaneous emergence of 2039 (and replacement by) different types of organic spatio-temporal correlations, and as each of these would be dependent on the scaffold, any external tinkering with the latter's 2040 d.o.f.s, would also impact the different organic networks and *facilitate their mutual* 2041 2042 coupling (see text).

2043

Figure 2: Monte Carlos simulation in 2D: (a) clustering without H-field; (b) chaining
under H-field (reproduced with kind permission from Chantrell et al 1982; see also
Rosensweig 1985).

2047

2048 Figure 3: Speculated asymmetric interactive diffusion of further incoming ligand (L)-2049 bound magnetic-nanoparticles (MNPs), represented in blue, through a field-induced MNP aggregate, represented in black (in aqueous medium) in response to a gentle gradient 2050 2051 (non-homogeneous rock field). State 1/ State 2: lower/higher template-affinity states of the ligand (L) -bound MNP, in blue; green lines signify alignment in State 2; T.E. or 2052 thermal energy from bath; rock H-field direction indicated on top (Mitra-Delmotte and 2053 2054 Mitra 2010a). A spatially non-homogeneous H-field is imagined (via magnetic rocks) that 2055 provides both detailed-balance breaking non-equilibrium and asymmetry, to a diffusing magnetic dipole undergoing infinitesimal spin-alignment changes. In addition to the 2056 external field and the bath fluctuations, its orientational state is influenced by the local H-2057 fields of its "template" partners (forming the aggregate) that would periodically perturb 2058 its directed diffusion. This would lead to alternating low and high-'template'-affinity 2059 states due to the dipole's magnetic d.o.f., analogous to the isothermal release and binding 2060 cycles of the molecular machines on nucleic acid/protein templates, respectively. These 2061 changes would be similarly facilitated by thermal excitations from bath, with rectification 2062 by either the gentle H-field gradient or local template-partner H-fields (see text). 2063

2064

Figure 4 Patterning of magnetically labeled cells by Slater and coworkers (Ho et al

2066 2009): (a) Schematics of the procedure for magnetic cell labeling and patterning. A:2067 Magnetic cell labeling. Cell membrane proteins were first biotinylated and subsequently

2068 labeled with streptavidin paramagnetic particles. B: Magnetic cell patterning. A star-

2069 shaped magnet was attached under the culture dish. Magnetically labeled cells were 2070 added and patterned onto the plate by the magnetic field. (b) Magnetic cell patterning of biotinylated human monocytes (HMs) labeled with streptavidin paramagnetic particles. 2071 2072 A: Magnetically labeled HMs were successfully patterned by the star-shaped magnetic template. B: Magnetically labeled HMs were not patterned in the absence of the magnetic 2073 template. C: The non-labeled biotinylated HMs were patterned unsuccessfully by the 2074 2075 magnetic template. D: Original magnetic template used to pattern HMs. E: Magnetic field 2076 profile of the magnetic star template used, as visualized by using iron filings to locate magnetic field maxima. Figures and legends taken from Ho et al (2009) with kind 2077 2078 permission from Prof.Nigel Slater; "Copyright (2009) Royal Society of Medicine Press, UK". 2079

2080 2081

Figure 5: Development stages of pyrite framboids: scanning electron microscope image
 of (K) polyframboid; (L) aggregations of minute particles forming spherical grains
 (microframboids) in framboid; pictures reproduced from Sawlowicz (1993) with kind
 permission (single bar = 7 micrometer, double bar = 0.5 micrometer).

2086 2087

2088 Figure 6. The hydrothermal mound as an acetate and methane generator

2089 Steep physicochemical gradients are focused at the margin of the mound. The inset (cross section of the surface) illustrates the sites where anionic organic molecules are produced, 2090 constrained, react, and automatically organize to emerge as protolife (from Russell and 2091 Martin (2004), and Russell and Hall (2006), with kind permission). Compartmental pore 2092 space may have been partially filled with rapidly precipitated dendrites. The walls to the 2093 2094 pores comprised nanocrystals of iron compounds, chiefly of FeS (Wolthers et al 2003) but including greigite, vivianite, and green rust occupying a silicate matrix. Tapping the 2095 ambient protonmotive force the pores and bubbles acted as catalytic culture chambers for 2096 2097 organic synthesis, open to H₂, NH₃, CH3⁻ at their base, selectively permeable and semiconducting at their upper surface. The font size of the chemical symbols gives a 2098 qualitative indication of the concentration of the reactants. 2099

2100

Figure 7 : Framboids in chimney: Small pyrite vent structure: Reflected ore microscopy
of transverse section shows a central area of empty black spaces plus (grey) fine
framboidal pyrite, and a fine euhedral authigenic rim surrounded by baryte, with minor
pyrite; (Picture by Dr. Adrian Boyce reproduced with his kind permission; Source: Boyce
et al. 1983; Boyce, A.J. (1990). Exhalation, sedimentation and sulphur isotope
geochemistry of the Silvermines Zn + Pb + Ba deposits, County Tipperary, Ireland:
Unpublished *Ph.D. thesis*, Glasgow, U.K., University of Strathclyde, 354 p.).

- 2108
- 2109
- 2110
- 2111 2112
- 2112
- 2113

- **Supplementary Information: Figures and Legends**

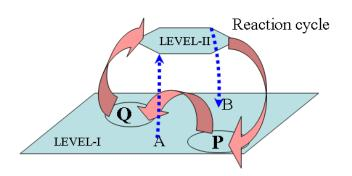


Figure A

The feedback-coupling between the control-network (level-I) and the metabolic-network (level-II), is extrapolated to the pre-biotic era to rephrase Orgel's (2000) concerns regarding plausible assumptions on the nature of minimal information-processing capabilities of mineral surfaces for hosting/organizing a proto-metabolic cycle. A capacity for interactions enabling long range energy and electron transfers (represented by bold orange and dashed blue arrows, respectively) is needed at level-I --the hosting surface, depicted as a green parallelogram, -- for proto-metabolic reaction cycles to organize at level-II—depicted as green hexagon. Did the host-surface at level-I have the ability to capture and channel the thermal energy released into it, say at point P (i.e. from an exothermic reaction taking place at level-II), to another spatio/temporal location, say point Q, where potential reactants (for endothermic reaction at level-II) could get recruited into the expanding cycle? Similarly electrons, required for some reactions of the cycle, would have led to exchanges (shown in blue dashed arrows) with the level-I catalytic colloids.

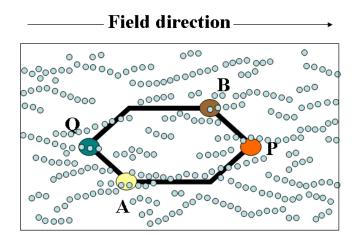


Figure B

The possibility of percolation through an inorganic network of dipolar interactions makes it interesting to consider a field-controlled network of magnetic mineral particles as a hosting surface to pre-biotic attractor cycles a la level-I. Figure B, is a top view of Figure A, where the green parallelogram representing the hosting surface is a "layer" of field-structured colloids, adapted from Figure 2, main text. We speculate that transfers of electrons and heat energy through the dipolar network (Sect. 4.6) could drive the magnetic system out of equilibrium. This is since each individual particle's composite magnetic moment in turn is directly affected by its redox state, and also the local temperature, thus affecting their collective dynamics. Taken above a threshold these feedback effects have the potential to cause phase-transitions to regimes with new types of collective ordering, leading to a long range correlation.