### DISCOVERING EAST AFRICA'S INDUSTRIAL OPPORTUNITIES

César A. Hidalgo PhD1,2

- <sup>1</sup> Macro Connections, The MIT Media Lab, Massachusetts Institute of Technology
- <sup>2</sup> Center for International Development, Harvard University

#### **ABSTRACT**

What are East Africa's industrial opportunities? In this article we explore this question by using the Product Space to study the productive structure of five south-east African countries: Kenya, Mozambique, Rwanda, Tanzania and Zambia. The Product Space is a network connecting products that tend to be exported by the same sets of countries. Since countries are more likely to develop products that are close by in the Product Space to the ones that they already produce, the Product Space can be used to help anticipate a country's industrial opportunities.

Our results suggest that the most natural avenue for future product diversification for these five south-east African nations resides in the agricultural sector, since all of these nations appear to have productive structures that are pre-adapted to the production of many agricultural products that none of them are currently exporting.

We conclude this paper by exploring the potential benefits of further regional economic integration by doing an exercise in which we pull together the productive structures of these five countries. This exercise shows that the products that become more accessible in the combined economy are once again predominantly agricultural. These results suggest that while diversification into all sectors should remain an important long-term goal of the region, the path towards increased diversification in the near future may well lie in a more empowered and diverse agricultural sector.

### Acknowledgments

This work was supported by the German Marshall Fund of the United States as well as the Empowerment Lab and Growth Lab at the Center for International Development at Harvard University. We acknowledge comments that helped shape this work from Serdar Altay, Katrin Kuhlmann, Kathryn Ritterspach and Emily Batt. We also acknowledge Jennifer Gala and Nicola Lightner for providing logistical support for this project. All mistakes are my own.

### INTRODUCTION TO THE PRODUCT SPACE

Economic diversity matters because the ability of a country to support an adequate level of income depends on its ability to produce a diverse set of goods and services (Hidalgo and Hausmann, 2009). Yet the production of a diverse set of products and services is not easy to obtain, since the ability of a country or a region to produce a product or provide a service depends on the existence of a large number of individual economic activities.

Traditional approaches to the understanding of economic growth and development, however, have tended to assume away this diversity by assuming instead that, the ability of a country or a region to produce different products, results not from the availability of a large number of inputs, but from the relative cost of a few aggregate and amorphous factors such as "labor" and "capital" (Acemoglu, 2009; Aghion and Howitt, 2009).

The intuition about economic development that emerges from these aggregate production models is that the mix of products that a country exports has little or no effect on that country's economic future. Since in this world the production of a product is the reflection of aggregate factors such as capital, land and labor, making the particular mix of products that a country exports irrelevant, since this is a world in which the production of goods can be seamlessly accommodated to reflect any change in the relative price of factors.

Yet, if the productive structure of a country is constrained by product-specific factors (capabilities), and thus cannot be seamlessly shifted in response to changes in factor prices, then any theory of economic development which does not include an adequate description of a country's detailed and specific productive structure might be assuming away the most relevant part of the development puzzle.

Recent research, however, has begun to provide an alternative approach to more traditional conceptualizations of the economic growth process by demonstrating the value, difficulties and challenges that emerge from both, the process of economic *self-discovery¹* (Hausmann and Rodrik, 2003) and the structure of economic diversity (Hidalgo and Hausmann, 2009). Contrary to factor-based models of growth, these works assume that the production of a good results from the local convergence of a large number of non-tradable inputs, or capabilities (Hidalgo and Hausmann, 2009), which are mostly product- or sector-specific and are unlikely to be accumulated in the absence of the products that demand them. Ultimately, the "fixed" costs required to initiate production are not spatially fixed, since they depend on the local presence and absence of other industries. For illustration purposes, consider the cost of starting the production of a new type of regional jet in two different locations, one in which no mechanical machine has ever been built and another location in which a diverse number of firms producing different types of machines are currently located. While in both cases, an attempt to start producing jets will be costly, the success of the enterprise, and the chances that it will eventually produce airplanes, are likely to be higher at the location where other machines were previously being produced.

An important consequence of assuming that products depend on a large number of capabilities, instead of a few factors, is that in such a world the ability of a country to produce a particular mix of products will depend naturally on the mix of products that the country is already making. This is because in such a case, the mix of products that a country makes is a reflection of the capabilities that the country has and the products accessible for future production are most

<sup>&</sup>lt;sup>1</sup> The process by which countries discover the cost of producing a good locally.

likely to be those requiring a similar mix of capabilities. This makes the ability of a country to produce a product in the future dependent on the products it made in the past.

Evidence of this process can be found in the structure and dynamics of the Product Space (Hidalgo et al., 2007), the network connecting products that tend to be co-exported by the same countries. Research exploring the structure and dynamics of the Product Space has demonstrated that countries are more likely to "discover" and subsequently produce and export a product that is close by in the Product Space to the products that it already exports. This shows that (i) the co-export of product pairs by a significant number of countries suggests that the production of those products requires similar capabilities, and (ii) that the process of economic diversification is path-dependant and cannot be properly understood without taking into consideration its historical nature.

Evidence of industrial path dependencies is not limited to the evolution of national economies. At the regional level, Neffke et al. (2009) used longitudinal data on Swedish manufacturing plants to show that plants producing products that are unrelated to other goods being produced in the region are more likely to exit, and plants that enter the region tend to produce more related varieties. At the city level, Glaeser et al. (1992) have shown that urban variety, but not specialization, encourages employment growth in cities. Whereas at the firm level, Teece et al. (1994) have shown that firms tend to remain coherent as they diversify, meaning that firms that operate on a larger scope tend to produce related varieties, e.g. varieties that are likely to be coproduced by many firms.

At the country level, there are important policy considerations that become natural when one walks away from the notion that products result from the combination of a few aggregate factors. For example, in a world in which products result from the combination of just a few factors, the specific products that a country makes do not matter. This is because the process of factor accumulation is indifferent to differences between the physical capital accumulated from the export of natural resources or from high-tech devices. Such ambiguity, however, is incompatible with recent evidence showing that future economic growth depends strongly on the mix of products that countries export (Hausmann et al., 2007; Hidalgo and Hausmann, 2009). This suggests that abstractions of the production process based on aggregate factors of production might be more a reflection of the way economists think about the world than of the world as it actually is.

These theories also affect the way that we interpret our world's economic history. For example, consider the case of Korea and Peru. In 1970, Korea's income was half of Peru's, but by 2003 Korea had four times Peru's income. How did this happen? If we look at aggregate factors we will find this question to be even more puzzling, since in 1970 Peru had almost 2.5 times more land per worker than Korea, four times the capital per worker and a similar level of human capital, measured in average years of education.

The paradox disappears, however, if instead of looking at factors, we look at the mix of products that were exported by each of these countries. This clarifies matters because the productive structure of Korea was orders of magnitude more sophisticated than that of Peru, a fact that was clearly visible from the mix of products that Korea was exporting. In fact, a recent paper estimating the number of capabilities available in countries during a 42-year period shows that, in a ranking of 85 different countries, Korea ranked 23<sup>rd</sup> in 1963, whereas Peru ranked 62<sup>nd</sup>, indicating that Korea's productive structure was more sophisticated than that of Peru's all along (Hidalgo 2010). Seen from this perspective, the reversal of economic fates experienced by these countries was more expected than surprising.

In this paper we bring the question of economic development to south-east Africa by presenting an exercise in which we look at the position in the Product Space of five countries: Kenya (KEN), Mozambique (MOZ), Rwanda (RWA), Tanzania (TZA) and Zambia (ZMB). Additionally, we study the collective regional position of these countries in the Product Space in an attempt to identify the opportunities that would be unveiled if the productive structures of these countries were to be combined. Since the capacity of a country to discover a good depends on the goods that it is already exporting, the industrial opportunities that appear as natural next steps for these countries will be different depending on whether we examine them as independent units or as a single integrated economy. In this paper we use the Product Space to help us understand whether there are rungs in the development ladder that would become within reach, were these economies to be integrated. To do so, we compare the position in the Product Space, and the opportunities associated with these positions, for each individual country and for the combined economy. This exercise shows that most of the self-discovery opportunities available in the region, before and after integration, are concentrated in the agricultural sector, followed by the garments cluster. This motivates the need for both national governments and their development partners to develop adequate incentive structures that can help catalyze the self-discovery of the agricultural industries that are within reach for these economies, but have not yet been exploited.

### DATA AND METHODS

We construct the Product Space using the BACI (Base pour l'Analyse du Commerce International) dataset at the HS-6 level of aggregation (Gaulier and Zignano, 2009). For the years considered (2003-2005) the data connected 5109 different product categories to 232 countries. This represents a more than fivefold increase in the number of product categories used in previous versions of the Product Space, which were constructed using SITC-4 data (Hidalgo et al., 2007).

We construct the Product Space following (Hidalgo et al., 2007) by calculating the frequency with which pairs of products are co-exported across all countries We call this quantity *proximity* and interpret it as an estimate of the relative number of capabilities shared by a pair of products.

We visualize the Product Space by taking the average proximity between pairs of products for the years 2003-2005 and consider only proximities larger than 0.45. A proximity of 0.45 means that at least 45% of the countries that export one product export the other. This threshold was chosen because it represents the percolation threshold of the weighted network. In the visualization, products that do not have any links to any other products at a proximity of 0.45 or higher are located on the right hand side of each figure arranged in a grid.

### RESULTS

### THE STRUCTURE OF THE PRODUCT SPACE

In agreement with previous constructions (Hidalgo et al., 2007), we find that the Product Space is characterized by a core of densely interconnected products, most of which are highly sophisticated (Figure 1) and include hundreds of different varieties of chemicals and machinery, and by a periphery in which poorly connected products are located. Here we measure *sophistication* using an estimate of the number of individual economic activities, or capabilities, that go into a product, following (Hidalgo and Hausmann, 2009). Besides the central cluster, there are other densely connected clusters in the Product Space including the garment sector, the textile sector and the electronics sector.

At this level of disaggregation we are also able to observe a clear gradient of sophistication in the textile cluster, which is visualized as an increase in node sizes from the less sophisticated varieties of textiles (e.g. cotton yarn or plain woven fabrics of cotton), located on the upper left corner of the textile cluster, to the most sophisticated textile varieties (e.g. denim or fabrics mixing different materials and colors) which are located towards the center and the bottom right corners of the textile cluster. We also note that textiles are not linked to garments, which is illustrative of a fact that this research has found to be true in general: input-output relationships do not explain proximity—i.e., products do not tend to be strongly connected to other varieties up or down the value chain (Hausmann et al., 2008). This indicates that proximity in the Product Space is driven by channels other than input-output connections.

Finally, we note the existence of a relatively sparse cluster of agricultural goods such as fruits, vegetables, leguminoses and animal products, which also includes diverse kinds of meats and fish. The fact that agricultural products cluster together, albeit weakly, suggests the existence of inter-industry spillovers in the agricultural sectors. Most raw materials and minerals, however, including oil, are extremely peripheral in the Product Space and have no connections to other products at the 0.45 proximity threshold (and are thus located together with the other disconnected products at the right of the visualization). This lack of connectedness suggests a lack of productive spillovers in these sectors, suggesting a difference in development benefits between income from raw materials and minerals versus agricultural products or other goods.

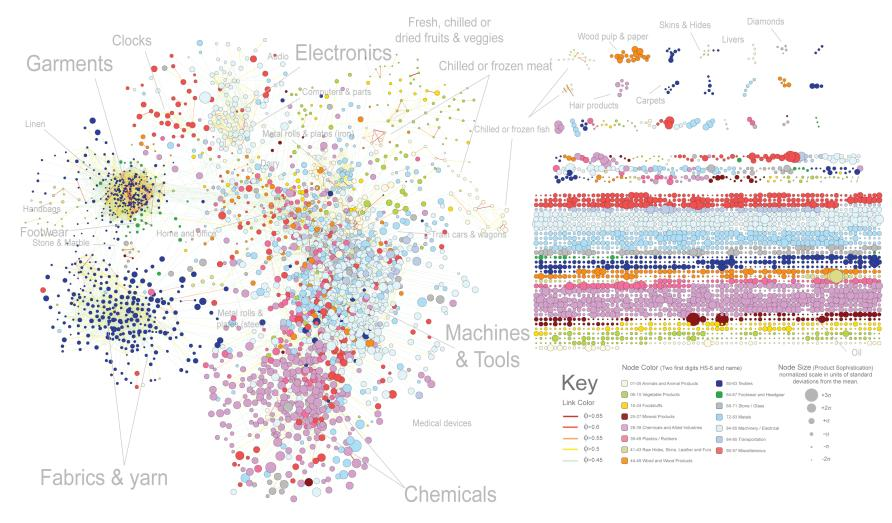


Figure 1 The 2003-2005 Product Space. See key for node color, size and link color specification

# SECTION II: OVERLAYING EXPORT STRUCTURE: TWO VIEWS OF THE PRODUCT SPACE AND ITS APPLICATION IN SOUTH-EAST AFRICA

In this section we use the Product Space to examine the productive structures of KEN, MOZ, RWA, TZA and ZMB. For this, we use *two different views of the Product Space:* the RCA view and the exports value view.

In the *RCA view*, we highlight the products for which these countries have Revealed Comparative Advantage (RCA). RCA is a measure indicating how "good" a country is at making a product given the size of its economy and the size of that product's market (Balassa, 1986).

For each of the five countries under review we provide an RCA view in which products that are exported with an RCA≥1, i.e. products that these countries are relatively good at making, are denoted by black squares with a green outer glow. Products that were exported with an RCA≥0.1, i.e. products in which these countries have a more marginal participation, are presented with squares colored according to the root categories of the HS-6 classification. Finally, products that are exported with an RCA<0.1, which can be considered to be products that are effectively not being exported at all by these countries, are not highlighted and are represented by circles, just like in the original map presented in Figure 1. In summary, the black squares in the RCA view show the products that each country is currently relatively good at making and exporting.

The *Export Value View*, on the other hand, uses the size of nodes to represent the U.S. dollar value of a country's exports of each product (see figure key for details). Additionally, products whose exports have increased, in nominal terms (U.S. dollars), between 2000 and 2005 are colored green, whereas products whose exports have decreased in nominal terms are colored red.

From these illustrations we can see a variety of things. First, it is easy to see that the position of these five countries in the Product Space is peripheral, meaning that all of these countries export only goods that are not connected to many other products. Moreover, these goods tend to be of relatively low sophistication, indicating that these are goods that require a fairly small and simple set of activities to be produced. From these five countries, however, Kenya appears to be an outlier, with a productive structure that is comparatively more diverse and better-connected than that of Mozambique, Rwanda, Tanzania or Zambia.

The overall simplicity of these countries' productive structures, and the contrast between the productive structure of Kenya and those of Mozambique, Rwanda, Tanzania and Zambia, can be easily seen by looking at the RCA view of the Product Space: Kenya's exports populate a much wider variety of nodes and expand a set of relatively more sophisticated industries (Figure 2-6). One of the most striking differences is the remarkable variety of products in the agricultural cluster that Kenya is exporting with RCA>1, compared to the four other countries considered.

Furthermore, inspection of the *Volume of Exports* view of the Product Space shows that most of the export value comes from a very small number of industries, such as aluminum for Mozambique, copper for Zambia, coffee for Rwanda and gold for Tanzania.<sup>2</sup> Kenya, on the other hand, has a productive structure that is relatively sophisticated compared to the others and has substantial participation in other sectors such as garments, while also exporting a substantially

-

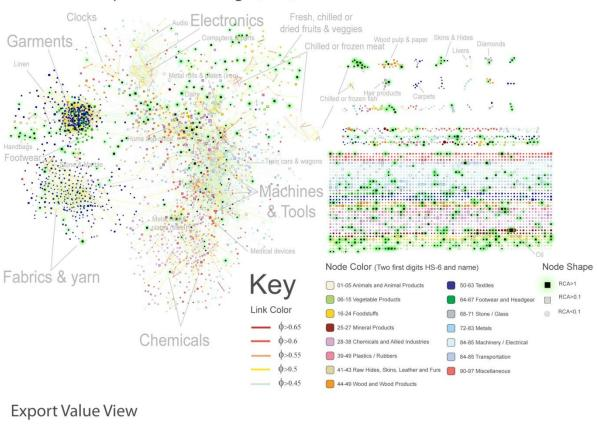
<sup>&</sup>lt;sup>2</sup> For numerical values and a longer list of products see APPENDIX:

larger variety of agricultural goods including tea (14.6% of exports), fresh cut flowers (12.3%), coffee (not roasted) (4.91%), beans (3.74%), peas (1.85%) and pineapples (1.82%). Yet, upon inspection of the *Volume of Exports* view, we can also see that Kenya's participation in the most sophisticated products of its export basket is quite minimal (for instance, exposure meters represent only 0.001% of Kenyan exports, hair lacquers 0.006% and glucose syrup 0.057%).

In the Appendix we present two tables for each country showing the top 30 products exported by each of them in terms of RCA and in terms of export value.

# Kenya (KEN)

# Revealed Comparative Advantage (RCA) View



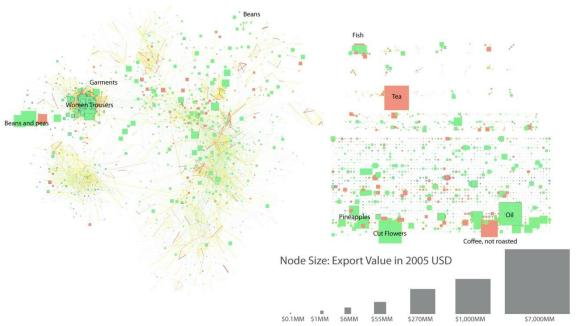


Figure 2 RCA and export value view of the Products space for Kenya

# Mozambique (MOZ)

# Revealed Comparative Advantage (RCA) View

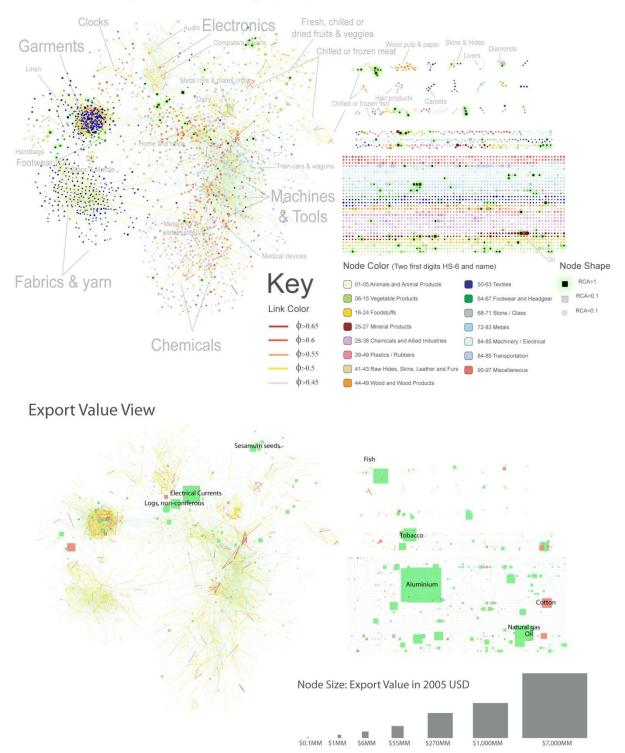
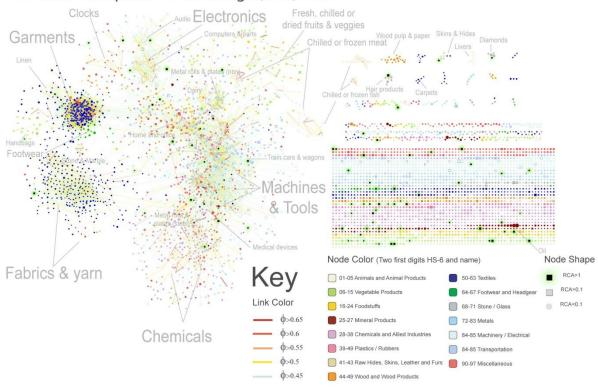


Figure 3 RCA and export value view of the Products space for Mozambique

# Rwanda (RWA)

# Revealed Comparative Advantage (RCA) View



### **Export Value View**

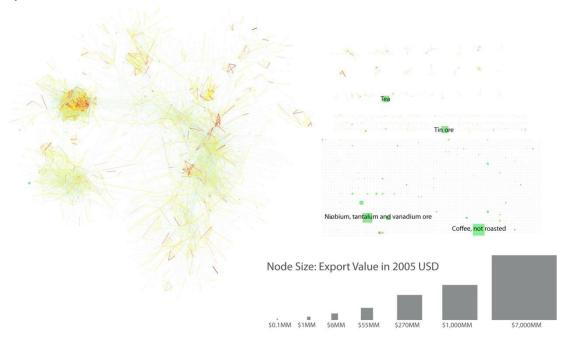
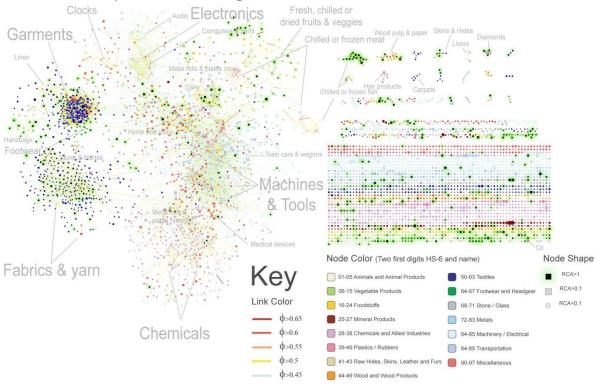


Figure 4 RCA and export value view of the Products space for Rwanda

# Tanzania (TZA)

# Revealed Comparative Advantage (RCA) View



### **Export Value View**

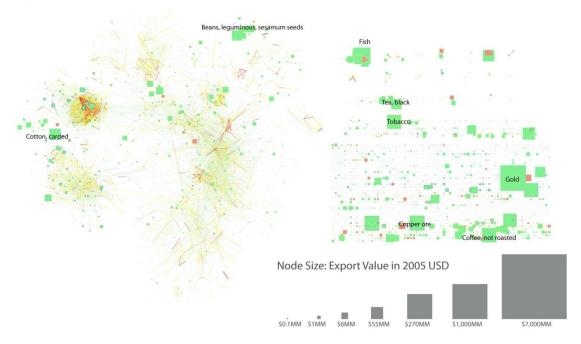


Figure 5 RCA and export value view of the Products space for Tanzania

# Zambia (ZMB)

# Revealed Comparative Advantage (RCA) View

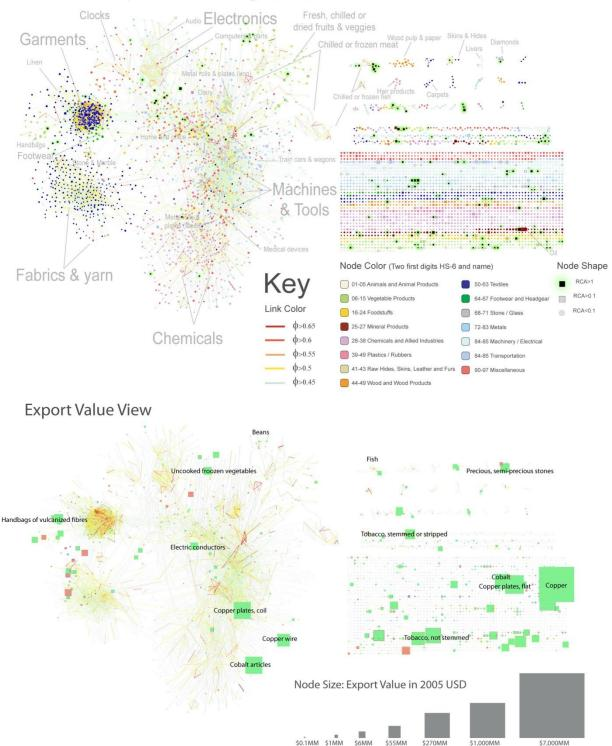


Figure 6 RCA and export value view of the Products space for Zambia

### AVENUES FOR DIVERSIFICATION: THE OPPORTUNITIES VIEW OF THE PRODUCT SPACE

Since one important aspect of the process of economic development is the channel by which countries move from the products that they currently produce to products that are nearby in the Product Space (Hausmann and Klinger, 2006; Hidalgo et al., 2007), we study the industrial opportunities of these five countries by introducing a third view of the Product Space: The *Opportunities View*.<sup>3</sup> The Opportunities View of the Product Space was constructed by coloring products not currently being exported by each of these countries according to how "close" or "far" these products are to the products that they are currently producing. Products that are relatively "close" to a country's productive structure are painted in red, whereas products that are relatively far are presented in blue (see chart for details). The distance between a product and a country's productive structure was determined by using *density*, a measure introduced for this purpose in (Hidalgo et al., 2007).

The Opportunities View of the Product Space shows the products that, given the country's current productive structure, could be most easily added to the country's export basket. We note that the Opportunities View presented in these figures shows the *relative* distance between a country's productive structure and the products that they are not yet exporting. Hence, it shows products which are relatively close to a country's productive structure, but that might still be far in absolute terms.

The Opportunities View of the Product Space shows that given the current productive structure of these countries, most of their potential export opportunities are located in the agriculture and garment clusters. In the appendix we present tables showing for each one of these countries the 30 products that they are currently not exporting, but that are closest to them given their current export structure. The findings presented in these tables have to be interpreted with caution, since they consider only the structure of the Product Space and not any other geographic constraints to production. Nonetheless, they show that for most of these countries the products that are currently closest to them, and can be thought of as the natural edge of their production frontiers, are several types of fish, leguminoses such as chick-peas, and other agricultural goods such as sesame seeds, ginger, mangoes, guavas and pineapples, among others.

For example, in the case of Kenya we find an assortment of agricultural and garment products on its production frontier. These include arrowroot, bananas, palm nuts and tuna, but also women's bathrobes and men's cotton underpants. In the case of Mozambique, however, most of the opportunities we found are agricultural and include different types of beans and legumes, as well as rice and coffee. Rwanda's industrial opportunities, on the other hand, include sugar cane, guavas and ginger. Those of Tanzania include sugar cane, sesame seeds, pineapples and green tea. Many of these products also appear in the opportunity set of Zambia, which includes sesame seeds, guavas, green tea, citrus fruits, beans, onions, and pineapples, among other products (see Appendix for full tables).

Each product not being exported by a country represents an individual mystery. While the fact that Tanzania does not export fresh guavas or pineapples, or Mozambique does not export rice, evidences a lack of some of the capabilities needed to make this happen, the fact that these are products that appear to be close by in the Product Space indicates that there is a possibility for these exports to emerge, given these countries' current productive structures.

<sup>&</sup>lt;sup>3</sup> (Figure 7, Figure 8 and Figure 9) together with ten tables in the Appendix (Table 3, Table 4, Table 7, Table 8, Table 11, Table 12, Table 15, Table 16, Table 19 and Table 20).

The fact that the products found in our analysis are of relatively low sophistication, however, is a general feature of developing economies. This can be shown by the relationship between the sophistication of products and the distance between that product and a country's current productive structure. Figure 10 shows this by plotting the sophistication of these products (measured in units of standard deviations from the world's average) as a function of the *density* ( $\omega$ ) in the Product Space that each country has around each of these products. Density measures how far is the productive structure of a country from a particular product. The sophistication-density diagram for these five countries shows that these countries have higher densities—are closer—to products of relatively low sophistication. This can be seen from the negative slope of the distribution of points defined by the products not exported by these countries. This negative relationship indicates that density is highest for products in which sophistication tends to be low.

Figure 10 once again shows how Kenya stands out from the rest of the region. In absolute terms, Kenya is substantially closer than its geographical neighbor to most products, a reflection of its superior export structure.

Figure 10 also shows that Tanzania appears relatively well-positioned in the Product Space compared to Rwanda, Mozambique and Zambia, which have unsophisticated productive structures and are extremely far from all products.

### Opportunities View

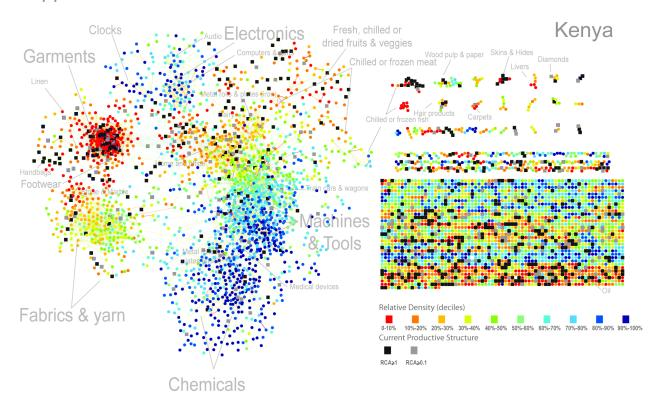


Figure 7 Kenya's industrial opportunities. Products not being exported by Kenya are color coded according to "density" deciles. Density is a measure of the similarity between a country's productive structure and a product.

# Opportunities View

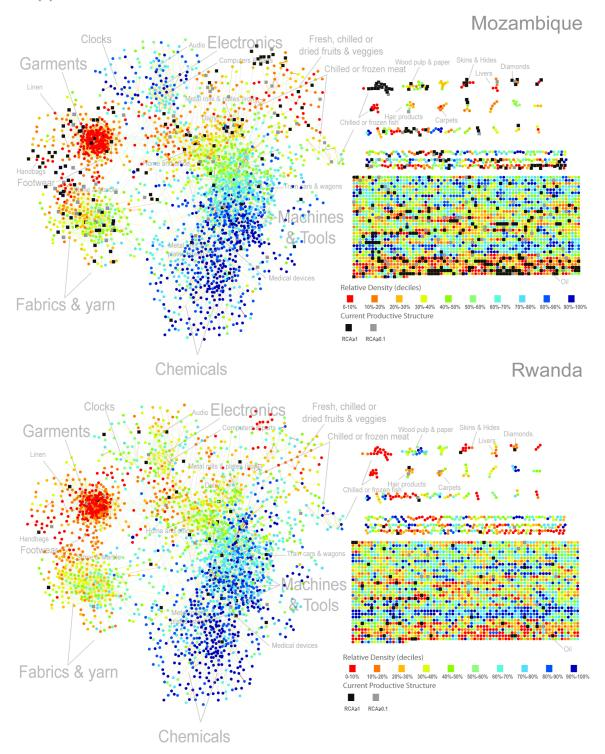


Figure 8 Mozambique's and Rwanda's industrial opportunities. Products not being exported by Mozambique and Rwanda are color coded, in the respective figures, according to "density" deciles. Density is a measure of the similarity between a country's productive structure and a product.

# Opportunities View

# Tanzania

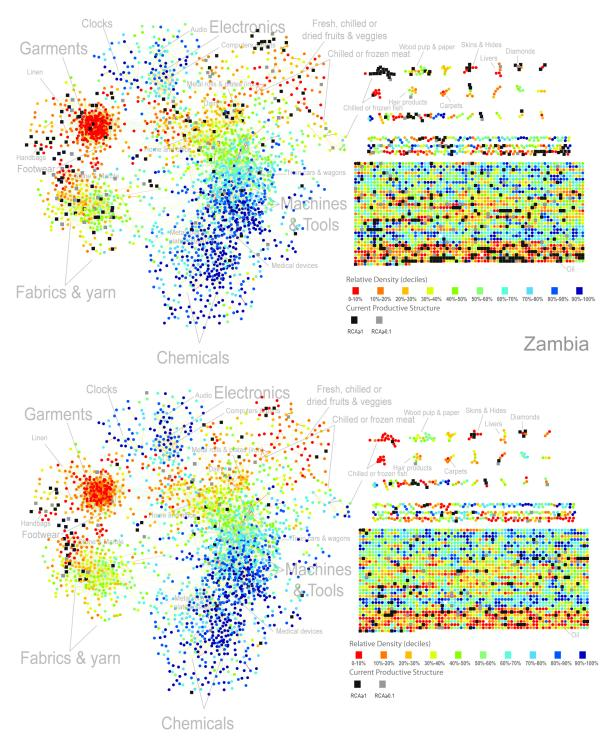


Figure 9 Tanzania's and Zambia's industrial opportunities. Products not being exported by Tanzania and Zambia are color coded, in their respective figures, according to "density" deciles. Density is a measure of the similarity between a country's productive structure and a product.

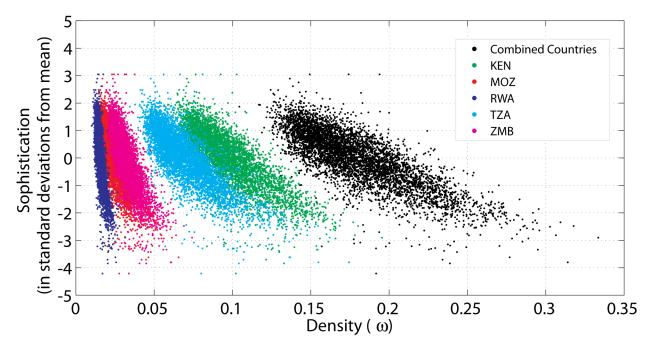


Figure 10 Diagram showing the relative "distance" (measured as density) and sophistication of all products not currently being exported by these countries, as well as by a hypothetical economic block constructed by combining the productive structures of all five. Note that density is a measure that incorporates information about a country's current productive structure, where sophistication is a characteristic of a product.

Finally, Figure 10 shows the relationship between product density and sophistication for a hypothetical combination of these five economies. This integration was done considering a simple "best case scenario" in which the RCA (Revealed Comparative Advantage) of the combined region is equal to the maximum RCA among the five countries for each product. Another scenario that could be considered could be to combine the exports of all of these countries and recalculate RCAs. For brevity, simplicity and illustration purposes, however, here we concentrate on the scenario in which every product needs only to have an RCA≥1 in any of the considered countries to be considered part of the region's combined productive structure.

The large increase in density that emerges after pulling together these five economies suggests that complementarities between their productive structures do exist, despite the large degree of similarity exhibited by their economies.<sup>4</sup> This fact has compelling implications for regional integration and its benefits, even among countries with unsophisticated and similar economic profiles. The diagram, however, shows clearly that the products that are closest to these countries' combined productive structures are once again among the least sophisticated products. These results nonetheless suggest that the combination of these countries' productive structures could result in the potential enhancement of their current productive capacities, since larger product densities can be interpreted as deeper markets for all the inputs required in the production of these products. Moreover, in a forthcoming work, we find that for a large number of products RCA coevolves with density, meaning that the level of RCA that a country can achieve depends on the number of related varieties that it is already exporting. In the case of these countries, this would suggest that the combination of these countries' productive structures could result not only in the

<sup>&</sup>lt;sup>4</sup> Data on the similarity on productive structures not shown.

creation of new export opportunities, but also in an increase in the competitiveness and export volume of existing industries.

Since increases in density are associated with increases in the probability of "discovering" a product, it is crucial to ascertain the set of products that see the largest increases in density after we combine these countries' productive structures. In the Appendix, Table 21 and Table 22 show the ranking of products that see the largest increase in density after we combine these countries' productive structures. Inspection of these tables reveals that products that see the largest increase in density are, once again, mostly agricultural. We quantified this by looking at the fraction of the top 150 products, ranked by their absolute increase in density, that belong, respectively, to the agricultural and foodstuffs category (HS-6<sup>5</sup> code < 280000 which includes the three coarse categories, Animals and Animal Products, Vegetable Products, and Foodstuffs); Garments and Textiles (HS-6 code between 500000 & 680000, including the coarse categories Textiles, Footwear and Headgear); and all other products.

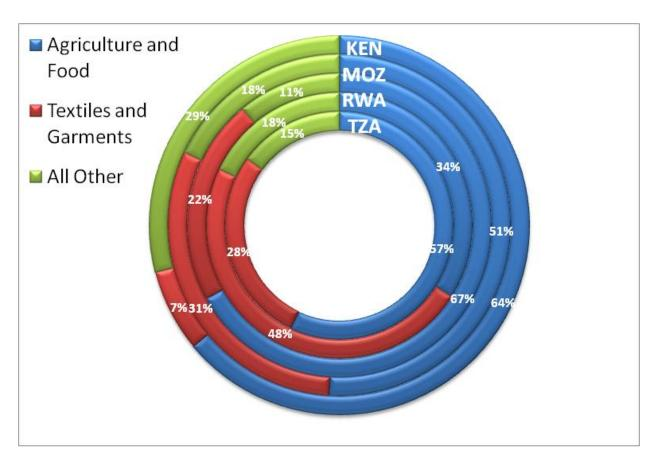


Figure 11 Decomposition of the top 150 products that experienced the largest absolute increase in density after regional integration

Figure 11 shows that, were these countries' economies to integrate, the largest increase in density would be expected in the agriculture and food sector, followed by textiles and garments. Spillovers, however, in other categories would be relatively minor. For all countries except

<sup>&</sup>lt;sup>5</sup> The Harmonized Commodity Description and Coding System (HS) is the internationally standardized set of numbers for classifying traded products, developed and maintained by the <u>World Customs Organization</u>.

Rwanda, the agricultural sector represents more than half of the top 150 export opportunities that experience the greatest increase in density after integrating the economies. This shows that there are plenty of diversification opportunities for farmers in south-east Africa.

#### CONCLUSION

In this paper we used the Product Space to study the productive structures of Kenya, Mozambique, Rwanda, Tanzania and Zambia. We found that the productive structures of these five countries are characterized by products of low sophistication that tend to be peripherally located in the Product Space--that is, goods that do not require a large number of inputs, or capabilities, to produce and that do not share a large number of required capabilities with many other products. Despite these limitations, we found plenty of diversification opportunities for these economies, located mostly in the agricultural sector. By doing an exercise in which we artificially remove national borders and look at the relative increases in density of products that these countries do not currently export, we found that most of the short-term benefits of economic integration for these south-east African nations are likely to be found in the agricultural and foodstuffs sectors, followed by textiles and garments.

The fact that many of these opportunities have not been seized points to a variety of problems that could be affecting the development of these five countries. Exporting agricultural goods requires the orchestration of a variety of economic and institutional capabilities that are probably lacking in the region. Agricultural exports do not only require proper land, climate and sufficient knowledge of a crop's agronomy and life cycle, but also require the existence of critical pieces of infrastructure, such as cold storage chains, together with the electricity needed to power them and the roads needed to move the fresh produce quickly. Delays can be devastating for agricultural exports, and could also emerge from poor flight frequency or irregular customs practices. Moreover, the need to comply with a variety of regulations and standards (e.g. sanitary and phytosanitary<sup>6</sup>) in order to bring products to most developed markets increases the difficulty of the coordination problem faced by producers contemplating starting export activities in these countries.

The existence of these opportunities, together with the problems that are linked to them, points to the need to explore the institutional and policy considerations that could help catalyze the export of agricultural products and overcome simultaneously both infrastructural and regulatory problems. To help untie the invisible hand in south-east Africa, it will be crucial to think about policy solutions that could integrate infrastructure with institutions and incentives, as well as financial and insurance products that could help hedge the risks implied in the development of new agricultural products. In the optimistic scenario in which these problems could be resolved, the productive structure of these countries offers the opportunity for a diverse agricultural sector to help drive prosperity.

20

<sup>&</sup>lt;sup>6</sup> i.e. Animal and plant health and safety rules.

#### REFERENCES

Acemoglu, D. (2009). Introduction to Modern Economic Growth (Princeton, New Jersey, Princeton University Press).

Aghion, P., and Howitt, P. (2009). The Economics of Growth (Cambridge, Massachusetts, The MIT Press).

Balassa, B. (1986). COMPARATIVE ADVANTAGE IN MANUFACTURED GOODS - A REAPPRAISAL. Review of Economics and Statistics *68*, 315-319.

Gaulier, G., and Zignano, S. (2009). BACI: International Trade Database at the Product-level The 1994-2007 Version.

Glaeser, E.L., Kallal, H.D., Scheinkman, J.A., and Shleifer, A. (1992). GROWTH IN CITIES. Journal of Political Economy *100*, 1126-1152.

Hausmann, R., Hwang, J., and Rodrik, D. (2007). What you export matters. Journal of Economic Growth 12, 1-25.

Hausmann, R., and Klinger, B. (2006). Structural Transformation and Patterns of Comparative Advantage in the Product Space. In CID Working paper 128.

Hausmann, R., Klinger, B., and Lawrence, R. (2008). Examining Beneficiation. In CID Working Paper. Hausmann, R., and Rodrik, D. (2003). Economic development as self-discovery. Journal of Development Economics *72*, 603-633.

Hidalgo, C.A., and Hausmann, R. (2009). The building blocks of economic complexity. Proceedings of the National Academy of Sciences of the United States of America *106*, 10570-10575.

Hidalgo, C.A., Klinger, B., Barabasi, A.L., and Hausmann, R. (2007). The product space conditions the development of nations. Science *317*, 482-487.

Neffke, F., Henning, M., and Ron Boschma, M. (2009). How do regions diversify over time? Industry relatedness and the development of new growth paths in regions. In Papers in Evolutionary Economic Geography (PEEG) (Utrecht University).

Teece, D.J., Rumelt, R., Dosi, G., and Winter, S. (1994). UNDERSTANDING CORPORATE COHERENCE - THEORY AND EVIDENCE. Journal of Economic Behavior & Organization *23*, 1-30.

### APPENDIX:

Table 1 Kenya's top 30 exports sorted in decreasing total exports volume (Exports in thousands of US dollars, sophistication in standard deviations of world's average. See text for explanation

RANK	Product Code (HS-6)	Product Name	RCA 2000	RCA 2005	Exports 2000	Exports 2005	Export Share 2005	Density	Sophistication
1	90240	Tea, black (fermented or partly) in packages > 3 kg	988	835	471342	416653	14.60%	0.180	-2.480
2	60310	Cut flowers and flower buds for bouquets, etc., fresh	114	217	133478	350677	12.29%	0.171	-1.860
3	271000	Oils petroleum, bituminous, distillates, except crude	4	3	214092	331394	11.61%	0.153	-1.243
4	620462	Womens, girls trousers & shorts, of cotton, not knit	6	28	17204	145831	5.11%	0.143	-1.859
5	90111	Coffee, not roasted, not decaffeinated	66	54	166567	140117	4.91%	0.196	-2.903
6	70820	Beans, shelled or unshelled, fresh or chilled	563	627	54429	106633	3.74%	0.171	-2.000
7	70810	Peas, shelled or unshelled, fresh or chilled	132	801	5619	52656	1.85%	0.149	-1.718
8	200820	Pineapples, otherwise prepared or preserved	209	219	39613	51903	1.82%	0.131	-1.986
9	160414	Tuna, skipjack, bonito, prepared/preserved, not mince	23	42	13056	39919	1.40%	0.149	-2.529
10	620342	Mens, boys trousers & shorts, of cotton, not knit	4	8	14873	39393	1.38%	0.145	-1.739
11	30420	Fish fillets, frozen	32	18	45030	39281	1.38%	0.157	-1.776
12	252329	Portland cement, other than white cement	18	27	17412	39157	1.37%	0.143	-1.349
13	60210	Cuttings and slips, not rooted	229	351	15275	35466	1.24%	0.159	-1.617
14	283620	Disodium carbonate	41	71	14002	33603	1.18%	0.100	-0.220
15	200559	Beans nes, prepared or preserved, not frozen/vinegar	230	441	9786	29255	1.03%	0.122	-1.011
16	70990	Vegetables, fresh or chilled nes	99	46	34276	25528	0.89%	0.165	-2.076
17	80440	Avocados, fresh or dried	108	89	12992	23353	0.82%	0.133	-0.665
18	30410	Fish fillet or meat, fresh or chilled, not liver, roe	1	28	420	21673	0.76%	0.160	-2.063
19	721049	Flat rolled iron or non-alloy steel, coated with zinc, width >600mm, ne	0	5	825	18996	0.67%	0.098	-0.073
20	80290	Nuts edible, fresh or dried, nes	33	85	4090	18180	0.64%	0.147	-2.022
21	210120	Tea and mate extracts, essences and concentrates	91	122	6016	16821	0.59%	0.115	-0.274
22	300490	Medicaments nes, in dosage	1	0	12800	15547	0.54%	0.097	0.496
23	610462	Womens, girls trousers & shorts, of cotton, knit	0	20	150	14583	0.51%	0.146	-2.233
24	252922	Fluorspar, >97% calcium fluoride	215	169	11867	13669	0.48%	0.118	-1.546
25	200940	Pineapple juice, not fermented or spirited	118	104	9774	13462	0.47%	0.139	-1.430
26	410110	Bovine skins, whole, raw	48	56	5924	13386	0.47%	0.109	-1.772
27	130214	Pyrethrum, roots containing rotenone, extracts	1485	1647	11608	13258	0.46%	0.166	-2.640
28	720918		16	13	9375	13241	0.46%	0.114	-0.816
29	611020	Pullovers, cardigans etc of cotton, knit	0	3	17	12455	0.44%	0.155	-2.245
30	121190	Plants & parts, pharmacy, perfume, insecticide use ne	13	38	3719	12451	0.44%	0.161	-2.209

for the variables density and sophistication)

RANK	Product Code (HS-6)	Product Name	RCA 2000	RCA 2005	Exports 2000	Exports 2005	Export Share 2005	Density	Sophistication
1	130214	Pyrethrum, roots containing rotenone, extracts	1485	1647	11608	13258	0.46%	0.166	-2.640
2	410519	Sheep or lamb skin leather, tanned or retanned, nes	12	905	901	1624	0.06%	0.121	-1.226
3	90240	Tea, black (fermented or partly) in packages > 3 kg	988	835	471342	416653	14.60%	0.180	-2.480
4	70810	Peas, shelled or unshelled, fresh or chilled	132	801	5619	52656	1.85%	0.149	-1.718
5	530490	Sisal and Agave, processed but not spun, tow & waste	608	765	1884	3981	0.14%	0.126	-1.809
6	70820	Beans, shelled or unshelled, fresh or chilled	563	627	54429	106633	3.74%	0.171	-2.000
7	530410	Sisal and Agave, raw	780	577	8225	9223	0.32%	0.162	-2.620
8	200559	Beans nes, prepared or preserved, not frozen/vinegar	230	441	9786	29255	1.03%	0.122	-1.011
9	60210	Cuttings and slips, not rooted	229	351	15275	35466	1.24%	0.159	-1.617
10	200820	Pineapples, otherwise prepared or preserved	209	219	39613	51903	1.82%	0.131	-1.986
11	60310	Cut flowers and flower buds for bouquets, etc., fresh	114	217	133478	350677	12.29%	0.171	-1.860
12	410612	Goat or kid skin leather, otherwise pre-tanned	126	190	4308	9487	0.33%	0.143	-2.761
13	252922	Fluorspar, >97% calcium fluoride	215	169	11867	13669	0.48%	0.118	-1.546
14	410310	Goat or kid hides and skins, raw, nes	49	166	525	2672	0.09%	0.152	-2.175
15	150430	Marine mammal fats, oils, etc. not chemically modifie	0	138	0	334	0.01%	0.109	-0.141
16	30377	Sea bass, frozen, whole	7	137	112	1316	0.05%	0.123	-1.324
17	252230	Hydraulic lime	102	125	569	799	0.03%	0.122	-0.709
18	210120	Tea and mate extracts, essences and concentrates	91	122	6016	16821	0.59%	0.115	-0.274
19	271410	Bituminous or oil shale and tar sands	1	118	11	1050	0.04%	0.114	-0.055
20	200940	Pineapple juice, not fermented or spirited	118	104	9774	13462	0.47%	0.139	-1.430
21	30569	Fish nes, salted or in brine, not dried or smoked	35	102	1981	7560	0.26%	0.150	-1.588
22	721041	Flat rolled iron or non-alloy steel, coat/zinc, corrugated, w >600m, ne	56	91	4110	8449	0.30%	0.121	-1.763
23	80440	Avocados, fresh or dried	108	89	12992	23353	0.82%	0.133	-0.665
24	80290	Nuts edible, fresh or dried, nes	33	85	4090	18180	0.64%	0.147	-2.022
25	210230	Baking powders, prepared	37	81	758	2000	0.07%	0.118	-0.759
26	110720	Malt, roasted	38	73	1011	1910	0.07%	0.101	0.345
27	410512	Sheep or lamb skin leather, otherwise pre-tanned	20	73	1828	5262	0.18%	0.130	-2.232
28	283620	Disodium carbonate	41	71	14002	33603	1.18%	0.100	-0.220
29	410110	Bovine skins, whole, raw	48	56	5924	13386	0.47%	0.109	-1.772
30	90111	Coffee, not roasted, not decaffeinated orts sorted in decreasing order of RCA (Exports in thousands of	66	54	166567	140117	4.91%	0.196	-2.903

Table 2 Kenya's top 30 exports sorted in decreasing order of RCA (Exports in thousands of US dollars, sophistication in standard deviations of world's average. See text for explanation for the variables density and sophistication)

RANK	Product Code (HS-6)	Product Name	RCA 2000	RCA 2005	Exports 2000	Exports 2005	Export Share 2005	Density	Sophistication
1	71490	Arrowroot, salep, etc fresh or dried and sago pith	0.16	0.03	9.2	1.9	0.00%	0.16590895	-2.563694138
2	30232	Tuna(yellowfin) fresh or chilled, whole	0.00	0.00	0.0	0.0	0.00%	0.15499774	-2.081891758
3	180200	Cocoa shells, husks, skins and waste	0.00	0.00	0.0	0.0	0.00%	0.15394123	-3.338703232
4	80300	Bananas, including plantains, fresh or dried	0.07	0.01	114.3	18.6	0.00%	0.15330262	-1.841768924
5	30239	Tuna nes, fresh or chilled, whole	0.00	0.00	0.5	0.0	0.00%	0.15165378	-2.040132957
6	410520	Sheep or lamb skin leather, nes	0.02	0.01	7.6	3.0	0.00%	0.15023272	-1.446402982
7	110100	Wheat or meslin flour	5.65	0.03	2768.1	19.2	0.00%	0.14922306	-1.695554745
8	30342	Tunas(yellowfin) frozen, whole	0.00	0.00	0.0	0.0	0.00%	0.14786909	-2.423667889
9	120799	Oil seeds and oleaginous fruits, nes	0.58	0.01	26.5	1.0	0.00%	0.1475061	-1.919604527
10	30219	Salmonidae, not trout or salmon, fresh or chilled whol	0.12	0.00	4.3	0.0	0.00%	0.14713105	-2.017015783
11	30375	Dogfish and other sharks, frozen, whole	0.00	0.00	0.0	0.0	0.00%	0.14693217	-2.096914029
12	410320	Reptile skins, raw	3.30	0.02	99.7	0.8	0.00%	0.1469282	-2.121548998
13	610891	Womens, girls bathrobe, dressing gowns, of knit cotto	0.00	0.01	0.0	0.9	0.00%	0.14633862	-1.975256983
14	630532		0.51	0.00	80.8	0.0	0.00%	0.14504271	-1.282987134
15	30329	Salmonidae, nes,frozen, whole	0.00	0.00	0.0	0.0	0.00%	0.14482213	-1.970041997
16	30549	Smoked fish & fillets other than herrings or salmon	0.00	0.00	0.0	0.0	0.00%	0.14438387	-1.910575597
17	520291	Garnetted stock of cotton	0.00	0.01	0.0	0.1	0.00%	0.14425613	-1.630367428
18	611010	Pullovers, cardigans etc of wool or hair, knit	0.02	0.01	30.0	9.5	0.00%	0.14408363	-1.325757798
19	620891	Womens, girls panties, bathrobes etc, cotton, not kni	0.01	0.03	1.1	5.1	0.00%	0.14393918	-1.589114559
20	30623	Shrimps and prawns, not frozen	7.21	0.05	848.6	7.4	0.00%	0.1439253	-1.879168931
21	120720	Cotton seeds	0.03	0.00	2.1	0.1	0.00%	0.14283361	-2.022269687
22	240210	Cigars, cheroots and cigarillos, containing tobacco	0.08	0.06	23.7	24.0	0.00%	0.14274385	-1.412700166
23	121292	Sugar cane	9.44	0.00	15.3	0.0	0.00%	0.14211084	-1.252553414
24	120710	Palm nuts and kernels	3.23	0.00	26.6	0.0	0.00%	0.14161669	-2.472276222
25	170390	Molasses, except cane molasses	0.05	0.10	2.1	5.4	0.00%	0.14114649	-0.639559126
26	80711		0.17	0.03	19.8	5.4	0.00%	0.14111187	-1.406278728
27	621210	Brassieres and parts thereof	0.00	0.00	0.0	0.5	0.00%	0.14098032	-1.279601285
28	610711	Mens, boys underpants or briefs, of cotton, knit	0.02	0.02	13.9	15.9	0.00%	0.14098001	-1.466562403
29	90300	Mate	2.13	0.00	38.2	0.0	0.00%	0.14067208	-2.464298073
30	410140	Equine hides and skins, raw	2.37	0.00	49.7	0.0	0.00%	0.14054148	-0.568923317

Table 3 Kenya's top 30 export opportunities (products currently with an RCA<0.1, sorted by density). No sophistication filter was applied (Exports in thousands of US dollars, sophistication in standard deviations of world's average. See text for explanation for the variables density and sophistication)

RANK	Product Code (HS-6)	Product Name	RCA 2000	RCA 2005	Exports 2000	Exports 2005	Export Share 2005	Density	Sophistication
1	230620	Linseed oil-cake and other solid residues	0.00	0.00	0.0	0.0	0.00%	0.12460324	0.271428765
2	470200	Chemical wood pulp, dissolving grades	0.00	0.00	0.0	1.7	0.00%	0.12361753	0.987360637
3	470100	Mechanical wood pulp	0.00	0.00	0.0	0.0	0.00%	0.12317334	0.175729892
4	310420	Potassium chloride, in packs >10 kg	0.01	0.00	9.4	0.0	0.00%	0.12105994	0.116769423
5	440392	Logs, Beech (Fagus spp)	0.00	0.00	0.0	0.0	0.00%	0.11952658	0.226284116
6	940390	Furniture parts nes	0.06	0.02	94.2	38.2	0.00%	0.11649989	0.201454559
7	150100	Lard, other pig fat and poultry fat, rendered	0.05	0.00	2.7	0.0	0.00%	0.11582289	0.674889611
8	210330	Mustard flour or meal and prepared mustard	0.02	0.03	0.8	1.3	0.00%	0.11548559	0.260103685
9	360690	Pyrophoric alloys, firelighters, etc	0.00	0.00	0.0	0.0	0.00%	0.11519792	0.321399222
10	721491		0.00	0.00	0.0	0.1	0.00%	0.11518552	0.60429272
11	731413		0.00	0.00	0.0	0.0	0.00%	0.11341655	0.685124993
12	780411	Lead foil of a thickness <2mm	0.00	0.02	0.0	0.2	0.00%	0.11318912	0.458350965
13	281512	Sodium hydroxide (caustic soda) in aqueous solution	0.01	0.01	2.9	9.5	0.00%	0.11294351	0.057575448
14	330290	Mixed odoriferous substances - industrial use nes	0.01	0.00	5.0	5.2	0.00%	0.11260801	0.443134105
15	280120	Iodine	0.01	0.02	0.7	1.9	0.00%	0.11243564	0.054500941
16	280450	Boron, tellurium	0.07	0.00	0.4	0.0	0.00%	0.11226624	0.000327362
17	392520	Plastic doors and windows and frames thereof	0.04	0.00	10.0	0.1	0.00%	0.11215493	0.286256448
18	870540	Mobile concrete mixers	0.04	0.00	3.0	0.0	0.00%	0.11214246	0.058742982
19	731210	Stranded steel wire/cable/etc, no electric insulation	0.02	0.03	14.5	35.8	0.00%	0.1120754	0.166311784
20	841850	Refrigerator/freezer chests/cabinets/showcases	0.05	0.03	24.1	28.3	0.00%	0.11207012	0.004647238
21	841840	Freezers of the upright type, < 900 litre capacity	0.00	0.01	0.7	3.5	0.00%	0.11143735	0.086180032
22	310221	Ammonium sulphate, in packs >10 kg	0.78	0.05	124.9	14.4	0.00%	0.11128818	0.147047473
23	701110	Glass envelopes (bulbs & tubes) for electric lighting	0.06	0.00	5.2	0.4	0.00%	0.11118911	0.560549111
24	790112	Zinc, not alloyed, unwrought, <99% pure	0.28	0.10	120.7	42.2	0.00%	0.11034333	0.010523826
25	441840	Shuttering for concrete constructional work, of wood	0.39	0.00	20.2	0.0	0.00%	0.11015878	0.134749448
26	310240	Ammonium nitrate limestone etc mixes, pack >10 kg	0.08	0.03	16.8	9.9	0.00%	0.10981403	0.471660853
27	200120	Onions prepared or preserved by vinegar	0.08	0.00	0.4	0.0	0.00%	0.10965131	0.030994589
28	441600	Wooden casks, barrels, vats, tubs, etc.	0.01	0.00	0.9	0.1	0.00%	0.10953135	0.031383767
29	271114	Ethylene, propylene, butylene, butadiene, liquefied	0.00	0.00	0.0	0.2	0.00%	0.10947978	0.256873508
30	721550		0.06	0.00	8.8	0.0	0.00%	0.10938025	0.122256833

Table 4 Kenya's top 30 export opportunities: products currently with an RCA<0.1, sorted by density and sophistication larger than the World's average (Exports in thousands of US dollars, sophistication in standard deviations of world's average. See text for explanation for the variables density and sophistication)

RANK	Product Code (HS-6)	Product Name	RCA 2000	RCA 2005	Exports 2000	Exports 2005	Export Share 2005	Density	Sophistication
1	760110	Aluminium unwrought, not alloyed	25.05	172.79	29037.7	1146047.4	35.26%	0.0261182	-1.063062639
2	760200	Waste or scrap, aluminium	1.39	420.73	454.9	1021251.2	31.42%	0.04014	-1.186743412
3	271600	Electrical energy	65.25	16.66	58743.7	141800.4	4.36%	0.0350581	-0.380989255
4	271111	Natural gas, liquefied	0	8	1	110743	3.41%	0.0460342	-2.50948164
5	760120	Aluminium unwrought, alloyed	64	20	60155	110703	3.41%	0.0267918	-0.44956242
6	30613	Shrimps and prawns, frozen	127.91	34.07	101335.4	102134.5	3.14%	0.0546445	-2.934308359
7	271000	Oils petroleum, bituminous, distillates, except crude	0.79	0.80	10873.3	93370.3	2.87%	0.0468735	-1.243368812
8	240120	Tobacco, unmanufactured, stemmed or stripped	24	39	9386	67668	2.08%	0.0513471	-2.276013751
9	170111	Raw sugar, cane	29.35	14.06	10347.7	28701.0	0.88%	0.0420806	-2.82012353
10	440399	Logs, non-coniferous nes	88.79	27.15	16627.0	26975.7	0.83%	0.037359	-2.445578611
11	240110	Tobacco, unmanufactured, not stemmed or stripped	24	42	3434	26560	0.82%	0.0402222	-2.43444812
12	520100	Cotton, not carded or combed	52.69	8.56	31067.1	26232.0	0.81%	0.0310062	-2.429388805
13	80131		991	169	22149	25042	0.77%	0.0605552	-3.802525587
14	840710	Aircraft engines, spark-ignition	0.08	41.40	5.5	19385.2	0.60%	0.0266769	-1.180127385
15	260111	Iron ore, concentrate, not iron pyrites, unagglomerate	0	3	0	18674	0.57%	0.039209	-1.440253969
16	520300	Cotton, carded or combed	958.56	223.76	18901.6	16493.1	0.51%	0.039571	-1.893335011
17	490700	Documents of title (bonds etc), unused stamps etc	0	34	3	16470	0.51%	0.032	-1.162
18	270119	Coal except anthracite or bituminous, not agglomerate	12	5	3562	14469	0.45%	0.0329599	-1.297075378
19	440320	Logs, poles, coniferous not treated or painted	6.79	6.38	2195.8	11652.5	0.36%	0.0374154	-0.232401089
20	720449	Ferrous waste or scrap, nes	3	2	941	10952	0.34%	0.0434412	-1.364792352
21	120740	Sesamum seeds	17.58	34.63	816.8	9166.1	0.28%	0.0546572	-2.81658201
22	731100	Containers for compressed/liquefied gas, iron or stee	1.19	16.42	94.7	8929.7	0.27%	0.0325016	-0.599785133
23	392310	Boxes, cases, crates etc. of plastic	0	4	3	8380	0.26%	0.0267797	-0.247734703
24	871130	Motorcycles, spark ignition engine of 250-500 cc	0.01	16.88	0.5	7263.9	0.22%	0.0203834	0.566308946
25	880240	Fixed wing aircraft, unladen weight > 15,000 kg	0	0	0	6423	0.20%	0.0329302	-0.245749895
26	251611	Granite, crude or roughly trimmed	150.70	20.11	8161.5	6205.1	0.19%	0.0354978	-1.086452238
27	720429	Waste or scrap, of alloy steel, other than stainless	7.73	14.97	317.0	5354.6	0.16%	0.0443898	-1.624374087
28	80132		194.59	11.38	13749.0	4830.8	0.15%	0.0500789	-2.936215331
29	440799	Lumber, non-coniferous nes	11.62	3.60	3297.2	4725.8	0.15%	0.0390725	-2.229001047
30	310560	Fertilizers containing phosphorus & potassium, <=10kg	0	60	0	4599	0.14%	0.0293164	-0.291672901

Table 5 Mozambique's top 30 exports sorted in decreasing total exports volume (Exports in thousands of US dollars, sophistication in standard deviations of world's average. See text for explanation for the variables density and sophistication)

RANK	Product Code (HS-6)	Product Name	RCA 2000	RCA 2005	Exports 2000	Exports 2005	Export Share 2005	Density	Sophistication
1	760200	Waste or scrap, aluminium	1.39	420.73	454.9	1021251.2	31.42%	0.04014	-1.186743412
2	520300	Cotton, carded or combed	958.56	223.76	18901.6	16493.1	0.51%	0.039571	-1.893335011
3	530390	Jute and other bast fibres, not spun, nes, tow, waste	0.00	202.56	0.0	992.0	0.03%	0.028468	-1.655741834
4	760110	Aluminium unwrought, not alloyed	25.05	172.79	29037.7	1146047.4	35.26%	0.0261182	-1.063062639
5	80131		991	169	22149	25042	0.77%	0.0605552	-3.802525587
6	120730	Castor oil seeds	0.00	127.57	0.0	301.4	0.01%	0.0431732	-2.457526376
7	560729	Twine nes, cordage, ropes and cables, of sisal	193.00	105.55	631.7	1337.3	0.04%	0.0371803	-1.799115014
8	530490	Sisal and Agave, processed but not spun, tow & waste	240	104	203	618	0.02%	0.035069	-1.809039054
9	282630	Sodium hexafluoroaluminate (synthetic cryolite)	0.00	63.23	0.0	1267.0	0.04%	0.0260161	0.127160476
10	310560	Fertilizers containing phosphorus & potassium, <=10kg	0	60	0	4599	0.14%	0.0293164	-0.291672901
11	240110	Tobacco, unmanufactured, not stemmed or stripped	24	42	3434	26560	0.82%	0.0402222	-2.43444812
12	840710	Aircraft engines, spark-ignition	0.08	41.40	5.5	19385.2	0.60%	0.0266769	-1.180127385
13	681130	Tubes, pipes etc of asbestos or cellulose fibre cemen	0	41	0	416	0.01%	0.0339002	-0.330512866
14	240120	Tobacco, unmanufactured, stemmed or stripped	24	39	9386	67668	2.08%	0.0513471	-2.276013751
15	120740	Sesamum seeds	17.58	34.63	816.8	9166.1	0.28%	0.0546572	-2.81658201
16	30613	Shrimps and prawns, frozen	127.91	34.07	101335.4	102134.5	3.14%	0.0546445	-2.934308359
17	490700	Documents of title (bonds etc), unused stamps etc	0	34	3	16470	0.51%	0.032	-1.162
18	170310	Cane molasses	21.28	27.97	548.3	4289.7	0.13%	0.0372113	-2.415222726
19	440399	Logs, non-coniferous nes	88.79	27.15	16627.0	26975.7	0.83%	0.037359	-2.445578611
20	410320	Reptile skins, raw	4	25	35	1181	0.04%	0.0481133	-2.121548998
21	120720	Cotton seeds	39.43	22.40	722.0	1776.5	0.05%	0.0506567	-2.022269687
22	30219	Salmonidae, not trout or salmon, fresh or chilled whol	0.28	21.47	2.7	1444.7	0.04%	0.0483971	-2.017015783
23	110220	Maize (corn) flour	0.00	21.05	0.0	1096.3	0.03%	0.0417157	-1.450645022
24	230610	Cotton seed oil-cake and other solid residues	94.13	20.62	546.1	513.5	0.02%	0.0422035	-2.431334695
25	251611	Granite, crude or roughly trimmed	150.70	20.11	8161.5	6205.1	0.19%	0.0354978	-1.086452238
26	760120	Aluminium unwrought, alloyed	64	20	60155	110703	3.41%	0.0267918	-0.44956242
27	30559	Dried fish, other than cod, not smoked	31.79	17.10	1810.7	3991.2	0.12%	0.0514922	-2.497884136
28	871130	Motorcycles, spark ignition engine of 250-500 cc	0.01	16.88	0.5	7263.9	0.22%	0.0203834	0.566308946
29	271600	Electrical energy	65.25	16.66	58743.7	141800.4	4.36%	0.0350581	-0.380989255
30	230230	Wheat bran, sharps, other residues	66.70	16.43	1181.9	1850.9	0.06%	0.0395094	-2.07087802

Table 6 Mozambique's top 30 exports sorted in decreasing order of RCA (Exports in thousands of US dollars, sophistication in standard deviations of world's average. See text for explanation for the variables density and sophistication)

RANK	Product Code (HS-6)	Product Name	RCA 2000	RCA 2005	Exports 2000	Exports 2005	Export Share 2005	Density	Sophistication
1	90111	Coffee, not roasted, not decaffeinated	0	0	0	0	0.00%	0.0613812	-2.9031352
2	180200	Cocoa shells, husks, skins and waste	0	0	0	0	0.00%	0.0558853	-3.338703232
3	71490	Arrowroot, salep, etc fresh or dried and sago pith	0	0	0	0	0.00%	0.0508766	-2.563694138
4	130214	Pyrethrum, roots containing rotenone, extracts	0.00	0.00	0.0	0.0	0.00%	0.049673	-2.639856275
5	70820	Beans, shelled or unshelled, fresh or chilled	13	0	340	0	0.00%	0.0490969	-1.999853033
6	30410	Fish fillet or meat, fresh or chilled, not liver, roe	0.01	0.00	0.9	0.0	0.00%	0.048143	-2.06344472
7	30329	Salmonidae, nes,frozen, whole	36.75	0.00	564.0	0.0	0.00%	0.0474844	-1.970041997
8	100640	Rice, broken	1.36	0.00	58.1	0.0	0.00%	0.0472192	-2.195376067
9	440420	Poles, piles etc, non-coniferous, pointed, not sawn	0.04	0.00	0.1	0.0	0.00%	0.0467838	-1.659283354
10	30490	Fish meat & mince, except liver, roe & fillets, froze	0.79	0.00	72.0	1.1	0.00%	0.046715	-1.979576859
11	120999	Seed, fruits and spores for sowing, nes	0.00	0.06	0.0	5.1	0.00%	0.0466654	-1.77300117
12	30110	Ornamental fish, live	0	0	0	1	0.00%	0.0465418	-2.539720772
13	260500	Cobalt ores and concentrates	0	0	0	0	0.00%	0.0463857	-3.619028154
14	90220	Tea, green (unfermented) in packages > 3 kg	0	0	0	0	0.00%	0.0463743	-2.780154948
15	440726		0	0	0	0	0.00%	0.0463271	-1.62289521
16	30420	Fish fillets, frozen	0.00	0.00	0.0	0.0	0.00%	0.0462504	-1.775608662
17	71320	Chickpeas, dried, shelled	0.00	0.00	0.0	0.0	0.00%	0.0460165	-2.25974611
18	91030	Turmeric (curcuma)	0.00	0.00	0.0	0.0	0.00%	0.0458273	-3.048765612
19	90190		0.00	0.00	0.0	0.0	0.00%	0.0455661	-2.415689739
20	410229	Sheep or lamb skins, raw, except pickled, no wool	0.00	0.00	0.0	0.0	0.00%	0.0453491	-1.829081721
21	70890	Legumes except peas & beans, fresh or chilled	0.00	0.00	0.0	0.0	0.00%	0.0449028	-1.973427846
22	520291	Garnetted stock of cotton	0.00	0.00	0.0	0.0	0.00%	0.04469	-1.630367428
23	30232	Tuna(yellowfin) fresh or chilled, whole	0.00	0.00	0.0	0.0	0.00%	0.0446777	-2.081891758
24	261610	Silver ores and concentrates	0.00	0.00	0.0	0.0	0.00%	0.0446421	-1.716492522
25	260300	Copper ores and concentrates	0.00	0.00	0.0	0.0	0.00%	0.0444872	-2.29017983
26	30339	Flatfish except halibut, plaice or sole, frozen, whol	0	0	0	0	0.00%	0.0443845	-2.145094267
27	140420	Cotton linters	0.00	0.00	0.0	0.0	0.00%	0.0443697	-1.934081949
28	81090	Fruits, fresh nes	0.22	0.00	10.6	0.0	0.00%	0.0441943	-1.649203644
29	410140	Equine hides and skins, raw	0.00	0.00	0.0	0.0	0.00%	0.0441542	-0.568923317
30	30549	Smoked fish & fillets other than herrings or salmon	1.33	0.09	16.3	7.7	0.00%	0.0436408	-1.910575597

Table 7 Mozambique's top 30 export opportunities (products currently with an RCA<0.1, sorted by density). No sophistication filter was applied (Exports in thousands of US dollars, sophistication in standard deviations of world's average. See text for explanation for the variables density and sophistication)

RANK	Product Code (HS-6)	Product Name	RCA 2000	RCA 2005	Exports 2000	Exports 2005	Export Share 2005	Density	Sophistication
1	230620	Linseed oil-cake and other solid residues	0.28	0.00	1.3	0.0	0.00%	0.0393061	0.271428765
2	440392	Logs, Beech (Fagus spp)	0.05	0.00	2.1	0.0	0.00%	0.039078	0.226284116
3	720441	Waste from the mechanical working of iron or steel ne	0.00	0.00	0.0	0.0	0.00%	0.0369676	0.343348862
4	470100	Mechanical wood pulp	0.00	0.00	0.0	0.0	0.00%	0.0361449	0.175729892
5	470200	Chemical wood pulp, dissolving grades	0.00	0.00	0.0	0.0	0.00%	0.0361095	0.987360637
6	252330	Aluminous cement	0.00	0.00	0.0	0.0	0.00%	0.0351538	0.137862872
7	210420	Homogenised composite food preparations	0.00	0.00	0.0	0.0	0.00%	0.0346671	0.113539246
8	340211	Anionic surface-active agents	0.00	0.00	0.1	0.0	0.00%	0.0343677	0.319531168
9	710900	Base metals or silver, clad with gold, semi-manuf	0.00	0.00	0.0	0.0	0.00%	0.0341821	0.200754038
10	310420	Potassium chloride, in packs >10 kg	0	0	16	0	0.00%	0.034	0.117
11	721050	Flat rolled iron or non-alloy steel, coated chromium/oxides, w> 600 mm	0	0	0	0	0.00%	0.0340552	0.532333705
12	760310	Powders, aluminium, of non-lamellar structure	0	0	0	0	0.00%	0.033321	0.596353488
13	260120	Roasted iron pyrites	0.00	0.00	0.0	0.0	0.00%	0.0332822	0.33860089
14	780411	Lead foil of a thickness <2mm	0.20	0.00	0.3	0.0	0.00%	0.0329394	0.458350965
15	170211		0.00	0.00	0.0	0.0	0.00%	0.0326548	0.896487571
16	441019		0	0	0	0	0.00%	0.0326269	0.335798809
17	360690	Pyrophoric alloys, firelighters, etc	0.00	0.00	0.0	0.0	0.00%	0.0323689	0.321399222
18	310250	Sodium nitrate, in packs >10 kg	0.00	0.00	0.0	0.0	0.00%	0.0322911	0.134905119
19	760429	Bars, rods and other profiles, aluminium alloyed	0.00	0.00	0.0	1.8	0.00%	0.0320093	0.031461603
20	280120	lodine	0.00	0.00	0.0	0.0	0.00%	0.031999	0.054500941
21	440391	Logs, Oak (Quercus spp)	0.00	0.00	0.0	0.0	0.00%	0.0318578	0.108830192
22	281512	Sodium hydroxide (caustic soda) in aqueous solution	0.00	0.00	0.0	0.0	0.00%	0.0318572	0.057575448
23	150100	Lard, other pig fat and poultry fat, rendered	0	0	0	0	0.00%	0.031726	0.674889611
24	731413		0.00	0.00	0.0	0.0	0.00%	0.0317125	0.685124993
25	721491		0	0	1	0	0.00%	0.0316998	0.60429272
26	280450	Boron, tellurium	0.00	0.00	0.0	0.0	0.00%	0.0315519	0.000327362
27	210330	Mustard flour or meal and prepared mustard	0	0	0	0	0.00%	0.0313111	0.260103685
28	262050	Ash or residues containing mainly vanadium	0	0	0	0	0.00%	0.0312621	0.540350772
29	253020	Kieserite, epsomite (natural magnesium sulphates)	0.00	0.00	0.0	0.0	0.00%	0.0312164	3.04599557
30	760521	Wire, aluminium alloy, t > 7mm  30 export opportunities: products currently with an RCA<0.1. so	0	0	0	0	0.00%	0.03121	0.127355065

Table 8 Mozambique's top 30 export opportunities: products currently with an RCA<0.1, sorted by density and sophistication larger than the World's average (Exports in thousands of US dollars, sophistication in standard deviations of world's average. See text for explanation for the variables density and sophistication)

RANK	Product Code (HS-6)	Product Name	RCA 2000	RCA 2005	Exports 2000	Exports 2005	Export Share 2005	Density	Sophistication
1	90111	Coffee, not roasted, not decaffeinated	441.420314	521.979012	31385.24006	44265.46832	47.83%	0.0314505	-2.9031352
2	261590	Niobium, tantalum and vanadium ores and concentrates	3732.50743	6318.24308	9909.444169	21613.942	23.35%	0.0235412	-2.50878112
3	260900	Tin ores and concentrates	2289.47427	4808.94492	3373.093367	8464.817339	9.15%	0.0208389	-3.384431648
4	90240	Tea, black (fermented or partly) in packages > 3 kg	139.879389	473.358789	1872.194797	7663.408951	8.28%	0.0278906	-2.479865194
5	261100	Tungsten ores and concentrates	1548.9115	2181.79157	333.2573809	2094.625118	2.26%	0.0230205	-2.542717443
6	310530	Diammonium phosphate, in packs >10 kg	0	76.1549061	0	1848.254436	2.00%	0.0177185	-0.859717128
7	60310	Cut flowers and flower buds for bouquets, etc., fresh	20.8606549	8.66538872	685.1654281	455	0.49%	0.0269937	-1.859826784
8	282590	Metal bases, oxides, hydroxides, peroxides, nes	0	50.3830248	0	363.905	0.39%	0.0163625	1.109523615
9	810390	Tantalum and articles thereof nes	0	156.220679	0	319.853	0.35%	0.0151484	0.329182783
10	410310	Goat or kid hides and skins, raw, nes	45.3741458	539.217128	13.654	281.1980483	0.30%	0.0233977	-2.174516125
11	262090	Ash or residues containing metals, metal compounds ne	0	22.8166069	0	258.0322061	0.28%	0.0193265	-0.167836457
12	60290	, , , , , , , , , , , , , , , , , , ,	8.66909509	5.85386452	204.2129602	250.265	0.27%	0.0182555	-1.083416649
13	551311	Woven plain >85% polyester+cotton, <170g/m2 unbl/blch	0.71953305	33.4790218	6.252	241.447	0.26%	0.0170294	-1.530426514
14	410612	Goat or kid skin leather, otherwise pre-tanned	0	121.331643	0	196.526	0.21%	0.0227006	-2.760696047
15	220210	Beverage waters, sweetened or flavoured	0	3.922635	0	154.439998	0.17%	0.0190999	-0.828543969
16	410210	Sheep or lamb skins, raw, wool on, except Persian etc	17.3518312	27.1799028	65.02494674	144.5783082	0.16%	0.0214604	-1.532138898
17	330499	Beauty, makeup and suntan preparations nes	0.24099709	1.27658937	12.488	140.127	0.15%	0.0182458	-0.296031694
18	460210	Basketwork, wickerwork products of vegetable material	3.11424052	10.7980159	19.14899076	120.9009092	0.13%	0.0222021	-2.607437746
19	410110	Bovine skins, whole, raw	7.55034105	15.020622	26.00471884	117.1578253	0.13%	0.0173656	-1.772222814
20	252329	Portland cement, other than white cement	0	2.44555682	0	113.9507842	0.12%	0.0202547	-1.34926415
21	80300	Bananas, including plantains, fresh or dried	2.78094839	1.38096624	125.6454876	97.73889666	0.11%	0.0260931	-1.841768924
22	842940	Tamping machines and road rollers, self- propelled	0	6.92419362	0	95.229	0.10%	0.0207594	-0.367212353
23	293921	Quinine, salts, in bulk	107.078948	231.961165	51.6	87.942	0.10%	0.0157019	-1.314977567
24	410422	Bovine leather, otherwise pre-tanned except whole ski	0	3.59846984	0	87.03255921	0.09%	0.0209569	-1.433404436
25	442010	Statuettes and other ornaments of wood	10.559544	15.2657409	53.48977873	86.39178358	0.09%	0.0207953	-3.045107339
26	90121	Coffee, roasted, not decaffeinated	0	3.98562872	0	86.28964315	0.09%	0.0186342	-0.53222383
27	843149	Parts of cranes, work-trucks, shovels, constr machine	0.16606874	0.61737135	9.839	84	0.09%	0.0146318	0.971832435
28	261790	ores and concentrates nes	0	75.9108082	0	80.88203368	0.09%	0.0199537	-1.253098263
29	950691	Physical exercise, gymnasium and athletics equipment	0.09607913	1.87522327	1.917	76.978	0.08%	0.0187774	0.391451265
30	282810	Commercial and other calcium hypochlorite	0	52.6389843	0	69.0113358	0.07%	0.0161032	-1.292677667

Table 9 Rwanda's top 30 exports sorted in decreasing total exports volume (Exports in thousands of US dollars, sophistication in standard deviations of world's average. See text for explanation for the variables density and sophistication)

RANK	Product Code (HS-6)	Product Name	RCA 2000	RCA 2005	Exports 2000	Exports 2005	Export Share 2005	Density	Sophistication
1	261590	Niobium, tantalum and vanadium ores and concentrates	3732.50743	6318.24308	9909.444169	21613.942	23.35%	0.0235412	-2.50878112
2	260900	Tin ores and concentrates	2289.47427	4808.94492	3373.093367	8464.817339	9.15%	0.0208389	-3.384431648
3	261100	Tungsten ores and concentrates	1548.9115	2181.79157	333.2573809	2094.625118	2.26%	0.0230205	-2.542717443
4	410310	Goat or kid hides and skins, raw, nes	45.3741458	539.217128	13.654	281.1980483	0.30%	0.0233977	-2.174516125
5	90111	Coffee, not roasted, not decaffeinated	441.420314	521.979012	31385.24006	44265.46832	47.83%	0.0314505	-2.9031352
6	90240	Tea, black (fermented or partly) in packages > 3 kg	139.879389	473.358789	1872.194797	7663.408951	8.28%	0.0278906	-2.479865194
7	293921	Quinine, salts, in bulk	107.078948	231.961165	51.6	87.942	0.10%	0.0157019	-1.314977567
8	110620	Flour or meal of sago, starchy roots or tubers	0	201.76558	0	32.77575258	0.04%	0.0232183	-2.197944641
9	810390	Tantalum and articles thereof nes	0	156.220679	0	319.853	0.35%	0.0151484	0.329182783
10	410612	Goat or kid skin leather, otherwise pre-tanned	0	121.331643	0	196.526	0.21%	0.0227006	-2.760696047
11	310530	Diammonium phosphate, in packs >10 kg	0	76.1549061	0	1848.254436	2.00%	0.0177185	-0.859717128
12	261790	ores and concentrates nes	0	75.9108082	0	80.88203368	0.09%	0.0199537	-1.253098263
13	282810	Commercial and other calcium hypochlorite	0	52.6389843	0	69.0113358	0.07%	0.0161032	-1.292677667
14	282590	Metal bases, oxides, hydroxides, peroxides, nes	0	50.3830248	0	363.905	0.39%	0.0163625	1.109523615
15	551311	Woven plain >85% polyester+cotton, <170g/m2 unbl/blch	0.71953305	33.4790218	6.252	241.447	0.26%	0.0170294	-1.530426514
16	410210	Sheep or lamb skins, raw, wool on, except Persian etc	17.3518312	27.1799028	65.02494674	144.5783082	0.16%	0.0214604	-1.532138898
17	262090	Ash or residues containing metals, metal compounds ne	0	22.8166069	0	258.0322061	0.28%	0.0193265	-0.167836457
18	710310	Precious, semi-precious stones unworked, partly worke	0.41860155	16.5540614	1	53.065	0.06%	0.0219526	-2.370389419
19	442010	Statuettes and other ornaments of wood	10.559544	15.2657409	53.48977873	86.39178358	0.09%	0.0207953	-3.045107339
20	410110	Bovine skins, whole, raw	7.55034105	15.020622	26.00471884	117.1578253	0.13%	0.0173656	-1.772222814
21	840120	Machinery & apparatus for isotopic separation & parts	0	11.9827296	0	18.403	0.02%	0.0169681	0.142182748
22	110819	Starches except wheat, maize, potato, manioc	0	11.5883999	0	9.39987536	0.01%	0.020413	-1.483180304
23	320120	Wattle tanning extract	0	11.4096599	0	7.516766613	0.01%	0.0227492	-2.100650138
24	460210	Basketwork, wickerwork products of vegetable material	3.11424052	10.7980159	19.14899076	120.9009092	0.13%	0.0222021	-2.607437746
25	60310	Cut flowers and flower buds for bouquets, etc., fresh	20.8606549	8.66538872	685.1654281	455	0.49%	0.0269937	-1.859826784
26	410620	Goat or kid skin leather, nes	0	7.25173457	0	47.605	0.05%	0.0227001	-2.305435608
27	842940	Tamping machines and road rollers, self- propelled	0	6.92419362	0	95.229	0.10%	0.0207594	-0.367212353
28	721041	Flat rolled iron or non-alloy steel, coat/zinc, corrugated, w >600m, ne	0	6.21091961	0	18.66680501	0.02%	0.0189646	-1.762882541
29	60290		8.66909509	5.85386452	204.2129602	250.265	0.27%	0.0182555	-1.083416649
30	830220	Castors of base metal	0	5.80887683	0	22.63201362	0.02%	0.0150612	0.439047735

Table 10 Rwanda's top 30 exports sorted in decreasing order of RCA (Exports in thousands of US dollars, sophistication in standard deviations of world's average. See text for explanation for the variables density and sophistication)

RANK	Product Code (HS-6)	Product Name	RCA 2000	RCA 2005	Exports 2000	Exports 2005	Export Share 2005	Density	Sophistication
1	120792	Shea nuts (karite nuts)	0	0	0	0	0.00%	0.0339892	-0.997291555
2	140210	Kapok	0	0	0	0	0.00%	0.0274315	-1.73209856
3	180200	Cocoa shells, husks, skins and waste	0	0	0	0	0.00%	0.0271777	-3.338703232
4	71490	Arrowroot, salep, etc fresh or dried and sago pith	0	0	0	0	0.00%	0.0268164	-2.563694138
5	120740	Sesamum seeds	0	0	0	0	0.00%	0.0265097	-2.81658201
6	121292	Sugar cane	0	0	0	0	0.00%	0.0264891	-1.252553414
7	80131		0	0	0	0	0.00%	0.02573	-3.802525587
8	80450	Guavas, mangoes and mangosteens, fresh or dried	0.25050269	0	1.113826714	0	0.00%	0.0254722	-2.467333662
9	260500	Cobalt ores and concentrates	0	0	0	0	0.00%	0.0252754	-3.619028154
10	80119		0	0	0	0	0.00%	0.0250781	-1.982807036
11	91030	Turmeric (curcuma)	0	0	0	0	0.00%	0.0250484	-3.048765612
12	90220	Tea, green (unfermented) in packages > 3 kg	0	0	0	0	0.00%	0.0250292	-2.780154948
13	91010	Ginger	0	0	0	0	0.00%	0.0249543	-2.802026752
14	30110	Ornamental fish, live	0	0	0	0	0.00%	0.0248312	-2.539720772
15	30611	Rock lobster and other sea crawfish, frozen	0	0	0	0	0.00%	0.0247892	-2.344820423
16	71331	Urd,mung,black or green gram beans dried shelled	0	0	0	0	0.00%	0.0245613	-2.343613971
17	71339	Beans dried, shelled, nes	0	0	0	0	0.00%	0.0245212	-2.374047692
18	151190	Palm oil or fractions simply refined	0	0	0	0	0.00%	0.0243161	-2.087457004
19	30612	Lobsters (Homarus) frozen	0	0	0	0	0.00%	0.0242244	-2.507652504
20	240120	Tobacco, unmanufactured, stemmed or stripped	0	0	0	0	0.00%	0.0239559	-2.276013751
21	30559	Dried fish, other than cod, not smoked	0	0	0	0	0.00%	0.0239158	-2.497884136
22	90411	Pepper of the genus Piper, whole	0	0	0	0	0.00%	0.0238299	-2.135676159
23	30613	Shrimps and prawns, frozen	0	0	0	0	0.00%	0.0238165	-2.934308359
24	121190	Plants & parts, pharmacy, perfume, insecticide use ne	0	0	0	0	0.00%	0.0237921	-2.209191886
25	80430	Pineapples, fresh or dried	0	0	0	0	0.00%	0.023791	-2.25231281
26	71390	Leguminous vegetables dried, shelled	0	0	0	0	0.00%	0.0237862	-2.597825049
27	70820	Beans, shelled or unshelled, fresh or chilled	0	0	0	0	0.00%	0.0237429	-1.999853033
28	121299	Vegetable products nes for human consumption	0	0	0	0	0.00%	0.023661	-2.395491401
29	10120	Asses, mules and hinnies, live	0	0	0	0	0.00%	0.0236262	-2.268813957
30	30232	Tuna(yellowfin) fresh or chilled, whole	0	0	0	0	0.00%	0.0236166	-2.081891758

Table 11 Rwanda's top 30 export opportunities (products currently with an RCA<0.1, sorted by density). No sophistication filter was applied (Exports in thousands of US dollars, sophistication in standard deviations of world's average. See text for explanation for the variables density and sophistication)

RANK	Product Code (HS-6)	Product Name	RCA 2000	RCA 2005	Exports 2000	Exports 2005	Export Share 2005	Density	Sophistication
1	470200	Chemical wood pulp, dissolving grades	0	0	0	0	0.00%	0.020241	0.987360637
2	470100	Mechanical wood pulp	0	0	0	0	0.00%	0.0198766	0.175729892
3	710900	Base metals or silver, clad with gold, semi-manuf	0	0	0	0	0.00%	0.0190258	0.200754038
4	440392	Logs, Beech (Fagus spp)	0	0	0	0	0.00%	0.0189117	0.226284116
5	340211	Anionic surface-active agents	0	0	0	0	0.00%	0.0186213	0.319531168
6	330690	Oral & dental hygiene preparations, except dentifrice	0	0	0	0	0.00%	0.0186189	0.016205825
7	230620	Linseed oil-cake and other solid residues	0	0	0	0	0.00%	0.0184561	0.271428765
8	721050	Flat rolled iron or non-alloy steel, coated chromium/oxides, w> 600 mm	0	0	0	0	0.00%	0.0184319	0.532333705
9	310420	Potassium chloride, in packs >10 kg	0	0	0	0	0.00%	0.0182493	0.116769423
10	710420	Synthetic precious, semi-precious stone, rough shaped	0	0	0	0	0.00%	0.0182383	0.562767426
11	482190	Paper labels of all kinds, not printed	0	0	0	0	0.00%	0.0181863	0.118326135
12	701110	Glass envelopes (bulbs & tubes) for electric lighting	0	0	0	0	0.00%	0.0181519	0.560549111
13	330790	Perfumery, cosmetic or toilet preparations, nes	0	0	0	0	0.00%	0.0180799	0.068628103
14	210420	Homogenised composite food preparations	0	0	0	0	0.00%	0.0179866	0.113539246
15	252330	Aluminous cement	0	0	0	0	0.00%	0.017984	0.137862872
16	850490	Parts of electrical transformers and inductors	0	0	0	0	0.00%	0.0179227	0.289564461
17	851840	Audio-frequency electric amplifiers	0	0	0	0	0.00%	0.0178029	0.044148806
18	711011	Platinum unwrought or in powder form	0	0	0	0	0.00%	0.0177916	1.023748781
19	960810	Ball point pens	0	0	0	0	0.00%	0.0177625	0.011847031
20	720441	Waste from the mechanical working of iron or steel ne	0	0	0	0	0.00%	0.0177442	0.343348862
21	440391	Logs, Oak (Quercus spp)	0	0	0	0	0.00%	0.0177152	0.108830192
22	391731	Plastic tube, pipe or hose, flexible, mbp > 27.6 MPa	0	0	0	0	0.00%	0.0177065	0.126965887
23	940390	Furniture parts nes	0	0	0	0	0.00%	0.0176953	0.201454559
24	721070	Flat rolled iron or non-alloy steel, painted/plastic coated,width>600mm	0	0	0	0	0.00%	0.0176806	0.156971512
25	851910	Coin or disc-operated record-players	0	0	0	0	0.00%	0.0176795	0.107818329
26	400211	Styrene-butadiene rubber (SBR/XSBR) latex	0	0	0	0	0.00%	0.0175891	0.920538772
27	731812	Screws, wood, iron or steel, except coach screws	0	0	0	0	0.00%	0.0175882	0.524316638
28	680410	Stones for milling, grinding or pulping	0	0	0	0	0.00%	0.0175779	0.504040464
29	441019		0	0	0	0	0.00%	0.0175701	0.335798809
30	253020	Kieserite, epsomite (natural magnesium sulphates)  Apport opportunities: products currently with an RCA<0.1, sorted l	0	0	0	0	0.00%	0.0175147	3.04599557

Table 12 Rwanda's top 30 export opportunities: products currently with an RCA<0.1, sorted by density and sophistication larger than the World's average (Exports in thousands of US dollars, sophistication in standard deviations of world's average. See text for explanation for the variables density and sophistication)

RANK	Product Code (HS-6)	Product Name	RCA 2000	RCA 2005	Exports 2000	Exports 2005	Export Share 2005	Density	Sophistication
1	710812	Gold in unwrought forms non-monetary	19.4725986	63.5997611	74146.556	465258.4137	22.31%	0.0708663	-2.07336876
2	30410	Fish fillet or meat, fresh or chilled, not liver, roe	436.7338	239.780402	96804.08541	136719.9242	6.56%	0.1230575	-2.06344472
3	710813	Gold, semi-manufactured forms, non-monetary	49.4439679	35.1570794	39502.466	95192.69397	4.57%	0.1081749	-1.310540937
4	260300	Copper ores and concentrates	2.41541497	27.7521909	2185.276817	94275.94288	4.52%	0.1189498	-2.29017983
5	261690	Precious metal ores and concentrates except silver	0	355.003979	0	90838.97854	4.36%	0.1083677	-1.519140352
6	90111	Coffee, not roasted, not decaffeinated	73.3934549	46.7711456	86999.36503	89352.34938	4.29%	0.1619909	-2.9031352
7	240120	Tobacco, unmanufactured, stemmed or stripped	60.9885918	76.439935	41412.92076	84280.08254	4.04%	0.1345305	-2.276013751
8	520100	Cotton, not carded or combed	37.4650261	39.7951063	37874.56166	78252.20928	3.75%	0.0885193	-2.429388805
9	30420	Fish fillets, frozen	67.189586	42.1303116	44735.7721	67518.47816	3.24%	0.125353	-1.775608662
10	271000	Oils petroleum, bituminous, distillates, except crude	0.38001149	0.85219286	8987.884238	64032.609	3.07%	0.1163002	-1.243368812
11	80131		1234.13722	589.459961	47274.7517	56067.3194	2.69%	0.1548755	-3.802525587
12	710310	Precious, semi-precious stones unworked, partly worke	464.711618	654.792423	18508.37576	47284.97863	2.27%	0.1091191	-2.370389419
13	520300	Cotton, carded or combed	166.599705	855.640201	5632.821897	40454.75888	1.94%	0.1089218	-1.893335011
14	740311	Copper cathodes and sections of cathodes unwrought	10.1406842	6.55414422	17007.88818	33374.12896	1.60%	0.090325	-1.754826556
15	90240	Tea, black (fermented or partly) in packages > 3 kg	122.693093	89.5326783	27378.08282	32653.45045	1.57%	0.1546029	-2.479865194
16	120740	Sesamum seeds	126.668794	190.604209	10091.23366	32358.89215	1.55%	0.1477475	-2.81658201
17	710210	Diamonds, unsorted	1.20052695	41.5654244	747.6579962	20696.18501	0.99%	0.1010593	-2.348634368
18	240130	Tobacco refuse	75.185921	387.326748	1907.303394	19767.5611	0.95%	0.1230729	-1.995805582
19	401511	Rubber surgical gloves	0	99.9492095	0	19722.65043	0.95%	0.0854849	-1.590009668
20	60310	Cut flowers and flower buds for bouquets, etc., fresh	21.7065138	14.3143916	11886.20437	16932.15317	0.81%	0.136168	-1.859826784
21	90700	Cloves (whole fruit, cloves and stems)	527.587958	626.175471	10231.19119	16353.1983	0.78%	0.1228792	-2.036941698
22	30613	Shrimps and prawns, frozen	8.16974711	7.52497473	11097.55895	14470.30306	0.69%	0.1387776	-2.934308359
23	170111	Raw sugar, cane	13.4888948	10.3477091	8153.495884	13551.80301	0.65%	0.1112081	-2.82012353
24	180100	Cocoa beans, whole or broken, raw or roasted	6.82621721	14.3511386	2365.566665	13201.01638	0.63%	0.1040376	-3.842727675
25	440399	Logs, non-coniferous nes	4.97421227	19.0617854	1597.191184	12149.71153	0.58%	0.0918535	-2.445578611
26	71320	Chickpeas, dried, shelled	33.3975352	112.256483	1501.997929	10700.27543	0.51%	0.1311214	-2.25974611
27	701092		28.7634593	8.7520771	5492.255454	9906.863609	0.48%	0.076541	-0.76339557
28	30759	Octopus, frozen, dried, salted or in brine	19.8046244	45.7805119	1946.671745	9419.017134	0.45%	0.1173934	-2.299286596
29	530410	Sisal and Agave, raw	1296.09488	797.109775	6391.747565	9305.071343	0.45%	0.1396587	-2.620436292
30	100590	Maize except seed corn exports sorted in decreasing total exports volum	0.74053493	4.13470612	859.5143378	9045.028895	0.43%	0.1052306	-1.415541165

Table 13 Tanzania's top 30 exports sorted in decreasing total exports volume (Exports in thousands of US dollars, sophistication in standard deviations of world's average. See text for explanation for the variables density and sophistication)

RANK	Product Code (HS-6)	ProductName	RCA 2000	RCA 2005	Exports 2000	Exports 2005	Export Share 2005	Density	Sophistication
1	430190	Raw furskin pieces (e.g. heads, tails, paws)	962.863405	1301.69673	420.751	1130.724	0.05%	0.0754544	-0.585268793
2	520300	Cotton, carded or combed	166.599705	855.640201	5632.821897	40454.75888	1.94%	0.1089218	-1.893335011
3	530410	Sisal and Agave, raw	1296.09488	797.109775	6391.747565	9305.071343	0.45%	0.1396587	-2.620436292
4	710310	Precious, semi-precious stones unworked, partly worke	464.711618	654.792423	18508.37576	47284.97863	2.27%	0.1091191	-2.370389419
5	90700	Cloves (whole fruit, cloves and stems)	527.587958	626.175471	10231.19119	16353.1983	0.78%	0.1228792	-2.036941698
6	80131		1234.13722	589.459961	47274.7517	56067.3194	2.69%	0.1548755	-3.802525587
7	551634	Woven fabric <85% artificial staple+wool/hair, printe	0	568.639855	0	905.844	0.04%	0.0722811	-1.07224724
8	530490	Sisal and Agave, processed but not spun, tow & waste	705.185644	414.539635	1022.46142	1575.901974	0.08%	0.1008714	-1.809039054
9	120760	Safflower seeds	0.01663523	402.744977	0.059	1211.793775	0.06%	0.0917529	-0.374684571
10	240130	Tobacco refuse	75.185921	387.326748	1907.303394	19767.5611	0.95%	0.1230729	-1.995805582
11	261690	Precious metal ores and concentrates except silver	0	355.003979	0	90838.97854	4.36%	0.1083677	-1.519140352
12	560729	Twine nes, cordage, ropes and cables, of sisal	192.967422	297.709371	1082.943701	2419.428122	0.12%	0.1021022	-1.799115014
13	230610	Cotton seed oil-cake and other solid residues	45.1061178	255.319887	448.7048269	4078.127697	0.20%	0.1157456	-2.431334695
14	30410	Fish fillet or meat, fresh or chilled, not liver, roe	436.7338	239.780402	96804.08541	136719.9242	6.56%	0.1230575	-2.06344472
15	210130	Chicory & other coffee substitutes, roasted & product	93.077605	237.811046	696.616	3703.794	0.18%	0.0848482	-0.928990814
16	120740	Sesamum seeds	126.668794	190.604209	10091.23366	32358.89215	1.55%	0.1477475	-2.81658201
17	50710	Ivory, unworked or simply prepared, powder and waste	392.327647	174.737563	292.1387184	261.2474137	0.01%	0.1161991	-1.616940787
18	560721	Binder or baler twine, of sisal or agave	194.540671	172.118941	1852.944601	2357.286001	0.11%	0.0821535	-1.888587039
19	152190	Beeswax, other insect waxes and spermaceti	323.515215	167.443056	2228.906031	2196.159027	0.11%	0.0890984	-1.651888972
20	320120	Wattle tanning extract	202.931424	162.394186	1547.139411	2410.153974	0.12%	0.11337	-2.100650138
21	410310	Goat or kid hides and skins, raw, nes	54.1231436	147.445387	271.5314014	1732.190921	0.08%	0.1160154	-2.174516125
22	630491	Textile furnishing articles nes, knit or crochet	82.7063274	142.934734	1276.556	8570.336381	0.41%	0.0920472	-1.626903744
23	120730	Castor oil seeds	107.470203	126.501108	253.3946526	191.7416615	0.01%	0.1230544	-2.457526376
24	110210	Rye flour	0.05239224	112.44698	0.08351543	590.5217244	0.03%	0.0806537	0.277032929
25	71320	Chickpeas, dried, shelled	33.3975352	112.256483	1501.997929	10700.27543	0.51%	0.1311214	-2.25974611
26	60210	Cuttings and slips, not rooted	77.3215339	108.092879	2411.614859	7970.199206	0.38%	0.1167116	-1.616512691
27	71390	Leguminous vegetables dried, shelled	5.08955107	105.931788	72.95370737	6906.243021	0.33%	0.1438175	-2.597825049
28	401511	Rubber surgical gloves	0	99.9492095	0	19722.65043	0.95%	0.0854849	-1.590009668
29	50900	Sponges, natural, of animal origin	0	98.5449687	0	342.117	0.02%	0.0872049	-1.299215857
30	71339	Beans dried, shelled, nes	2.66131884	91.5519283	72.07315554	6515.029259	0.31%	0.1419105	-2.374047692

Table 14 Tanzania's top 30 exports sorted in decreasing order of RCA (Exports in thousands of US dollars, sophistication in standard deviations of world's average. See text for explanation for the variables density and sophistication)

RANK	Product Code (HS-6)	Product Name	RCA 2000	RCA 2005	Exports 2000	Exports 2005	Export Share 2005	Density	Sophistication
1	120792	Shea nuts (karite nuts)	0	0	0	0	0.00%	0.0339892	-0.997291555
2	140210	Kapok	0	0	0	0	0.00%	0.0274315	-1.73209856
3	180200	Cocoa shells, husks, skins and waste	0	0	0	0	0.00%	0.0271777	-3.338703232
4	71490	Arrowroot, salep, etc fresh or dried and sago pith	0	0	0	0	0.00%	0.0268164	-2.563694138
5	120740	Sesamum seeds	0	0	0	0	0.00%	0.0265097	-2.81658201
6	121292	Sugar cane	0	0	0	0	0.00%	0.0264891	-1.252553414
7	80131		0	0	0	0	0.00%	0.02573	-3.802525587
8	80450	Guavas, mangoes and mangosteens, fresh or dried	0.25050269	0	1.113826714	0	0.00%	0.0254722	-2.467333662
9	260500	Cobalt ores and concentrates	0	0	0	0	0.00%	0.0252754	-3.619028154
10	80119		0	0	0	0	0.00%	0.0250781	-1.982807036
11	91030	Turmeric (curcuma)	0	0	0	0	0.00%	0.0250484	-3.048765612
12	90220	Tea, green (unfermented) in packages > 3 kg	0	0	0	0	0.00%	0.0250292	-2.780154948
13	91010	Ginger	0	0	0	0	0.00%	0.0249543	-2.802026752
14	30110	Ornamental fish, live	0	0	0	0	0.00%	0.0248312	-2.539720772
15	30611	Rock lobster and other sea crawfish, frozen	0	0	0	0	0.00%	0.0247892	-2.344820423
16	71331	Urd,mung,black or green gram beans dried shelled	0	0	0	0	0.00%	0.0245613	-2.343613971
17	71339	Beans dried, shelled, nes	0	0	0	0	0.00%	0.0245212	-2.374047692
18	151190	Palm oil or fractions simply refined	0	0	0	0	0.00%	0.0243161	-2.087457004
19	30612	Lobsters (Homarus) frozen	0	0	0	0	0.00%	0.0242244	-2.507652504
20	240120	Tobacco, unmanufactured, stemmed or stripped	0	0	0	0	0.00%	0.0239559	-2.276013751
21	30559	Dried fish, other than cod, not smoked	0	0	0	0	0.00%	0.0239158	-2.497884136
22	90411	Pepper of the genus Piper, whole	0	0	0	0	0.00%	0.0238299	-2.135676159
23	30613	Shrimps and prawns, frozen	0	0	0	0	0.00%	0.0238165	-2.934308359
24	121190	Plants & parts, pharmacy, perfume, insecticide use ne	0	0	0	0	0.00%	0.0237921	-2.209191886
25	80430	Pineapples, fresh or dried	0	0	0	0	0.00%	0.023791	-2.25231281
26	71390	Leguminous vegetables dried, shelled	0	0	0	0	0.00%	0.0237862	-2.597825049
27	70820	Beans, shelled or unshelled, fresh or chilled	0	0	0	0	0.00%	0.0237429	-1.999853033
28	121299	Vegetable products nes for human consumption	0	0	0	0	0.00%	0.023661	-2.395491401
29	10120	Asses, mules and hinnies, live	0	0	0	0	0.00%	0.0236262	-2.268813957
30	30232	Tuna(yellowfin) fresh or chilled, whole	0	0	0	0	0.00%	0.0236166	-2.081891758

Table 15 Tanzania's top 30 export opportunities (products currently with an RCA<0.1, sorted by density). No sophistication filter was applied (Exports in thousands of US dollars, sophistication in standard deviations of world's average. See text for explanation for the variables density and sophistication)

RANK	Product Code (HS-6)	ProductName	RCA 2000	RCA 2005	Exports 2000	Exports 2005	Export Share 2005	Density	Sophistication
1	110210	Rye flour	0.05239224	112.44698	0.08351543	590.5217244	0.03%	0.0806537	0.277032929
2	320210	Synthetic organic tanning substances	0.86776865	22.3871588	30.578	1886.482	0.09%	0.0890657	0.353817751
3	741991	Articles of copper, cast/moulded/stamped, nfw	0	10.5712155	0	726.667	0.03%	0.0672939	0.253254152
4	711049	Iridium, osmium and ruthenium, semi-manufactured	0	8.66757642	0	51.065	0.00%	0.0596304	1.035735464
5	780420	Lead powders and flakes	0	7.78180916	0	24.023	0.00%	0.06884	0.219006487
6	844140	Machines for moulding articles in pulp, paper, board	0	7.50395876	0	242.418	0.01%	0.0569679	1.005068237
7	721810	Ingots and other primary forms, stainless steel	0	5.76438973	0	300.225	0.01%	0.0667813	0.430524737
8	591110	Textile fabric for card clothing, technical use	0	5.68087946	0	340.306	0.02%	0.0648656	0.50906086
9	490600	Plans and drawings for architectural etc use	0	4.80893872	0	209.804	0.01%	0.0715138	0.539689169
10	900669	Photographic flashlight apparatus, nes	0.00393436	4.01839769	0.04	42.657	0.00%	0.0584033	0.426438368
11	722230	Stainless steel bar or rod nes	0	3.4952899	0	420.609	0.02%	0.0639747	0.045394176
12	900640	Instant print cameras	0	3.48991315	0	69.984	0.00%	0.0524681	0.770043635
13	330690	Oral & dental hygiene preparations, except dentifrice	0.29839086	3.38757775	14.192	455.448	0.02%	0.0867139	0.016205825
14	480910	Paper, carbon or similar width >36 cm	0.00980646	3.31843476	0.040971163	35.595	0.00%	0.067856	0.083416868
15	480439	Paper, kraft, <150g/m2, uncoated, nes	0	3.30169647	0	639.005	0.03%	0.0751522	0.791176001
16	731412		0	3.1253463	0	33.506	0.00%	0.0779752	0.504585313
17	470693	Semi-chemical pulps of other fibrous material	14.9715269	2.98429841	94.5895799	46.16618875	0.00%	0.0729809	0.119221245
18	130213	Hop extract	0	2.70528821	0	86.377	0.00%	0.0609903	0.241228552
19	844520	Textile yarn spinning machines	0	2.61533373	0	417.619	0.02%	0.0515779	0.756733747
20	722219		0.0064112	2.43944397	0.198	178.81	0.01%	0.0624646	0.784871317
21	720925		0	2.27299291	0	64.12709566	0.00%	0.079965	0.438580722
22	481710	Envelopes of paper	0.2340319	2.01632988	18.58786244	340.5232857	0.02%	0.0742006	0.388804854
23	720917		0	2.00173864	0	2964.375104	0.14%	0.0785711	0.076217074
24	430180	Raw furskins of other animals, whole	15.6553079	1.93144846	154.634	65.8455557	0.00%	0.0753825	0.022354838
25	846299	Metal shaping presses, nes	0	1.86268671	0	525.306	0.03%	0.0641725	0.803668615
26	210330	Mustard flour or meal and prepared mustard	3.83692276	1.79706555	61.78465001	64.128	0.00%	0.086364	0.260103685
27	283220	Sulphites of metals other than sodium	0	1.75439597	0	16.757	0.00%	0.0732321	0.32622503
28	470620		0	1.5309694	0	24.29	0.00%	0.0738672	0.014065346
29	320490	Synthetic organic products used as luminophores	0.00188432	1.34930638	0.066	78.703	0.00%	0.0630434	0.43807479
30	230330	Brewing or distilling dregs and waste		1.21061754	0	50.29	0.00%	0.0782295	0.399662921

Table 16 Tanzania's top 30 export opportunities: products currently with an RCA<0.1, sorted by density and sophistication larger than the World's average (Exports in thousands of US dollars, sophistication in standard deviations of world's average. See text for explanation for the variables density and sophistication)

RANK	Product Code (HS-6)	ProductName	RCA 2000	RCA 2005	Exports 2000	Exports 2005	Export Share 2005	Density	Sophistication
1	740311	Copper cathodes and sections of cathodes unwrought	146.87	179.74	218274.66	1160623.22	43.90%	0.0449	-1.7548
2	740919	Plate, sheet, strip, refined copper, flat, t > 0.15mm	623.48	754.25	49565.74	188332.05	7.12%	0.0339	-0.1000
3	740911	Plate, sheet, strip, refined copper, coil, t > 0.15mm	0.42	284.05	59.47	146676.20	5.55%	0.0254	0.4970
4	810590	Cobalt, articles thereof, nes	1665.33	1018.91	44084.37	146580.67	5.54%	0.0316	-0.9089
5	520100	Cotton, not carded or combed	16.82	45.36	15064.99	113100.81	4.28%	0.0427	-2.4294
6	260300	Copper ores and concentrates	21.33	24.61	17099.50	105992.60	4.01%	0.0563	-2.2902
7	810510	Cobalt, unwrought, matte, waste or scrap, powders	494.40	230.00	86488.35	101319.13	3.83%	0.0410	-1.3302
8	240110	Tobacco, unmanufactured, not stemmed or stripped	41.76	134.43	9192.46	68413.66	2.59%	0.0485	-2.4344
9	740811	Wire of refined copper > 6mm wide	24.73	26.77	11622.02	61706.57	2.33%	0.0350	-0.2326
10	170111	Raw sugar, cane	38.29	26.76	20508.14	44446.28	1.68%	0.0490	-2.8201
11	261800	Granulated slag (slag sand) from iron, steel industry	0.00	409.21	0.00	36992.24	1.40%	0.0430	0.3723
12	240120	Tobacco, unmanufactured, stemmed or stripped	18.71	22.19	11255.32	31030.37	1.17%	0.0638	-2.2760
13	710310	Precious, semi-precious stones unworked, partly worke	408.77	272.34	14425.79	24939.10	0.94%	0.0524	-2.3704
14	420229	Handbags, of vulcanised fibre or paperboard	0.00	268.61	0.09	22599.98	0.85%	0.0367	-1.0807
15	60310	Cut flowers and flower buds for bouquets, etc., fresh	35.16	11.26	17059.02	16895.66	0.64%	0.0623	-1.8598
16	740200	Unrefined copper, copper anodes, electrolytic refinin	70.12	18.14	13645.10	16849.42	0.64%	0.0507	-1.1023
17	71090	Frozen vegetable mixtures, uncooked, boiled or steame	10.47	124.39	430.46	15878.16	0.60%	0.0426	-0.7065
18	490700	Documents of title (bonds etc), unused stamps etc	11.48	39.77	1576.59	15686.61	0.59%	0.0369	-1.1621
19	854459	Electric conductors, 80-1,000 volts, no connectors	5.20	6.96	3317.57	15652.76	0.59%	0.0347	-0.1284
20	252329	Portland cement, other than white cement	16.47	11.03	6556.89	14680.22	0.56%	0.0482	-1.3493
21	440710	Lumber, coniferous (softwood) thickness < 6 mm	0.05	2.50	107.61	14247.60	0.54%	0.0441	-0.3679
22	90111	Coffee, not roasted, not decaffeinated	8.70	5.73	9134.40	13884.54	0.53%	0.0742	-2.9031
23	210690	Food preparations nes	0.10	3.04	108.71	13116.36	0.50%	0.0393	-0.4971
24	750210	Nickel unwrought, not alloyed	0.93	4.63	811.15	12475.47	0.47%	0.0480	-0.2976
25	100510	Maize (corn) seed	24.16	21.95	3143.33	9733.24	0.37%	0.0466	-0.6923
26	740710	Bars, rods & profiles of refined copper	20.06	21.93	1930.38	8816.52	0.33%	0.0339	-0.1562
27	520532	Cotton yarn >85% multiple uncomb 714-232 dtex,not ret	147.85	79.16	10293.31	8813.72	0.33%	0.0459	-1.8199
28	170199	Refined sugar, in solid form, nes, pure sucrose	0.59	3.89	322.43	8539.35	0.32%	0.0488	-1.0253
29	740819	Wire of refined copper < 6mm wide	14.24	19.32	2003.39	8165.84	0.31%	0.0375	-0.0389
30	520512	Cotton yarn >85% single uncombed 714-232 dtex,not ret	64.70	16.55	11222.85	7680.89	0.29%	0.0471	-1.7607

Table 17 Zambia's top 30 exports sorted in decreasing total exports volume (Exports in thousands of US dollars, sophistication in standard deviations of world's average. See text for explanation for the variables density and sophistication)

RANK	Product Code (HS-6)	ProductName	RCA 2000	RCA 2005	Exports 2000	Exports 2005	Export Share 2005	Density	Sophistication
1	810590	Cobalt, articles thereof, nes	1665.33	1018.91	44084.37	146580.67	5.54%	0.0316	-0.9089
2	740919	Plate, sheet, strip, refined copper, flat, t > 0.15mm	623.48	754.25	49565.74	188332.05	7.12%	0.0339	-0.1000
3	261800	Granulated slag (slag sand) from iron, steel industry	0.00	409.21	0.00	36992.24	1.40%	0.0430	0.3723
4	740911	Plate, sheet, strip, refined copper, coil, t > 0.15mm	0.42	284.05	59.47	146676.20	5.55%	0.0254	0.4970
5	710310	Precious, semi-precious stones unworked, partly worke	408.77	272.34	14425.79	24939.10	0.94%	0.0524	-2.3704
6	420229	Handbags, of vulcanised fibre or paperboard	0.00	268.61	0.09	22599.98	0.85%	0.0367	-1.0807
7	252230	Hydraulic lime	307.12	261.47	708.09	1552.03	0.06%	0.0411	-0.7093
8	810510	Cobalt, unwrought, matte, waste or scrap, powders	494.40	230.00	86488.35	101319.13	3.83%	0.0410	-1.3302
9	520533	Cotton yarn >85% multiple uncomb 232-192 dtex,not ret	297.24	220.47	3786.79	4511.70	0.17%	0.0458	-1.0900
10	60240	Roses	567.38	179.86	7224.76	7482.75	0.28%	0.0503	-1.2957
11	740311	Copper cathodes and sections of cathodes unwrought	146.87	179.74	218274.66	1160623.22	43.90%	0.0449	-1.7548
12	240110	Tobacco, unmanufactured, not stemmed or stripped	41.76	134.43	9192.46	68413.66	2.59%	0.0485	-2.4344
13	71090	Frozen vegetable mixtures, uncooked, boiled or steame	10.47	124.39	430.46	15878.16	0.60%	0.0426	-0.7065
14	420340	Clothing accessories nes, of leather or composition	0.00	122.34	0.01	3767.95	0.14%	0.0366	-1.0201
15	70810	Peas, shelled or unshelled, fresh or chilled	87.07	120.42	1540.02	7338.21	0.28%	0.0523	-1.7177
16	120720	Cotton seeds	47.98	115.77	1334.91	7467.00	0.28%	0.0623	-2.0223
17	410320	Reptile skins, raw	52.45	87.19	655.74	3348.78	0.13%	0.0577	-2.1215
18	520532	Cotton yarn >85% multiple uncomb 714-232 dtex,not ret	147.85	79.16	10293.31	8813.72	0.33%	0.0459	-1.8199
19	262030	Ash or residues containing mainly copper	8.56	48.18	119.63	2744.05	0.10%	0.0380	-0.9806
20	240130	Tobacco refuse	8.84	47.81	198.61	3094.24	0.12%	0.0580	-1.9958
21	520100	Cotton, not carded or combed	16.82	45.36	15064.99	113100.81	4.28%	0.0427	-2.4294
22	740120	Cement copper (precipitated copper)	10.65	42.38	27.14	450.09	0.02%	0.0336	-1.1460
23	490700	Documents of title (bonds etc), unused stamps etc	11.48	39.77	1576.59	15686.61	0.59%	0.0369	-1.1621
24	790310	Zinc dust	0.74	39.15	10.97	1611.28	0.06%	0.0399	-0.7469
25	260500	Cobalt ores and concentrates	1319.40	34.09	25389.66	3778.67	0.14%	0.0656	-3.6190
26	846019	Surface grinding machines accurate to 0.01mm nes	0.00	33.40	0.00	2152.46	0.08%	0.0280	0.0814
27	310229	Ammonium sulphate-nitrate mix, double salts, pack>10k	9.03	28.93	65.30	1108.63	0.04%	0.0445	-0.7019
28	410729	Reptile leather, other than vegetable pre-tanned	12.79	27.63	182.67	1339.72	0.05%	0.0372	-1.8625
29	740811	Wire of refined copper > 6mm wide	24.73	26.77	11622.02	61706.57	2.33%	0.0350	-0.2326
30	170111	Raw sugar, cane	38.29	26.76	20508.14	44446.28	1.68%	0.0490	-2.8201

Table 18 Zambia's top 30 exports sorted in decreasing order of RCA (Exports in thousands of US dollars, sophistication in standard deviations of world's average. See text for explanation for the variables density and sophistication)

RANK	Product Code (HS-6)	ProductName	RCA 2000	RCA 2005	Exports 2000	Exports 2005	Export Share 2005	Density	Sophistication
1	120740	Sesamum seeds	0.00	0.00	0.00	0.00	0.00%	0.0640043	-2.81658201
2	80131		0.01	0.00	0.28	0.00	0.00%	0.0609461	-3.802525587
3	30611	Rock lobster and other sea crawfish, frozen	0.00	0.00	0.00	0.00	0.00%	0.0589579	-2.344820423
4	260600	Aluminium ores and concentrates	0.24	0.00	29.64	0.00	0.00%	0.0587167	-2.091582291
5	30612	Lobsters (Homarus) frozen	0.00	0.00	0.00	0.00	0.00%	0.0579248	-2.507652504
6	130214	Pyrethrum, roots containing rotenone, extracts	0.00	0.00	0.00	0.00	0.00%	0.0579144	-2.639856275
7	180200	Cocoa shells, husks, skins and waste	0.00	0.00	0.00	0.00	0.00%	0.0578394	-3.338703232
8	80450	Guavas, mangoes and mangosteens, fresh or dried	0.09	0.02	5.69	5.53	0.00%	0.0570	-2.4673
9	30613	Shrimps and prawns, frozen	0.00	0.00	0.00	1.25	0.00%	0.0561089	-2.934308359
10	91030	Turmeric (curcuma)	0.00	0.00	0.00	0.00	0.00%	0.0555379	-3.048765612
11	120792	Shea nuts (karite nuts)	0.00	0.00	0.00	0.00	0.00%	0.0551498	-0.997291555
12	271000	Oils petroleum, bituminous, distillates, except crude	0.06	0.07	1311.85	6809.32	0.26%	0.0545	-1.2434
13	10420	Goats, live	0.01	0.00	0.08	0.10	0.00%	0.0545201	-2.099132344
14	261610	Silver ores and concentrates	0.20	0.00	7.24	0.00	0.00%	0.0543416	-1.716492522
15	81090	Fruits, fresh nes	1.89	0.10	137.96	23.72	0.00%	0.0543	-1.6492
16	121190	Plants & parts, pharmacy, perfume, insecticide use ne	0.00	0.00	0.00	0.00	0.00%	0.05416	-2.209191886
17	90220	Tea, green (unfermented) in packages > 3 kg	0.93	0.02	26.46	1.22	0.00%	0.0540222	-2.780154948
18	71490	Arrowroot, salep, etc fresh or dried and sago pith	0.00	0.02	0.00	0.98	0.00%	0.0537441	-2.563694138
19	90411	Pepper of the genus Piper, whole	0.48	0.00	57.75	0.00	0.00%	0.0535223	-2.135676159
20	80590	Citrus fruits, fresh or dried, nes	0.16	0.01	0.98	0.06	0.00%	0.0534618	-1.673994283
21	151311	Coconut (copra) oil crude	0.00	0.00	0.00	0.00	0.00%	0.0532363	-3.20474816
22	80132		0.00	0.00	0.00	0.00	0.00%	0.052865	-2.936215331
23	261000	Chromium ores and concentrates	0.00	0.00	0.00	0.00	0.00%	0.0526065	-1.881465082
24	70310	Onions and shallots, fresh or chilled	0.05	0.00	4.91	0.16	0.00%	0.0525118	-1.698551416
25	71332	Beans, small red (Adzuki) dried, shelled	0.00	0.00	0.00	0.04	0.00%	0.0524677	-2.34505393
26	30621	Rock lobster and other sea crawfish not frozen	0.00	0.00	0.00	0.00	0.00%	0.0522595	-2.238847251
27	410520	Sheep or lamb skin leather, nes	0.00	0.00	0.00	0.00	0.00%	0.0521354	-1.446402982
28	30379	Fish nes, frozen, whole	0.00	0.00	0.00	0.16	0.00%	0.0520813	-2.110768767
29	71310	Peas dried, shelled	0.00	0.00	0.00	0.01	0.00%	0.0518357	-1.891972888
30	261100	Tungsten ores and concentrates	0.00	0.00	0.00	0.00	0.00%	0.0518145	-2.542717443

Table 19 Zambia's top 30 export opportunities: products currently with an RCA<0.1, sorted by density and sophistication larger than the World's average (Exports in thousands of US dollars, sophistication in standard deviations of world's average. See text for explanation for the variables density and sophistication)

RANK	Product Code (HS-6)	ProductName	RCA 2000	RCA 2005	Exports 2000	Exports 2005	Export Share 2005	Density	Sophistication
1	230620	Linseed oil-cake and other solid residues	0.00	0.00	0.00	0.00	0.00%	0.0476736	0.271428765
2	440392	Logs, Beech (Fagus spp)	0.00	0.00	0.00	0.00	0.00%	0.0440978	0.226284116
3	210420	Homogenised composite food preparations	0.69	0.07	12.84	4.94	0.00%	0.0432	0.1135
4	720441	Waste from the mechanical working of iron or steel ne	0.04	0.01	3.06	3.14	0.00%	0.0430	0.3433
5	310420	Potassium chloride, in packs >10 kg	0.00	0.00	0.00	0.00	0.00%	0.0420678	0.116769423
6	252330	Aluminous cement	0.54	0.09	12.70	6.01	0.00%	0.0418	0.1379
7	470200	Chemical wood pulp, dissolving grades	0.00	0.00	0.00	0.00	0.00%	0.0413235	0.987360637
8	710900	Base metals or silver, clad with gold, semi-manuf	349.87	0.00	1455.64	0.00	0.00%	0.0412288	0.200754038
9	721050	Flat rolled iron or non-alloy steel, coated chromium/oxides, w> 600 mm	0.00	0.00	0.00	0.00	0.00%	0.0410204	0.532333705
10	260120	Roasted iron pyrites	0.00	0.00	0.00	0.00	0.00%	0.0407831	0.33860089
11	810600	Bismuth, articles thereof, waste or scrap	0.00	0.00	0.00	0.00	0.00%	0.0397322	0.150939253
12	320210	Synthetic organic tanning substances	0.45	0.00	14.09	0.00	0.00%	0.0393211	0.353817751
13	731413		0.00	0.00	0.00	0.00	0.00%	0.0390303	0.685124993
14	740313	Billets, copper, unwrought	0.00	0.01	0.00	1.76	0.00%	0.0387	0.8747
15	721491		0.00	0.00	0.00	0.06	0.00%	0.0387035	0.60429272
16	310240	Ammonium nitrate limestone etc mixes, pack >10 kg	0.00	0.01	0.00	3.30	0.00%	0.0386	0.4717
17	360690	Pyrophoric alloys, firelighters, etc	0.00	0.00	0.00	0.00	0.00%	0.0385066	0.321399222
18	720712	Semi-finished bars, iron or non-alloy steel <0.25%C, rectangular, nes	0.00	0.00	0.00	0.00	0.00%	0.0385029	0.357865202
19	482190	Paper labels of all kinds, not printed	0.00	0.06	0.06	11.32	0.00%	0.0384	0.1183
20	281830	Aluminium hydroxide	0.00	0.00	0.00	0.00	0.00%	0.0383547	0.000560869
21	780411	Lead foil of a thickness <2mm	0.00	0.00	0.00	0.00	0.00%	0.0383515	0.458350965
22	210220	Yeasts, inactive, dead unicellular organisms nes	0.00	0.00	0.00	0.02	0.00%	0.0383332	0.439865009
23	760429	Bars, rods and other profiles, aluminium alloyed	0.00	0.00	0.00	3.13	0.00%	0.0382	0.0315
24	210330	Mustard flour or meal and prepared mustard	0.00	0.00	0.00	0.00	0.00%	0.0380779	0.260103685
25	310250	Sodium nitrate, in packs >10 kg	0.07	0.00	0.61	0.00	0.00%	0.038069	0.134905119
26	281512	Sodium hydroxide (caustic soda) in aqueous solution	0.00	0.00	0.00	0.00	0.00%	0.038004	0.057575448
27	310221	Ammonium sulphate, in packs >10 kg	0.00	0.00	0.00	0.00	0.00%	0.0379474	0.147047473
28	150100	Lard, other pig fat and poultry fat, rendered	0.00	0.00	0.00	0.00	0.00%	0.0379043	0.674889611
29	720915		0.00	0.00	0.00	0.00	0.00%	0.0378411	0.436946174
30	730719	Pipe fittings of malleable iron or steel, cast	0.00	0.01	0.00	4.96	0.00%	0.0378	0.4623

Table 20 Zambia's top 30 export opportunities: products currently with an RCA<0.1, sorted by density and sophistication larger than the World's average (Exports in thousands of US dollars, sophistication in standard deviations of world's average. See text for explanation for the variables density and sophistication)

Table 21 ranking of Products not currently being significantly exported (rca<0.5) which see the largest increases in density after comparing with the productive structure of the combined region.

	Kenya		Mozambique		Rwanda
HS-6 code	Product Name	HS-6 code	Product Name	HS-6 code	Product Name
260500	Cobalt ores and concentrates	130214	Pyrethrum, roots containing rotenone, extracts	130214	Pyrethrum, roots containing rotenone, extracts
846911	N/A	260500	Cobalt ores and concentrates	260500	Cobalt ores and concentrates
180100	Cocoa beans, whole or broken, raw or roasted	320120	Wattle tanning extract	440349	N/A
440349	N/A	90111	Coffee, not roasted, not decaffeinated	170111	Raw sugar, cane
710210	Diamonds, unsorted	180100	Cocoa beans, whole or broken, raw or roasted	180100	Cocoa beans, whole or broken, raw or roasted
230650	Coconut or copra oil-cake and other solid residues	846911	N/A	80131	N/A
440729	N/A	260900	Tin ores and concentrates	530310	Jute and other textile bast fibres, raw or retted
90300	Mate	60310	Cut flowers and flower buds for bouquets, etc., fresh	846911	N/A
260300	Copper ores and concentrates	442010	Statuettes and other ornaments of wood	120740	Sesamum seeds
630510	Sacks & bags, packing, of jute or other bast fibres	410612	Goat or kid skin leather, otherwise pre-tanned	440724	N/A
180200	Cocoa shells, husks, skins and waste	71320	Chickpeas, dried, shelled	151311	Coconut (copra) oil crude
120720	Cotton seeds	90220	Tea, green (unfermented) in packages > 3 kg	240110	Tobacco, unmanufactured, not stemmed or stripped
91020	Saffron	91030	Turmeric (curcuma)	30611	Rock lobster and other sea crawfish, frozen
100820	Millet	70820	Beans, shelled or unshelled, fresh or chilled	71390	Leguminous vegetables dried, shelled
230610	Cotton seed oil-cake and other solid residues	410512	Sheep or lamb skin leather, otherwise pre-tanned	71339	Beans dried, shelled, nes
140420	Cotton linters	151110	Palm oil, crude	30612	Lobsters (Homarus) frozen
440399	Logs, non-coniferous nes	261100	Tungsten ores and concentrates	530410	Sisal and Agave, raw
270900	Petroleum oils, oils from bituminous minerals, crude	80450	Guavas, mangoes and mangosteens, fresh or dried	10420	Goats, live
251020	Natural calcium phosphates, ground	271490	Bitumen and asphalt, asphaltites and asphaltic rocks	520100	Cotton, not carded or combed
280522	Strontium and barium	160414	Tuna, skipjack, bonito, prepared/preserved, not mince	240120	Tobacco, unmanufactured, stemmed or stripped
710812	Gold in unwrought forms non-monetary	30110	Ornamental fish, live	71331	Urd,mung,black or green gram beans dried shelled
50790	Whalebone, horns, etc unworked or simply prepared nes	70990	Vegetables, fresh or chilled nes	440729	N/A
50710	Ivory, unworked or simply prepared, powder and waste	90700	Cloves (whole fruit, cloves and stems)	71320	Chickpeas, dried, shelled
740311	Copper cathodes and sections of cathodes unwrought	630510	Sacks & bags, packing, of jute or other bast fibres	170310	Cane molasses
441850	Shingles and shakes, of wood	90190	N/A	91030	Turmeric (curcuma)
970500	Collections and collectors pieces	410229	Sheep or lamb skins, raw, except pickled, no wool	90220	Tea, green (unfermented) in packages > 3 kg
151229	Cotton-seed or fractions simply refined	60210	Cuttings and slips, not rooted	70820	Beans, shelled or unshelled, fresh or chilled
260200	Manganese ores, concentrates, iron ores >20% Manganes	80430	Pineapples, fresh or dried	30613	Shrimps and prawns, frozen
410320	Reptile skins, raw	90830	Cardamoms	151110	Palm oil, crude
91010	Ginger	30410	Fish fillet or meat, fresh or chilled, not liver, roe	30559	Dried fish, other than cod, not smoked
750511	Bars, rods and profiles, nickel, not alloyed	140410	Raw vegetable materials for dyeing or tanning	80450	Guavas, mangoes and mangosteens, fresh or dried
170191	Refined sugar, in solid form, flavoured or coloured	90112	Coffee, not roasted, decaffeinated	271490	Bitumen and asphalt, asphaltites and asphaltic rocks
110100	Wheat or meslin flour	640220	Footwear, rubber, plastic, straps fix to sole by plug	30110	Ornamental fish, live
440799	Lumber, non-coniferous nes	71490	Arrowroot, salep, etc fresh or dried and sago pith	270900	Petroleum oils, oils from bituminous minerals, crude
120210	Ground-nuts in shell not roasted or cooked	81090	Fruits, fresh nes	30621	Rock lobster and other sea crawfish not frozen
71490	Arrowroot, salep, etc fresh or dried and sago pith	121190	Plants & parts, pharmacy, perfume, insecticide use ne	70990	Vegetables, fresh or chilled nes
80119	N/A	270900	Petroleum oils, oils from bituminous minerals, crude	160414	Tuna, skipjack, bonito, prepared/preserved, not mince
261210	Uranium ores and concentrates	60390	Cut flowers and flower buds for bouquets, dried, etc.	71332	Beans, small red (Adzuki) dried, shelled
230230	Wheat bran, sharps, other residues	410310	Goat or kid hides and skins, raw, nes	30410	Fish fillet or meat, fresh or chilled, not liver, roe
271111	Natural gas, liquefied	121299	Vegetable products nes for human consumption	230650	Coconut or copra oil-cake and other solid residues
90920	Coriander seeds	80720	Papaws (papayas), fresh	240130	Tobacco refuse
30490	Fish meat & mince, except liver, roe & fillets, froze	30379	Fish nes, frozen, whole	71490	Arrowroot, salep, etc fresh or dried and sago pith
120220	Ground-nuts shelled, not roasted or cooked	70890	Legumes except peas & beans, fresh or chilled	90700	Cloves (whole fruit, cloves and stems)
120799	Oil seeds and oleaginous fruits, nes	410429	Bovine and equine leather, tanned or retanned, nes	60210	Cuttings and slips, not rooted
30219	Salmonidae, not trout or salmon,fresh or chilled whol	240290	Cigars, cheroots, cigarettes, with tobacco substitute	90190	N/A
261690	Precious metal ores and concentrates except silver	610343	Mens, boys trousers, shorts, of synthetic fibres, kni	410229	Sheep or lamb skins, raw, except pickled, no wool
250621	Quartzite, crude or roughly trimmed	610462	Womens, girls trousers & shorts, of cotton, knit	100700	Grain sorghum
30549	Smoked fish & fillets other than herrings or salmon	340119	Soaps for purposes other than toilet soap, solid	30379	Fish nes, frozen, whole

110620	Flour or meal of sago, starchy roots or tubers	80119	N/A	10600	Animals, live, except farm animals
90411	Pepper of the genus Piper, whole	410790	Leather, of animals nes	80430	Pineapples, fresh or dried
100610	Rice in the husk (paddy or rough)	611020	Pullovers, cardigans etc of cotton, knit	151190	Palm oil or fractions simply refined
630533	N/A	80590	Citrus fruits, fresh or dried, nes	121190	Plants & parts, pharmacy, perfume, insecticide use ne
230120	Flour or meal, pellet, fish, etc, for animal feed	510111	Greasy shorn wool, not carded or combed	140410	Raw vegetable materials for dyeing or tanning
110610	Flour or meal of dried legumes	610610	Womens, girls blouses & shirts, of cotton, knit	71333	Kidney beans and white pea beans dried shelled
252400	Asbestos	410210	Sheep or lamb skins, raw, wool on, except Persian etc	70890	Legumes except peas & beans, fresh or chilled
271112	Propane, liquefied	130190	Natural gum, resin, gum-resin, balsam, not gum arabic	90830	Cardamoms
710813	Gold, semi-manufactured forms, non-monetary	30420	Fish fillets, frozen	80132	N/A
230220	Rice bran, sharps, other residues	610220	Womens, girls overcoats, etc, of cotton, knit	80720	Papaws (papayas), fresh
200891	Palm hearts, otherwise prepared or preserved	90300	Mate	410429	Bovine and equine leather, tanned or retanned, nes
80300	Bananas, including plantains, fresh or dried	611130	Babies garments, accessories of synthetic fibres, kni	440399	Logs, non-coniferous nes
260111	Iron ore, concentrate, not iron pyrites, unagglomerate	630190	Blankets (except electric) & travel rugs, material ne	610510	Mens, boys shirts, of cotton, knit
520210	Cotton yarn waste (including thread waste)	611420	Garments nes, of cotton, knit	80119	N/A
842920	Graders and levellers, self-propelled	200820	Pineapples, otherwise prepared or preserved	560721	Binder or baler twine, of sisal or agave
710229	Diamonds industrial, worked	260300	Copper ores and concentrates	340119	Soaps for purposes other than toilet soap, solid
250629	Quartzite, slabs etc.	610452	Womens, girls skirts, of cotton, knit	260300	Copper ores and concentrates
760110	Aluminium unwrought, not alloyed	610463	Womens, girls trousers, shorts, synthetic fibres, kni	90300	Mate
30749	Cuttle fish, squid, frozen, dried, salted or in brine	60240	Roses	30269	Fish nes, fresh or chilled, whole
521051	Plain weave cotton, <85% +manmade fibre, <200g print	91010	Ginger	60390	Cut flowers and flower buds for bouquets, dried, etc.
230810	Acorns and horse-chestnuts for animal feed	252329	Portland cement, other than white cement	121299	Vegetable products nes for human consumption
30329	Salmonidae, nes,frozen, whole	610910	T-shirts, singlets and other vests, of cotton, knit	230610	Cotton seed oil-cake and other solid residues
30375	Dogfish and other sharks, frozen, whole	120999	Seed, fruits and spores for sowing, nes	240290	Cigars, cheroots, cigarettes, with tobacco substitute
100620	Rice, husked (brown)	220710	Undenatured ethyl alcohol > 80% by volume	630533	N/A
90820	Mace	252010	Gypsum, anhydride	80590	Citrus fruits, fresh or dried, nes
71420	Sweet potatoes, fresh or dried	460290	Basketwork and wickerwork products, non-vegetable	510111	Greasy shorn wool, not carded or combed
100590	Maize except seed corn	251020	Natural calcium phosphates, ground	50800	Coral,seashell,cuttle bone,etc, unworked,powder,waste
360500	Matches	70810	Peas, shelled or unshelled, fresh or chilled	610462	Womens, girls trousers & shorts, of cotton, knit
870520	Mobile drilling derricks	620462	Womens, girls trousers & shorts, of cotton, not knit	610343	Mens, boys trousers, shorts, of synthetic fibres, kni
721420	Bar/rod, iron or non-alloy steel, indented or twisted, nes	460210	Basketwork, wickerwork products of vegetable material	30420	Fish fillets, frozen
400129	Natural rubber in other forms	610230	Womens, girls overcoats, etc, manmade fibres, knit	110100	Wheat or meslin flour
400122	Technically specified natural rubber (TSNR)	620791	Mens, boys dressing gowns, etc cotton, not knit	90420	Capsicum or Pimenta, dried, crushed or ground
81290	Fruits and nuts, provisionally preserved nes	610520	Mens, boys shirts, of manmade fibres, knit	120720	Cotton seeds
320110	Quebracho tanning extract	410110	Bovine skins, whole, raw	30799	Aquatic invertebrates nes, frozen or preserved
440690	Ties, railway or tramway, impregnated wood	410129	Hide sections, bovine, nes, fresh or wet-salted	91010	Ginger
440310	Poles, treated or painted with preservatives	70310	Onions and shallots, fresh or chilled	611020	Pullovers, cardigans etc of cotton, knit
20442	Sheep cuts, bone in, frozen	611120	Babies garments, accessories of cotton, knit	130190	Natural gum, resin, gum-resin, balsam, not gum arabic
30232	Tuna(yellowfin) fresh or chilled, whole	620343	Mens, boys trousers shorts, synthetic fibre, not knit	610610	Womens, girls blouses & shirts, of cotton, knit
71410	Manioc (cassava), fresh or dried	620530	Mens, boys shirts, of manmade fibres, not knit	610220	Womens, girls overcoats, etc, of cotton, knit
80121	N/A	620463	Womens, girls trousers, shorts, synth fibres, not kni	120999	Seed, fruits and spores for sowing, nes
410221	Sheep or lamb skins, pickled, without wool	520532	Cotton yarn >85% multiple uncomb 714-232 dtex,not ret	220710	Undenatured ethyl alcohol > 80% by volume
780200	Lead waste or scrap	140490	Vegetable products nes	71310	Peas dried, shelled
630590	Sacks & bags, packing, of materials nes	620920	Babies garments, accessories of cotton, not knit	611130	Babies garments, accessories of synthetic fibres, kni
220190	Ice, snow and potable water not sweetened or flavoure	80300	Bananas, including plantains, fresh or dried	610463	Womens, girls trousers, shorts, synthetic fibres, kni
30530	Fish fillets, dried, salted or in brine, not smoked	410121	Bovine hides, whole, fresh or wet-salted	50790	Whalebone, horns, etc unworked or simply prepared nes
520291	Garnetted stock of cotton	30339	Flatfish except halibut, plaice or sole, frozen, whol	60240	Roses
90412	Pepper of the genus Piper, crushed or ground	610342	Mens, boys trousers & shorts, of cotton, knit	30619	Crustaceans nes, frozen,
310210	Urea, including aqueous solution in packs >10 kg	30232	Tuna(yellowfin) fresh or chilled, whole	610452	Womens, girls skirts, of cotton, knit
120890	Flour or meal of oil seed, fruit, except mustard, soy	520522	Cotton yarn >85% single combed 714-232 dtex,not retai	610910	T-shirts, singlets and other vests, of cotton, knit
110319	Cereal groats or meal except wheat, maize, rice, oats	30549	Smoked fish & fillets other than herrings or salmon	611420	Garments nes, of cotton, knit
520513	Cotton yarn >85% single uncombed 232-192 dtex,not ret	70960	Peppers (Capsicum, Pimenta) fresh or chilled	252010	Gypsum, anhydride
30231	Tuna(albacore,longfin) fresh or chilled, whole	410390	Raw hide/skins except bovine/equine/sheep/goat/reptil	30759	Octopus, frozen, dried, salted or in brine
		620711	Mens, boys underpants or briefs, of cotton, not knit	30339	Flatfish except halibut, plaice or sole, frozen, whol
152190	Beeswax, other insect waxes and spermaceti	020/11			riacion except named, planet or sole, mozern, who
152190 80111	Beeswax, other insect waxes and spermaceti N/A	610130	Mens, boys overcoats, etc, of manmade fibres, knit	520299	Cotton waste, except garnetted stock
			· • • • • • • • • • • • • • • • • • • •		· · · · · · · · · · · · · · · · · · ·
80111	N/A	610130	Mens, boys overcoats, etc, of manmade fibres, knit	520299	Cotton waste, except garnetted stock
80111 560811	N/A Made up fishing nets, of manmade textile materials	610130 611030	Mens, boys overcoats, etc, of manmade fibres, knit Pullovers, cardigans etc of manmade fibres, knit	520299 30375	Cotton waste, except garnetted stock Dogfish and other sharks, frozen, whole

960110	Worked ivory, articles of ivory	610120	Mens, boys overcoats, etc, of cotton, knit	30569	Fish nes, salted or in brine, not dried or smoked
854810	N/A	120210	· •	30232	
	·		Ground-nuts in shell not roasted or cooked		Tuna(yellowfin) fresh or chilled, whole
401511	Rubber surgical gloves	330129	Essential oils, nes	70810 251020	Peas, shelled or unshelled, fresh or chilled
520523	Cotton yarn >85% single combed 232-192 dtex,not retai	180200	Cocoa shells, husks, skins and waste		Natural calcium phosphates, ground
260112	Iron ore, concentrate, not iron pyrites, agglomerated	120799	Oil seeds and oleaginous fruits, nes	200820	Pineapples, otherwise prepared or preserved
80520	Mandarin, clementine & citrus hybrids, fresh or dried	560710	Twine, cordage, ropes and cables, of jute, bast fibre	610230	Womens, girls overcoats, etc, manmade fibres, knit
40229	Milk and cream powder sweetened < 1.5% fat	520512	Cotton yarn >85% single uncombed 714-232 dtex,not ret	180200	Cocoa shells, husks, skins and waste
81400	Peel of citrus fruit or melons	91099	Spices nes	30549	Smoked fish & fillets other than herrings or salmon
30342	Tunas(yellowfin) frozen, whole	610990	T-shirts, singlets etc, of material nes, knit	120799	Oil seeds and oleaginous fruits, nes
40900	Honey, natural	170410	Chewing gum containing sugar, except medicinal	620343	Mens, boys trousers shorts, synthetic fibre, not knit
110313	Maize (corn) groats or meal	610891	Womens, girls bathrobe, dressing gowns, of knit cotto	620462	Womens, girls trousers & shorts, of cotton, not knit
100830	Canary seed	90210	Tea, green (unfermented) in packages < 3 kg	120210	Ground-nuts in shell not roasted or cooked
80510	Oranges, fresh or dried	620640	Womens, girls blouses, shirts, manmade fibre, not kni	761511	N/A
252310	Cement clinkers	440420	Poles, piles etc, non-coniferous, pointed, not sawn	620791	Mens, boys dressing gowns, etc cotton, not knit
20230	Bovine cuts boneless, frozen	100820	Millet	410390	Raw hide/skins except bovine/equine/sheep/goat/reptil
80410	Dates, fresh or dried	621142	Womens, girls garments nes, of cotton, not knit	560729	Twine nes, cordage, ropes and cables, of sisal
400121	Natural rubber in smoked sheets	640590	Footwear, nes	440799	Lumber, non-coniferous nes
30349	Tunas nes, frozen, whole	510129	Degreased wool nes, not carded, combed or carbonized	51000	Ambergris, civet, musk, etc for pharmaceutical use
110311	Wheat meal	440200	Wood charcoal (including shell or nut charcoal)	70960	Peppers (Capsicum, Pimenta) fresh or chilled
10599	Poultry, live except domestic fowls, > 185 grams	482020	School, etc, exercise books	140490	Vegetable products nes
530390	Jute and other bast fibres, not spun, nes, tow, waste	410422	Bovine leather, otherwise pre-tanned except whole ski	230230	Wheat bran, sharps, other residues
440831	N/A	140420	Cotton linters	610520	Mens, boys shirts, of manmade fibres, knit
30739	Mussels, frozen, dried, salted or in brine	170191	Refined sugar, in solid form, flavoured or coloured	90411	Pepper of the genus Piper, whole
230210	Maize bran, sharps, other residues	30342	Tunas(yellowfin) frozen, whole	620463	Womens, girls trousers, shorts, synth fibres, not kni
260600	Aluminium ores and concentrates	810510	Cobalt, unwrought, matte, waste or scrap, powders	440420	Poles, piles etc, non-coniferous, pointed, not sawn
261000	Chromium ores and concentrates	200940	Pineapple juice, not fermented or spirited	611120	Babies garments, accessories of cotton, knit
440920	Non-conifer wood continuously shaped along any edges	230120	Flour or meal, pellet, fish, etc, for animal feed	520532	Cotton yarn >85% multiple uncomb 714-232 dtex,not ret
30614	Crabs, frozen	740311	Copper cathodes and sections of cathodes unwrought	230120	Flour or meal, pellet, fish, etc, for animal feed
30239	Tuna nes, fresh or chilled, whole	610442	Womens, girls dresses, of cotton, knit	620530	Mens, boys shirts, of manmade fibres, not knit
440839	N/A	620799	Mens, boys dressing gowns, material nes, not knit	100820	Millet
261610	Silver ores and concentrates	30490	Fish meat & mince, except liver, roe & fillets, froze	280522	Strontium and barium
731300	Wire for fencing, including barbed wire	91020	Saffron	120220	Ground-nuts shelled, not roasted or cooked
440610	Ties, railway or tramway, wood not impregnated	110620	Flour or meal of sago, starchy roots or tubers	620920	Babies garments, accessories of cotton, not knit
551341	Woven plain >85% polyester + cotton, <170g/m2 printed	520210	Cotton yarn waste (including thread waste)	620342	Mens, boys trousers & shorts, of cotton, not knit
200190	Veg, fruit, nuts nes prepared or preserved by vinegar	340111	Soaps, for toilet use, solid	710812	Gold in unwrought forms non-monetary
100190	Wheat except durum wheat, and meslin	620590	Mens, boys shirts, of material nes, not knit	110220	Maize (corn) flour
710221	Diamonds, industrial, unworked or simply sawn, cleave	400110	Natural rubber latex, including prevulcanised	610342	Mens, boys trousers & shorts, of cotton, knit
441214	N/A	621143	Womens, girls garments nes, manmade fibres, not knit	30342	Tunas(yellowfin) frozen, whole
251690	Monumental or building stone nes, porphyry and basalt	71420	Sweet potatoes, fresh or dried	140420	Cotton linters
510121	Degreased shorn wool, not carded, combed or carbonize	710812	Gold in unwrought forms non-monetary	520522	Cotton yarn >85% single combed 714-232 dtex,not retai
200980	Single fruit, veg juice nes, not fermented or spirite	81290	Fruits and nuts, provisionally preserved nes	30490	Fish meat & mince, except liver, roe & fillets, froze
271113	Butanes, liquefied	610792	Mens, boys bathrobes, dressing gown manmade fibre kni	630590	Sacks & bags, packing, of materials nes
440110	Fuel wood	90920	Coriander seeds	170410	Chewing gum containing sugar, except medicinal
630539	Sacks & bags, packing, of other manmade yarn	620821	Womens, girls nightdress, pyjamas, of cotton, not kni	560710	Twine, cordage, ropes and cables, of jute, bast fibre

Table 22 ranking of Products not currently being significantly exported (rca<0.5) which see the largest increases in density after comparing with the productive structure of the combined region.

	Tanzania		Zambia
HS-6 code	Product Name	HS-6 code	Product Name
151311	Coconut (copra) oil crude	130214	Pyrethrum, roots containing rotenone, extracts
151110	Palm oil, crude	440349	N/A
271490	Bitumen and asphalt, asphaltites and asphaltic rocks	180100	Cocoa beans, whole or broken, raw or roasted
80430	Pineapples, fresh or dried	80131	N/A
160414	Tuna, skipjack, bonito, prepared/preserved, not mince	846911	N/A
440724	N/A	530310	Jute and other textile bast fibres, raw or retted
80450	Guavas, mangoes and mangosteens, fresh or dried	260900	Tin ores and concentrates
80720	Papaws (papayas), fresh	151311	Coconut (copra) oil crude
720430	Waste or scrap, of tinned iron or steel	120740	Sesamum seeds
200820	Pineapples, otherwise prepared or preserved	442010	Statuettes and other ornaments of wood
610343	Mens, boys trousers, shorts, of synthetic fibres, kni	30611	Rock lobster and other sea crawfish, frozen
610462	Womens, girls trousers & shorts, of cotton, knit	530410	Sisal and Agave, raw
121299	Vegetable products nes for human consumption	440724	N/A
611020	Pullovers, cardigans etc of cotton, knit	71390	Leguminous vegetables dried, shelled
610610	Womens, girls blouses & shirts, of cotton, knit	261590	Niobium, tantalum and vanadium ores and concentrates
81090	Fruits, fresh nes	10420	Goats, live
610220	Womens, girls overcoats, etc, of cotton, knit	30612	Lobsters (Homarus) frozen
611130	Babies garments, accessories of synthetic fibres, kni	410612	Goat or kid skin leather, otherwise pre-tanned
611420	Garments nes, of cotton, knit	90220	Tea, green (unfermented) in packages > 3 kg
610452	Womens, girls skirts, of cotton, knit	440729	N/A
510111	Greasy shorn wool, not carded or combed	151110	Palm oil, crude
71490	Arrowroot, salep, etc fresh or dried and sago pith	91030	Turmeric (curcuma)
610463	Womens, girls trousers, shorts, synthetic fibres, kni	230650	Coconut or copra oil-cake and other solid residues
620462	Womens, girls trousers & shorts, of cotton, not knit	90700	Cloves (whole fruit, cloves and stems)
270900	Petroleum oils, oils from bituminous minerals, crude	30621	Rock lobster and other sea crawfish not frozen
220710	Undenatured ethyl alcohol > 80% by volume	160414	Tuna, skipjack, bonito, prepared/preserved, not mince
620791	Mens, boys dressing gowns, etc cotton, not knit	30410	Fish fillet or meat, fresh or chilled, not liver, roe
610520	Mens, boys shirts, of manmade fibres, knit	30613	Shrimps and prawns, frozen
620463 610342	Womens, girls trousers, shorts, synth fibres, not kni	261100 80450	Tungsten ores and concentrates
	Mens, boys trousers & shorts, of cotton, knit	i .	Guavas, mangoes and mangosteens, fresh or dried
620343 620530	Mens, boys trousers shorts, synthetic fibre, not knit  Mens, boys shirts, of manmade fibres, not knit	410512 71490	Sheep or lamb skin leather, otherwise pre-tanned Arrowroot, salep, etc fresh or dried and sago pith
460210	Basketwork, wickerwork products of vegetable material	71490	Beans, small red (Adzuki) dried, shelled
611120 610230	Babies garments, accessories of cotton, knit	80430 151190	Pineapples, fresh or dried
611030	Womens, girls overcoats, etc, manmade fibres, knit Pullovers, cardigans etc of manmade fibres, knit	720430	Palm oil or fractions simply refined  Waste or scrap, of tinned iron or steel
620920		271490	
620342	Babies garments, accessories of cotton, not knit Mens, boys trousers & shorts, of cotton, not knit	30379	Bitumen and asphalt, asphaltites and asphaltic rocks Fish nes, frozen, whole
460290	Basketwork and wickerwork products, non-vegetable	60210	Cuttings and slips, not rooted
610120	Mens, boys overcoats, etc, of cotton, knit	270900	Petroleum oils, oils from bituminous minerals, crude
610130	Mens, boys overcoats, etc, of cotton, knit  Mens, boys overcoats, etc, of manmade fibres, knit	90830	Cardamoms
90230	Tea, black (fermented or partly) in packages < 3 kg	630510	Sacks & bags, packing, of jute or other bast fibres
620711	Mens, boys underpants or briefs, of cotton, not knit	80132	N/A
80300	Bananas, including plantains, fresh or dried	100700	N/A Grain sorghum
620640	Womens, girls blouses, shirts, manmade fibre, not kni	121190	Plants & parts, pharmacy, perfume, insecticide use ne
620520	Mens, boys shirts, of cotton, not knit	610510	Mens, boys shirts, of cotton, knit
91099	Spices nes	121299	Vegetable products nes for human consumption
610891	Womens, girls bathrobe, dressing gowns, of knit cotto	80119	N/A
	Vegetable products nes	81090	Fruits, fresh nes
	vegetable broducts lies	91090	riuits, iresiriles
140490 70930	Aubergines(egg-plants), fresh or chilled	30269	Fish nes, fresh or chilled, whole

640590	Footwear, nes	71333	Kidney beans and white pea beans dried shelled
200940	Pineapple juice, not fermented or spirited	560721	Binder or baler twine, of sisal or agave
611212	Track suits, synthetic fibres, knit	440399	Logs, non-coniferous nes
91040	Thyme and bay leaves	60390	Cut flowers and flower buds for bouquets, dried, etc.
620799	Mens, boys dressing gowns, material nes, not knit	30420	Fish fillets, frozen
200899	Fruit, edible plants nes otherwise prepared/preserved	50800	Coral,seashell,cuttle bone,etc, unworked,powder,waste
621143	Womens, girls garments nes, manmade fibres, not knit	610343	Mens, boys trousers, shorts, of synthetic fibres, kni
151329	Palm kernel & babassu oil, fractions, simply refined	510111	Greasy shorn wool, not carded or combed
621142	Womens, girls garments nes, of cotton, not knit	91010	Ginger
400110	Natural rubber latex, including prevulcanised	340119	Soaps for purposes other than toilet soap, solid
510119	Greasy wool (other than shorn) not carded or combed	30619	Crustaceans nes, frozen,
610442	Womens, girls dresses, of cotton, knit	610462	Womens, girls trousers & shorts, of cotton, knit
440200	Wood charcoal (including shell or nut charcoal)	30799	Aquatic invertebrates nes, frozen or preserved
220840	Rum and tafia	611020	Pullovers, cardigans etc of cotton, knit
610791	Mens, boys bathrobes, dressing gowns etc cotton, knit	610610	Womens, girls blouses & shirts, of cotton, knit
610349	Mens, boys trousers & shorts, of material nes, knit	610220	Womens, girls overcoats, etc, of cotton, knit
410422	Bovine leather, otherwise pre-tanned except whole ski	130190	Natural gum, resin, gum-resin, balsam, not gum arabic
121292	Sugar cane	460210	Basketwork, wickerwork products of vegetable material
310520	Nitrogen-phosphorus-potassium fertilizers, pack >10kg	410210	Sheep or lamb skins, raw, wool on, except Persian etc
610590	Mens, boys shirts, of materials nes, knit	90300	Mate
620452	Womens, girls skirts, of cotton, not knit	30339	Flatfish except halibut, plaice or sole, frozen, whol
620721	Mens, boys nightshirts or pyjamas, cotton, not knit	611130	Babies garments, accessories of synthetic fibres, kni
611430	Garments nes, of manmade fibres, knit	80590	Citrus fruits, fresh or dried, nes
330190	Essential oils, terpenic by-products etc., nes	200820	Pineapples, otherwise prepared or preserved
30232	Tuna(yellowfin) fresh or chilled, whole	610452	Womens, girls skirts, of cotton, knit
91050	Curry	610463	Womens, girls trousers, shorts, synthetic fibres, kni
460120	Mats, matting and screens, vegetable plaiting materia	611420	Garments nes, of cotton, knit
610792	Mens, boys bathrobes, dressing gown manmade fibre kni	30569	Fish nes, salted or in brine, not dried or smoked
620590	Mens, boys shirts, of material nes, not knit	71310	Peas dried, shelled
621490	Shawls, scarves, etc, of material nes, not knit	610910	T-shirts, singlets and other vests, of cotton, knit
840710	Aircraft engines, spark-ignition	30759	Octopus, frozen, dried, salted or in brine
610620	Womens, girls blouses & shirts, manmade fibre, knit	180200	Cocoa shells, husks, skins and waste
610832	Womens, girls nightdress or pyjama manmade fibre, kni	30232	Tuna(yellowfin) fresh or chilled, whole
151790	Edible mix & preparations of animal & veg fat, oil ne	610230	Womens, girls overcoats, etc, manmade fibres, knit
170199	Refined sugar, in solid form, nes, pure sucrose	80300	Bananas, including plantains, fresh or dried
701093	N/A	80290	Nuts edible, fresh or dried, nes
261790	ores and concentrates nes	220710	Undenatured ethyl alcohol > 80% by volume
30375	Dogfish and other sharks, frozen, whole	410129	Hide sections, bovine, nes, fresh or wet-salted
151620	Veg fats, oils or fractions hydrogenated, esterified	30549	Smoked fish & fillets other than herrings or salmon
30342	Tunas(yellowfin) frozen, whole	620462	Womens, girls trousers & shorts, of cotton, not knit
71290	Vegetables nes & mixtures, dried, not further prepare	620463	Womens, girls trousers, shorts, synth fibres, not kni
71420	Sweet potatoes, fresh or dried	30375	Dogfish and other sharks, frozen, whole
620821	Womens, girls nightdress, pyjamas, of cotton, not kni	140490	Vegetable products nes
620349	Mens, boys trousers & shorts, material nes, not knit	610520	Mens, boys shirts, of manmade fibres, knit
460199	Products of non-vegetable plaiting materials	620343	Mens, boys trousers shorts, synthetic fibre, not knit
151710	Margarine, except liquid margarine	761511	N/A
721420	Bar/rod, iron or non-alloy steel, indented or twisted, nes	620791	Mens, boys dressing gowns, etc cotton, not knit
610892	Women/girl bathrobe, dressing gown, knit manmade fibr	230120	Flour or meal, pellet, fish, etc, for animal feed
481930	Sacks and bags, of paper, having a width > 40 cm	620530	Mens, boys shirts, of manmade fibres, not knit
680229	Cut or sawn slabs of stone nes	252010	Gypsum, anhydride
610469	Womens, girls trousers & shorts, material nes, knit	410121	Bovine hides, whole, fresh or wet-salted
611190	Babies garments, accessories of material nes, knit	611120	Babies garments, accessories of cotton, knit
611211	Track suits, of cotton, knit	70310	Onions and shallots, fresh or chilled
620453	Womens, girls skirts, synthetic fibres, not knit	51000	Ambergris, civet, musk, etc for pharmaceutical use
620292	Womens, girls anoraks etc of cotton, not knit	620920	Babies garments, accessories of cotton, not knit
610453	Womens, girls skirts, synthetic fibres, knit	90210	Tea, green (unfermented) in packages < 3 kg
620469	Womens, girls trousers, shorts, material nes, not kni	90230	Tea, black (fermented or partly) in packages < 3 kg
970600	Antiques older than one hundred years	610130	Mens, boys overcoats, etc, of manmade fibres, knit

280440	Oxygen	330129	Essential oils, nes
80711	N/A	610342	Mens, boys trousers & shorts, of cotton, knit
620333	Mens, boys jackets, blazers, synthetic fibre, not kni	30342	Tunas(yellowfin) frozen, whole
620891	Womens, girls panties, bathrobes etc, cotton, not kni	560710	Twine, cordage, ropes and cables, of jute, bast fibre
220210	Beverage waters, sweetened or flavoured	251020	Natural calcium phosphates, ground
30239	Tuna nes, fresh or chilled, whole	610120	Mens, boys overcoats, etc, of cotton, knit
200980	Single fruit, veg juice nes, not fermented or spirite	611030	Pullovers, cardigans etc of manmade fibres, knit
680299	Worked monumental or building stone nes	620342	Mens, boys trousers & shorts, of cotton, not knit
200990	Mixtures of juices not fermented or spirited	30490	Fish meat & mince, except liver, roe & fillets, froze
610831	Womens, girls nightdress or pyjamas, of cotton, knit	120799	Oil seeds and oleaginous fruits, nes
91091	Mixtures of spices	620711	Mens, boys underpants or briefs, of cotton, not knit
621132	Mens, boys garments nes, of cotton, not knit	620640	Womens, girls blouses, shirts, manmade fibre, not kni
610432	Womens, girls jackets & blazers, of cotton, knit	91099	Spices nes
610711	Mens, boys underpants or briefs, of cotton, knit	90411	Pepper of the genus Piper, whole
630120	Blankets (non-electric) & travelling rug, wool or hai	610990	T-shirts, singlets etc, of material nes, knit
281121	Carbon dioxide	230230	Wheat bran, sharps, other residues
620341	Mens, boys trousers & shorts, wool or hair, not knit	220840	Rum and tafia
30219	Salmonidae, not trout or salmon, fresh or chilled whol	120210	Ground-nuts in shell not roasted or cooked
620690	Womens, girls blouses & shirts, material nes, not kni	621142	Womens, girls garments nes, of cotton, not knit
271112	Propane, liquefied	110620	Flour or meal of sago, starchy roots or tubers
251690	Monumental or building stone nes, porphyry and basalt	630590	Sacks & bags, packing, of materials nes
380810	Insecticides, packaged for retail sale	720410	Waste or scrap, of cast iron
620630	Womens, girls blouses & shirts, of cotton, not knit	620520	Mens, boys shirts, of cotton, not knit
252922	Fluorspar, >97% calcium fluoride	71410	Manioc (cassava), fresh or dried
610821	Womens, girls briefs or panties, of cotton, knit	440200	Wood charcoal (including shell or nut charcoal)
730690	Tube/pipe/hollow profile, iron/steel,riveted/open sea	30239	Tuna nes, fresh or chilled, whole
253090	Mineral substances, nes	621143	Womens, girls garments nes, manmade fibres, not knit
731300	Wire for fencing, including barbed wire	30749	Cuttle fish, squid, frozen, dried, salted or in brine
310390	Phosphatic fertilizers, mixes, nes, pack >10kg	620799	Mens, boys dressing gowns, material nes, not knit
40229	Milk and cream powder sweetened < 1.5% fat	400129	Natural rubber in other forms
230120	Flour or meal, pellet, fish, etc, for animal feed	482020	School, etc, exercise books
251512	Marble and travertine in blocks etc.	620590	Mens, boys shirts, of material nes, not knit
490700	Documents of title (bonds etc), unused stamps etc	610891	Womens, girls bathrobe, dressing gowns, of knit cotto
610422	Womens, girls ensembles, of cotton, knit	610442	Womens, girls dresses, of cotton, knit
200190	Veg, fruit, nuts nes prepared or preserved by vinegar	100820	Millet
360500	Matches	710812	Gold in unwrought forms non-monetary
250900	Chalk	200940	Pineapple juice, not fermented or spirited
610443	Womens, girls dresses, of synthetic fibres, knit	51191	Fish, shellfish and crustaceans (non-food)
262019	Ash or residues containing mainly zinc (not spelter)	151590	Veg fats, oils nes, fractions, not chemically modifie
620990	Babies garments, accessories of material nes, not kni	91020	Saffron
630291	Toilet or kitchen linen, of cotton, nes	710210	Diamonds, unsorted