LONG GAMMA-RAY TRANSIENTS FROM COLLAPSARS

S. E. Woosley¹ and Alexander Heger² Draft version February 18, 2022

ABSTRACT

In the collapsar model for common gamma-ray bursts, the formation of a centrifugally supported disk occurs during the first ~ 10 seconds following the collapse of the iron core in a massive star. This only occurs in a small fraction of massive stellar deaths, however, and requires unusual conditions. A much more frequent occurrence could be the death of a star that makes a black hole and a weak or absent outgoing shock, but in a progenitor that only has enough angular momentum in its outermost layers to make a disk. We consider several cases where this is likely to occur - blue supergiants with low mass loss rates, tidally-interacting binaries involving either helium stars or giant stars, and the collapse to a black hole of very massive pair-instability supernovae. These events have in common the accretion of a solar mass or so of material through a disk over a period much longer than the duration of a common gamma-ray burst. A broad range of powers is possible, 10^{47} to 10^{50} erg s⁻¹, and this brightness could be enhanced by beaming. Such events were probably more frequent in the early universe where mass loss rates were lower. Indeed this could be one of the most common forms of gamma-ray transients in the universe and could be used to study first generation stars. Several events could be active in the sky at any one time. A recent example of this sort of event may have been the SWIFT transient Sw-1644+57.

Subject headings: black holes - gamma-rays:bursts - stars:evolution,rotation - supernovae: general

1. INTRODUCTION

The collapsar model (Woosley 1993) was originally proposed as an explanation for common, "long-soft" gammaray bursts (GRBs) with durations near 20 s. This is a typical time scale for the gravitational collapse of the carbon-oxygen core of a massive star and the congruence of these time scales was an argument in favor of the model. It is well known, however, that forming a disk so quickly requires an unusually large amount of angular momentum to be stored in the core up to the point when the star dies (e.g., Woosley & Heger 2006). This is presumably one reason why GRBs are rare compared with supernovae.

Black holes are expected to form in a significant fraction of massive star deaths (e.g., O'Connor & Ott 2011) and it seems possible that, in at least some of these, the black hole will form without generating an outgoing shock. What observable signal would accompany such an event? Would they all be "un-novae" (Kochanek et al. 2008), stars that simply suddenly disappear from view? Or will some sort of transient display announce the birth of any black hole? Here we explore the possibility that these black hole systems form an accretion disk, but only after almost all of the star has accreted into the hole. Torques in differentially rotating contracting stars tend to concentrate angular momentum in the star's outer layers. The surface will also have a large angular momentum in a tidally locked system. On the other hand, stellar mass loss preferentially removes these same layers, so, just as in the usual collapsar model, reducing mass loss, e.g., by reducing the metallicity, favors the retention of

¹ Department of Astronomy and Astrophysics, University of California, Santa Cruz, CA 95064; woosley@ucolick.org

high angular momentum at the stellar surface.

Because the outer layers of the star take longer to fall in - months to years in the case of a red supergiant - the duration of the transient produced by accretion through a disk in these cases is much longer than for the common GRBs studied so far. They might even be confused with other forms of gamma-ray transients like those arising from super-massive black hole accretion in active galaxies (Woosley 2011; Burrows et al. 2011; Levan et al. 2011; Quataert & Kasen 2011).

Here we shall consider four varieties of long duration transients categorized by the kind of system where they occur: 1) single supergiants with metallicity less than about $0.1 \,\mathrm{Z}_{\odot}$ and low mass loss (§ 3.1); 2) red or blue supergiants in tidally-locked, or nearly tidally-locked binaries (§ 3.2); 3) pair-instability induced collapse to a black hole (§ 3.3); and 4) helium stars in tidally locked binaries (\S 3.4). In each case, the duration of the transient that is produced is correlated with the radius of the presupernova star, hence shortest for the helium stars, while the luminosity is inversely correlated with the radius, hence faintest for the red supergiants. As with common GRBs, we are unable to predict ab initio the spectrum of these transients or the efficiency for converting black hole accretion rate into electromagnetic radiation. Presumably, as in other forms of transients powered by very rapidly accreting, rotating black holes, accretion energy and black hole spin energy power relativistic bipolar outflows. Poynting flux, shocks within these outflows, and shocks with the circumstellar medium make x-rays and gamma-rays. It is common to take an efficiency of 1% to 10% times $\dot{M}c^2$ for the efficiency (e.g., McKinney 2006) thus suggesting an integrated power of $\sim 10^{52}\,\mathrm{erg} - 10^{53}\,\mathrm{erg}$ per solar mass accreted. Interestingly these "failed supernovae" (Woosley 1993) are far more brilliant and powerful than their (model-wise) more successful cousins, ordinary supernovae.

² Minnesota Institute of Astrophysics, School of Physics & Astronomy, University of Minnesota, Twin Cities, Minneapolis, MN 55455; alex@physics.umn.edu

The idea that late time accretion in supernovae that make black holes might power long gamma-ray (or hard x-ray) transients was suggested by MacFadyen et al. (2001). The transients discussed there, referred to as "Type 2 collapsars", were produced because of fall-back in an explosion that launched a relatively strong outgoing shock in a red supergiant progenitor. Two dimensional models explored jet propagation and break out for a variety of fall-back rates, but little attention was given to the angular momentum distribution necessary to form a disk. Here we consider a wider variety of progenitors and pay closer attention to the angular momentum, especially in the outer layers. Li (2003) also discussed the possibility of very-long duration X-ray transients powered by fall back and accretion through a disk. He suggested these might look like "ultra-luminous x-ray sources" seen in nearby galaxies. These would be much longer in duration (thousands of years) and have much lower luminosity than the events considered here, but are an example of the same general idea.

More recently Quataert & Kasen (2011) and Woosley (2011) suggested that fallback or a failed explosion in a red supergiant could give a long duration gammaray transient that might be confused with a gamma-ray blazar. Quataert and Kasen, in particular, suggest this as an alternate interpretation of SWIFT transient Sw-1644+57 (Burrows et al. 2011). Woosley's paper was accepted prior to the discovery of this event.

A variety of other models may lead to long duration bursts. For example a white dwarf (Fryer et al. 1999) or helium star merging with a black hole or neutron star (Fryer & Woosley 1998; Zhang & Fryer 2001). A neutron star or black hole merging with a a giant star might give a Thorne-Zytkow object (Terman et al. 1995; Podsiadlowski 2007) or a black hole accreting at a rapid rate (Chevalier 1993). Helium star merger with a compact object also gives a long transient of some sort (Fryer & Heger 2005). Here we consider only those transients coming from stars that are not actively merging with a companion.

2. THE PRODUCTION OF STELLAR MASS BLACK HOLES AND TYPE 3 COLLAPSARS

A black hole will form inside a massive star when a sufficient concentration of matter and energy accumulates to form an event horizon. The simplest possibility is that some portion of a massive star experiences an instability and falls freely, or almost freely, until it reaches such a high density that a trapped surface is formed. This rarely happens in nature though. Only in the most massive stars experiencing a pair instability (Heger & Woosley 2002) or a general relativistic instability (Fuller et al. 1986; Montero et al. 2011) can a trapped surface form before the center reaches nuclear density and bounces. That is, black hole formation in a massive star is almost always preceded by protoneutron star formation (O'Connor & Ott 2011).

For stars in the range $\sim 20\,M_{\odot}-100\,M_{\odot},$ however, the protoneutron star that is formed experiences rapid accretion from the surrounding layers of heavy elements - silicon, oxygen, etc. If rotation, magnetic fields and neutrinos do not readily produce an outgoing shock, the hot protoneutron star grows beyond a critical mass and collapses to a black hole. The accretion rate is larger

for more massive helium cores (Fryer 1999), and black hole formation without an outgoing shock may be a frequent occurrence in stars with main sequence masses over about $20\,\rm M_\odot$ (O'Connor & Ott 2011; Smartt 2009). Whether all stars above about $20\,\rm M_\odot$ produce black holes without outgoing shock waves is uncertain, but the possibility is not precluded by observations or theory. "Prompt" black hole formation is probably more likely in very low metallicity stars that have experienced little mass loss and thus have especially large helium cores, but it could occur for solar metallicity stars, depending upon the uncertain mass loss rate (Smith et al. 2011).

It is also possible that such a weak outgoing shock is generated that most of the star fails to explode and a black hole is made by fall back (Zhang et al. 2008). These were the systems explored by MacFadyen et al. (2001). The ones treated here differ in assuming that any outgoing shock is insufficient to eject more than a small fraction of the surface layers of the star. We shall call such events, where only the surface layers have enough rotation to form a disk and a shock so weak that these layers are not ejected "Type 3 Collapsars". This is to distinguish them from ordinary GRBs where the disk forms promptly from material deep inside a highly differentially rotating helium core (Type 1; Woosley 1993; MacFadyen & Woosley 1999) and from systems where longer duration transients result from the delayed fall back of other material also deep inside the star (Type 2; MacFadyen et al. 2001; Heger et al. 2003).

3. EXAMPLES OF TYPE 3 COLLAPSARS

The preservation of angular momentum in the surface layers of the star can occur either because mass loss is inefficient in a single star or because of tidal interaction with a close companion. Here we consider examples of both sorts.

3.1. Massive Stars with Low Metallicity and Low Mass Loss

A paucity of metals in a star affects its evolution in several ways - reduced energy generation by the CNO cycle in the hydrogen burning shell, reduced opacity, and reduced mass loss. Of these effects, the reduction in mass loss is least well understood, but the lack of atomic lines in the atmosphere on the main sequence and of grains as a red giant seems certain to lead to some reduction. A common assumption is that the mass loss for massive main sequence stars depends upon some fractional power of the metallicity (Kudritzki 2002). More important and less certain is the dependence of mass lost as a red or blue supergiant on metallicity. It is thought that mass loss from cool giants is more dependent upon pulsations and grain formation (Reimers 1977; Smith et al. 2011). One might expect therefore a rapid fall off in mass loss below some value necessary for significant grain production. It has been estimated that red giant mass loss will be significantly less below $0.1\,\mathrm{Z}_\odot$ (Bowen & Willson 1991; Zijlstra 2004).

If stars do not lose mass then they conserve angular momentum. Since the natural course of evolution leads to the contraction and spin up of the inner star, shear instabilities and magnetic torques will concentrate an increasing amount of angular momentum in the outer regions of the star. Whereas the inner part does spin

faster due to contraction, it actually loses most of its initial angular momentum by the time it reaches central carbon burning. Heger & Woosley (2010) surveyed the evolution of non-rotating zero-metal massive stars from $10 \,\mathrm{M}_{\odot}$ to $100 \,\mathrm{M}_{\odot}$. In a parallel study currently underway (Heger & Woosley 2011), we are surveying the evolution of rotating stars in the same mass range with metallicity $0, 10^{-3}$ and 10^{-1} that of the sun. The two stars discussed here are extracted from that survey and are typical in the way that they accumulate large amounts of angular momentum in their outer layers before dying as supergiants. All calculations of stellar evolution presented here used the Kepler code (Weaver et al. 1978; Woosley et al. 2002; Heger et al. 2000) and included angular momentum transport by magnetic torques (Spruit 2002). Models V24 and V36 are 24 ${\rm M}_{\odot}$ and 36 ${\rm M}_{\odot}$ main sequence stars with metallicity 0.1% solar. Both stars rotated rigidly on the main sequence with a moderate speed of about $200 \,\mathrm{km}\,\mathrm{s}^{-1}$ which is about $20\,\%$ of the Keplerian value. Both presupernova stars had hydrogenic envelopes that were, throughout most of their mass, radiative. Model V36, however, had a low mass surface convection zone that included $0.11 \,\mathrm{M}_{\odot}$. Model V36 was consequently a yellow supergiant at death ($L=2.2\times10^{39}~{\rm erg\,s^{-1}};~R=5.4\times10^{13}~{\rm cm};~T_{\rm eff}=5700~{\rm K}).$ Model V24 was a rather large blue supergiant ($L=1.1\times10^{39}~{\rm erg\,s^{-1}},~R=1.0\times10^{13}~{\rm cm};~T_{\rm eff}=11,300~{\rm K}).$

These two stars ended their lives with cores of helium and heavy elements of $8.3\,\mathrm{M}_\odot$ and $15.0\,\mathrm{M}_\odot$ respectively and angular momentum distributions as shown in Fig. 1. Whereas the lack of sufficient angular momentum within the helium core precludes making a disk around a black hole within that mass, there is ample rotation in the outer part of the hydrogen envelope to do so. This could be a very common occurrence. From the survey of Heger & Woosley (2011), the total angular momentum of a massive star at birth that has an equatorial rotation speed of about 20 % Keplerian on the main sequence is

$$J_{\rm tot} = I\omega \approx 2 \times 10^{52} \left(\frac{M}{\rm M_{\odot}}\right)^{1.8} {\rm erg \, s.}$$
 (1)

If the star does not lose mass, most of this angular momentum becomes concentrated, in the presupernova star, in a nearly rigidly rotating hydrogenic envelope with radius either $\lesssim 10^{13}$ cm (blue supergiant) or $\sim 10^{14}$ cm (red supergiant). Whereas the density declines with radius in the actual envelope, one can obtain some interesting scaling relations by assuming constant density. For a moment of inertia, $I \approx 0.4MR^2$, the angular velocity at the surface, $R = 10^{14}\,R_{14}\,\mathrm{cm}$, is

$$\omega \approx 1.2 \times 10^{-10} R_{14}^{-2} \left(\frac{M}{20 \,\mathrm{M}_{\odot}}\right)^{0.8} \,\mathrm{rad}\,\mathrm{s}^{-1}.$$
 (2)

The specific angular momentum of this rigidly rotating envelope is $j=\frac{2}{3}\omega r^2$, or about $10^{18}\,\mathrm{cm^2\,s^{-1}}$ at the surface of a red supergiant and $10^{20}\,\mathrm{cm^2\,s^{-1}}$ for a blue supergiant, if no mass is lost.

These can be compared with the angular momentum required to make a disk around a non-rotating black hole, $j=2\sqrt{3}GM/c=3.1\times10^{17}(M_{\rm BH}/20\,{\rm M}_\odot)\,{\rm cm}^2\,{\rm s}^{-1}$ or $j=2/\sqrt{3}GM/c=1.0\times10^{17}(M_{\rm BH}/20\,{\rm M}_\odot)\,{\rm cm}^2\,{\rm s}^{-1}$ for a maximally rotating hole (Kerr parameter a=1). All

massive stars that do not lose mass have sufficient angular momentum in their outermost layers to make a disk around any black hole formed in their collapse.

Of course stars do lose mass and the fact that, for constant ω , $j \propto r^2$ means that the first mass to be lost contains most of the angular momentum. In practice, we find that a red supergiant that loses more than a few percent of its total mass before dying will probably not make a black hole-disk system.

This sensitivity to mass loss is illustrated by the evolution of a $25\,\mathrm{M}_\odot$ model, O25, with 10% solar metallicity in a calculation that included mass loss at one-half the standard value for that metallicity. The star lost $1.17\,\mathrm{M}_\odot$ (5%) of its mass and died as a red supergiant with a radius of $1.1\times10^{14}\,\mathrm{cm}$. The value of j in its outermost layers was $2.8\times10^{17}\,\mathrm{cm}^2\,\mathrm{s}^{-1}$, too little to form a disk around a Schwarzschild black hole, but possibly just enough to form a disk around a mildly rotating one. The point where j declined to one-half its surface value in the presupernova star was located $5.5\,\mathrm{M}_\odot$ interior. This is borderline case. Stars with less mass loss, i.e., lower metallicity, and stars that never become red giants could make long gamma-ray transients (Table 1).

3.2. Supergiants in Interacting Binaries

Based upon theoretical models for single massive stars. the red supergiant progenitors of common Type IIp supernovae are not expected to have rapidly rotating envelopes. Expansion to a red giant slows the surface layers. Torques transfer the angular momentum of the more rapidly rotating inner regions outwards concentrating it in the outermost layers. For stars of sufficient metallicity, stellar winds are efficient at removing these layers and, along with them, most of the star's angular momentum. For example, a $25 \,\mathrm{M}_{\odot}$ solar metallicity star rotating rigidly with an equatorial speed of $200 \,\mathrm{km}\,\mathrm{s}^{-1}$ on the main sequence ends up a $12.1 \,\mathrm{M}_{\odot}$ supernova progenitor if commonly used estimates for mass loss are employed (Woosley & Heger 2007). The surface rotation rate of that red supergiant ($R = 9 \times 10^{13} \,\mathrm{cm}$) is $2 \times 10^{-12} \,\mathrm{rad}\,\mathrm{s}^{-1}$ and its angular momentum at the surface is $1.6 \times 10^{16} \, \mathrm{cm^2 \, s^{-1}}$. Nowhere in the star does any matter have enough angular momentum to form a disk around a black hole. If a black hole forms without making an outgoing shock, the star abruptly disappears. This sort of "un-nova" might be a common occurrence in the modern universe (Kochanek et al. 2008), though see Smith et al. (2011).

The outcome can be quite different in a binary system, however. A stellar merger could lead to a rapidly rotating envelope (Ivanova & Podsiadlowski 2003), but such mergers probably lead to ejection of a common envelope. An interesting alternative is detached binary systems with a small enough separation for tidal interaction, but too distant to merge or exchange mass.

The circularization and synchronization time scales for binary stars, one of which is a red giant, have been considered by Zahn (1966), Zahn (1989) and Verbunt & Phinney (1995). For a primary with mass, M, envelope mass $M_{\rm env}$, luminosity L, and radius R, in an orbit having radius d, with a companion of mass M_2 , the circularization time, $\tau_{\rm circ}$ is (Verbunt & Phinney

1995; Phinney 1992)

$$\frac{1}{\tau_{\rm circ}} = f \left(\frac{L}{M_{\rm env}R^2}\right)^{1/3} \frac{M_{\rm env}}{M} \frac{M_2}{M} \frac{M + M_2}{M} \left(\frac{R}{d}\right)^8, \quad (3)$$

where f is a number close to unity. The lifetime of a $25\,\mathrm{M}_\odot$ main sequence star as a red supergiant is approximately 700,000 yr, depending upon uncertain convection parameters. The mass of the envelope that is convective at any one time, however, is only about $3\,\mathrm{M}_\odot$ and the star loses more than this in its lifetime. A more appropriate time scale might be the time the star spends losing its last $3\,\mathrm{M}_\odot$, which is about 250,000 yr. The mass of the star when it becomes a supernova is $12.1\,\mathrm{M}_\odot$ and we assume a companion mass of, e.g., $6\,\mathrm{M}_\odot$. The luminosity of the star as a red supergiant is $1.0\times10^{39}\,\mathrm{erg\,s}^{-1}$ and its moment of inertia is approximately $4\times10^{61}\,\mathrm{g\,cm}^{-2}$. Equation (3) then implies that during its last 250,000 yr, orbits with radius $d\lesssim3.8R\approx18\,\mathrm{AU}$ will circularize.

The *synchronization* timescale for co-rotation is somewhat different (Zahn 1977, 1989) and, in the present case, is easier to achieve.

$$\frac{1}{\tau_{\rm sync}} = 6q^2 \lambda_{\rm sync} \left(\frac{L}{M_{\rm env} R^2}\right)^{1/3} \frac{MR^2}{I} \left(\frac{R}{d}\right)^6, \quad (4)$$

Most of the angular momentum is in the hydrogen envelope and, from the same $25\,\mathrm{M}_\odot$ model, $MR^2/I=2.9$. With $q\approx 1$ and $\lambda_\mathrm{sync}\approx 0.02$ (Zahn 1989),

$$\frac{1}{\tau_{\rm sync}} \approx 0.1 \left(\frac{L}{M_{\rm env} R^2}\right)^{1/3} \left(\frac{R}{d}\right)^6, \tag{5}$$

which only requires $d \lesssim 6.7R$ for synchronization in 250,000 yr. In such a system, the period will be shorter than about 30 years ($\omega = 10^{-8}\,\mathrm{rad}\,\mathrm{s}^{-1}$). Systems much closer will merge or experience mass exchange, so we take this to be a typical rotation period for the envelope in a detached binary system that might achieve corotation. Longer period systems will still transfer significant rotation to the envelope, however.

This is about four orders of magnitude more angular momentum in the outer envelope than in the case of the single star. Since the outer several solar masses of the presupernova star is convective, this rotation rate will persist to some depth. All of that mass would have sufficient angular momentum to form an accretion disk if its helium core collapsed to a black hole. Even then though, the total angular momentum of the envelope, $2.0 \times 10^{53}\,\mathrm{erg}\,\mathrm{s}$, would be a small fraction of the orbital angular momentum of the binary pair of stars. The addition of only 1% of the angular momentum estimated here would still result in large quantities of material forming a disk, so the range of binary separations allowed is actually larger, perhaps by a factor $\sim (100)^{1/6}$, or about two.

Since the time scale for material to fall in from $10^{13}-10^{14}\,\mathrm{cm}$ is longer than any realistic viscous time scale for the disk, the accretion rate will be given by the collapse timescale of the envelope. For matter at the base of the hydrogen shell where a disk would first form, the enclosed mass is $9.3\,\mathrm{M}_\odot$ and the radius about $1\times10^{13}\,\mathrm{cm}$. At the outer edge of the star the mass is $12.1\,\mathrm{M}_\odot$ and the radius, $9.8\times10^{13}\,\mathrm{cm}$. The corresponding free fall times $(\tau_\mathrm{ff}=(24\pi G\bar{\rho})^{-1/2}=446\,\left(\bar{\rho}/1\,\mathrm{g\,cm}^{-3}\right)^{-1/2}\,\mathrm{s})$ are

 2.1×10^5 s and 5.7×10^6 s suggesting that the event would last for months. Accreting $3 \, \rm M_{\odot}$ in 10^6 s with $10 \, \%$ efficiency for converting accreted mass to outgoing energy would give a jet power of $10^{48} \, \rm erg \, s^{-1}$. Conversion of only $10 \, \%$ of the jet power (1 % of the accreted mass energy) into gamma-rays would explain the recently discovered transient Sw 1644+57 (Burrows et al. 2011), especially if moderate beaming were involved.

Whereas the focus here is on red supergiants because they give the longest transients, tidal locking would also occur in blue supergiants with smaller radii. The key point is that forced co-rotation with a body in Keplerian orbit gives, for a large range of orbital separations, envelope material that is rotating too fast to accrete, without hindrance, into a stellar mass black hole. Since the time scale for accretion is set by the collapse time for the outer part of the star, not the viscous time of the disk, a transient from a tidally locked blue supergiant would be similar in duration within a factor of a few to those studied for single blue supergiants in § 3.1. Blue supergiants, however, will have less mass in the outer layers of the envelope and hence should have less powerful outbursts (Appendix A and Quataert & Kasen 2011).

3.3. Pair-Instability in Very High Mass Stars

Following helium burning, non-rotating helium cores with masses greater than $133\,\mathrm{M}_\odot$ will collapse directly into black holes with no outgoing shock (Heger & Woosley 2002). The collapse is caused by the pair-instability and, above this mass, nuclear burning is unable to reverse the implosion. Rotation, unless it is very rapid and highly differential, does not change this mass limit greatly since the instability exists in the deep interior where the ratio of centrifugal force to gravity is small.

The collapse of a rotating pair unstable star to a black hole was followed in two dimensions by Fryer et al. (2001). First, a $300 \,\mathrm{M}_{\odot}$ main sequence star was evolved to the point of instability in the KEPLER (1D) code. This star produced a helium core of $180 \,\mathrm{M}_{\odot}$. The initial star was assumed to rotate rigidly on the main sequence with a ratio of equatorial speed to Keplerian of 20%. Angular momentum transport, especially by shear mixing and Eddington Sweet circulation, was followed throughout the evolution, but magnetic torques were neglected. As a result, the collapsing helium core rotated sufficiently rapidly to produce a disk outside of a massive black hole once about $140\,\mathrm{M}_\odot$ of the $180\,\mathrm{M}_\odot$ core of helium and heavy elements had collapsed. Fryer et al. (2001) speculated that the accretion of the remaining $30 \,\mathrm{M}_{\odot} - 40 \,\mathrm{M}_{\odot}$ might produce a very bright, lengthy GRB.

We have recalculated the evolution of similar stars, but with magnetic torques (Spruit 2002) included in the simulation. Models Z250A, B, and C are stars with zero metallicity and a mass at the time they formed of $250\,\rm M_\odot$. They differ in the amount of angular momentum each had on the main sequence. Z250A had $0.75\times10^{54}\,\rm erg\,s$ corresponding to a rotation rate of $170\,\rm km\,s^{-1}$, or $12\,\%$ Keplerian. Models Z250B and Z250C had $1.0\times10^{54}\,\rm erg\,s$ and $1.5\times10^{54}\,\rm erg\,s$ of angular momentum and rotational speeds of $220\,\rm km\,s^{-1}$ (15 % Keplerian) and $310\,\rm km\,s^{-1}$ (19 % Keplerian). These made helium cores of $143\,\rm M_\odot$, $166\,\rm M_\odot$, and $222\,\rm M_\odot$ respectively, all of which collapsed directly to black holes following helium

depletion. Unlike in Fryer et al. (2001) however, none of these helium cores had sufficient angular momentum to make a disk around a black hole anywhere in their interior. Because mass loss was neglected in these models, the angular momentum lost from the helium core due to magnetic coupling instead ended up concentrated in the outer part of the hydrogen envelope.

Fig. 3 shows the evolution of the angular momentum in Model Z250B. The evolution of the other two models was similar. Inadequate angular momentum exists in the helium core to form a disk but, for Model Z250B, the outer $16\,\mathrm{M}_\odot$ can still do so. As in the tidally locked red supergiant case, the collapse time scale for this material is days to months, so a high energy transient of around $10^{47}\,\mathrm{erg\,s^{-1}}$, possibly boosted by beaming, could exist for that time.

It should be noted, however, that mass loss is even more uncertain in these models than in the others. Due to rotationally induced mixing, the envelopes of all three models were appreciably enhanced in C, N, and O and thus were red supergiants when they died. Neglecting mass loss in such a situation is probably not justified. Also there may be other mechanisms for losing mass in such massive stars besides line and grain driven mass loss (Smith & Owocki 2006).

3.4. Helium stars in Binaries

Helium stars in close tidally locked binaries have been frequently suggested as progenitors for common GRBs (Tutukov & Cherepashchuk 2003; Podsiadlowski et al. 2004; Izzard et al. 2004; Bogomazov et al. van den Heuvel & Yoon 2007). On the positive side, such events should occur frequently in nature and, if the core of a massive Wolf-Rayet star collapses to a black hole while the surface is forced to rotate at a fraction of its Keplerian speed, disk formation around a black hole is assured. On the negative side, however, the production of a GRB with typical duration $\sim 10 \text{ s}$, requires that the *inner* part of the helium star rotate rapidly, not just its surface. The inclusion of magnetic torques in tidally locked stars leads, by itself, to too little rotation to make a disk in that part of the star which might accrete rapidly (Woosley & Heger 2006; van den Heuvel & Yoon 2007). On the other hand, leaving out magnetic torques makes it difficult to produce the spin rates of ordinary pulsars (Heger et al. 2005), and could lead to an *overabundance* of GRB progenitors.

This is not to say that close binary systems do not produce *some* form of gamma-ray transient though. The angular momentum in their cores may be adequate to produce a millisecond magnetar, and thus a common GRB, just not a (Type 1) collapsar. If a black hole forms, the accretion of the *outer* layers of the star may lead to the formation of a disk and GRB much longer than typical. It is this latter possibility that we explore here.

Following van den Heuvel & Yoon (2007), we consider the evolution of helium cores of 8 $\rm M_{\odot}$ and 16 $\rm M_{\odot}$ whose surface s have become tidally locked with a closely orbiting companion. van den Heuvel & Yoon (2007) found the shortest possible periods were 2.05 hours ($\omega=8.5\times10^{-4}\,\rm rad\,s^{-1}$) and 2.47 hours ($\omega=7.1\times10^{-4}\,\rm rad\,s^{-1}$) for 8 $\rm M_{\odot}$ and 16 $\rm M_{\odot}$ respectively, and they gave examples of systems containing a compact object and a helium core that might approach these limiting values. An 8 $\rm M_{\odot}$

He core in a tidally locked binary with a $0.8\,\mathrm{M}_\odot$ companion filling its Roche lobe had a longer period of 7.17 hours ($\omega=2.4\times10^{-4}\,\mathrm{rad\,s^{-1}}$). Here we calculate two models for each helium core mass. Model 8A has an enforced rotation rate in its outer $0.5\,\mathrm{M}_\odot$ of $2\times10^{-4}\,\mathrm{rad\,s^{-1}}$ throughout its evolution. Models 8B, 16A, and 16B have rotation rates of $8.5\times10^{-4}\,\mathrm{rad\,s^{-1}}$, $2\times10^{-4}\,\mathrm{rad\,s^{-1}}$, and $7\times10^{-4}\,\mathrm{rad\,s^{-1}}$ respectively.

Fig. 4 shows the evolution of the angular momentum distribution as a function of mass for these four models. During helium burning, magnetic coupling maintains a state of nearly rigid rotation with an angular speed given by the surface boundary condition. For both Model 8A and 16A, this corresponds to a ratio of rotational speed to Keplerian of $\sim 8\%$. For Models 8B and 16B, the ratio is $\sim 32\%$. Roughly the inner 75% (8 M_{\odot}) or 85% $(16 \,\mathrm{M}_{\odot})$ of the helium star is convective during helium burning and rigid rotation is enforced in that region. The outer part of the star is radiative, but magnetic torques there suppress differential rotation. During carbon burning and more advanced stages, the inner core contracts and rotates more rapidly. Magnetic torques are too inefficient to enforce rigid rotation. Later, during carbon burning, the stars ignite a convective helium burning shell which persists until the star dies. This convective shell does not extend all the way to the surface though, but does extend beyond the $0.5 \, \mathrm{M}_{\odot}$ at the surface where corotation is enforced. Thus all stars die with an angular velocity in their helium convective shell given by the surface boundary condition, but have larger rotation rates in their cores, due to contraction during advanced burning stages.

Fig. 5 shows the corresponding angular momentum in the evolving models. Shear instabilities and magnetic torques transport angular momentum out of the inner core and to the surface. In the absence of a binary companion, the surface would have actually spun up, but would have been removed by mass loss. In the present parametrized calculations though, there is no mass loss and the set rotation rate of the surface absorbs any excess angular momentum delivered to it. Consequently the total angular momentum of the star decreases with time. For Model 8A at helium ignition, it was $9.0\times10^{51}\,\mathrm{erg}\,\mathrm{s}$, but for the presupernova star it was $1.6\times10^{50}\,\mathrm{erg}\,\mathrm{s}$.

Fig. 6 shows the final distribution of angular momentum in the stars compared with that required to make a disk around a black hole, once the mass interior to the given sample point has collapsed. Four curves are given. Three are for the minimum angular momentum required to form a disk at the last stable orbit of a) a non-rotating (Schwarzschild) black hole; b) a Kerr black hole; and c) a black hole with rotation given by the actual angular momentum distribution of the presupernova star. The fourth curve is the angular momentum distribution in the presupernova star. Because the inner parts of the star are not rotating very rapidly, curve a) and c) are similar except near the surface. Only where the actual angular momentum lies above curve c) can a disk form. Material with less angular momentum plunges directly into the hole.

None of the models has enough angular momentum to form a disk in its inner core. Thus a Type 1 collapsar will not occur. The angular momentum in the inner $1.7\,\rm M_{\odot}$ of the stars is still appreciable, however. Models 8A and

16A would form $1.4\,M_\odot$ (gravitational mass) pulsars with periods of $7.4\,\mathrm{ms}$ and $2.6\,\mathrm{ms}$ respectively. Models 8B and 16B would form pulsars of $3.2\,\mathrm{ms}$ and $1.5\,\mathrm{ms}$. Model 16B thus qualifies as a "millisecond magnetar" candidate and might power a common GRB if a pulsar is able to form before accretion turns it into a black hole. Models 8B, 16A and 16B could also make powerful pulsar-powered supernovae. Model 8A and other more slowly rotating systems probably would not.

Of greater interest for the present paper, however, is the large angular momentum in the *outer* layers of three of the models. These would be relevant if the center of the star collapsed to a black hole rather than a millisecond pulsar. Model 8A has angular momentum sufficient to form a disk in its outer $0.074\,\mathrm{M}_\odot$. Two other models (Table 1) have similar large rotation in their surface layers. This is consistent with the results of van den Heuvel & Yoon (2007) who found that their most rapidly rotating $8\,\mathrm{M}_\odot$ and $16\,\mathrm{M}_\odot$ helium cores ended their lives with j in outer layers of $3.7 \times 10^{17}\,\mathrm{cm}^2\,\mathrm{s}^{-1}$ and $6.0 \times 10^{17}\,\mathrm{cm}^2\,\mathrm{s}^{-1}$. The radius and gravitational potential of the high angular momentum surface layers allows an order of magnitude estimate of the free fall time scale (Table 1), about $100\,\mathrm{s}$.

The tidal interaction actually acts to brake the rotation of the surface layers compared to what they would have had in a star without mass loss and no companion star. To illustrate this, Model 8C was calculated, starting from the rigidly rotating helium burning stage of Model 8B (total angular momentum $3.6 \times 10^{51} \,\mathrm{erg \, s}$), but with no surface boundary condition and no mass loss. That is the rotation rate of the surface layers was allowed to adjust to be consistent with whatever angular momentum was transported to them. Without mass loss, the star was forced to conserve angular momentum overall and the very outer layers ended up rotating very rapidly (Fig. 6). The angular speed, rather than being $\omega = 7.5 \times 10^{-4} \,\mathrm{rad}\,\mathrm{s}^{-1} \,\mathrm{was}\,3.7 \times 10^{-3} \,\mathrm{rad}\,\mathrm{s}^{-1}$. In fact the outer tenth of a solar mass rotated so rapidly that it would be centrifugally ejected. In a realistic calculation, this matter and more underlying matter would probably have been ejected as a disk or a centrifugally boosted wind. The deep interior still lacked sufficient angular momentum to form a disk around a black hole, but the amount of surface material that could form a disk (if mass loss did not remove it) was significant, about 2 M_{\odot} , comparable to that in Model 8B. Two other models like 8C were calculated that included mass loss appropriate for a Wolf-Rayet star at solar metallicity and onetenth that value. The first ended up with a final mass of $3.95\,\mathrm{M}_\odot$ and no surface layers with sufficient angular momentum to form a disk. The second ended up with a mass of $7.09\,\mathrm{M}_\odot$ and still had enough angular momentum in its outer solar mass to make a disk.

So the major role of the close companion in the calculations done here is to preserve the angular momentum in the outer layers that might otherwise be removed by mass loss. A companion may also be essential so that the helium core rotates rapidly in the first place, following the loss of the star's hydrogen envelope. When magnetic torques are included in the calculation, the helium cores of supernova progenitors that are red and blue supergiants rotate too slowly for any portion of that core to make a disk. A close companion could either preserve

angular momentum in the core by removing the envelope very early in the evolution or add angular momentum by tidal locking later on.

4. CONCLUSIONS

Table 1 and Table 2 summarize the wide variety of transients that can be produced by Type 3 collapsars. In Table 1 $M_{\rm disk}$ is the amount of mass capable of forming a centrifugally supported disk around a black hole with a Kerr parameter given by accreting all the mass interior to $M_{\rm disk}$ and R is the range of stellar radii where that mass exists. The accretion time scale has been estimated using the radius for the center of mass of $M_{\rm disk}$. The luminosity has been estimated by multiplying the effective accretion rate (mass/time scale) by $1\% c^2$. This assumes $10\,\%$ efficiency for making a jet and $10\,\%$ efficiency for converting jet energy into hard radiation. Most models produce extreme Kerr black holes (a = 1, Table 2), so the radiative efficiencies may be higher than assumed here (Tchekhovskoy et al. 2011). The numbers in the table are only order of magnitude estimates.

Table 2 gives the the estimated pulsar period formed in the stellar collapse assuming the angular momentum that exists in the inner $1.7 \,\mathrm{M}_{\odot}$ of the core, a final gravitational mass of $1.4\,\rm M_\odot$, and a moment of inertia of $0.35M_{\rm grav}R^2$ (Heger et al. 2005). If a black hole forms before the protoneutron star has radiated away most of its gravitational binding energy, the rotation rate will be slower as will the rotational kinetic energy available for explosion. $M_{\text{pre-SN}}$ and $M_{\text{He-core}}$ are the masses of the presupernova star and its helium core respectively and $M(j > j_{crit})$ is the Lagrangian mass coordinates of the stellar layers that can form a centrifugally supported disk. The Kerr parameter, a, is what would develop if the entire presupernova, including its rapidly rotating outer layers, collapsed to a black hole. In case where it exceeds unity it has been capped at 1. The Kerr parameter for the helium core alone is $a_{\rm He}$. $BE(j>j_{\rm crit})$ is the net binding energy, in units of $10^{49}\,{\rm erg}$, of the material that could form a disk.

A range of masses can form disks and a large range of time scales characterize the accretion, hence the possible luminosities span many orders of magnitude. The shorter brighter transients from Wolf-Rayet stars in tidally locked binaries might comprise an interesting subset of long, but otherwise ordinary GRBs, as others have noted. This channel could be especially important in regions where high metallicity and high mass loss preclude the production of GRBs by solitary stars. The mass of ⁵⁶Ni produced in the collapsar model is sensitive to the temperature, density, time scale, and ejection fraction of the disk and is difficult to estimate. The lower accretion rate, larger black hole mass, and smaller Kerr parameter for the models presented here, however, will give lower temperatures and densities in the disk (Popham et al. 1999). Below about $0.01 \,\mathrm{M}_{\odot}\,\mathrm{s}^{-1}$, the nature of the accretion changes and the disk is no longer neutrino dominated. A thicker disk might qualitatively change the nature of the transient (MacFadyen, private communication). It is thus reasonable to expect that the ⁵⁶Ni production, per solar mass of material accreted, will be different here and perhaps much smaller. These bursts might not be accompanied by supernovae (e.g., Gal-Yam et al. 2006).

On the longer end, blue and red supergiants will produce transients of order 10^4 s and 10^5 s respectively. These could result from either tidally locked systems or more distant systems with low metallicity and mass loss. These fainter and potentially more common systems may not have been detected yet and certainly should be searched for. They could easily be confused with flaring gamma-ray blazars (Woosley 2011; Burrows et al. 2011; Quataert & Kasen 2011; Levan et al. 2011), but would differ in that they only happen once and would be associated with regions of massive star formation, not particularly galactic nuclei. They too would probably not be accompanied by supernovae and might have a different beaming factor and spectrum from ordinary GRBs. The black holes produced in these supergiant progenitors would frequently be rotating at near the maximum value (Fig. 1 and Fig. 2).

An exciting prospect is that the first generations of stars, those with metallicities from zero to 0.1 solar might be studied directly using the hard x-rays they emit when they die. Whereas predictions are still clouded by the vagaries of mass loss and the explosion mechanism, our studies predict that the fraction of massive stars emitting such bursts could be substantial, essentially limited only by the fraction that make black holes promptly. If none make black holes promptly, then the death of every massive star must make a supernova, though perhaps a faint one. This too is an interesting possibility worth further exploration.

Because of their long duration and potentially high event rate, it is possible that several Type 3 collapsars will be visible in distant galaxies at any one time. Madau et al. (1998) estimate 20 core-collapse supernovae occur each year in a field of view $4' \times 4'$ in the redshift range $z = 0 \dots 4$. This is about 6 supernovae per second spread over the whole sky. The observation of GRBs beyond redshift 8 shows that massive stars were dying at an even earlier time. Black hole formation probably occurs in a significant fraction of these supernovae (O'Connor & Ott 2011; Smartt 2009), perhaps all those with mass over $20 \,\mathrm{M}_{\odot}$ and metallicity less than $10 \,\%$ solar. In order to estimate, crudely, an event rate, assume that prompt black hole formation occurs in 10 \% of core collapses and 1% of these stars either have such low mass loss rates or close companions that their outer layers make a disk. Then 0.1 % of all massive star deaths would make Type 3 collapsars. For low metallicity stars, the latter could be an underestimate. The universal supernova rate of 6 per second then implies a gamma-ray transient event rate of 0.006 per second. If each event lasted 10^4 s, there would ~ 50 events in progress at all times. Most of these would be at high redshift (low metallicity) and the spectrum would be softer and duration longer than in the lab frame, so the number of active sources could be higher. On the other hand, beaming could increase the brightness and decrease the event rate significantly.

In an extreme limiting case where $10\,\%$ of all massive star deaths made Type 3 collapsars with duration $10^5\,\mathrm{s}$ with negligible beaming, one would have $\sim 10^5$ active sources at any one time, or about 1 per square degree. If each source radiated $10^{51}\,\mathrm{erg}$, this could potentially contribute to a "diffuse" cosmological background of soft gamma-rays.

The greatest uncertainty in these results is whether the matter with high angular momentum will get ejected, by mass loss either before the explosion or during the explosion, without falling to the center of the star. As Table 2 shows, the binding energy of the critical material is very much less than the kinetic energy of a typical supernova ($\sim 10^{51}\,\mathrm{erg}$), so a weak explosion or even strong pulsations during silicon burning could eject it. It seems unlikely that this would happen all of the time in all sorts of models, so perhaps this enters in chiefly as a major uncertainty in the event rates. We also note that the converse problem, the optical appearance of a "supernova" exploding with only $\sim 10^{49} \, \mathrm{erg} - 10^{50} \, \mathrm{erg}$ of kinetic energy is an interesting one too. One way or another, it seems unlikely that these stars will all disappear without a trace.

The authors appreciate valuable discussions with Christian Ott regarding core-collapse in massive stars and with Ron Taam on tidal interaction in close binaries. This research has been supported by at UCSC by the National Science Foundation (AST 0909129) and the NASA Theory Program (NNX09AK36G). AH acknowledges support from the DOE Program for Scientific Discovery through Advanced Computing (SciDAC; DE-FC02-09ER41618), by the US Department of Energy under grant DE-FG02-87ER40328, by NSF grant AST-1109394, and by the Joint Institute for Nuclear Astrophysics (JINA; NSF grant PHY02-16783).

APPENDIX

ESTIMATE OF ACCRETION RATE

Starting from the usual definition of free-fall time,

$$\tau_{\rm ff} = 1/\sqrt{24\pi G\bar{\rho}}$$

we obtain an order-of-magnitude estimate of the accretion rate from

$$\dot{M} = \left(\frac{d\tau_{\rm ff}}{dm}\right)^{-1} = \sqrt{18G} \left(\frac{d}{dm} \left(\frac{m}{r^3}\right)^{-1/2}\right)^{-1} = \sqrt{18G} \left(-\frac{1}{2} \left(\frac{m}{r^3}\right)^{-3/2} \left(\frac{1}{r^3} - \frac{3m}{r^4} \frac{dr}{dm}\right)\right)^{-1}
\dot{M} = 6 \left(\frac{2Gm^3}{r^3}\right)^{1/2} \left(\frac{3m}{4\pi r^3 \rho} - 1\right)^{-1} = 6 \left(\frac{2Gm^3}{r^3}\right)^{1/2} \left(\frac{\bar{\rho}}{\rho} - 1\right)^{-1} = 6 m \left(\frac{8\pi G\bar{\rho}}{3}\right)^{1/2} \left(\frac{\rho}{\bar{\rho} - \rho}\right)
\dot{M} = \frac{2m}{\tau_{\rm ff}} \left(\frac{\rho}{\bar{\rho} - \rho}\right)$$
(A1)

where we used $\bar{\rho}(m) = 3m/\left(4\pi r^3\right)$ and $dm = 4\pi r^2 \rho \, dr$, and m is the mass coordinate and r is the radius coordinate of a shell. Note that usually $\bar{\rho}(m) > \rho(m)$ in most parts of the star; density inversions can exist at the outer edge of convective regions in mixing-length theory especially in RSGs due to recombination and opacity drops. If $\rho \ll \bar{\rho}$, as in the case of the outer layers of a BSGs, we obtain $\dot{M} \approx 2m\rho/(\tau_{\rm ff}\bar{\rho}) \ll M/\tau_{\rm ff}$, so BSGs may have a more tenuous accretion rate and fainter, softer GRBs than RSGs based on the estimate from $\tau_{\rm ff}$. On the other hand the average density of the star is higher as it is more compact, which may be a slight compensation. Density inversions at the edge of RSG envelopes could lead to spikes on accretion rate in this simple approximation.

REFERENCES

Bogomazov, A. I., Lipunov, V. M., & Tutukov, A. V. 2007, Astronomy Reports, 51, 308

Bowen, G. H., & Willson, L. A. 1991, ApJ, 375, L53

Burrows, D. N., Kennea, J. A., Ghisellini, G., et al. 2011, Nature, 476, 421

Chevalier, R. A. 1993, ApJ, 411, L33

Fryer, C. L., & Woosley, S. E. 1998, ApJ, 502, L9 Fryer, C. L., Woosley, S. E., Herant, M., & Davies, M. B. 1999, ApJ, 520, 650

Fryer, C. L. 1999, ApJ, 522, 413
 Fryer, C. L., Woosley, S. E., & Heger, A. 2001, ApJ, 550, 372

Fryer, C. L., & Heger, A. 2005, ApJ, 623, 302

Fuller, G. M., Woosley, S. E., & Weaver, T. A. 1986, ApJ, 307, 675 Gal-Yam, A., et al. 2006, Nature, 444, 1053

Heger, A., Langer, N., & Woosley, S. E. 2000, ApJ, 528, 368

Heger, A., & Woosley, S. E. 2002, ApJ, 567, 532

Heger, A., Woosley, S. E., & Spruit, H. C. 2005, ApJ, 626, 350

Heger, A., & Woosley, S. E. 2010, ApJ, 724, 341

Heger, A., & Woosley, S. E. 2011, ApJ, in preparation

Heger, A., Fryer, C. L., Woosley, S. E., Langer, N., & Hartmann, D. H. 2003, ApJ, 591, 288

Ivanova, N., & Podsiadlowski, P. 2003, From Twilight to Highlight: The Physics of Supernovae, 19

Izzard, R. G., Ramirez-Ruiz, E., & Tout, C. A. 2004, MNRAS, 348, 1215

Kochanek, C. S., Beacom, J. F., Kistler, M. D., Prieto, J. L., Stanek, K. Z., Thompson, T. A., & Yüksel, H. 2008, ApJ, 684, 1336

Kasen, D., & Bildsten, L. 2010, ApJ, 717, 245

Kudritzki, R. P. 2002, ApJ, 577, 389

Levan, A. J., Tanvir, N. R., Cenko, S. B., et al. 2011, Science, 333,

Li, X.-D. 2003, ApJ, 596, L199

MacFadyen, A. I., & Woosley, S. E. 1999, ApJ, 524, 262 MacFadyen, A. I., Woosley, S. E., & Heger, A. 2001, ApJ, 550, 410 Madau, P., della Valle, M., & Panagia, N. 1998, MNRAS, 297, L17 McKinney, J. C. 2006, MNRAS, 368, 1561

Montero, P. J., Janka, H.-T., & Mueller, E. 2011, arXiv:1108.3090 O'Connor, E., & Ott, C. D. 2011, ApJ, 730, 70

Phinney, E. S. 1992, Royal Society of London Philosophical Transactions Series A, 341, 39

Podsiadlowski, P. 2007, Massive Stars in Interactive Binaries, 367,

Podsiadlowski, P., Mazzali, P. A., Nomoto, K., Lazzati, D., & Cappellaro, E. 2004, ApJ, 607, L17

Popham, R., Woosley, S. E., & Fryer, C. 1999, ApJ, 518, 356 Quataert, E., & Kasen, D. 2011, submitted to MNRAS,

arXiv:1105.3209

Reimers D., 1977, A&A, 61, 217

Smartt, S. J. 2009, ARA&A, 47, 63

Smith, N., & Owocki, S. P. 2006, ApJ, 645, L45

Smith, N., Li, W., Filippenko, A. V., & Chornock, R. 2011, MNRAS, 412, 1522

Spruit, H. C. 2002, A&A, 381, 923

Tchekhovskoy, A., Narayan, R., & McKinney, J. C. 2011, MNRAS, in press, arXiv:1108.0412

Terman, J. L., Taam, R. E., & Hernquist, L. 1995, ApJ, 445, 367 Tutukov, A. V., & Cherepashchuk, A. M. 2003, Astronomy Reports, 47, 386

van den Heuvel, E. P. J., & Yoon, S.-C. 2007, Ap&SS, 311, 177

Verbunt, F., & Phinney, E. S. 1995, A&A, 296, 709

Weaver, T. A., Zimmerman, G. B., & Woosley, S. E. 1978, ApJ, 225, 1021

Woosley, S. E. 1993, ApJ, 405, 273

Woosley, S. E., Heger, A., & Weaver, T. A. 2002, Reviews of Modern Physics, 74, 1015

Woosley, S. E., & Heger, A. 2006, ApJ, 637, 914

Woosley, S. E., & Heger, A. 2007, Phys. Rep., 442, 269

Woosley, S. E. 2011, in *Gamma-Ray Bursts*, ed. C. Kouveliotou, R. Wijers, and S. Woosley, Cambridge Univ. Press, in press, arXiv:1105.4193

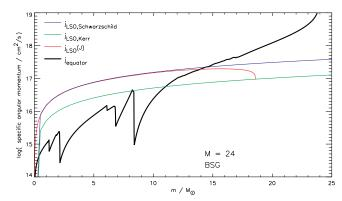
Zahn, J. P. 1966, Annales d'Astrophysique, 29, 313 and 489 Zahn, J.-P. 1977, A&A, 57, 383

Zahn, J. P. 1989, A&A, 220, 112

Zhang, W., & Fryer, C. L. 2001, ApJ, 550, 357

Zhang, W., Woosley, S. E., & Heger, A. 2008, ApJ, 679, 639

Zijlstra, A. A. 2004, MNRAS, 348, L23



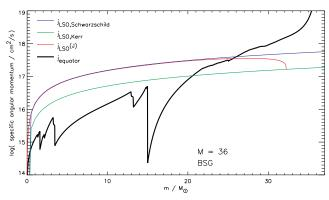


Fig. 1.— Distribution of angular momentum with respect to mass in the presupernova models for V24 and V36. The smooth curves show the angular momentum required to form a stable disk at the last stable orbit of a Schwarzschild black hole (lower curve) or Kerr black hole (upper curve) including the given mass. The intermediate curve that follows the Schwarzschild curve until far out in the star uses the integrated angular momentum in the model to determine the last stable orbit. Where the irregular dark line showing the actual angular momentum on the star intersects this line a disk can form. The outer $9\,\mathrm{M}_\odot$ of Model V24 and the outer $10\,\mathrm{M}_\odot$ of Model V36 will form a disk. The edge of the helium cores of the two models is apparent in the sharp inflection in the angular momentum at $8.3\,\mathrm{M}_\odot$ and $15.0\,\mathrm{M}_\odot$. Mass loss was included in the calculation, but due to the low metallicity, only $0.05\,\mathrm{M}_\odot$ and $0.15\,\mathrm{M}_\odot$ was lost in V24 and V36, respectively. Note that, if all the surface material accreted here, the black hole would rotate at nearly its maximum allowed value (i.e., the red line intersects the green one at the end).

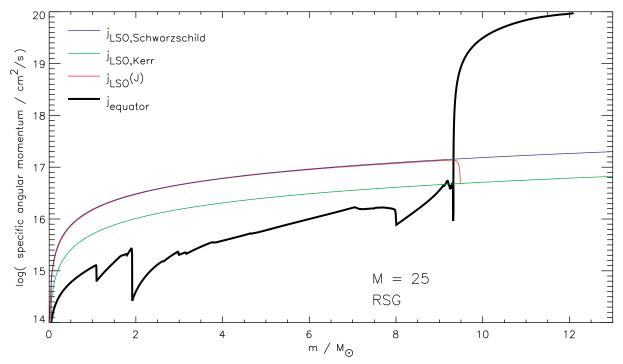
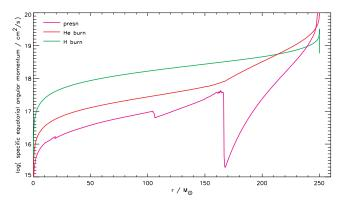


Fig. 2.— Distribution of specific angular momentum in a tidally locked red supergiant in a binary system that has induced corotation of the convective envelope. As in Fig. 1, the solid dark line shows the actual distribution of angular momentum while the lighter lines show the values required to form a disk around a non-rotating black hole, a Kerr black hole, or a black hole with the integrated angular momentum interior to the given mass. The angular velocity in the envelope is constant with $\omega = 10^{-8} \, \mathrm{rad} \, \mathrm{s}^{-1}$. Note that the black hole formed here would be an extreme Kerr hole with $a \approx 1$.



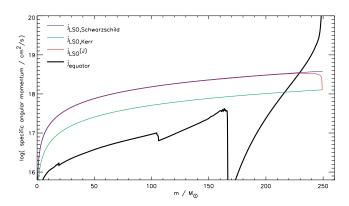


Fig. 3.— Final angular momentum for a $250\,M_\odot$ pair-instability supernova (Model Z250B) in which rotation and magnetic torques were included in the calculation. The left panel shows the evolution of the angular momentum and the right panel shows the distribution of angular momentum in the presupernova star compared to what is need to make a disk around a black hole. The helium core mass is $166\,M_\odot$ and only matter in the outer $16\,M_\odot$ has sufficient angular momentum to make a disk. If the outer $16\,M_\odot$ is not lost during the evolution a disk might still form and the black hole could end up rotating rapidly. The radius of this matter is from $1.5\times10^{12}\,\mathrm{cm}$ to $5.9\times10^{13}\,\mathrm{cm}$.

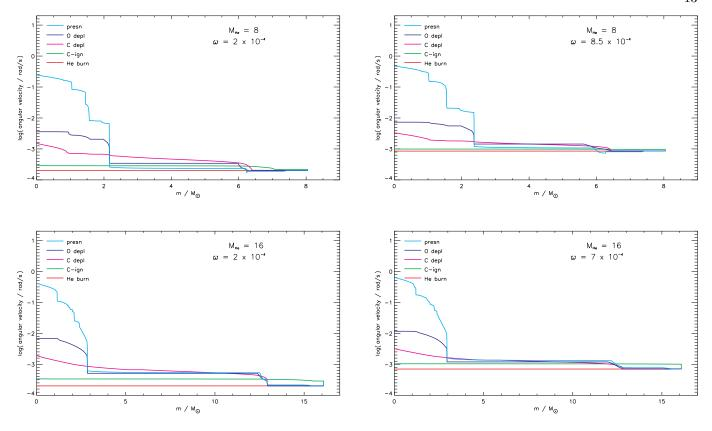


Fig. 4.— History of the angular velocity for $8\,\mathrm{M}_\odot$ and $16\,\mathrm{M}_\odot$ helium cores in tidally locked binary systems. The two top panels show Models 8A (left) and 8B (right) and the bottom panels show Models 16A (left) and 16B (right). Note the tendency of all but the inner core to rotate with the (imposed) surface angular speed. At late times the core evolve rapidly and rotates differentially.

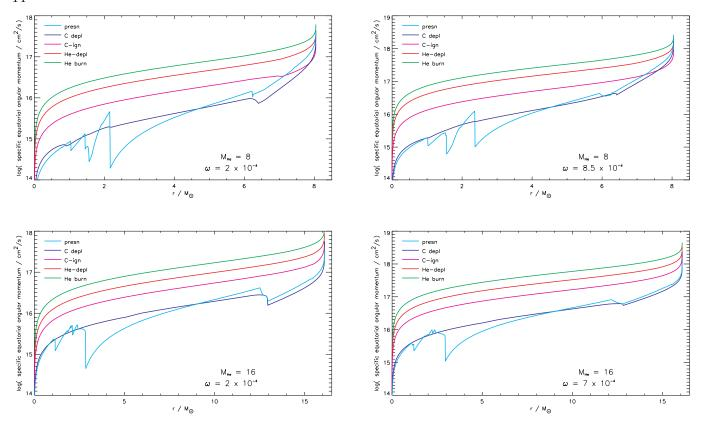


Fig. 5.— History of the equatorial angular momentum for $8\,M_\odot$ and $16\,M_\odot$ helium cores in tidally locked binary systems shown in Fig. 4.

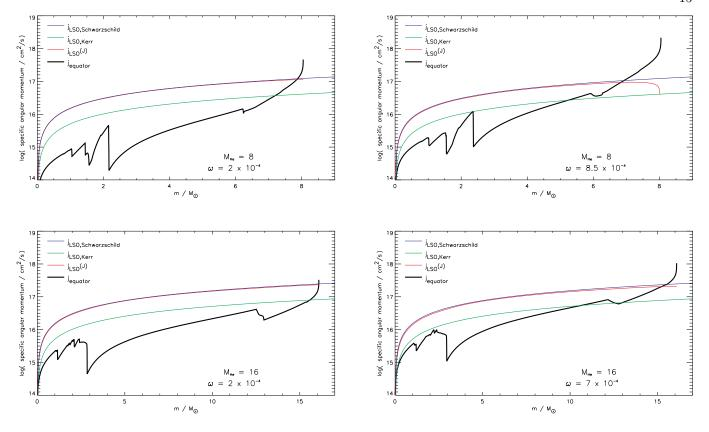


Fig. 6.— Final angular momentum for $8\,M_\odot$ and $16\,M_\odot$ helium cores in tidally locked binary systems compared to that required to form a disk around a black hole. Models 8B (upper right) clearly could make a disk and a rapidly rotating black hole. Model 16A (lower left) would not. Disk formation in Models 8A and 16B depend on the retention and collapse of a small bit of mass at the surface.

Table 1. Summary of Model Characteristics

| Type | Model | $M_{ m disk} \ ({ m M}_{\odot})$ | R (cm) | $R/v_{\rm esc}$ (s) | \dot{M} $(10^{-4} \mathrm{M}_{\odot} \mathrm{s}^{-1})$ | $\frac{1\% \dot{M}c^2}{(10^{48} \text{erg s}^{-1})}$ |
|---------|------------|----------------------------------|--|---------------------|--|--|
| BSG | V24 V36 | $10.0 \\ 10.2$ | $0.4 - 10 \times 10^{12}$ $1 - 50 \times 10^{12}$ | 20,000 60,000 | 5 1 | 9 2 |
| RSG-loZ | O25 | 0. | 1.2×10^{14} | 10^{7} | | |
| RSG-bin | S25 | 2.8 | $0.1 - 9 \times 10^{13}$ | 3×10^{6} | 0.01 | 0.02 |
| Pair SN | Z250A | 19.6 | $0.9 - 8 \times 10^{13}$ | 3×10^5 | 0.7 | 1 |
| | Z250B | 20.6 | $0.4 - 6 \times 10^{13}$ | 10^{5} | 2 | 4 |
| | Z250C | 12.1 | 0.2 - 2×10^{13} | 3×10^4 | 4 | 8 |
| WR-bin | 8A | 0.18 | $2.5 - 5 \times 10^{10}$ | 100 | 20 | 40 |
| | 8B | 1.19 | $1 - 5 \times 10^{10}$ | 100 | 100 | 200 |
| | 16A | 0.01 | $3 - 4 \times 10^{10}$ | 100 | 1 | 2 |
| | 16B | 0.83 | $2 - 4 \times 10^{10}$ | 40 | 200 | 300 |
| | | | | | | |

Table 2. Remnant Properties

| Type | Model | Period (ms) | $M_{ m pre-SN} \ ({ m M}_{\odot})$ | $M(j>j_{ m crit}) \ ({ m M}_{\odot})$ | $\frac{BE(j > j_{\text{crit}})}{(10^{49} \text{erg})}$ | a | $M_{ m He-core} \ ({ m M}_{\odot})$ | a_{He} |
|------------|-------|-------------|------------------------------------|---------------------------------------|--|------|-------------------------------------|-------------------|
| BSG | V24 | 5.4 | 23.96 | 14.0 - 24 | 2.1 | 1 | 8.32 | 0.13 |
| | V36 | 3.7 | 35.85 | 25.7 - 35.9 | 1.2 | 1 | 14.97 | 0.11 |
| RSG-lo Z | O25 | 5.1 | 23.76 | | | 0.52 | 10.07 | 0.12 |
| RSG-bin | R25 | 4.6 | 12.09 | 9.3 - 12.1 | 0.0025 | 1 | 9.19 | 0.13 |
| Pair SN | 250A | | 250 | 230.4 - 250 | 2.9 | 1 | 142 | 0.05 |
| | 250B | | 250 | 229.4 - 250 | 8.2 | 1 | 166 | 0.09 |
| | 250C | | 250 | 237.9 - 250 | 6.8 | 1 | 222 | 0.13 |
| WR-bin | 8A | 7.4 | 8.043 | 7.86 - 8.04 | 1.0 | | 8.04 | 0.25 |
| | 8B | 3.2 | 8.043 | 6.85 - 8.04 | 7.8 | | 8.04 | 1 |
| | 16A | 2.5 | 16.087 | 16.08 - 16.09 | 0.08 | | 16.08 | 0.18 |
| | 16B | 1.5 | 16.087 | 15.26 - 16.09 | 12 | | 16.08 | 0.48 |