Asymptotic Limits of the Wigner 12J-Symbol In Terms of the Ponzano-Regge Phases

Liang Yu*

Department of Physics, University of California, Berkeley, California 94720 USA

(Dated: February 5, 2022)

There are two types of asymptotic formulas for the 12j symbol with one small and 11 large angular momenta. We have derived the first type of formula previously in [L. Yu, Phys. Rev. A84 022101 (2011)]. We will derive the second type in this paper. We find that this second asymptotic formula for the 12j symbol is expressed in terms of the vector diagram associated with two 6j symbols, namely, the vector diagram of two adjacent tetrahedra sharing a common face. As a result, two sets of Ponzano-Regge phases appear in the asymptotic formula. This work contributes another asymptotic formula of the Wigner 12j symbol to the re-coupling theory of angular momenta.

PACS numbers: 03.65.Sq, 02.30.Ik, 03.65.Vf

I. INTRODUCTION

The Wigner 12j symbol is described in various textbooks on angular momentum theory [1–4]. It has applications in atomic physics [5, 6] and loop quantum gravity [7]. In this paper, we derive an asymptotic formula for the 12j symbol in the limit of one small and 11 large angular momenta.

There are two special formulas for the exact 12j symbol when one of its 12 arguments is zero [8]. These special formulas are displayed in Eq. (1) and Eq. (2). In an earlier paper [9], we derived an asymptotic formula of the 12j symbol where the zero parameter in Eq. (1) is replaced by a small parameter, and the other 11 parameters are taken to be large. In this paper, we will derive an asymptotic formula for the 12j symbol where the zero parameter in Eq. (2) is replaced by a small parameter, and the other 11 parameters are taken to be large. In this paper, we will derive an asymptotic formula for the 12j symbol where the zero parameter in Eq. (2) is replaced by a small parameter, and the other 11 parameters are taken to be large.

The main theoretical tool we use is a generalization of the Born-Oppenheimer approximation, called multicomponent WKB theory [9–13], in which the small angular momenta are modeled by exact linear algebra, and the large angular momenta are modeled by a WKB wave function. Each wave function in this model consists of a spinor factor and a factor in the form of a scalar WKB solution. A gauge-invariant expression for the resulting multicomponent WKB wave function is developed in the semiclassical analysis of the 9j symbol with small and large angular momenta [13]. This gauge-invariant expression plays a crucial role in deriving the results in [9, 13], as well as the result in this paper. Thus, this paper assumes familiarity with it.

In our earlier paper [9], we find that the first type of asymptotic formula for the 12j symbol is based on the geometry associated with the 9j symbol on the right hand side of Eq. (1). Thus, we expect the second type of asymptotic formulas for the 12j symbol with a small angular momentum to be expressed in terms of geometries associated with the two 6j symbols on the right hand side of Eq. (2). This is in fact the case. The asymptotic formula of the 6j symbol in terms of the Ponzano-Regge phase [14] is well known from the role it plays in Regge gravity [15] and topological quantum field theory [16, 17]. Using this asymptotic formula for the 6j symbol, we find that the second type of asymptotic formula for the 12jsymbol contains two Ponzano-Regge phases.

We will now give an outline of this paper. In Sec. II, we display two special formulas for the exact 12j symbol, and then express the 12j symbol as an inner product between two multicomponent wave functions. In Sec. III, we use the procedure outlined in [13] to find the gaugeinvariant multicomponent WKB form of these wave functions. In Sec. IV, based on the methods developed in [18], we sketch the semiclassical analysis of these Lagrangian manifolds and use the Ponzano Regge formula to confirm the result of the analysis. In Sec. V, we find the spinor inner products at the intersections of the Lagrangian manifolds. Putting it all together, we derive an asymptotic formula for the 12j symbol in Sec. VI. The last section contains comments and discussions.

II. THE 12j-SYMBOL

The 12j symbol was first defined by Jahn and Hope [8] in 1954. The appendix of their paper gives two special formulas for the 12j symbol when one of its 12 parameters is zero. In the following, we rewrite Eq. (A9) and Eq. (A8) in that appendix using a more convenient labeling.

^{*} liangyu@wigner.berkeley.edu

$$\begin{cases} j_1 & j_2 & j_{12} & j_{12} \\ j_3 & j_4 & j_{34} & j_{13} \\ j_{13} & j_{24} & 0 & j_6 \end{cases} = \begin{cases} 0 & j_{13} & j_{13} & j_3 \\ j_{12} & j_6 & j_{34} & j_2 \\ j_{12} & j_{24} & j_1 & j_4 \end{cases} = \begin{cases} j_6 & j_{12} & j_{34} & j_3 \\ j_{13} & 0 & j_{13} & j_2 \\ j_{24} & j_{12} & j_4 & j_1 \end{cases} = \begin{cases} j_4 & j_2 & j_{24} & j_{13} \\ j_3 & j_1 & j_{13} & j_{12} \\ j_{34} & j_{12} & j_6 & 0 \end{cases}$$
$$= \frac{1}{\sqrt{[j_{12}][j_{13}]}} \begin{cases} j_1 & j_2 & j_{12} \\ j_3 & j_4 & j_{34} \\ j_{13} & j_{24} & j_6 \end{cases}$$
(1)

where the square bracket notation [c] stands for [c] = 2c + 1. In this paper, we will replace the zero parameter in Eq. (2) by a nonzero small parameter $j_2 = s_2$, and take the other 11 parameters to be large compared to s_2 .

From Eq. (A4) in [8], the 12j symbol is defined as a scalar product

$$\left\{ \begin{array}{ccc} j_1 & s_2 & j_{12} & j_{346} \\ j_3 & j_4 & j_{34} & j_{135} \\ j_{13} & j_{24} & j_5 & j_6 \end{array} \right\} = \frac{\langle b|a\rangle}{\{[j_{12}][j_{34}][j_{13}][j_{24}][j_{346}][j_{135}]\}^{\frac{1}{2}}}$$
(3)

where the square bracket notation $[\cdot]$ again denotes [c] = 2c+1, and $|a\rangle$ and $|b\rangle$ are normalized simultaneous eigenstates of lists of operators with certain eigenvalues. We will ignore the phase conventions of $|a\rangle$ and $|b\rangle$ for now, since we did not use them to derive our formula. In our notation, the two states are

$$|a\rangle = \begin{vmatrix} \hat{I}_{1} \mathbf{S}_{2}^{2} \hat{I}_{3} \hat{I}_{4} \hat{I}_{5} \hat{I}_{6} \hat{\mathbf{J}}_{12}^{2} \hat{\mathbf{J}}_{34}^{2} \hat{\mathbf{J}}_{346}^{2} \hat{\mathbf{J}}_{tot} \\ j_{1} s_{2} j_{3} j_{4} j_{5} j_{6} j_{12} j_{34} j_{346} \mathbf{0} \end{vmatrix}$$
(4)

$$|b\rangle = \begin{vmatrix} \hat{I}_1 \, \mathbf{S}_2^2 \, \hat{I}_3 \, \hat{I}_4 \, \hat{I}_5 \, \hat{I}_6 \, \hat{\mathbf{J}}_{13}^2 \, \hat{\mathbf{J}}_{24}^2 \, \hat{\mathbf{J}}_{135}^2 \, \hat{\mathbf{J}}_{\text{tot}} \\ j_1 \, s_2 \, j_3 \, j_4 \, j_5 \, j_6 \, j_{13} \, j_{24} \, j_{135} \, \mathbf{0} \end{vmatrix}$$
(5)

In the above notation, the large ket lists the operators on the top row, and the corresponding quantum numbers are listed on the bottom row. The hat is used to distinguish differential operators from their symbols, that is, the associated classical functions.

The states $|a\rangle$ and $|b\rangle$ live in a total Hilbert space of six angular momenta $\mathcal{H}_1 \otimes \mathcal{H}_3 \otimes \mathcal{H}_4 \otimes \mathcal{H}_5 \otimes \mathcal{H}_6 \otimes \mathcal{H}_s$, where $s = s_2$. Each large angular momentum \mathbf{J}_r , r =1,3,4,5,6, is represented by a Schwinger Hilbert space of two harmonic oscillators, namely, $\mathbf{H}_r = L^2(\mathbb{R}^2)$ [19]. The small angular momentum **S** is represented by the usual 2s+1 dimensional representation of SU(2), that is, $\mathcal{H}_s = \mathbb{C}^{2s+1}$.

Let us now define the lists of operators in (4) and (5). First we look at the operators \hat{I}_r , r = 1, 3, 4, 5, 6, and \mathbf{J}_{34}^2 , \mathbf{J}_{346}^2 , \mathbf{J}_{13}^2 , \mathbf{J}_{135}^2 , which act only on the large angular momentum spaces \mathcal{H}_r , each of which can be viewed as a space of wave functions $\psi(x_{r1}, x_{r2})$ for two harmonic oscillators of unit frequency and mass. Let $\hat{a}_{r\mu} = (\hat{x}_{r\mu} + i\hat{p}_{r\mu})/\sqrt{2}$ and $\hat{a}_{r\mu}^{\dagger} = (\hat{x}_{r\mu} - i\hat{p}_{r\mu})/\sqrt{2}$, $\mu = 1, 2$, be the usual annihilation and creation operators. The operators \hat{I}_r and \hat{J}_{ri} are constructed from these differential operators \hat{a} and \hat{a}^{\dagger} as follows,

$$\hat{I}_r = \frac{1}{2} \hat{a}_r^{\dagger} \hat{a}_r , \qquad \hat{J}_{ri} = \frac{1}{2} \hat{a}_r^{\dagger} \sigma_i \hat{a}_r , \qquad (6)$$

where i = 1, 2, 3, and σ_i are the Pauli matrices. The quantum numbers j_r , r = 1, 3, 4, 5, 6 specify the eigenvalues of both \hat{I}_r and \hat{J}_r^2 , to be j_r and $j_r(j_r + 1)$, respectively.

The operators $\hat{\mathbf{J}}_{34}^2$, $\hat{\mathbf{J}}_{346}^2$, $\hat{\mathbf{J}}_{13}^2$, $\hat{\mathbf{J}}_{135}^2$ that define intermediate coupling of the large angular momenta are defined by partial sums of $\hat{\mathbf{J}}_r$,

$$\hat{\mathbf{J}}_{34} = \hat{\mathbf{J}}_3 + \hat{\mathbf{J}}_4, \qquad \hat{\mathbf{J}}_{346} = \hat{\mathbf{J}}_3 + \hat{\mathbf{J}}_4 + \hat{\mathbf{J}}_6.$$
 (7)

$$\hat{\mathbf{J}}_{13} = \hat{\mathbf{J}}_1 + \hat{\mathbf{J}}_3, \qquad \hat{\mathbf{J}}_{135} = \hat{\mathbf{J}}_1 + \hat{\mathbf{J}}_3 + \hat{\mathbf{J}}_5.$$
 (8)

The quantum numbers j_i , i = 34, 346, 13, 135 specify the eigenvalues of the operators $\hat{\mathbf{J}}_i^2$ to be $j_i(j_i+1)$, for i = 34, 346, 13, 135. See [19] for more detail on the Schwinger model.

Now we turn our attention to the operator S^2 that act only on the small angular momentum space \mathbb{C}^{2s+1} . Let **S** be the vector of dimensionless spin operators represented by 2s + 1 dimensional matrices that satisfy the SU(2) commutation relations

$$[S_i, S_j] = i \,\epsilon_{ijk} \,S_k \,. \tag{9}$$

The Casimir operator, $\mathbf{S}^2 = s(s+1)$, is proportional to the identity operator, so its eigenvalue equation is trivially satisfied.

The remaining operators $\hat{\mathbf{J}}_{12}^2$, $\hat{\mathbf{J}}_{24}^2$, and $\hat{\mathbf{J}}_{\text{tot}}$ are nondiagonal matrices of differential operators. They are defined in terms of the operators \hat{I}_r , $\hat{\mathbf{J}}_{ri}$, and \mathbf{S}_i as follows,

$$(\hat{J}_{12}^2)_{\alpha\beta} = [J_1^2 + \hbar^2 s(s+1)]\delta_{\alpha\beta} + 2\hat{\mathbf{J}}_1 \cdot \mathbf{S}_{\alpha\beta}, \qquad (10)$$

$$(\hat{J}_{24}^2)_{\alpha\beta} = [J_4^2 + \hbar^2 s(s+1)]\delta_{\alpha\beta} + 2\hat{\mathbf{J}}_4 \cdot \mathbf{S}_{\alpha\beta}, \qquad (11)$$

$$(\mathbf{\hat{J}}_{tot})_{\alpha\beta} = (\mathbf{\hat{J}}_1 + \mathbf{\hat{J}}_3 + \mathbf{\hat{J}}_4 + \mathbf{\hat{J}}_5 + \mathbf{\hat{J}}_6)\delta_{\alpha\beta} + \hbar \mathbf{S}_{\alpha\beta}.(12)$$

These three operators act nontrivially on both the large and small angular momentum Hilbert spaces.

III. MULTICOMPONENT WKB WAVEFUNCTIONS

We follow the approach used in [13] to find a gaugeinvariant form of the multicomponent wave functions $\psi^a_{\alpha}(x) = \langle x, \alpha | a \rangle$ and $\psi^b_{\alpha}(x) = \langle x, \alpha | b \rangle$. Let us focus on $\psi^a_{\alpha}(x)$, since the treatment for ψ^b is analogous. We will drop the index *a* for now.

Let \hat{D}_i , i = 1, ..., 12 denote the the operators listed in the definition of $|a\rangle$ in Eq. (4). We seek a unitary operator \hat{U} , such that \hat{D}_i for all i = 1, ..., 12 are diagonalized when conjugated by \hat{U} . In other words,

$$\hat{U}^{\dagger}_{\alpha\,\mu}(\hat{D}_i)_{\alpha\,\beta}\,\hat{U}_{\beta\,\nu} = (\hat{\Lambda}_i)_{\mu\,\nu}\,,\tag{13}$$

where $\hat{\Lambda}_i$, i = 1, ..., 12 is a list of diagonal matrix operators. Let $\phi^{(\mu)}$ be the simultaneous eigenfunction for the μ^{th} diagonal entries $\hat{\lambda}_i$ of the operators $\hat{\Lambda}_i$, i = 1, ..., 12. Then we obtain a simultaneous eigenfunction $\psi^{(\mu)}_{\alpha}$ of the original list of operators \hat{D}_i from

$$\psi_{\alpha}^{(\mu)} = \hat{U}_{\alpha\,\mu}\,\phi^{(\mu)}\,.\tag{14}$$

Since we are interested in ψ_{α} only to first order in \hbar , all we need are the zeroth order Weyl symbol matrix U of \hat{U} , and the first order symbol matrix Λ_i of $\hat{\Lambda}_i$. The resulting asymptotic form of the wave function $\psi(x)$ is a product of a scalar WKB part Be^{iS} and a spinor part τ , that is,

$$\psi_{\alpha}^{(\mu)}(x) = B(x) \, e^{i \, S(x)/\hbar} \, \tau_{\alpha}^{(\mu)}(x,p) \,. \tag{15}$$

Here the action S(x) and the amplitude B(x) are simultaneous solutions to the Hamilton-Jacobi and the transport equations, respectively, that are associated with the Hamiltonians $\lambda_i^{(\mu)}$. The spinor τ^{μ} is the μ^{th} column of the matrix U,

$$\tau_{\alpha}^{(\mu)}(x,p) = U_{\alpha\mu}(x,p), \qquad (16)$$

where $p = \partial S(x) / \partial x$.

The Weyl symbols of the operators \hat{I}_r and \hat{J}_{ri} , r = 1, 3, 4, 5, 6, are $I_r - 1/2$ and J_{ri} , respectively, where

$$I_{r} = \frac{1}{2} \sum_{\mu} \overline{z}_{r\mu} z_{r\mu} , \qquad J_{ri} = \frac{1}{2} \sum_{\mu\nu} \overline{z}_{r\mu} (\sigma^{i})_{\mu\nu} z_{r\nu} , \quad (17)$$

and where $z_{r\mu} = x_{r\mu} + ip_{r\mu}$ and $\overline{z}_{r\mu} = x_{r\mu} - ip_{r\mu}$ are the symbols of \hat{a} and \hat{a}^{\dagger} , respectively. The symbols of the remaining operators have the same expressions as Eqs. (7), (8), (10)-(12), but without the hats.

Among the operators D_i , J_{12}^2 and the vector of the three operators $\hat{\mathbf{J}}_{\text{tot}}$ are non-diagonal. By looking at (10), the expression for \hat{J}_{12}^2 , we see that the zeroth order term of the symbol matrix J_{12}^2 is already proportional to the identity matrix, so the spinor τ must be an eigenvector for the first order term $\mathbf{J}_1 \cdot \mathbf{S}$. Let $\tau^{(\mu)}(\mathbf{J}_1)$ be the eigenvector of the matrix $\mathbf{J}_1 \cdot \mathbf{S}$ with eigenvalue μJ_1 , that is, it satisfies

$$(\mathbf{J}_1 \cdot \mathbf{S})_{\alpha\beta} \tau_{\beta}^{(\mu)} = \mu J_1 \tau_{\beta}^{(\mu)} , \qquad (18)$$

where $\mu = -s, \ldots, +s$. In order to preserve the diagonal symbol matrices J_1 through the unitary transformation, we must choose the spinor $\tau^{(\mu)}$ to depend only on the direction of \mathbf{J}_1 . One possible choice of $\tau^{(\mu)}$ is the north standard gauge, (see Appendix A of [11]), in which the spinor $\delta_{\alpha \mu}$ is rotated along a great circle from the z-axis to the direction of \mathbf{J}_1 . Explicitly,

$$\tau_{\alpha}^{(\mu)}(\mathbf{J}_{1}) = e^{i(\mu-\alpha)\phi_{1}} d_{\alpha\,\mu}^{(s)}(\theta_{1}), \qquad (19)$$

where (θ_1, ϕ_1) are the spherical coordinates that specify the direction of \mathbf{J}_1 . Note that this is not the only choice, since Eq. (18) is invariant under a local U(1) gauge transformations. In other words, any other spinor $\tau' = e^{ig(\mathbf{J}_1)} \tau$ that is related to τ by a U(1) gauge transformation satisfies Eq. (18). This local gauge freedom is parametrized by the vector potential,

$$\mathbf{A}_{1}^{(\mu)} = i(\tau^{(\mu)})^{\dagger} \frac{\partial \tau^{(\mu)}}{\partial \mathbf{J}_{1}}, \qquad (20)$$

which transforms as $\mathbf{A}^{(\mu)'} = \mathbf{A}^{(\mu)} - \nabla_{\mathbf{J}_1}(g)$ under a local gauge transformation. Moreover, the gradient of the spinor can be expressed in terms of the vector potential, (Eq. (A.22) in [11]), as follows,

$$\frac{\partial \tau^{(\mu)}}{\partial \mathbf{J}_1} = i \left(-\mathbf{A}_1^{(\mu)} + \frac{\mathbf{J}_1 \times \mathbf{S}}{J_1^2} \right) \tau^{(\mu)} \,. \tag{21}$$

Once we obtain the complete set of spinors $\tau^{(\mu)}$, $\mu = -s, \ldots, s$, we can construct the zeroth order symbol matrix U of the unitary transformation \hat{U} from Eq. (16).

Now let us show that all the transformed symbol matrices of the operators in Eq. (4), namely, the Λ_i , are diagonal to first order. Let us write $\hat{\Lambda}[\hat{D}]$ to denote the operator $\hat{U}^{\dagger}\hat{D}\hat{U}$, and write $\Lambda[\hat{D}]$ for its Weyl symbol. First, consider the operators \hat{I}_r , r = 1, 3, 4, 5, 6, which are proportional to the identity matrix. Using the operator identity

$$[\hat{\Lambda}(\hat{I}_r)]_{\mu\nu} = \hat{U}^{\dagger}_{\alpha\mu}(\hat{I}_r\delta_{\alpha\beta})\hat{U}_{\beta\nu} = \hat{I}_r\delta_{\mu\nu} - \hat{U}^{\dagger}_{\alpha\mu}[\hat{U}_{\alpha\nu}, \,\hat{I}_r]\,,\tag{22}$$

we find

$$[\Lambda(\hat{I}_r)]_{\mu\nu} = (I_r - 1/2)\delta_{\mu\nu} - i\hbar U^*_{0\alpha\mu} \{U_{0\alpha\nu}, I_r\}, \quad (23)$$

where we have used the fact that the symbol of a commutator is a Poisson bracket. Since $U_{\alpha\mu} = \tau_{\alpha}^{(\mu)}$ is a function only of \mathbf{J}_{12} , and since the Poisson brackets $\{\mathbf{J}_1, I_r\} = 0$ vanish for all r = 1, 3, 4, 5, 6, the second term in Eq. (23) vanishes. We have

$$[\Lambda(\hat{I}_r)]_{\mu\nu} = (I_r - 1/2) \,\delta_{\mu\nu} \,. \tag{24}$$

Similarly, because $\{\mathbf{J}_1, J_{34}^2\} = 0$ and $\{\mathbf{J}_1, J_{346}^2\} = 0$, we find

$$[\Lambda(\hat{J}^2_{34})]_{\mu\nu} = J^2_{34}\,\delta_{\mu\nu}\,,\qquad [\Lambda(\hat{J}^2_{346})]_{\mu\nu} = J^2_{346}\,\delta_{\mu\nu}\,.$$
 (25)

Now we find the symbol matrices $\Lambda(\hat{\mathbf{J}}_{12})$ for the vector of operators $\hat{\mathbf{J}}_{12}$, where

$$[\hat{\Lambda}(\hat{\mathbf{J}}_{12})]_{\mu\nu} = \hat{U}^{\dagger}_{\alpha\mu}(\hat{\mathbf{J}}_{1}\delta_{\alpha\beta})\hat{U}_{\beta\nu} + \hbar \hat{U}^{\dagger}_{\alpha\mu}\mathbf{S}_{\alpha\beta}\hat{U}_{\beta\nu}.$$
 (26)

After converting the above operator equation to Weyl symbols, we find

$$[\Lambda(\hat{\mathbf{J}}_{12})]_{\mu\nu}$$
(27)
= $\mathbf{J}_{1}\delta_{\mu\nu} - i\hbar U^{*}_{\alpha\mu} \{U_{\alpha\mu}, \mathbf{J}_{1}\} + \hbar U^{*}_{\alpha\mu} \mathbf{S}_{\alpha\beta} U_{\beta\nu}$
= $\mathbf{J}_{1}\delta_{\mu\nu} - i\hbar \tau^{(\mu)*}_{\alpha} \{\tau^{(\nu)}_{\alpha}, \mathbf{J}_{1}\} + \hbar \tau^{(\mu)*}_{\alpha} \mathbf{S}_{\alpha\beta} \tau^{(\nu)}_{\beta}.$

Let us denote the second term above by $T^i_{\mu\nu}$, and use (21), the orthogonality of τ ,

$$\tau_{\alpha}^{(\mu)*} \tau_{\alpha}^{(\nu)} = \delta_{\mu\nu} , \qquad (28)$$

to get

$$T^{i}_{\mu\nu} = -i\hbar\tau^{(\mu)*}_{\alpha}\{\tau^{(\nu)}_{\alpha}, J_{1i}\}$$
(29)
$$= -i\hbar\tau^{(\mu)*}_{\alpha}\epsilon_{kji}\left(J_{1k}\frac{\partial\tau^{(\nu)}_{\alpha}}{\partial J_{1j}}\right)$$
$$= \hbar(\mathbf{A}^{(\mu)}_{1} \times \mathbf{J}_{1})_{i}\,\delta_{\mu\nu} + \hbar\frac{\mu J_{1i}}{J_{1}}\delta_{\mu\nu} - \hbar\,\tau^{(\mu)*}_{\alpha}S_{\alpha\beta}\tau^{(\nu)}_{\beta},$$

where in the second equality, we have used the reduced Lie-Poisson bracket (Eq. (30) in [19]) to evaluate the Poisson bracket $\{\tau, \mathbf{J}_1\}$, and in the third equality, we have used Eq. (21) for $\partial \tau / \partial \mathbf{J}_1$. Notice the term involving **S** in $T^i_{\mu\nu}$ in Eq. (29) cancels out the same term in $\Lambda(\mathbf{J}_{12})$ in Eq. (27), leaving us with a diagonal symbol matrix

$$[\Lambda(\hat{\mathbf{J}}_{12})]_{\mu\nu} = \mathbf{J}_1 \left[1 + \frac{\mu\hbar}{J_1} \right] + \hbar \, \mathbf{A}_1^{(\mu)} \times \mathbf{J}_1 \,. \tag{30}$$

Taking the square, we obtain

$$[\Lambda(\hat{\mathbf{J}}_{12}^2)]_{\mu\nu} = (J_1 + \mu\hbar)^2 \delta_{\mu\nu} \,. \tag{31}$$

Finally, let us look at the last three remaining operators $\mathbf{\hat{J}}_{tot}$ in Eq. (12). Since each of the the symbols \mathbf{J}_r for r = 3, 4, 5, 6 defined in Eq. (17) Poisson commutes with \mathbf{J}_1 , that is, $\{\mathbf{J}_1, \mathbf{J}_r\} = 0$, we find $\Lambda(\mathbf{\hat{J}}_r) =$ $\mathbf{J}_r - i\hbar U_0^{\dagger} \{U_0(\mathbf{J}_1), \mathbf{J}_r\} = \mathbf{J}_r$, for r = 3, 4, 5, 6. Using $\Lambda(\mathbf{\hat{J}}_{12})$ from Eq. (30), we obtain

$$[\Lambda(\hat{\mathbf{J}}_{\text{tot}})]_{\mu\nu}$$
(32)
= $\left[\mathbf{J}_1\left(1+\frac{\mu\hbar}{J_1}\right)+\hbar\mathbf{A}_1^{(\mu)}\times\mathbf{J}_1+(\mathbf{J}_3+\mathbf{J}_4+\mathbf{J}_5+\mathbf{J}_6)\right]\delta_{\mu\nu}.$

Therefore all Λ_i , $i = 1, \ldots, 12$ are diagonal.

Not counting the trivial eigenvalue equation for S^2 , we have 11 Hamilton-Jacobi equations associated with the Λ_i for each polarization μ in the 20 dimensional phase space \mathbb{C}^{10} . It turns out that not all of them are functionally independent. In particular, the Hamilton-Jacobi equations $\Lambda(\hat{J}_1^2) = J_1^2\hbar = (j_1 + 1/2)\hbar$ and $\Lambda(\hat{J}_{12}^2) =$ $(J_1 + \mu\hbar)^2 = (j_{12} + 1/2)^2\hbar^2$ are functionally dependent. For them to be consistent, we must pick out the polarization $\mu = j_{12} - j_1$. This reduces the number of independent Hamilton-Jacobi equations for S(x) from 11 to 10, half of the dimension of the phase space \mathbb{C}^{10} . These ten equations define the Lagrangian manifold associated with the action S(x).

Now let us restore the index a. We express the multicomponent wave function $\psi^a_{\alpha}(x)$ in the form of Eq. (15),

$$\psi^a_\alpha(x) = B_a(x) \, e^{iS_a(x)/\hbar} \, \tau^a_\alpha(x, p) \,. \tag{33}$$

Here the action $S_a(x)$ is the solution to the ten Hamilton-Jacobi equations associated with the μ^{th} entries λ_i^a of 10 of the symbol matrices Λ_i^a , given by

$$I_{1} = (j_{1} + 1/2)\hbar, \qquad (34)$$

$$I_{3} = (j_{3} + 1/2)\hbar, \qquad (34)$$

$$I_{4} = (j_{4} + 1/2)\hbar, \qquad I_{5} = (j_{5} + 1/2)\hbar, \qquad I_{6} = (j_{6} + 1/2)\hbar, \qquad I_{6} = (j_{6} + 1/2)\hbar, \qquad J_{34}^{2} = (j_{34} + 1/2)^{2}\hbar^{2}, \qquad J_{346}^{2} = (j_{346} + 1/2)^{2}\hbar^{2}, \qquad J_{446}^{(a)} = \mathbf{J}_{1} \left[1 + \frac{\mu\hbar}{J_{1}} \right] + \hbar \mathbf{A}_{1} \times \mathbf{J}_{1} + (\mathbf{J}_{3} + \mathbf{J}_{4} + \mathbf{J}_{5} + \mathbf{J}_{6}) = \mathbf{0}$$

and $\tau^a = \tau^{(\mu)}$ with $\mu = j_{12} - j_1$. Note that all the Hamiltonians in Eq. (34) except the last three, $\mathbf{J}_{\text{tot}}^{(a)}$, preserve the vector value of \mathbf{J}_1 and \mathbf{J}_5 along their Hamiltonian flows.

We carry out an analogous analysis for $\psi^b(x)$. The result is

$$\psi^b_\alpha(x) = B_b(x) \, e^{iS_b(x)/\hbar} \, \tau^b_\alpha(x, p) \,, \tag{35}$$

where $S_b(x)$ is the solution to the following 10 Hamilton-Jacobi equations:

$$I_{1} = (j_{1} + 1/2)\hbar, \qquad (36)$$

$$I_{3} = (j_{3} + 1/2)\hbar, \qquad (36)$$

$$I_{4} = (j_{4} + 1/2)\hbar, \qquad I_{5} = (j_{5} + 1/2)\hbar, \qquad I_{6} = (j_{6} + 1/2)\hbar, \qquad I_{13} = (j_{13} + 1/2)^{2}\hbar^{2}, \qquad J_{135}^{2} = (j_{135} + 1/2)^{2}\hbar^{2}, \qquad J_{135}^{2} = (j_{135} + 1/2)^{2}\hbar^{2}, \qquad J_{tot}^{(b)} = \mathbf{J}_{4} \left[1 + \frac{\nu\hbar}{J_{4}} \right] + \hbar \mathbf{A}_{4} \times \mathbf{J}_{4} + (\mathbf{J}_{1} + \mathbf{J}_{3} + \mathbf{J}_{5} + \mathbf{J}_{6}) = \mathbf{0}.$$

Here the spinor $\tau^b = \tau_b^{(\nu)}$ satisfies

$$(\mathbf{J}_4 \cdot \mathbf{S})_{\alpha\beta} \, (\tau_b^{(\nu)})_\beta = \nu J_4 \, (\tau_b^{(\nu)})_\beta \,, \tag{37}$$

where $\nu = j_{24} - j_4$.

The vector potential \mathbf{A}_4 is defined by

$$\mathbf{A}_4 = i(\tau^b)^{\dagger} \frac{\partial \tau^b}{\partial \mathbf{J}_4} \,. \tag{38}$$

Again, note that all the Hamiltonians except the last three, $\mathbf{J}_{\text{tot}}^{(b)}$, preserve the value of \mathbf{J}_4 and \mathbf{J}_6 along their Hamiltonian flows.

We follow the procedure described by the analysis preceding Eq. (69) in [13] to transform the wave functions into their gauge-invariant form. The result is a gaugeinvariant representation of the wave function,

$$\psi^{a}(x) = B_{a}(x) e^{iS_{a}^{6js}(x)/\hbar} \left[U_{a}(x) \tau^{a}(x_{0}) \right].$$
(39)

where the action $S_a^{6js}(x)$ is the integral of p dx starting at a point z_0 , which is the lift of a reference point x_0 in 4) the Lagrangian manifold \mathcal{L}_a^{6js} . The Lagrangian manifold \mathcal{L}_a^{6js} is defined by the following equations:

$$I_{1} = (j_{1} + 1/2)\hbar, \qquad (40)$$

$$I_{3} = (j_{3} + 1/2)\hbar, \qquad I_{4} = (j_{4} + 1/2)\hbar, \qquad I_{5} = (j_{5} + 1/2)\hbar, \qquad I_{6} = (j_{6} + 1/2)\hbar, \qquad I_{3}^{2}_{44} = (j_{34} + 1/2)^{2}\hbar^{2}, \qquad J_{3}^{2}_{46} = (j_{346} + 1/2)^{2}\hbar^{2}, \qquad J_{\text{tot}} = \mathbf{J}_{1} + \mathbf{J}_{3} + \mathbf{J}_{4} + \mathbf{J}_{5} + \mathbf{J}_{6} = \mathbf{0}.$$

The rotation matrix $U_a(x)$ that appears in Eq. (39) is determined by the SO(3) rotation that transforms the shape configuration of \mathbf{J}_1 and \mathbf{J}_5 at the reference point $z_0 = (x_0, p(x_0))$ on \mathcal{L}_a^{6js} to the shape configuration of \mathbf{J}_1 and \mathbf{J}_5 at the point z = (x, p(x)) on \mathcal{L}_a^{6js} . Here \mathbf{J}_1 and \mathbf{J}_5 are functions of z and are defined in Eq. (17).

Similarly, the multicomponent wave function for the state $|b\rangle$ has the following form,

$$\psi^{b}(x) = B_{b}(x) e^{iS_{b}^{6js}(x)/\hbar} \left[U_{b}(x) \tau^{b}(x_{0}) \right] , \qquad (41)$$

where the action $S_b^{6js}(x)$ is the integral of $p \, dx$ starting at a point that is the lift of x_0 onto the Lagrangian manifold \mathcal{L}_b^{6js} . The Lagrangian manifold \mathcal{L}_b^{6js} is defined by the following equations:

$$I_{1} = (j_{1} + 1/2)\hbar, \qquad (42)$$

$$I_{3} = (j_{3} + 1/2)\hbar, \qquad I_{4} = (j_{4} + 1/2)\hbar, \qquad I_{5} = (j_{5} + 1/2)\hbar, \qquad I_{6} = (j_{6} + 1/2)\hbar, \qquad I_{6} = (j_{13} + 1/2)^{2}\hbar^{2}, \qquad J_{135}^{2} = (j_{135} + 1/2)^{2}\hbar^{2}, \qquad J_{tot} = \mathbf{J}_{1} + \mathbf{J}_{3} + \mathbf{J}_{4} + \mathbf{J}_{5} + \mathbf{J}_{6} = \mathbf{0}.$$

The rotation matrix $U_b(x)$ that appears in Eq. (41) is determined by the SO(3) rotation that transform the shape configuration of \mathbf{J}_4 and \mathbf{J}_6 at the reference point $z_0 = (x_0, p(x_0))$ on \mathcal{L}_b^{6js} to the shape configuration of \mathbf{J}_4 and \mathbf{J}_6 at the point z = (x, p(x)) on \mathcal{L}_b^{6js} .

Taking the inner product of the wave functions, and treating the spinors as part of the slowly varying amplitudes, we find

$$\langle b|a\rangle = e^{i\kappa} \sum_{k} \Omega_k \exp\{i[S_a^{6js}(z_k) - S_b^{6js}(z_k) - \mu_k \pi/2]/\hbar\} \\ \left(U_b^{0k} \tau^b(z_0)\right)^{\dagger} \left(U_a^{0k} \tau^a(z_0)\right).$$
(43)

In the above formula, the sum is over the components of the intersection set \mathcal{M}_k between the two Lagrangian manifolds \mathcal{L}_a^{6js} and \mathcal{L}_b^{6js} . The point z_k is any point in the *k*th component. The amplitude Ω_k and the Maslov index μ_k are the results of doing the stationary phase approximation of the inner product without the spinors. Each rotation matrix U_a^{0k} is determined by a path $\gamma^{a(0k)}$ that goes from z_0 to z_k along \mathcal{L}_a^{6js} , and U_b^{0k} is similarly defined. The formula (43) is independent of the choice of z_k , because any other choice z'_k will multiply both U_a^{0j} and U_b^{0j} by the same additional rotation matrix which cancels out in the product $(U_b^{0k})^{\dagger} U_a^{0k}$.

IV. THE LAGRANGIAN MANIFOLDS

We now analyze the Lagrangian manifolds \mathcal{L}_{a}^{6js} and \mathcal{L}_{b}^{6js} , defined by the Hamilton-Jacobi equations Eq. (40) and Eq. (42), respectively. We focus on \mathcal{L}_{a}^{6js} first, since the treatment for \mathcal{L}_{b}^{6js} is analogous. Let $\pi : \Phi_{5j} \to \Lambda_{5j}$ denote the projection of the large phase space $\Phi_{5j} = (\mathbb{C}^2)^5$ onto the angular momentum space $\Lambda_{5j} = (\mathbb{R}^3)^5$, through the functions \mathbf{J}_{ri} , r = 1, 3, 4, 5, 6. The first six equations, $I_r = j_r + 1/2$, r = 1, 3, 4, 5, 6. The three equations for the total angular momentum,

$$\mathbf{J}_{\text{tot}} = \mathbf{J}_1 + \mathbf{J}_3 + \mathbf{J}_4 + \mathbf{J}_5 + \mathbf{J}_6 = \mathbf{0},$$
 (44)

constrains the five vectors \mathbf{J}_i , i = 1, ..., 6 to form a close polygon. The remaining two equations

$$J_{34}^2 = (j_{34} + 1/2)^2 \hbar^2 , \qquad (45)$$

$$J_{346}^2 = J_{15}^2 = (j_{346} + 1/2)^2 \hbar^2 , \qquad (46)$$

put the vectors \mathbf{J}_3 , \mathbf{J}_4 into a 3-4-34 triangle, and put the vectors \mathbf{J}_1 , \mathbf{J}_5 into a 1-5-346 triangle. Thus, the vectors form a butterfly shape, illustrated in Fig. 1. This shape has two wings (J_3, J_4, J_{34}) and (J_1, J_5, J_{346}) that are free to rotate about the J_{34} and J_{346} edges, respectively. Moreover, the Hamilton-Jacobi equations are also invariant under an overall rotation of the vectors. Thus the projection of \mathcal{L}_a^{6js} onto the angular momentum space is diffeomorphic to $\mathrm{U}(1)^2 \times \mathrm{O}(3)$.

The orbit of the group $U(1)^5$ generated by I_r , r = 1, 3, 4, 5, 6 is a 5-torus. Thus \mathcal{L}_a^{6js} is a 5-torus bundle over a sub-manifold described by the butterfly configuration in Fig. 1. Altogether there is a $U(1)^7 \times SU(2)$ action on \mathcal{L}_a^{6js} . If we denote coordinates on $U(1)^7 \times SU(2)$ by $(\psi_1, \psi_2, \psi_3, \psi_4, \psi_6, \theta_{34}, \theta_{346}, u)$, where $u \in SU(2)$ and where the five angles are the 4π -periodic evolution variables corresponding to $(I_1, I_3, I_4, I_5, I_6, \mathbf{J}_{34}^2, \mathbf{J}_{346}^2)$, respectively, then the isotropy subgroup is generated by three elements, say $x = (2\pi, 2\pi, 2\pi, 2\pi, 2\pi, 0, 0, -1)$, $y = (2\pi, 0, 0, 2\pi, 2\pi, 2\pi, 2\pi, 0, -1)$, and $z = (2\pi, 0, 0, 2\pi, 0, 0, 2\pi, -1)$. The isotropy subgroup

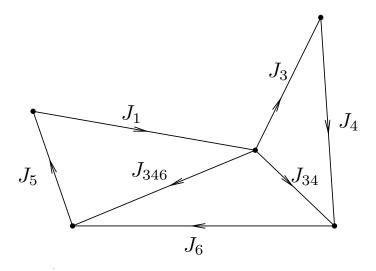


FIG. 1. The configuration of a point on \mathcal{L}_{a}^{6js} , projected onto the angular momentum space Λ_{5j} , and viewed in a single copy of \mathbb{R}^{3} .

itself is an Abelian group of eight elements, $(\mathbb{Z}_2)^3 = \{e, x, y, z, xy, xz, yz, xyz\}$. Thus the manifold \mathcal{L}_a^{6js} is topologically $\mathrm{U}(1)^7 \times \mathrm{SU}(2)/(\mathbb{Z}_2)^3$. The analysis for \mathcal{L}_b^{6js} is the same. Now it is easy to find the invariant measure on \mathcal{L}_a^{6js} and

Now it is easy to find the invariant measure on \mathcal{L}_{a}^{6js} and \mathcal{L}_{b}^{6js} . It is $d\psi_1 \wedge d\psi_3 \wedge d\psi_4 \wedge d\psi_5 \wedge d\psi_6 \wedge d\theta_{34} \wedge d\theta_{346} \wedge du$, where du is the Haar measure on SU(2). The volumes V_A of \mathcal{L}_{a}^{6js} and V_B of \mathcal{L}_{b}^{6js} with respect to this measure are

$$V_A = V_B = \frac{1}{8} (4\pi)^7 \times 16\pi^2 = 2^{15}\pi^9, \qquad (47)$$

where the 1/8 factor compensates for the 8-element isotropy subgroup.

We now examine the intersections of \mathcal{L}_{a}^{6js} and \mathcal{L}_{b}^{6js} in detail. Because the two lists of Hamilton-Jacobi equations Eq. (40) and Eq. (42) share the common equations $I_r = j_r + 1/2$, r = 1, 2, 3, 4, 6, the intersection in the large phase space Φ_{5j} is a 5-torus fiber bundle over the intersection of the projections in the angular momentum space Λ_{5j} . The intersections of the projections in Λ_{5j} require the five vectors \mathbf{J}_r , r = 1, 3, 4, 5, 6, to satisfy

$$|\mathbf{J}_{r}| = J_{r}, \qquad \sum_{r} \mathbf{J}_{r} = \mathbf{0},$$

$$\mathbf{J}_{3} + \mathbf{J}_{4}| = J_{34}, \qquad |\mathbf{J}_{3} + \mathbf{J}_{4} + \mathbf{J}_{6}| = J_{346}, \quad (48)$$

$$\mathbf{J}_{1} + \mathbf{J}_{3}| = J_{13}, \qquad |\mathbf{J}_{1} + \mathbf{J}_{3} + \mathbf{J}_{5}| = J_{135}.$$

These conditions imply that the six edges $J_3, J_{135}, J_{346}, J_4, J_{34}, J_6$ form a tetrahedron, and the six edges $J_3, J_{135}, J_{346}, J_1, J_{13}, J_5$ form another tetrahedron. The two tetrahedra share the common face (J_3, J_{135}, J_{346}) , as illustrated in Fig. 2. We can

.

use the procedure explained in the appendix of [20] to construct a tetrahedron with the six edge lengths $J_3, J_{135}, J_{346}, J_4, J_{34}, J_6$. This procedure gives us the vectors $\mathbf{J}_3, \mathbf{J}_{135}, \mathbf{J}_{346}, \mathbf{J}_1, \mathbf{J}_5, \mathbf{J}_{13}$. Then we use the following three conditions

$$\mathbf{J}_{4} \cdot \mathbf{J}_{4} = J_{4}^{2}
\mathbf{J}_{4} \cdot \mathbf{J}_{3} = \frac{1}{2} (J_{34}^{2} - J_{4}^{2} - J_{3}^{2})
\mathbf{J}_{4} \cdot \mathbf{J}_{135} = \frac{1}{2} (J_{4}^{2} + J_{135}^{2} - J_{6}^{2})$$
(49)

to solve for the vector \mathbf{J}_4 . In general, there are two solutions for \mathbf{J}_4 , corresponding to the two orientations of the second tetrahedron. See Fig. 2 and Fig. 3. Once we have \mathbf{J}_4 , we then use

$$\mathbf{J}_{34} = \mathbf{J}_3 + \mathbf{J}_4 \tag{50}$$

$$\mathbf{J}_6 = \mathbf{J}_{346} - \mathbf{J}_{34} \tag{51}$$

to construct the second tetrahedron with the six edges $J_3, J_{135}, J_{346}, J_4, J_{34}, J_6$.

The two solutions to Eq. (49) give rise two vector configurations that are not related by an O(3) symmetry. This means that there are four vector configurations satis fying Eqs. (48) that are not related by an SO(3) symmetry. The intersections in Φ_{5j} are the lifts of the intersections in Λ_{5j} . Therefore, the intersection of \mathcal{L}_a^{6js} consists of four disconnected subsets, where each subset is a 5-torus bundle over SO(3). Let us denote the two sets corresponding to the configuration in which the two tetrahedra are on opposite sides of the (J_3, J_{135}, J_{346}) triangle and its mirror image by I_{11}, I_{12} , and denote the configuration in which the two tetrahedra are on the same side of the triangle (J_3, J_{135}, J_{346}) and its mirror image by I_{21}, I_{22} . The vector configuration for a typical point in I_{11} is illustrated in Fig. 2, and the vector configuration for a typical point in I_{21} is illustrated in Fig. 3. Each intersection set is an orbit of the group $U(1)^5 \times SU(2)$, where $U(1)^5$ represent the phases of the five spinors and SU(2) is the diagonal action generated by \mathbf{J}_{tot} .

The isotropy subgroup of this group action is \mathbb{Z}_2 , generated by the element $(2\pi, 2\pi, 2\pi, 2\pi, 2\pi, -1)$, in coordinates $(\psi_1, \psi_3, \psi_4, \psi_5, \psi_6, u)$ for the group U(1)⁵ × SU(2), where $u \in$ SU(2). The volume of the intersection manifold I_{11} , I_{12} , I_{21} , or I_{22} , with respect to the measure $d\psi_1 \wedge d\psi_3 \wedge d\psi_4 \wedge d\psi_5 \wedge d\psi_6 \wedge du$, is

$$V_I = \frac{1}{2} (4\pi)^5 \times 16\pi^2 = 2^{13}\pi^7 , \qquad (52)$$

where the 1/2 factor compensates for the two element isotropy subgroup.

The amplitude determinant is given in terms of a determinant of Poisson brackets among distrinct Hamiltonians between the two lists of Hamilton-Jacobi equations in Eq. (40) and Eq. (42). In this case, those are (J_{34}, J_{346}) from

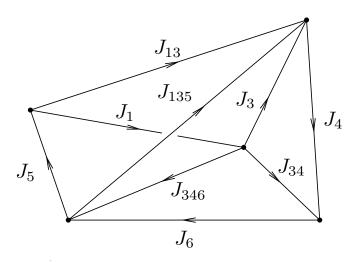


FIG. 2. The configuration of a point on the intersection set I_{11} , projected onto the angular momentum space Λ_{5i} .

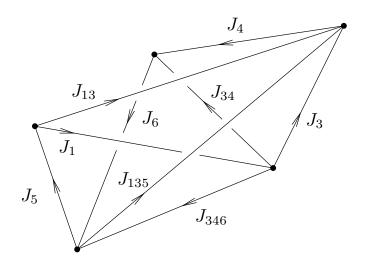


FIG. 3. The configuration of a point on the intersection set I_{21} , projected onto the angular momentum space Λ_{5j} .

Eq. (40) and (J_{13}, J_{135}) from Eq. (42). Thus the determinant of Poisson brackets is

$$\begin{vmatrix} \{J_{34}, J_{13}\} & \{J_{34}, J_{135}\} \\ \{J_{346}, J_{13}\} & \{J_{346}, J_{135}\} \end{vmatrix}$$

= $\frac{1}{J_{34}J_{346}J_{13}J_{135}} \begin{vmatrix} V_{341} & V_{346} \\ V_{135} & V_{3(46)(15)} \end{vmatrix}$
= $\frac{1}{J_{34}J_{346}J_{13}J_{135}} |V_{135}V_{346}|,$ (53)

where, in the last equality, we have used $V_{3(15)(46)} = \mathbf{J}_3 \cdot (\mathbf{J}_{46} \times \mathbf{J}_{15}) = 0$, since the edges (J_3, J_{46}, J_{15}) form a triangle. Here V_{ijk} is six times the volume of the tetrahedron generated from J_i, J_j, J_k , and is given by

$$V_{ijk} = \mathbf{J}_i \cdot (\mathbf{J}_j \times \mathbf{J}_k) \,. \tag{54}$$

The amplitude Ω_k in Eq. (43) can be inferred from Eq. (10) in [21]. In the present case, each Ω_k has the same expression Ω . It is

$$\Omega = \frac{(2\pi i)V_I}{\sqrt{V_A V_B}} \frac{\sqrt{J_{34} J_{346} J_{13} J_{135}}}{\sqrt{|V_{135} V_{346}|}}$$
$$= \frac{(2\pi i)2^{13} \pi^7}{2^{15} \pi^9} \frac{\sqrt{J_{34} J_{346} J_{13} J_{135}}}{\sqrt{|V_{135} V_{346}|}}$$
$$= \frac{i\sqrt{J_{34} J_{346} J_{13} J_{135}}}{2\pi \sqrt{|V_{135} V_{346}|}}.$$
 (55)

We now outline the calculation of the relative phase between the exponents $S_a(z_{12}) - S_b(z_{12})$ and $S_a(z_{11}) - S_b(z_{11})$, which can be written as an action integral

$$S^{(1)} = (S_a(z_{12}) - S_b(z_{12})) - (S_a(z_{11}) - S_b(z_{11})) = \oint p \, dx$$
(56)
around a closed loop that goes from z_{11} to z_{12} along \mathcal{L}_a^{6js}

and then back along \mathcal{L}_{b}^{6js} . We shall construct the closed loop giving the relative phase $S^{(1)}$ by following the Hamiltonian flows of various observables. This loop consists of four paths, and it is illustrated in the large phase space Φ_{5j} in Fig. 4. The loop projects onto a loop in the angular momentum space Λ_{5j} , which is illustrated in Fig. 5. We take the starting point $p \in I_{11}$ of Fig. 4 to lie in the 5-torus fiber above a solution of Eq. (48). The projection of p in Λ_{5j} is illustrated in part (a) of Fig. 5.

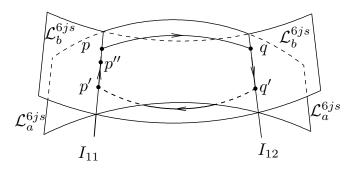


FIG. 4. The loop from a point $p \in I_{11}$ to $q \in I_{12}$ along \mathcal{L}_a^{6js} , and then to $q' \in I_{12}$ along I_{12} , and then to $p' \in I_{11}$ along \mathcal{L}_b^{6js} , and finally back to p'' and then to p along I_{11} .

First we follow the \mathbf{J}_{34}^2 -flow and then the \mathbf{J}_{346}^2 -flow to trace out a path that takes us along \mathcal{L}_a^{6js} from a point p in I_{11} to a point q in I_{12} . Let the angles of rotations be $2\phi_{34}$ and $2\phi_{346}$, respectively, where ϕ_{12} is the angle between the triangles 3-4-34 and 34-6-346, and ϕ_{346} is the angle between the triangles 34-6-346 and 1-5-346. These rotations effectively reflect all five vectors \mathbf{J}_r , r = 1, 3, 4, 5, 6

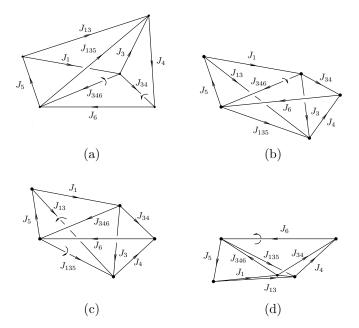


FIG. 5. The loop from Fig. 4 projected onto a loop $(a) \rightarrow (b) \rightarrow (c) \rightarrow (d) \rightarrow (a)$ in Λ_{5j} .

across the triangle 1-5-346, taking us from part (a) to part (b) of Fig. 5.

Next, we follow the Hamiltonian flow generated by $-\mathbf{j}_{346} \cdot \mathbf{J}_{tot}$ along I_{12} , which generates an overall rotation of all the vectors around $-\mathbf{j}_{346}$. Let the angle of rotation be $2\phi_{346}$ defined above. This brings the triangle 34-6-346 back to its original position. However, the triangle 1-5-346 is now rotated to the other side of triangle 34-6-346, as illustrated in part (c) of Fig. 5. Effectively, the actions on all five vectors \mathbf{J}_r , r = 1, 3, 4, 5, 6 from part (a) to part (c) of Fig. 5 has been to reflect them across the 34-6-346 triangle.

To go back to a point p' in I_{11} , we follow the \mathbf{J}_{13}^2 -flow and \mathbf{J}_{135}^2 -flow along \mathcal{L}_b^{6js} . Let the angle of rotations be $2\phi_{13}$ and $2\phi_{135}$, respectively, where ϕ_{13} is the angle between the triangle 1-3-13 and the triangle 13-5-135, and ϕ_{135} is the angle between the triangle 13-5-135 and the triangle 4-6-135. These rotations effectively reflect all the vectors across the 4-6-135 triangle, taking us from part (c) to part (d) of Fig. 5. Thus we arrive at a point $p' \in I_{11}$. We now use the fact that the product of two reflections is a rotation about the intersection of the two reflection planes. We note that the vector \mathbf{J}_6 is stationary under the reflection across the 34-6-346 plane, as well as across the 4-6-135 plane. Thus, the final rotation that brings all the vectors back to their original positions is generated by $-\mathbf{j}_6 \cdot \mathbf{J}_{\text{tot}}$ along I_{11} . It is an overall rotation of all the vectors about $-\mathbf{j}_6$ by an angle $2\phi_6$, where ϕ_6 is the angle between the 34-6-346 triangle and the 4-6-135 triangle. This rotation takes us from part (d) back to part (a) of Fig. 5. We denote the final point by p''in the large phase space. The points p and p'' have the

same projection in the angular momentum space Λ_{5j} . Thus the two points p and p'' differ only by the phases of the five spinors, which can be restored by following the Hamiltonian flows of $(I_1, I_3, I_4, I_5, I_6)$. This constitutes the last path from p'' to p.

To summarize the rotational history in the angular momentum space, we have applied the rotations

$$R(-\mathbf{j}_{6}, 2\phi_{6})R_{135}(\mathbf{j}_{135}', 2\phi_{135})R_{13}(\mathbf{j}_{13}', 2\phi_{13})R(-\mathbf{j}_{346}, 2\phi_{346})$$

$$R_{346}(\mathbf{j}_{346}, 2\phi_{346})R_{34}(\mathbf{j}_{34}, 2\phi_{34}), \qquad (57)$$

where R_{34} acts only on \mathbf{J}_3 and \mathbf{J}_4 , R_{346} acts only on \mathbf{J}_3 , \mathbf{J}_4 , and \mathbf{J}_6 , R_{13} acts only on \mathbf{J}_1 and \mathbf{J}_3 , R_{135} acts only on \mathbf{J}_1 , \mathbf{J}_3 , and \mathbf{J}_5 , and $R(-\mathbf{j}_{346}, 2\phi_{346})$, $R(-\mathbf{j}_6, 2\phi_6)$ acts on all five vectors. The corresponding SU(2) rotations, with the same axes and angles, take us from point p in Fig. 4 to another point p'' along the sequence $p \to q \to$ $q' \to p' \to p''$.

To compute the final five phases required to close the loop, we use the Hamilton-Rodrigues formula [22], in the same way as Eq. (46) in [18]. Let us start with vector \mathbf{J}_4 . The action of the rotations on this vector can be written

$$R(-\mathbf{j}_{6}, 2\phi_{6})R(-\mathbf{j}_{346}, 2\phi_{346})$$

$$R_{346}(\mathbf{j}_{346}, 2\phi_{346})R_{34}(\mathbf{j}_{34}, 2\phi_{34})\mathbf{J}_{4}$$

$$= R(-\mathbf{j}_{6}, 2\phi_{6})R_{34}(\mathbf{j}_{34}, 2\phi_{34})\mathbf{J}_{4}$$

$$= R(\mathbf{j}_{4}, 2\phi_{4})\mathbf{J}_{4}$$

$$= \mathbf{J}_{4}.$$
(58)

where we have used the Hamilton-Rodrigues formula in the second equality. Thus, we find that the product of the rotations acting on \mathbf{J}_4 is $R(\mathbf{j}_4, 2\phi_4)$, where ϕ_4 is the angle between the triangle 3-4-34 and the triangle 4-6-135. We can lift the rotations up to SU(2) with the same axis and angle. Its action on the spinor at p is a pure phase. To undo this pure phase, we follow the Hamiltonian flow of I_4 by an angle $-2\phi_4$, modulo 2π .

For the vector \mathbf{J}_6 , the rotations acting on it is simple.

$$R(-\mathbf{j}_{6}, 2\phi_{6})R(-\mathbf{j}_{346}, 2\phi_{346})R_{346}(\mathbf{j}_{346}, 2\phi_{346})\mathbf{J}_{6}$$

= $R(-\mathbf{j}_{6}, 2\phi_{6})\mathbf{J}_{6}$
= \mathbf{J}_{6} (59)

We can lift the rotations up to SU(2) with the same axis and angle. Its action on the spinor at p is a pure phase. To undo this pure phase, we follow the Hamiltonian flow of I_6 by an angle $-2\phi_6$.

Similarly, we can find the rotations acting on $\mathbf{J}_1, \mathbf{J}_3, \mathbf{J}_5$, and proceed to calculate the action integral as in [18]. Instead, we will take a shortcut and use the fact that the two Lagrangian manifolds \mathcal{L}_a^{6js} and \mathcal{L}_b^{6js} describe the WKB wave functions associated with the product of two 6j symbols on the right hand side of Eq. (2). The asymptotic limit of a product of two 6j symbol can be easily derived from the Ponzano-Regge formula for a single 6jsymbol.

$$\begin{cases} j_{346} \ j_3 \ j_{135} \\ j_4 \ j_6 \ j_{34} \end{cases} \begin{cases} j_{346} \ j_3 \ j_{135} \\ j_{13} \ j_5 \ j_1 \end{cases}$$

$$= \frac{1}{2\pi\sqrt{|V_{135}V_{346}|}} \cos\left(S_2 + \frac{\pi}{4}\right) \cos\left(S_1 + \frac{\pi}{4}\right)$$

$$= \frac{1}{4\pi\sqrt{|V_{135}V_{346}|}} \left[\cos\left(S_1 + S_2 + \frac{\pi}{2}\right) + \cos\left(S_1 - S_2\right)\right]$$
(60)

where the Ponzano-Regge phases S_1 and S_2 are

$$S_{1} = J_{4}\psi_{4} + J_{6}\psi_{6} + J_{34}\psi_{34} + J_{3}\psi_{3}^{(1)} + J_{135}\psi_{135}^{(1)} + J_{346}\psi_{346}^{(1)}$$
(61)

$$S_{2} = J_{1}\psi_{1} + J_{5}\psi_{5} + J_{15}\psi_{15} + J_{3}\psi_{3}^{(2)} + J_{135}\psi_{135}^{(2)} + J_{346}\psi_{346}^{(2)}$$
(62)

Here $\psi_4, \psi_6, \psi_{34}, \psi_3^{(1)}, \psi_{135}^{(1)}, \psi_{346}^{(1)}$ are the exterior dihedral angles of the tetrahedron formed by the six edges $J_4, J_6, J_{34}, J_3, J_{135}, J_{346}$, and $\psi_1, \psi_5, \psi_{15}, \psi_3^{(2)}, \psi_{135}^{(2)}, \psi_{346}^{(2)}$ are exterior dihedral angles of the tetrahedron formed by the six edges $J_1, J_5, J_{15}, J_3, J_{135}, J_{346}$. These two tetrahedra are illustrated in Fig. 2.

The action integral $\int p \, dx$ along the loop $p \to q \to q' \to p' \to p'' \to p$ in Fig. 4 can then be read off from Eq. (60). It is given by

$$S^{(1)} = 2(S_1 + S_2). (63)$$

The action integral along a similar closed loop from I_{21} to I_{22} and back to I_{21} is

$$S^{(2)} = 2(S_1 - S_2). (64)$$

The Maslov indices $\mu_1 = -2$ and $\mu_2 = 0$ can also be read off from Eq. (60). Putting the amplitudes Ω from Eq. (55) and the relative actions $S^{(1)}$ and $S^{(2)}$ and Maslov indices μ_1 and μ_2 into Eq. (43), we find

$$\langle b|a\rangle = \frac{\sqrt{J_{34}J_{346}J_{13}J_{135}}}{2\pi\sqrt{|V_{135}V_{346}|}} \{ e^{i\kappa_1} \left[(\tau^b(z_{11}))^{\dagger}(\tau^a(z_{11})) + e^{i(S^{(1)}+\pi)/\hbar} \left(U_b^{(1)}\tau^b(z_{11}) \right)^{\dagger} \left(U_a^{(1)}\tau^a(z_{11}) \right) \right]$$

+ $e^{i\kappa_2} \left[(\tau^b(z_{21}))^{\dagger}(\tau^a(z_{21})) + e^{i(S^{(2)})/\hbar} \left(U_b^{(2)}\tau^b(z_{21}) \right)^{\dagger} \left(U_a^{(2)}\tau^a(z_{21}) \right) \right]$ (65)

Here we have factored out two arbitrary phases $e^{i\kappa_1}$ and $e^{i\kappa_2}$ for the two pairs of stationary phase contributions. The rotation matrices $U_a^{(i)}$, i = 1, 2 are determined by the paths from z_{i1} to z_{i2} along \mathcal{L}_a^{6js} . Similarly the rotation matrices $U_b^{(i)}$, i = 1, 2, are determined by the paths from z_{i1} to z_{i2} along \mathcal{L}_b^{6js} .

V. THE SPINOR PRODUCTS

We now calculate the spinor products in Eq. (65). We choose the vector configurations associated with z_{11} to correspond to a particular orientation of the vectors. We put \mathbf{J}_1 along the z-axis, and put \mathbf{J}_5 inside the *xz*-plane, as illustrated in Fig. 6. Let the inclination and azimuth angles (θ, ϕ) denote the direction of the vector \mathbf{J}_4 . From Fig. 6, we see that ϕ is the angle between the $(\mathbf{J}_1, \mathbf{J}_5)$ plane and the $(\mathbf{J}_1, \mathbf{J}_4)$ plane. We denote this angle by $\phi = \phi_1$. The inclination angle θ is the angle between the vectors \mathbf{J}_1 and \mathbf{J}_4 .

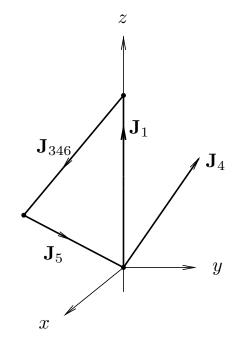


FIG. 6. The vector configuration at the point z_{11} in I_{11} .

The gauge choices for the spinors at the reference point z_{11} are arbitrary, and they only contribute a phase that can be absorbed into $e^{i\kappa_1}$. To be concrete, since \mathbf{J}_1 points in the z direction, we choose the spinor $\tau^a(z_{11})$ to be the μ^{th} standard eigenvector for S_z , that is,

$$\tau^a_\alpha(z_{11}) = \delta_{\alpha\mu} \,. \tag{66}$$

For the spinor $\tau^{b}(z_{11})$, we choose it to be an eigenvector of $\mathbf{J}_{4} \cdot \mathbf{S}$ in the north standard gauge, that is,

$$\tau^b_\alpha(z_{11}) = e^{i(\alpha-\nu)\phi_1} d^s_{\nu\alpha}(\theta) \,. \tag{67}$$

Taking the spinor inner product, we obtain

$$(\tau^b(z_{11}))^{\dagger}(\tau^a(z_{11})) = e^{-i(\mu-\nu)\phi_1} d^s_{\nu\mu}(\theta).$$
 (68)

To evaluate the other spinor product at z_{12} , we need to find the rotation matrices $U_a^{(1)}$ and $U_b^{(1)}$, which are generated from paths γ_a and γ_b from z_{11} to z_{12} along \mathcal{L}_a^{6js} and \mathcal{L}_b^{6js} , respectively. We choose the path γ_a to be the path from p to q

We choose the path γ_a to be the path from p to q generated by the \mathbf{J}_{34}^2 -flow and the \mathbf{J}_{346}^2 -flow, which are illustrated in Fig. 4 in the large phase space, and in part (a) of Fig. 5 in the angular momentum space. This path contains no flow generated by the total angular momentum, so

$$U_a^{(1)} = 1. (69)$$

we choose the path γ_b to be the inverse of the path from q back to p along \mathcal{L}_b^{6js} in Fig. 4, which contains the overall rotations

$$U_b^{(1)} = U(\hat{\mathbf{j}}_{346}, 2\phi_{346})U(\hat{\mathbf{j}}_6, 2\phi_6).$$
(70)

Because only overall rotations can move the vectors \mathbf{J}_4 and \mathbf{J}_6 along the flows on \mathcal{L}_b^{6js} , we can determine this rotation by looking at its effect on \mathbf{J}_4 and \mathbf{J}_6 . The effect of the rotation on \mathbf{J}_4 and \mathbf{J}_6 is to reflect them across the 1-5-346 triangle. In the particular frame that we chose, the rotation $U_b^{(1)}$ effectively moves \mathbf{J}_4 to its mirror image \mathbf{J}_4' across the 1-5-346 triangle in the *xz*-plane, which has the direction given by $(-\phi_1, \theta)$. Thus $U_b \tau^b(z_{11})$ is an eigenvector of $\mathbf{J}_4' \cdot \mathbf{S}$, and is up to a phase equal to the eigenvector of $\mathbf{J}_4' \cdot \mathbf{S}$ in the north standard gauge. Thus, we have

$$[U_b^{(1)} \tau^b(z_{11})]_\alpha = e^{i\nu H_4} e^{-i(\alpha-\nu)\phi_1} d^s_{\nu\alpha}(\theta), \qquad (71)$$

where H_4 is a holonomy phase factor equal to the area of a spherical triangle on a unit sphere. See Fig. 7. Therefore, the spinor product at the intersection I_{12} is

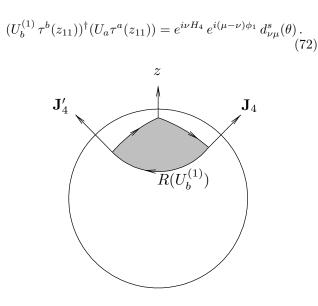


FIG. 7. The phase difference between two gauge choices can be expressed as an area around a closed loop on the unit sphere.

Let us denote the first term in Eq. (65) by T_1 . Substituting the spinor inner products Eq. (68) and Eq. (72) into Eq. (65), we find that T_1 is given by

$$T_{1} = e^{i\kappa_{1}} \frac{\sqrt{J_{34}J_{346}J_{13}J_{135}}}{\pi\sqrt{|V_{135}V_{346}|}} d^{s}_{\nu\mu}(\theta)$$
(73)
$$\cos\left[\frac{S^{(1)}}{2} + \frac{\pi}{2} + \mu\phi_{1} + \nu\left(\frac{H_{4}}{2} - \phi_{1}\right)\right].$$

Using a different choice of the reference point in Fig. (8) and a different set of paths, we can derive an alternative expression for the inner product, and eliminate the term H_4 . Let us choose a new reference point z_{11} to correspond to an orientation in which \mathbf{J}_4 is along the z-axis, and \mathbf{J}_6 lies in the x-z plane. Through essentially the same arguments as above, we find

$$T_{1} = e^{i\kappa_{1}} \frac{\sqrt{J_{34}J_{346}J_{13}J_{135}}}{\pi\sqrt{|V_{135}V_{346}|}} d^{s}_{\nu\mu}(\theta)$$

$$\cos\left[\frac{S^{(1)}}{2} + \frac{\pi}{2} + \nu\phi_{4} + \mu\left(\frac{H_{1}}{2} - \phi_{4}\right)\right].$$
(74)

Here H_1 is another holonomy for the \mathbf{J}_1 vector, and the angle ϕ_4 is the angle between the $(\mathbf{J}_4, \mathbf{J}_6)$ plane and $(\mathbf{J}_4, \mathbf{J}_1)$ plane. Because the quantities $S^{(1)}, \phi_1, \phi_4, H_1, H_4$ depend only on the geometry of the vector configuration, and are independent of μ and ν , we conclude that the argument in the cosine must be linear in μ and ν . Equating the two arguments of the cosine in Eq. (73) and in Eq. (74), we find that this linear term is $(\mu\phi_1 + \nu\phi_4)$. We find

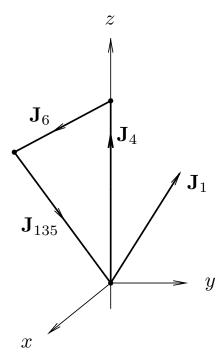


FIG. 8. A different choice of vector configuration at z_{11} in $I_{11}. \label{eq:III}$

$$T_{1} = e^{i\kappa_{1}} \frac{\sqrt{J_{34}J_{346}J_{13}J_{135}}}{\pi\sqrt{|V_{135}V_{346}|}} d^{s}_{\nu\mu}(\theta)$$
(75)
$$\cos\left[\frac{S^{(1)}}{2} + \mu\phi^{(1)}_{1} + \nu\phi^{(1)}_{4} + \frac{\pi}{2}\right].$$

Here we have put back the indices (1) to indicate that we are using the vector configuration in which the two tetrahedra are on opposite sides of the 3-346-135 triangle. Through an analogous calculation, we find

$$T_{2} = e^{i\kappa_{2}} \frac{\sqrt{J_{34}J_{346}J_{13}J_{135}}}{\pi\sqrt{|V_{135}V_{346}|}} d^{s}_{\nu\mu}(\theta)$$
(76)
$$\cos\left[\frac{S^{(2)}}{2} - \mu\phi_{1}^{(2)} + \nu\phi_{4}^{(2)}\right].$$

Here the indices (2) indicate that we are using the vector configuration in which the two tetrahedra are on same side of the 3-346-135 triangle.

VI. AN ASYMPTOTIC FORMULA FOR THE 12j-SYMBOL

From the definition Eq. (3), we see that the factor $([j_{34}][j_{346}][j_{13}][j_{135}])^{1/2}$ in the denominator of Eq. (3) partially cancels out the factor $(J_{34}J_{346}J_{13}J_{135})^{1/2}$ from T_1 and T_2 in Eq. (75) and Eq. (76), respectively, leaving

a constant factor of 1/4. Because the 12*j* symbol is a real number, the relative phase between $e^{i\kappa_1}$ and $e^{i\kappa_2}$ must be ±1. Through numerical experimentation, we found it to be $(-1)^{2s_2}$. We use the limiting case of $j_2 = s = 0$ from Eq. (2) to determine the overall phase convention.

This determines most of the overall phase. The rest can be fixed through numerical experimentation. Putting the pieces together, we obtain an asymptotic formula for the 12j symbol with one small quantum number:

$$\begin{cases} j_{1} & s & j_{12} & j_{13} \\ j_{3} & j_{4} & j_{33} & j_{13} \\ j_{13} & j_{24} & j_{5} & j_{6} \end{cases} = \frac{(-1)^{j_{1}+2j_{3}+j_{4}+j_{346}+j_{135}+j_{6}+s+\mu}}{4\pi\sqrt{|V_{135}V_{346}|}} \{d_{\nu\mu}^{s}(\theta^{(1)})\cos\left[S_{1}+S_{2}+\mu\phi_{1}^{(1)}+\nu\phi_{4}^{(1)}+\frac{\pi}{2}\right]$$

$$+(-1)^{2s} d_{\nu\mu}^{s}(\theta^{(2)})\cos\left[S_{1}-S_{2}-\mu\phi_{1}^{(2)}+\nu\phi_{4}^{(2)}\right]\}$$

$$= \frac{10^{-8}}{20} \frac{10^{-8}}{25} \frac{10^{-10}}{30} \frac{10^{-10}}{35} \frac{10^{-10}}{5} \frac{10^{-10}}{65} \frac{10^{-10}}{70} \frac{10^{-10}}{75} \frac{10^{-10}}{5} \frac{10^{-10}}{$$

FIG. 9. Comparison of the exact 12j symbol (vertical sticks and dots) and the asymptotic formula (77) in the classically allowed region away from the caustics, for the values of j's shown in Eq. (82).

Here, the indices on the *d*-matrix are given by $\mu = j_{12}-j_1$ and $\nu = j_{24}-j_4$. They are of the same order as the small parameter *s*. The two Ponzano-Regge phases S_1 and S_2 are defined in Eq. (61) and Eq. (62), respectively. The quantity V_{ijk} is defined by

$$V_{ijk} = \mathbf{J}_i \cdot (\mathbf{J}_j \times \mathbf{J}_k) \,. \tag{78}$$

The angle θ is the angle between the vectors \mathbf{J}_{12} and \mathbf{J}_{13} . The angles ϕ_1, ϕ_4, θ are given by the following equations

$$\phi_1 = \pi - \cos^{-1} \left(\frac{(\mathbf{J}_1 \times \mathbf{J}_4) \cdot (\mathbf{J}_1 \times \mathbf{J}_5)}{|\mathbf{J}_1 \times \mathbf{J}_4| |\mathbf{J}_1 \times \mathbf{J}_5|} \right) , \quad (79)$$

$$\phi_4 = \pi - \cos^{-1} \left(\frac{(\mathbf{J}_4 \times \mathbf{J}_1) \cdot (\mathbf{J}_4 \times \mathbf{J}_6)}{|\mathbf{J}_4 \times \mathbf{J}_1| |\mathbf{J}_4 \times \mathbf{J}_6|} \right) , \quad (80)$$

$$\theta = \cos^{-1} \left(\frac{\mathbf{J}_1 \cdot \mathbf{J}_4}{J_1 J_4} \right) \,. \tag{81}$$

FIG. 10. Comparison of the exact 12j symbol (vertical sticks and dots) and the asymptotic formula (77) in the classically allowed region away from the caustics, for the values of j's shown in Eq. (83).

These angles are calculated using the vector configuration at a point in I_{21} , which is illustrated in Fig. 3.

We illustrate the accuracy of the approximation Eq. (77) by plotting it against the exact 12j symbol in the classically allowed region for the following values of the j's:

$$\left\{ \begin{array}{ccc} j_1 & s_2 & j_{12} & j_{125} \\ j_3 & j_4 & j_{34} & j_{135} \\ j_{13} & j_{24} & j_5 & j_6 \end{array} \right\} = \left\{ \begin{array}{ccc} 35 & 1 & 34 & 39 \\ 36 & 28 & 38 & 31 \\ 27 & 29 & j_5 & 36 \end{array} \right\} .$$
(82)

The result is shown in Fig. 9.

Since the asymptotic formula (77) should become more accurate as the values of the j's get larger, we plot the formula against the exact 12j symbol for another example,

$$\left\{ \begin{array}{ccc} j_1 & s_2 & j_{12} & j_{125} \\ j_3 & j_4 & j_{34} & j_{135} \\ j_{13} & j_{24} & j_5 & j_6 \end{array} \right\} = \left\{ \begin{array}{ccc} 177/2 & 5/2 & 88 & 89 \\ 181/2 & 141/2 & 87 & 77 \\ 75 & 73 & j_5 & 91 \end{array} \right\},$$
(83)

in the classically allowed region away from the caustic in Fig. 10. These values of the j's are roughly 2.5 times those in Eq. (82). Again, the agreement has improved.

VII. CONCLUSIONS

In this paper, we have derived the second asymptotic formula for the Wigner 12j symbol with one small angular momentum. Eq. (77) here and Eq. (80) in [9] together cover all the different placements of the small angular momentum among the 12 parameters of the 12j symbol. Although the two asymptotic formulas of the 12j symbol are similar, in that they are expressed in terms of the asymptotic phases of lower 3nj-symbols, Eq. (77) in this paper is in many ways simpler. The relationship between the 6j symbol and the geometry of a tetrahedron is well

- [1] A. R. Edmonds, Angular Momentum in Quantum Mechanics (Princeton University Press, Pinceton, 1960).
- [2] D. M. Brink and G. R. Satchler, Angular Momentum (Clarendon Press, Oxford, 1968).
- [3] L. C. Biedenharn and J. D. Louck, Angular Momentum in Quantum Physics (Addison-Wesley, Reading, Massachusetts, 1981).
- [4] A. P. Yutsis, I. B. Levinson, and V. V. Vanagas, Mathematical Apparatus of the Theory of Angular Momentum (Israel Program for Scientific Translations, Jerusalem, 1962).
- [5] B. T. Thole and G. van der Laan, Phys. Rev. A 38, 1943 (1988).
- [6] A. Ceulemans and G. Vandenberghe, J. Chem. Phys. 98, 9372 (1993).
- [7] M. Carfora, M. Martellini, and A. Marzuoli, Phys. Lett. B 299, 229 (1993).
- [8] H. A. Jahn and J. Hope, Phys. Rev. 93, 318 (1954).
- [9] L. Yu, Phys. Rev. A 84, 022101 (2011).
- [10] R. G. Littlejohn and W. G. Flynn, Phys. Rev. A 44, 5239 (1991).
- [11] R. G. Littlejohn and W. G. Flynn, Phys. Rev. A 45, 7697 (1992).

known. The construction of the vectors of the tetrahedra is simpler than that for the vector diagram of a 9jsymbol in [9]. In any case, the two formulas are valid even when we take s to be large, as long as the other 11 angular momenta j are much larger relative to s, that is, as long as $1 \ll s \ll j$.

Currently, the asymptotic formula for the 12j symbol when all the angular momenta are large is still unknown. Such a formula must reduce to Eq. (77) here or Eq. (80) in [9] in the limit $1 \ll s \ll j$. Therefore, the work in this paper may eventually help us find the asymptotic formula of the 12j symbol when all j are large.

After the completion of this manuscript, I was informed by the authors of [23] that they have found an independent derivation for the asymptotic formula of the 9j symbol in [13].

ADKNOWLEDGEMENT

The author would like to thank Luyen Pham for her help in editing the manuscript.

- [12] C. Emmrich and A. Weinstein, Commun. Math. Phys. 176, 701 (1996).
- [13] L. Yu and R. G. Littlejohn, Phys. Rev. A 83, 052114 (2011).
- [14] G. Ponzano and T. Regge, in Spectroscopy and Group Theoretical Methods in Physics, edited by F. Bloch (North-Holland, Amsterdam, 1968).
- [15] T. Regge, Nuovo Cimento **19**, 558 (1961).
- [16] H. Ooguri and N. Sasakura, Mod. Phys. Lett. A 6, 3591 (1991).
- [17] H. Ooguri, Nucl. Phys. B 382, 276 (1992).
- [18] V. Aquilanti, H. M. Haggard, A. Hedeman, N. Jeevanjee, R. G. Littlejohn, and L. Yu, e-print arXiv:1009.2811v1 [math-ph] (2010).
- [19] V. Aquilanti, H. M. Haggard, R. G. Littlejohn, and L. Yu, J. Phys. A. 40, 5637 (2007).
- [20] R. G. Littlejohn and L. Yu, J. Phys. Chem. A 113, 14904 (2009).
- [21] H. M. Haggard and R. G. Littlejohn, Class. Quant. Grav. 27, 135010 (2010).
- [22] E. T. Whittaker, A Treatise on the Analytical Dynamics of Particles and Rigid Bodies (Cambridge University Press, Cambridge, 1960).
- [23] V. Bonzom and P. Fleury, e-print arXiv:1108.1569v1 [quant-ph] (2011).