Darboux Cyclides and Webs from Circles

Helmut Pottmann, Ling Shi and Mikhail Skopenkov

King Abdullah University of Science and Technology, Thuwal, Saudi Arabia

Abstract

Motivated by potential applications in architecture, we study Darboux cyclides. These algebraic surfaces of order ≤ 4 are a superset of Dupin cyclides and quadrics, and they carry up to six real families of circles. Revisiting the classical approach to these surfaces based on the spherical model of 3D Möbius geometry, we provide computational tools for the identificiation of circle families on a given cyclide and for the direct design of those. In particular, we show that certain triples of circle families may be arranged as so-called hexagonal webs, and we provide a complete classification of all possible hexagonal webs of circles on Darboux cyclides.

Key words: architectural geometry, Möbius geometry, geometry of webs, web from circles, Darboux cyclide

1 Introduction

The development of Computer-Aided Geometric Design has largely been driven by applications. Its origins trace back to the need for computationally efficient design and processing of freeform surfaces in the automotive, airplane and ship industry. Many other applications (industrial, medical, scientific data analysis and visualization) shaped the development of the field. However, architecture — which has been using CAD since decades — only very recently attracted the attention of the Geometric Modeling community (see Pottmann et al. (2007a)). The main reason for the growing interest of Geometric Modeling in problems from architecture is the trend towards freeform structures which is very clearly seen in contemporary architecture and led by star architects such as Frank Gehry or Zaha Hadid.

While digital models of architectural freeform surfaces are easily created using standard modeling tools, the actual fabrication and construction of architectural freeform structures remains a challenge. In order to make a freeform design realizable, an optimization process known as *rationalization* has to be applied. This means its decomposition into smaller parts, thereby meeting two competing objectives: feasibility, and consistency with the designer's intentions. Most rationalization techniques replace smooth surfaces, possibly with an additional curve network (of panel boundaries) on them, by other structures like meshes with special properties. The guiding thought in all considerations is the efficient manufacturing of the surface parts (panels) and their respective necessary supporting/connecting elements. Both simple geometry and repetition of elements contribute to this goal of efficiency (see e.g. Liu et al. (2006); Pottmann et al. (2007b, 2008); Schiftner et al. (2009); Eigensatz et al. (2010); Fu et al. (2010); Singh and Schaefer (2010)).

As a contribution towards rationalization of architectural freeform structures, Bo et al. (2011) have recently studied so-called *circular arc structures*. A circular arc structure (CAS) is a mesh whose edges are realized as circular arcs instead of straight line segments and which possesses congruent nodes with well-defined tangent planes. Figure 1 shows two examples of circular arc structures with quad mesh and triangle mesh combinatorics, respectively. The nodes are congruent and possess edge angles of 90 and 60 degrees, respectively.




Fig. 1. Circular arc structures according to Bo et al. (2011). Left: Quadrilateral CAS with an edge angle of 90 degrees covering an architectural design. Right: Triangular CAS (edge angle 60 degrees) on the Eindhoven Blob by M. Fuksas.

A circular arc structure (CAS) of regular quad mesh combinatorics consists of two discrete sets of arc splines (tangent continuous curves formed by circular arcs) which intersect each other under constant, in particular right angle. For a triangular CAS, we have three sets of arc splines meeting in regular 60 degree nodes. Three families of curves which are the image of a regular triangular grid under a diffeomorphism form a so-called *hexagonal web* or *3-web* (see Blaschke and Bol (1938)). Thus, a triangular CAS is a special discrete 3-web.

Now we leave aside the congruence of nodes, but ask for CAS whose generating curves are single arcs and not just arc splines. This amounts to the following basic questions:

- (1) Which structures can be built from two families of circles (but not necessarily meeting under a constant angle) and how can we design them?
- (2) How can we characterize and design 3-webs formed by circles (*C-webs*)?

It is conjectured that a surface which carries three families of circles is a *Darboux cyclide* (defined in Section 2); a proof is missing so far. However, it seems to be reasonable to assume that the conjecture is correct; there is no known surface different from a Darboux cyclide which carries three families of circles. There are, however, surfaces with two families of circles which are not Darboux cyclides: an example is furnished by a translational surface with circles as profile curves. To keep the present paper more focused and since we are mostly interested in webs from circles, we will only study Darboux cyclides. Knowing that a complete answer to the first question would require additional efforts, we may return to this topic in another publication.

In the present paper, we will lay the geometric fundamentals for an understanding of Darboux cyclides (which hopefully will also serve as an introduction to basic concepts of 3D Möbius geometry) and then proceed towards design methods for Darboux cyclides, their families of circles and C-webs. Our main result is a classification of all possible C-webs on Darboux cyclides (Theorem 17).

1.1 Previous work

Darboux cyclides are a topic of classical geometry. Main contributions are due to Kummer (1865) and Darboux (1880). Probably the most complete discussion is found in the monograph by Coolidge (1916). After a long period of silence on these surfaces, geometers again got fascinated by them, especially since they can carry up to six families of real circles (see Blum (1980); Takeuchi (2000)). Related studies are those which show under certain assumptions that a surface with a higher number of circle families must be a sphere (see Takeuchi (1985, 1987)).

In geometric modeling, Dupin cyclides and various extensions attracted a lot of attention (see the survey by Degen (2002)), but to our best knowledge, Darboux cyclides have not yet been studied from the geometric design perspective, with the noteable exception of a very recent paper by Krasauskas and Zube (2011), whose relation to cyclides has been realized in a discussion of our research with Rimas Krasauskas.

The problem of determining *all hexagonal webs from circles* in the plane (or equivalently, on the sphere) turned out to be very difficult. A special class

of webs from circles, initially found by Volk (1929) by analytical methods, has soon been realized as a simple projection of webs from straight lines in the plane onto the sphere (Strubecker (1932)). An elegant construction of a nontrivial class of webs from circles by Wunderlich (1938) will turn out to be an important ingredient in our study of C-webs on Darboux cyclides. Recently, Shelekhov (2007) could classify all webs formed by pencils of circles. It is still unknown whether the so far described instances of webs from circles are the only possible ones.

Overview. Our paper is organized as follows. Section 2 studies Darboux cyclides by employing the spherical model of Möbius geometry and mostly methods of projective geometry (pencils of quadrics) to get insight into the circle families they contain. Based on these insights, we are able to devise design methods for Darboux cyclides (Section 3) and to characterize all C-webs on them in Section 4. Finally, we address future research directions and open problems in Section 5.

2 Darboux cyclides and their families of circles

We start this section with the definition of a Darboux cyclide. In Section 2.1 we introduce the spherical model of Möbius geometry and in Section 2.2 we show that a Darboux cyclide is represented by the carrier of a pencil of quadrics in this model. Using this representation, we describe families of circles on a Darboux cyclide in Section 2.3 and determine the possible number of such families in Section 2.4. In Section 2.5 we apply polarity in the spherical model to set up some background for design of Darboux cyclides in the next section.

A $Darboux\ cyclide$ is a surface whose equation in a Cartesian coordinate system has the form

$$D: \ \lambda(x^2 + y^2 + z^2)^2 + (x^2 + y^2 + z^2)L(x, y, z) + Q(x, y, z) = 0, \qquad (1)$$

with a constant λ , a polynomial $L = \mu x + \nu y + \kappa z$, and a polynomial Q of degree at most 2, not vanishing simultaneously. Hereafter the coefficients and the coordinates are real numbers unless otherwise explicitly indicated.

If the left-hand side of equation (1) factors into non-constant polynomials in x, y, z with (possibly complex) coefficients, then the Darboux cyclide is called *reducible*. A reducible cyclide either splits into a union of spheres/planes or degenerates to a curve in \mathbb{R}^3 . A cyclide of the form $a(x^2 + y^2 + z^2) + bx + cy + dz + e = 0$ is itself a sphere/plane and is referred as *trivial* hereafter. Thus, in the following we focus only on irreducible and nontrivial cyclides.

The intersection curve of a cyclide D with a sphere $S : \mathbf{x}^2 = L_1(\mathbf{x})$, where

 $\mathbf{x} := (x, y, z)$ and L_1 is a polynomial of degree at most 1, lies on the quadric

$$Q_1: \lambda L_1(\mathbf{x})^2 + L_1(\mathbf{x})L(\mathbf{x}) + Q(\mathbf{x}) = 0,$$

and thus it is in general an algebraic curve c of order at most 4, which is common to all quadrics of the pencil spanned by S and Q_1 . Hence, if the sphere S touches D at two points, the curve c has two double points and thus it is formed by two circles (or a doubly counted circle c, in which case the sphere touches D along c). This already indicates the presence of circles on cyclides, which is better studied by a slightly more advanced method as follows.

2.1 Some basic facts on the spherical model of Möbius geometry

We map points $\mathbf{x} = (x, y, z) \in \mathbb{R}^3$ to points $\bar{\mathbf{x}} = (x_1, \ldots, x_4) \in \mathbb{R}^4$ on the sphere $\Sigma : x_1^2 + \ldots + x_4^2 = 1$ via the inverse stereographic projection. The projection center shall be Z = (0, 0, 0, 1) and we embed 3-space into 4-space via $\mathbf{x} \mapsto (x, y, z, 0) \in \mathbb{R}^4$. Corresponding points \mathbf{x} and $\bar{\mathbf{x}}$ lie on straight lines through Z. The mappings between \mathbf{x} and $\bar{\mathbf{x}}$ in both directions are described by the formulae

$$\bar{\mathbf{x}} = (x_1, \dots, x_4) = \frac{1}{\mathbf{x}^2 + 1} (2x, 2y, 2z, \mathbf{x}^2 - 1),$$
 (2)

$$\mathbf{x} = (x, y, z) = \frac{1}{1 - x_4} (x_1, x_2, x_3).$$
(3)

By definition, the set of points in Möbius geometry is Euclidean 3-space with one *ideal point* ∞ added; the ideal point ∞ corresponds to the projection center Z.

Unfortunately, it is hard to illustrate geometric facts involving a 4D space. Thus, to support the reader's imagination, Fig. 2 illustrates the lower dimensional counterpart of the stereographic projection of a sphere in 3-space onto a plane. What we are going to say below about spheres, is true for circles in the lower dimensional counterpart.

A *Möbius sphere* (or *M-sphere*) *S* is the set (strictly speaking, in a complex 3-space) given by the equation $\lambda \mathbf{x}^2 + ax + by + cz + d = 0$, where λ, a, b, c, d do not vanish simultaneously. By definition, $\infty \in S$ if and only if $\lambda = 0$. A Möbius sphere is either a plane ($\lambda = 0$), or a Euclidean sphere (*real* sphere henceforth), or a point (*null* sphere), or does not have real points at all (*imaginary* sphere).

One can work with imaginary spheres without appealing to complex numbers as follows. The equation of a nonplanar M-sphere can be rewritten in the form $(\mathbf{x} - \mathbf{m})^2 = r^2$, where $\mathbf{m} \in \mathbb{R}^3$ is the *midpoint* and $r^2 \in \mathbb{R}$ is the *square of the*

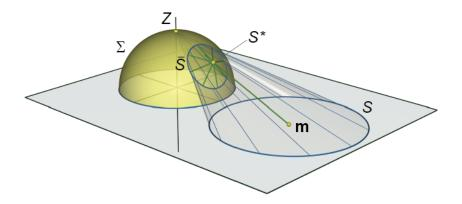


Fig. 2. The spherical model of planar Möbius geometry and stereographic projection: any planar section \overline{S} of the sphere Σ corresponds to an M-circle S and the extended stereographic projection maps the pole S^* of the plane to the center **m** of the circle. The projection center $Z \in \Sigma$ corresponds to the ideal point ∞ and circles through Z correspond to straight lines in the plane.

radius. In the case of imaginary sphere S the number r^2 is negative; we can write $r^2 = -\rho^2$ for some $\rho > 0$. Define the real representer S^r of the sphere S as the sphere with center **m** and radius ρ . In the following, all statements involving imaginary spheres can be easily converted to statements on their real representers using Remark 1 below.

M-spheres correspond to intersections \bar{S} of Σ with hyperplanes

$$H_S: ax_1 + bx_2 + cx_3 + (\lambda - d)x_4 + \lambda + d = 0;$$

of course, the 2-surfaces \overline{S} are M-spheres, possibly imaginary or null. If the Msphere S is a plane, it contains the ideal point, i.e., H_S and \overline{S} pass through Z. Often one uses the polarity with respect to Σ . Using homogeneous coordinates $X := (X_1, \ldots, X_5)$ in the projective extension P^4 of the 4-space, with $x_i = X_i/X_5$, $i = 1, \ldots, 4$, the pole S^* of H_S is given by

$$S^* = (a, b, c, \lambda - d, -\lambda - d).$$

The coordinates of S^* are called *pentaspherical coordinates* of the M-sphere S. For an M-sphere S with center $\mathbf{m} = (m_x, m_y, m_z)$ and squared radius r^2 , we have

$$\lambda = 1, \ a = -2m_x, b = -2m_y, c = -2m_z, \ d = \mathbf{m}^2 - r^2.$$
(4)

The stereographic projection is strictly speaking a mapping from points of the sphere $\Sigma \subset \mathbb{R}^4$ to $\mathbb{R}^3 \cup \{\infty\}$. However, it is useful to also use the underlying central projection with center Z and image space $x_4 = 0$ for our considerations, even if we do not apply it only to points of Σ ; we will call this projection the *extended stereographic projection* henceforth. From (4) we can easily verify the well-known fact that the extended stereographic projection maps the pole S^* onto the midpoint of S (see also Fig. 2).

An *M*-circle k of 3D Möbius geometry is the intersection of two M-spheres (strictly speaking, in the complex 3-space) and thus it is either a circle, a straight line, a single point, or the empty set from a Euclidean perspective. Formal definitions of *real*, *null*, and *imaginary* circles are left to the reader. An M-circle is mapped to the intersection \bar{k} of Σ with a 2D plane, i.e., to an M-circle in Σ . The polarity with respect to Σ maps the plane of \bar{k} to a straight line k^* . The points S^* of k^* determine M-spheres S through k. These spheres are said to form a *pencil of spheres*.

A pencil is more generally defined as the set of all M-spheres S whose corresponding points S^* form a straight line k^* in P^4 . If k^* does not intersect Σ , we obtain an *elliptic* pencil, formed by all M-spheres through a real circle. If k^* is tangent to Σ , we get a *parabolic* pencil, and if k^* intersects Σ in two points, we have a *hyperbolic* pencil. A parabolic pencil is formed by all M-spheres touching a plane P at a fixed point $\mathbf{p} \in P$. The common set of a hyperbolic pencil is an imaginary circle; the pencil contains two null spheres, corresponding to the points $\Sigma \cap k^*$. Clearly, in all cases the centers of the M-spheres lie on a straight line A, which is also the image of the line k^* under the extended stereographic projection. Due to the rotational symmetry of pencils, it is sufficient to understand the planar sections through the rotational axis A, which are pencils of circles (see Fig. 3).

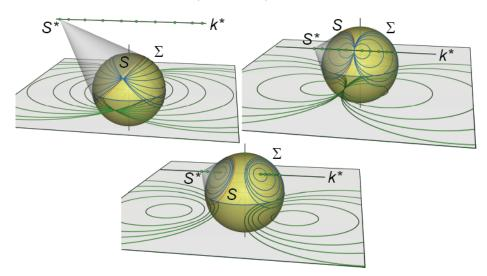


Fig. 3. Pencils of circles in 2D Möbius geometry are stereographic projections of pencils of circles S on Σ ; the latter are easy to understand since they are cut out from Σ by a pencil of planes. The poles S^* of these planes lie on a straight line k^* . The figure illustrates the 3 types of pencils, which by rotation about the central line generate the 3 types of pencils of spheres.

Linear families of spheres S are those where the set of poles S^* is a ddimensional subspace of P^4 . Apart from the already discussed pencils (d = 1), we still have to consider the cases d = 2 (bundles of spheres) and d = 3 (sphere complexes). Before doing so, we should look at orthogonal *M*-spheres, i.e., those which intersect under a right angle. Two real spheres S_1, S_2 with centers $\mathbf{m}_1, \mathbf{m}_2$ and radii r_1, r_2 , are orthogonal if $(\mathbf{m}_1 - \mathbf{m}_2)^2 = r_1^2 + r_2^2$. Their corresponding points S_i^* (in pentaspherical coordinates) are

$$S_i^* = (2m_{i,x}, 2m_{i,y}, 2m_{i,z}, \mathbf{m}_i^2 - r_i^2 - 1, \mathbf{m}_i^2 - r_i^2 + 1).$$

Two points $A = (a_1, \ldots, a_5)$ and $B = (b_1, \ldots, b_5)$ in P^4 are conjugate with respect to Σ (one lies in the polar hyperplane of the other one) if $\langle A, B \rangle :=$ $a_1b_1 + \ldots + a_4b_4 - a_5b_5 = 0$. We see immediately that $\langle S_1^*, S_2^* \rangle = 0$ if and only if $(\mathbf{m}_1 - \mathbf{m}_2)^2 = r_1^2 + r_2^2$. Hence, orthogonal real spheres S_1, S_2 are characterized by conjugate points S_1^*, S_2^* . The latter characterization allows to define orthogonality also for null and imaginary spheres.

Remark 1 In the above discussion, it can happen that one of the spheres, say S_2 , is imaginary, and thus corresponds to a point $S_2^* \in \mathbb{R}^4$ in the interior of the 3-sphere Σ . Hence, the orthogonality condition now reads $(\mathbf{m}_1 - \mathbf{m}_2)^2 = r_1^2 - \rho_2^2$, where $\rho_2^2 := -r_2^2$. Then, the two spheres S_1 and S_2 are orthogonal if and only if the intersection circle of S_1 and S_2^r is a great circle of S_2^r (see Fig. 4).

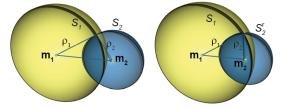


Fig. 4. Orthogonality between M-spheres S_1, S_2 is not only defined for real spheres (left), but also for imaginary ones. A real sphere S_1 is orthogonal to an imaginary sphere S_2 (with center \mathbf{m}_2 , radius $i\rho_2$), if it intersects the real representer S_2^r (with center \mathbf{m}_2 , radius ρ_2) of S_2 in a great circle (right).

It is now easy to understand a *linear complex of spheres*. The points S^* corresponding to the M-spheres of the complex lie in a hyperplane H, whose pole shall be denoted by A^* . The point A^* is conjugate to all points $S^* \subset H$ and it defines a (not necessarily real) M-sphere A, which is orthogonal to all M-spheres S of the complex (and which is seen in the spherical model as intersection $\overline{A} = H \cap \Sigma$). Hence, a complex is formed by all M-spheres orthogonal to a fixed M-sphere A. We have again 3 types, depending on whether A is real, imaginary or null, i.e., degenerates to a point. In the latter case, all M-spheres of the complex pass through this point.

A bundle of spheres is defined by a 2D plane $P \subset P^4$, which may be viewed as the intersection of two hyperplanes H_1, H_2 . Hence, the M-spheres of a bundle belong to two complexes and thus they are orthogonal to two (not necessarily real) M-spheres A_1, A_2 . This requires orthogonality to the (not necessarily real) intersection M-circle $A_1 \cap A_2$, and thus the M-spheres of a bundle have their centers in a plane and they are all orthogonal to an M-circle k in that plane (note that the M-circle k is seen in the spherical model as the intersection M-circle $\bar{k} = P \cap \Sigma$). Once again there are three types, since k may be real, imaginary or null (see Fig. 5). The case of a imaginary circle is easy to understand, since now all M-spheres of the bundle pass through two real points (on the real axis of the imaginary circle). This follows for example from the fact that in this case two hyperplanes through P are tangent to Σ (or by observing that the polar dual to the plane P is a straight line, determining a hyperbolic pencil of spheres which are all orthogonal to the spheres of the bundle).

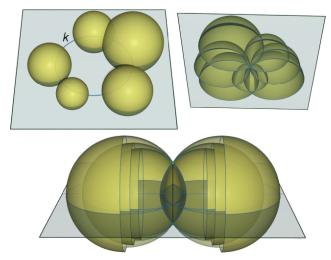


Fig. 5. The three types of sphere bundles are defined as sets of M-spheres which intersect an M-circle k under right angle. Top left: for an elliptic bundle, k is real. Bottom: in a hyperbolic bundle, k is imaginary, implying that the spheres pass through 2 fixed points. Top right: a parabolic bundle is a limit case and formed by all M-spheres centered in a plane and passing through a fixed point in that plane.

Möbius transformations (or *M*-transformations) act bijectively on the points and spheres of Möbius geometry. M-transformations are the only conformal (angle preserving) maps in Euclidean 3-space; they include Euclidean similarities as special cases. In the spherical model they are seen as those projective transformations $\kappa \colon P^4 \to P^4$ which map Σ onto itself. Using homogeneous coordinates, the equation of Σ is $\mathbf{X}^T \cdot J \cdot \mathbf{X} = 0$, with the diagonal matrix J = diag(1, 1, 1, 1, -1). A projective map $\kappa \colon \mathbf{X} \mapsto A \cdot \mathbf{X}$ in 4-space maps Σ onto itself and thus induces an M-transformation if and only if its matrix Asatisfies

$$A^T \cdot J \cdot A = \lambda J,\tag{5}$$

for some $\lambda \neq 0$.

The basic example of an M-transformation is the *inversion with respect to an M-sphere* S. In the spherical model it appears as a projective symmetry of Σ , more precisely, a harmonic perspective collineation κ which maps Σ onto itself. The axis of this collineation is the hyperplane $H_s \supset \overline{S}$ and the center is its pole S^* . Thus an inversion with respect to an imaginary sphere S is also defined. In this case, S^* lies in the interior of Σ . In 3-space, such an inversion can be realized by reflection at the (real) center of S and subsequent inversion with respect to the real representer S^r of S. Notice that the real representer is not *M*-invariant, i.e., $\kappa(S^r) \neq (\kappa S)^r$ in general.

2.2 Darboux cyclides in the spherical model of Möbius geometry.

In this subsection we will elaborate on the classical result that a Darboux cyclide D is the stereographic projection of a surface \overline{D} in Σ which is obtained as the intersection of Σ with another quadric Γ (see Coolidge (1916); here by definition the ideal point ∞ belongs to a nontrivial cyclide D if and only if $\lambda = 0$ in equation (1)). In other words, \overline{D} is the common set of points, the so-called *carrier*, of a pencil of quadrics which contains the sphere Σ . Deriving this result is not hard, and it will give us important insight needed later in our studies.

Let us first show that inverse stereographic projection maps a Darboux cyclide D to the carrier of a pencil of quadrics. For that, we substitute from (3) into (1). Splitting Q into homogeneous terms of degree 2, 1, and 0 as $Q(\mathbf{x}) = q(\mathbf{x}) + \mathbf{q} \cdot \mathbf{x} + q_0$ and writing $L = \mathbf{l} \cdot \mathbf{x}$ yields with $\bar{x} := (x_1, x_2, x_3)$

$$\lambda \left(\frac{\bar{x}^2}{(1-x_4)^2}\right)^2 + \frac{\bar{x}^2}{(1-x_4)^2} \frac{\mathbf{l} \cdot \bar{x}}{1-x_4} + \frac{q(\bar{x})}{(1-x_4)^2} + \frac{\mathbf{q} \cdot \bar{x}}{1-x_4} + q_0 = 0.$$

Inserting the equation of Σ , $\bar{x}^2 = 1 - x_4^2$, we finally obtain the equation of a quadric or a plane in 4-space,

$$\Gamma: \ \lambda(1+x_4)^2 + (1+x_4)\mathbf{l}\cdot\bar{x} + q(\bar{x}) + \mathbf{q}\cdot\bar{x}(1-x_4) + q_0(1-x_4)^2 = 0.$$

We may assume without loss of generality that Γ is a quadric by adding a multiple of $\bar{x}^2 + x_4^2 - 1$ to the left-hand side of the equation. The quadric Γ contains the projection center Z if and only if $\lambda = 0$, i.e., $\infty \in D$.

Conversely, we have to show that intersection of Σ with any quadric $\Gamma \subset \mathbb{R}^4$ yields a surface \overline{D} whose stereographic image in 3-space is of the form (1), i.e., a Darboux cyclide. Again separating terms of different degrees and splitting (x_1, \ldots, x_4) as (\overline{x}, x_4) , we write the equation of the quadric as

$$\Gamma: q_2(\bar{x}) + q_1(\bar{x})x_4 + q_0x_4^2 + l_1(\bar{x}) + l_0x_4 + c_0 = 0,$$

where q_2 , $\{q_1, l_1\}$ and $\{q_0, l_0, c_0\}$ are of degrees 2, 1, and 0, respectively. Insertion from (2) yields

$$(q_0 + l_0 + c_0)(\mathbf{x}^2)^2 + 2\mathbf{x}^2[q_1(\mathbf{x}) + l_1(\mathbf{x})] + 4q_2(\mathbf{x}) + Q(\mathbf{x}) = 0,$$

with

$$Q(\mathbf{x}) = 2(c_0 - q_0)\mathbf{x}^2 + 2(l_1(\mathbf{x}) - q_1(\mathbf{x})) + q_0 - l_0 + c_0.$$

This equation is of the form (1) and thus represents a Darboux cyclide.

Transferring the study of Darboux cyclides to the study of the carriers of pencils of quadrics which contain the sphere Σ has a lot of advantages since we are now able to apply knowledge from projective geometry on pencils of quadrics. The study of all possible types of cyclides, i.e., pencils of quadrics in 4-space, can be elegantly based on the Weierstrass theory of elementary divisors (a workaround being found in Takeuchi (2000); see also (Coolidge, 1916, p. 301) and Uhlig (1976)).

2.3 Families of circles on Darboux cyclides.

Working in the spherical model, we represent the Darboux cyclide as the carrier \bar{D} of the pencil \mathcal{P} of quadrics

$$\mathbf{X}^T \cdot (A - tJ) \cdot \mathbf{X} = 0, \tag{6}$$

spanned by the sphere $\Sigma : \mathbf{X}^T \cdot J \cdot \mathbf{X} = 0$, and another quadric $\Gamma : \mathbf{X}^T \cdot A \cdot \mathbf{X} = 0$. We can work with the inhomogeneous pencil parameter t, since we do not have to represent Σ . Obviously, given a point $Y \notin \Sigma$ (with coordinates \mathbf{Y}), there is a unique quadric Γ_Y in \mathcal{P} which contains Y, namely the one with the pencil parameter $t = (\mathbf{Y}^T \cdot A \cdot \mathbf{Y})/(\mathbf{Y}^T \cdot J \cdot \mathbf{Y})$.

If the carrier \overline{D} of \mathcal{P} contains a circle \overline{k} in a plane P_k , we can choose any point $Y \notin k$ in P_k and investigate the quadric $\Gamma_Y \in \mathcal{P}$ which contains Y. The intersection of the plane P_k with Γ_Y must contain the circle \overline{k} and the point Yand thus the entire plane P_k must be contained in the quadric Γ_Y . A regular quadric in 4-space can contain at most straight lines, but no planes. Hence, Γ_Y is singular, i.e., a quadratic cone.

Hence, looking for circles of \overline{D} , we have to search for their planes on the quadratic cones in \mathcal{P} . This is a well-known subject, and can be analytically accessed as follows. A quadric in the pencil for some parameter t is a cone if

$$\det(A - tJ) = 0.$$

Hence, the possible parameter values t_i are the *real* eigenvalues of the matrix $A \cdot J^{-1} = A \cdot J$. Let t_i be such an eigenvalue. Then the linear system $(A - t_i J) \cdot \mathbf{X} = 0$ has a nontrivial solution, say \mathbf{V}_i , which describes a point V_i , the vertex of the cone. This implies

$$A \cdot \mathbf{V}_i = t_i J \cdot \mathbf{V}_i,$$

which says that the polar hyperplanes of the point V_i with respect to the quadric $\Gamma \in \mathcal{P} : \mathbf{X}^t \cdot A \cdot \mathbf{X} = 0$ and with respect to the sphere Σ agree. In fact, the polar hyperplanes of V_i with respect to all quadrics in \mathcal{P} are identical, because of

$$(A - tJ) \cdot \mathbf{V}_i = (t_i - t)J \cdot \mathbf{V}_i.$$

We see that V_i is a vertex of the common polar simplex of the pencil \mathcal{P} (which needs not be a regular simplex, needs not have only real vertices and may degenerate in various ways). In the generic case, we get 5 linearly independent eigenvectors of the matrix $A \cdot J$, determining the 5 vertices of the common polar simplex. Only real vertices V_i are of interest to us. Connecting any of these vertices V_i with the carrier \overline{D} , we obtain a quadratic cone Γ_i which contains \overline{D} .

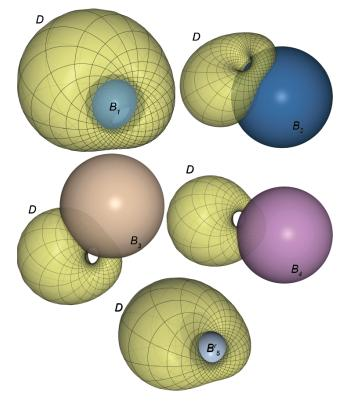


Fig. 6. A cyclide D determines a pencil of quadrics in 4-space. Each vertex V_i of the common polar simplex of the pencil corresponds to a sphere B_i in 3-space with respect to which D is symmetric (inversion with respect to B_i maps D onto itself). This figure shows a cyclide D which is symmetric with respect to 5 (pairwise orthogonal) spheres B_1, \ldots, B_5 ; since B_5 is imaginary, we illustrate its real representer B_5^r .

Remark 2 Any real vertex $V_i \notin \Sigma$ of the common polar simplex, together with its polar hyperplane, define a joint projective symmetry of all quadrics in the pencil, and thus of its carrier \overline{D} . The vertex V_i determines an M-sphere, say B_i , in 3-space (in the notation used above, we have $B_i^* = V_i$). The inversion with respect to such a sphere B_i maps the cyclide D onto itself. Since the vertices V_i are pairwise conjugate with respect to Σ , the spheres B_i are pairwise orthogonal. In the case with 5 real vertices V_i , we get cyclides D which are Msymmetric with respect to 5 pairwise orthogonal M-spheres (see Fig. 6 and Coolidge (1916)); note that one of the 5 points V_i must lie in the interior of Σ and thus the corresponding sphere is imaginary (B_5 in Fig. 6).

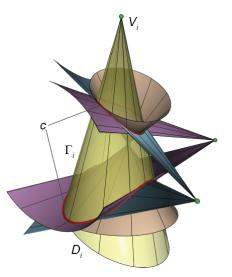


Fig. 7. A pencil of quadrics in 3-space has an algebraic curve c of order 4 as its carrier. There are four cones Γ_i in this pencil; projecting c from a cone vertex V_i onto a plane H_i results in a conic D_i .

Once again we look at a lower-dimensional counterpart to visualize the situation. Fig. 7 shows a pencil of quadrics in 3-space, spanned by a sphere and another quadric. The pencil contains four cones with the vertices at the vertices of the common polar simplex. The figure also shows that the projection of the intersection curve (algebraic curve c of order four) from a point V_i onto a plane is a conic D_i and that not all points of D_i need to be projections of real points of c.

Let us return to 4-space. We may project \overline{D} from a cone vertex V_i onto a hyperplane H_i (not passing through V_i) and obtain a quadric $D_i \subset H_i$. The structure of this projection becomes clear in \mathbb{C}^4 . The quadric D_i appears as "doubly covered", i.e., each of its points is the image of two points of \overline{D} . However, not any real point of the quadric D_i is the image of two real points on \overline{D} (see Fig. 7); it can as well be the image of two conjugate complex points of \overline{D} . The double coverage of D_i explains why it can be the image of a 2surface \overline{D} of algebraic order 4 under a central projection. Returning to \mathbb{R}^4 we get that if the cone Γ_i contains planes, they pass through circles on \overline{D} and of course through V_i and thus these planes (and the circles) are projected onto straight lines of the quadric D_i . This shows us how to obtain circles on Darboux cyclides (see Fig. 8). We summarize our findings in the following theorem which is a classical result, but probably not so straightforward to extract from the classical texts (e.g., Coolidge (1916)) so that it did not get used in later studies on cyclides (Blum (1980); Takeuchi (2000)). **Theorem 3** In the spherical model of Möbius geometry, a Darboux cyclide Dappears as the carrier \overline{D} of a pencil \mathcal{P} of quadrics which contains the sphere Σ . Any real vertex of the (possibly degenerate) common polar simplex of the quadrics in \mathcal{P} is the vertex of a quadratic cone through \overline{D} . If such a cone contains planes, these planes intersect Σ in circles of \overline{D} , which determine circles or lines on D. Any circle or line on D can be found in this way.

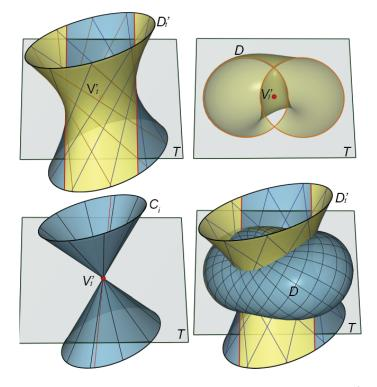


Fig. 8. Extended stereographic projection of the situation in 4D. (Top left) Connecting the image point V'_i of the cone vertex V_i with the rulings of the projected ruled quadric D'_i results in planes T which carry circles of the cyclide D. (Top right) Each plane T carries two circles and is tangent to the cyclide D at ≤ 2 points, the common points of these two circles. (Bottom left) Each plane T is tangent to a quadratic cone C_i with vertex V'_i which is tangent to D'_i . (Bottom right) A paired family of circles arising from the two families of rulings in D'_i .

This result gives rise to several conclusions on circle families on nontrivial irreducible Darboux cyclides (containing no spheres or planes as a whole). There are two types of quadratic cones in the 4-space which contain planes (but no hyperplane):

(1) The cone Γ_i is obtained by connecting a nonsingular ruled quadric D_i in a hyperplane H_i with a point V_i outside H_i . The ruled quadric D_i carries two families of straight lines (*rulings*). Each plane through a ruling of one family intersects D_i in a ruling of the second family. Connecting with the vertex V_i and interpreting the scene from the Möbius geometric perspective, we find two circle families on \overline{D} (and D). We call them *paired* families, since one family determines the other one. Any sphere through a circle of one family intersects the cyclide D in a second circle which belongs to the other family. This holds in particular for the plane of such a circle: it intersects the cyclide in a circle of the other family (see Fig. 8). We shall say that paired families are *special*, if $V_i \in \Sigma$ — this is only possible if D is the image of a quadric under an inversion (Coolidge, 1916, cf. Theorem 35 in p. 301). Paired families were called *residual* in Coolidge (1916).

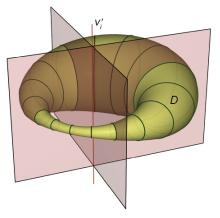


Fig. 9. Single families of circles are found only on those Darboux cyclides which are envelopes of a one-parameter family of spheres. The spheres touch the cyclide D along the circles of the single family, and the planes of the circles pass through a fixed line v'_i (image of the vertex line v_i of a quadratic cone containing \overline{D}).

(2) The cone Γ_i is the connection of an irreducible quadratic cone D_i (with vertex W_i in a hyperplane H_i and a point V_i outside H_i . This is the same as connecting a conic (on D_i) in some plane $P \subset H_i$ with a straight line $v_i = V_i W_i$ which does not intersect P. The straight line is the vertex line of the cone. Such a cone carries a single family of planes (through v_i) and thus we speak of a single family of circles on D and on the underlying Darboux cyclide D. Obviously, a sphere through a circle of a single family intersects the cyclide in a circle of the same family, just like a plane through a ruling of the quadratic cone D_i intersects the cone in another ruling. However, there are also tangent planes of the cone D_i . They lead to spheres touching the cyclide along the circles of a single family and thus we see that a Darboux cyclide which contains a single family is a *canal surface*, i.e., the envelope of a one-parameter family of spheres (see Fig. 9). In fact, almost each such Darboux cyclide is the image of a *complex* quadratic cone under a *complex* inversion (Coolidge, 1916, Theorem 38 in p. 302).

Proposition 4 There are two different types of circle families on nontrivial irreducible Darboux cyclides D. (i) Paired families are two families such that a sphere through a circle of one family intersects the cyclide in another circle, which belongs to the second family. The planes of both circle families are either the tangent planes of a quadratic cone or the planes of two pencils with

intersecting axes (in the sense of projective geometry). (ii) The circles of a single family are the characteristic circles of a generation of the cyclide as a canal surface; a sphere through a circle of a single family either touches the cyclide along that circle or it contains another circle of D belonging to the same family. The planes of the circles lie in a pencil.

The statements on the planes of circles follow from the extended stereographic projection of the plane family in the quadratic cone Γ_i (see Fig. 8). Indeed, we may assume that $Z \neq V_i$ and $Z \in H_i$. If $Z \notin D_i$ in type (i) then the lines in the irreducible quadric D_i are projected to tangents to a certain conic in 3-space. Joining the resulting lines with the projection of the point V_i we get tangent planes of a quadratic cone. The case of two pencils with intersecting axes in type (i) arises if the projection center Z, the vertex V_i , and a point of the ruled base quadric D_i are collinear. This is only possible if $\lambda = 0$ in (1); an example is the paired family of circles in an ellipsoid (not of revolution).

Using this approach one can obtain further information about the arrangement of circle families on Darboux cyclides. Once the quadric D_i contains at least one line, it contains a line through each point. Thus any family of circles on an irreducible cyclide D covers the entire cyclide. Now assume that there are two circle families on D. Then through a generic point $p \in D$ one can draw circles from both families. There are two possibilities. First, these circles may have another common point (or touch each other). In this case they lie in one sphere. Hence by Proposition 4 the circles belong to two paired families. Second, the point p may be the unique transversal intersection point of the circles. In this case any two other circles from the families have also a single intersection point because the parity of the number of intersection points (counted with multiplicities) does not depend on the choice of two particular circles from the families.

Proposition 5 In nontrivial irreducible Darboux cyclides, two circles from distinct families, which are not paired together, intersect each other transversally at a single point.

Remark 6 Similarly, there are two types of families of conics in the intersection \overline{D} of two arbitrary nonsingular 3-dimensional quadrics in 4-space (\overline{D} containing no 2-dimensional quadrics as a whole). Paired families are such that a hyperplane through a conic of one family intersects \overline{D} at another conic, which belongs to second family. A hyperplane through a conic of a single family either touches \overline{D} or intersects it in another conic of the same family. This is proved analogously to Proposition 4.

2.4 The number of families of real circles on a Darboux cyclide.

Let us further discuss the circle families on cyclides and start with some simple examples. Darboux cyclides which contain two single families must be the envelopes of two families of spheres and thus these are the *Dupin cyclides* which have already found a lot of attention in Geometric Modeling (see, e.g., Degen (2002); Krasauskas and Mäurer (2000)). As a special case, consider a ring torus, which obviously contains two single families (meridian circles and the circular paths of the generating rotation); furthermore it carries a paired family, namely the two families of Villarceau circles. Likewise any Dupin ring cyclide carries four families of circles, since it is the image of a ring torus under an inversion. Rotating a circle about an axis (not meeting the axis of the circle and not contained in the plane of the circle) we may obtain a ring shape, which is a Darboux cyclide carrying five real families of circles (two paired ones and the single family of rotational circles; for in illustration, see Pottmann et al. (2007a)).

However, there are also *Darboux cyclides which carry six families of real circles*. This has first been pointed out by Blum (1980), at hand of a special case of symmetric cyclides, and in a quite involved elementary proof which gives less insight than our approach. Blum mentions that Darboux had pointed to 10 families of circles, but did not differentiate between real and complex ones. Takeuchi (2000) provides a discussion of the real families of circles on cyclides, similar to our approach, but he does not address the geometric relation to the cones in the pencil of quadrics. In none of these papers, we find a figure of such a surface, which of course is easy to generate with our approach and provided, e.g., in Fig. 10.

We can easily obtain these results and more as follows. Without caring about reality and looking only at the generic case, we get Darboux's 10 families, two families from each of the 5 quadratic cones. To determine the number of real circle families on a cyclide we have to investigate the quadratic cones in a pencil \mathcal{P} of quadrics through Σ . Using the notation from equation (6), the matrices of the quadratic cones Γ_i are $C_i := A - t_i J$, where t_i is a real eigenvalue of the matrix $A \cdot J$. A quadratic cone with two families of planes (which determines a paired family of circles) is given by a matrix C_i of signature (0, +, +, -, -). For a cone determining a single family, the matrix has signature either (0, 0, +, +, -) or (0, 0, +, -, -).

For brevity, let us now focus on the generic case with 5 distinct vertices of the common polar simplex, where we also assume that all five vertices are real. In this case, we can apply a projective map in 4-space which maps these vertices to the origin and the ideal points of the four coordinate axes. In other words, we have achieved that matrix A is a diagonal matrix, say with




Fig. 10. A cyclide with 6 families of circles, shown in different colors. We will see later that we can form eight different 3-webs from these circles (cf. Figure 18).

diagonal (a_1, \ldots, a_5) . Matrix $A \cdot J$ is then also diagonal with eigenvalues $t_i = \{a_1, \ldots, a_4, -a_5\}$, and so the eigenvalues of C_i are $(a_1 - t_i, \ldots, a_4 - t_i, a_5 + t_i)$.

Example 7 To give an example of a cyclide with 6 real circle families (Fig. 10), we consider the pencil with the matrix A = diag(-2, -1, 1, 2, 0), which defines a quadratic cone Γ_1 with vertex at the origin; Γ_1 contains two plane families. Using Cartesian coordinates, our pencil is spanned by

$$x_1^2 + \ldots + x_4^2 - 1 = 0, \ -2x_1^2 - x_2^2 + x_3^2 + 2x_4^2 = 0.$$

Following the above procedure, or equivalently, eliminating one of the variables, we arrive at the following 4 additional cones (cylinders parallel to the coordinate axes):

 $\Gamma_2(t_i = -2): x_2^2 + 3x_3^2 + 4x_4^2 - 2 = 0, \ \Gamma_3(t_i = -1): -x_1^2 + 2x_3^2 + 3x_4^2 - 1 = 0, \ \Gamma_4(t_i = 1): -3x_1^2 - 2x_2^2 + x_4^2 + 1 = 0, \ \Gamma_5(t_i = 2): -4x_1^2 - 3x_2^2 - x_3^2 + 2 = 0. \ We see that \ \Gamma_3 and \ \Gamma_4 determine paired families, while the largest and smallest t_i determine cylinders with an oval base quadric and thus do not contribute further real circles.$

Remark 8 For the smallest real eigenvalue t_0 of the matrix $A \cdot J$ the matrix $A - t_0J$ cannot have signature (0, +, +, -, -). Indeed, the eigenvalues of the matrix A - tJ change continuously with decreasing t, but for $t < t_0$ they should have the same signs (+, +, +, +, -) as those of J. Similarly, the largest real eigenvalue does not lead to a paired family. Thus there are at most 3 paired families. Single families may only appear for eigenvalues of multiplicity 2, hence we never have more than 6 families of real circles on a nontrivial irreducible Darboux cyclide.

This can easily be cast into a simple algorithm for computing the circle families on a given cyclide. Assuming that we have already identified the corresponding pencil of quadrics (6), we compute the real eigenvalues of the matrix $A \cdot J$. For each such eigenvalue t_i , we compute the eigenvalues of the matrix $A - t_i J$. If the eigenvalues of the matrix $A - t_i J$ have signs either (+, +, -, -, 0) or (+, +, -, 0, 0) or (+, -, -, 0, 0) then we bring the matrix to the form diag $(k_1^2, k_2^2, -k_3^2, -k_4^2, 0)$ by a linear transformation κ of coordinates, where $k_1, k_3 > 0$ and $k_2, k_4 \ge 0$. Denote by $P_1(s)$ and $P_2(s)$, where s is a parameter, the images of the planes

$$\begin{cases} k_1 x_1 + s k_2 x_2 - k_3 x_3 - s k_4 x_4 = 0, \\ s k_1 x_1 - k_2 x_2 + s k_3 x_3 - k_4 x_4 = 0; \end{cases} \text{ and } \begin{cases} k_1 x_1 - s k_2 x_2 - k_3 x_3 - s k_4 x_4 = 0, \\ s k_1 x_1 + k_2 x_2 + s k_3 x_3 - k_4 x_4 = 0; \end{cases}$$

under the transformation κ^{-1} . In particular, the families $P_1(s)$ and $P_2(s)$ coincide, if either $k_2 = 0$ or $k_4 = 0$. Stereographic projections of $P_1(s) \cap \Sigma$ and $P_2(s) \cap \Sigma$ are families of circles on the cyclide. If the eigenvalues of $A - t_i J$ have signs neither (+, +, -, -, 0) nor (+, +, -, 0, 0) nor (+, -, -, 0, 0) then t_i does not contribute to circle families.

2.5 The polar dual.

While not absolutely necessary to get further insight, we think that it is helpful to also consider the polarity with respect to Σ and view the situation from this perspective. Strictly speaking, the polarity maps points to hyperplanes, but it defines a duality which maps spaces of dimension d to those of dimension 3-d for $d = 0, \ldots, 3$; this is why we speak of the "polar dual". An M-sphere S gives rise to a point S^* , the pole of the hyperplane carrying the sphere $\bar{S} \subset \Sigma$. An M-circle k in \mathbb{R}^3 determines a circle $\bar{k} \subset \Sigma$ in some plane, whose polar image is a straight line which we denote by k^* . Recall that the extended stereographic projection maps the point S^* which determines a sphere S onto the center of S. Likewise, it maps the straight line k^* determining a circle kto the rotational axis of k.

A circle family of a Darboux cyclide is completely determined by a quadratic cone Γ_i which carries a family of planes. We now look at the polar dual Γ_i^* of the cone, and as above distinguish the two cases.

Paired circle families. If Γ_i contains two families of planes and thus determines two paired circle families on a cyclide, its polar image Γ_i^* is a *ruled quadric* in some hyperplane V_i^* (the polar hyperplane of the cone vertex V_i). Each ruling of Γ_i^* is polar to a plane in Γ_i and thus determines a circle on the cyclide. The extended stereographic projection maps the ruled quadric Γ_i^* to a quadric (or a plane) $G_i \subset \mathbb{R}^3$. The axes of the circles in the paired families are projected to two families of lines in G_i .

The cone vertex V_i represents an M-sphere; let us call it B_i (note: $B_i^* = V_i$) and consider the associated complex of spheres S which are orthogonal to B_i . The poles S^* representing these spheres S lie in the hyperplane V_i^* . This implies (recall Remark 2 on M-symmetries) that the cyclide is symmetric with respect to B_i . Note that each of the circles in the two families is also symmetric with respect to B_i , *i.e.*, orthogonal to B_i , since it is an intersection of two spheres of the complex.

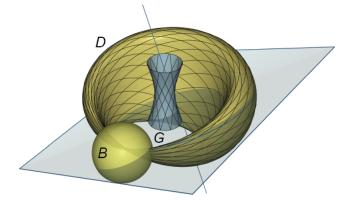


Fig. 11. A paired family of circles on a cyclide D can be constructed as follows: Prescribe a ruled quadric G and a sphere B, and consider all circles which are orthogonal to B and have a rotational axis on G. This may be viewed as a transformation which maps the rulings of G to circles on D.

Proposition 9 All circles of two paired families are orthogonal to a fixed Msphere B_i and their axes form the two families of rulings on a ruled quadric G_i . The M-sphere B_i needs not be real and may degenerate into a point; in the latter case, the cyclide is a ruled quadric $(B_i = \infty)$ or the image of a ruled quadric under an inversion. The M-sphere B_i may also be plane; in that case, the circle axes are the tangents of a conic in B_i or a pair of pencils of lines in B_i .

The latter case appears when the hyperplane V_i^* passes through the center Z of the stereographic projection and thus is mapped to a plane B_i in \mathbb{R}^3 . Now, G_i , the image of Γ_i^* under the extended stereographic projection, is no longer a ruled quadric, but degenerates to the union of tangents of a conic or two pencils of lines.

Thus we can construct paired circle families (and thus also Darboux cyclides) in a very simple way by prescribing a non-degenerate ruled quadric G and a sphere B (or sphere complex) and proceed according to Proposition 9 (see Fig. 11 and 12). Note that this construction would fail in the special case where B is a plane: prescribing a conic in a plane B is not enough to get the cyclide, since circles whose axes are tangent to the conic are automatically orthogonal to B.

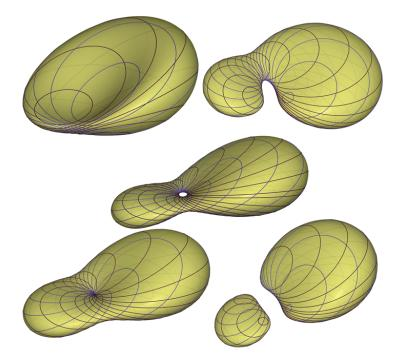


Fig. 12. Various shapes of Darboux cyclides: A smooth Darboux cyclide is topologically either a sphere (top), or a torus (middle), or a pair of two spheres (bottom right); see Takeuchi (2000). A cyclide with singularities in the image of a quadric under inversion (bottom left). Paired families of circles on the cyclides are shown.

Remark 10 For readers familiar with non-Euclidean geometry we mention that Darboux cyclides may be obtained as follows: Take a ruled quadric in the projective model of hyperbolic or elliptic 3-space and transfer it (through the well-known Darboux transformation) to the respective conformal model. All cyclides carrying two paired families of circles which are orthogonal to a real or complex sphere can be obtained in this way; the former case is that of hyperbolic geometry, the latter belongs to elliptic geometry.

Single circle families. If the cone Γ_i contains only one family of planes and thus has a vertex line v_i , its polar image is a *conic* $\Gamma_i^* =: c_i$ in the following sense: The points S^* of the conic c_i determine the spheres S which envelope the cyclide D and the tangents of c_i represent the circles along which these spheres touch D. The plane P of c_i is the polar dual v_i^* of v_i ; it defines a bundle of spheres. Points on the vertex line v_i represent the spheres of a pencil, which are orthogonal to the spheres of the bundle.

Recall that the spheres of a bundle which are orthogonal to an imaginary circle pass through two fixed points; this is the case of Darboux canal surfaces which are quadratic cones (if one of the two points is ∞) or images of quadratic cones under an inversion.

Proposition 11 A canal surface which is an irreducible Darboux cyclide (not

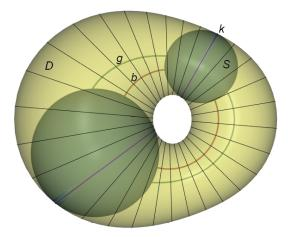


Fig. 13. A cyclide D which carries a single family of circles can be constructed as follows: Prescribe a conic g and a circle b in the same plane, and consider all spheres S which are centered on g and orthogonal to b. The cyclide is the envelope of these spheres. Each sphere S touches the cyclide in a circle k (of the single family), whose axis is a tangent of g and whose plane passes through the axis of b.

of revolution) is the envelope of spheres S which are centered at a conic g and are orthogonal to an M-circle b in the plane of g (Fig. 13). The M-circle b may degenerate to a point and may also be imaginary; in the latter case, the cyclide is a quadratic cylinder ($b = \infty$), a quadratic cone or an image of a quadratic cone or cylinder under an inversion.

Remark 12 An exceptional case happens if the spheres are all centered on a straight line g (i.e., if the plane of the conic c_i passes through Z), i.e., the resulting surface is a rotational surface with axis g. The surface may be defined by rotating a circle around the axis, but only if the surface has another real circle family. There are cyclides for which this is not the case: as an example, take a rotational ellipsoid or the image of it under an inversion with respect to a co-axial sphere. We are not pursuing the study of cyclides with only one family of real circles, since we are interested in surfaces which carry at least two families of circles.

3 Design tools for Darboux cyclides

Section 2.5 shows that we can translate design methods for ruled quadrics and conics to design tools for paired and single circle families on Darboux cyclides. This will be elaborated in Section 3.1 in more detail. In Section 3.2 we give an example of circle families intersecting under constant angle and in Section 3.3 we very briefly discuss the parametric representation of Darboux cyclides.

3.1 Designing circle families on cyclides.

Most of the following material is based on Proposition 9, which generates paired families with help of a sphere complex and a ruled quadric. We will now illustrate this at hand of the case where the sphere complex consists of all spheres orthogonal to a real sphere B. It is pretty straightforward to discuss the other cases.

The following design (input) methods for ruled quadrics will be transferred to cyclide design based on Proposition 9:

- (1) A ruled quadric is defined by three pairwise skew straight lines.
- (2) A ruled quadric is determined by a skew quad (formed by rulings) and a further point.

(1) Translating the generation of a ruled quadric G with 3 pairwise skew rulings to cyclide design is done as follows: We prescribe a sphere B and three circles k_1, k_2, k_3 which are orthogonal to B. Since the rulings of G shall be the axes of the circles, we have to prescribe the circles k_i so that their axes A_i are pairwise skew. Two circles which are orthogonal to B have skew axes if and only if they do not lie on a common sphere. Having fixed the circles k_i , the cyclide follows easily. One just has to compute a ruled quadric from 3 pairwise skew lines A_1, A_2, A_3 . One way is to first compute the rulings of the other family, as the set of lines intersecting A_1, A_2, A_3 . To get such a ruling, pick a point $X \in A_1$ and intersect the connecting planes $X \vee A_2$ and $X \vee A_3$.

It may be more intuitive to let B be a plane and let the user prescribe (half) circles orthogonal to B. Any two such circles should not be co-spherical. Lacking a direct construction in the case where B is a plane, one can first apply an inversion to map B to a sphere, proceed as above, and finally transform back with the (same) inversion. We will obtain a cyclide passing through the three prescribed circles (see Fig. 14).

(2) The second type of input is closely related to the first one, but may be more useful for practice, since we now prescribe the *circular boundaries and* a point of the cyclide patch (see Fig. 15). Let us describe the case with a plane B. To this end, we can input a quad with vertices P_1, \ldots, P_4 and a plane B. Each edge, say P_1, P_2 of the quad can be reflected at B to obtain points P'_1, P'_2 , and now one has a unique circle passing through P_1, P_2, P'_1, P'_2 ; this circle k_1 is orthogonal to B. So we end up with four circular arcs, being admissible boundaries of a cyclide patch. We may then prescribe one more point P of the desired patch and the cyclide D is determined. This input can be transformed into the above one by constructing a further circle k through P: take two opposite circular boundaries, say k_1, k_3 and intersect the two connecting spheres $P \vee k_1$ and $P \vee k_3$.

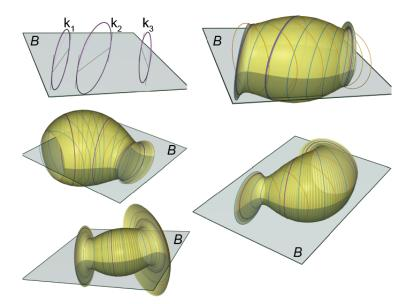


Fig. 14. Paired families of circles on a Darboux cyclide can be defined by 3 circles k_1, k_2, k_3 which are orthogonal to a plane *B* (and no two of which lie on a common sphere). The figure shows a variety of results obtained with this method.

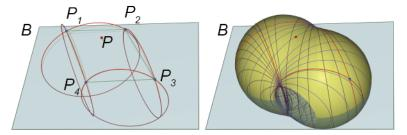


Fig. 15. A cyclide patch can be defined by its four boundary circles (all being orthogonal to a common sphere or plane) and a further point. Especially if B is a horizontal plane, this can be very useful for architectural design, since one gets a structure formed by two families of circular arcs in vertical planes.

Remark 13 Proposition 11 provides us with a transformation of conics into single families of circles on cyclides. Thus, in a quite analogous way to the design of paired circle families from ruled quadrics, we can transfer constructions of conics into those for single circle families on cyclides. This is rather straightforward, and thus we do not pursue it in the present paper.

3.2 Two circle families intersecting under a constant angle

Ivey (1995) proved that a surface which carries two orthogonal families of circles is a Dupin cyclide. Apart from the orthogonal network of principal curvature lines (circles) on a Dupin cyclide, there is also the case of the paired families of Villarceau circles on a ring cyclide (lying in doubly tangent planes). Villarceu circles from different families always intersect under a constant angle,

as they intersect the principal curvature circles under a constant angle. For specific cyclides this angle can be 90 degrees (see Fig. 16).

We see that any pair of circle families on a ring Dupin cyclide exhibits a constant intersection angle, which implies congruent nodes in an architectural construction. We conjecture that the Dupin cyclides are the only surfaces which have two circle families that intersect under a constant angle.

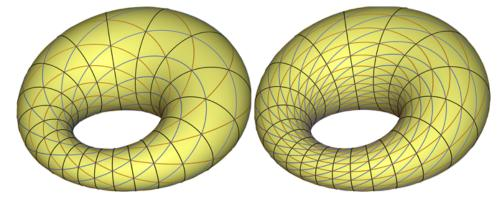


Fig. 16. Since the Villarceau circles on a Dupin ring cyclide intersect the principal curvature circles under a constant angle, there are several ways of extracting circle families with a constant intersection angle. This leads to congruent nodes in an architectural construction. We show here two different types of 3-webs with congruent nodes, as discussed in Theorem 17.

3.3 Parametric representation of Darboux cyclides

From the point of view of complex algebraic geometry a Darboux cyclide is a Del Pezzo surface of degree 4 (as a projection of the intersection of two quadrics in 4-space). In particular, Darboux cyclides are rational surfaces. However, in general they may not have a *real* rational parametrization. For instance, the cyclide $(x^2+y^2+z^2-1)(x^2+y^2+z^2-2)+1/10 = 0$ is irreducible and disconnected, hence has no proper real rational parametrization.

For an arbitrary Darboux cyclide D it is not hard to find a real parametrization of the form

$$x(s,t) = \frac{X_1 + X_2\sqrt{P}}{W_1 + W_2\sqrt{P}}, \ y(s,t) = \frac{Y_1 + Y_2\sqrt{P}}{W_1 + W_2\sqrt{P}}, \ z(s,t) = \frac{Z_1 + Z_2\sqrt{P}}{W_1 + W_2\sqrt{P}},$$

where $X_1, X_2, Y_1, Y_2, Z_1, Z_2, W_1, W_2, P$ are polynomials in s and t of degree at most 4.

Indeed, let $\mathbf{X}^T \cdot A \cdot \mathbf{X} = 0$ be the equation of \overline{D} . Since the polynomial det(A-tJ) has degree 5, it has a real root t_i . Thus \overline{D} is the intersection of the cone $\mathbf{X}^T \cdot (A - t_i J) \cdot \mathbf{X} = 0$ and the sphere Σ . Depending on the position of the

vertex V_i of the cone with respect to the sphere Σ there are the following 3 cases.

Case 1: V_i is in the "surface" of the sphere Σ . Consider the hyperplane H_i touching the sphere Σ at the point opposite to V_i . The hyperplane H_i intersects the cone by a quadric D_i . Take a quadratic parametrization of the quadric D_i . Composing it with the inverse stereographic projection from the vertex D_i and then with the stereographic projection from the point Z we get a rational parametrization of the cyclide D of degree a most 4.

Case 2: V_i is outside the sphere Σ . Perform a projective transformation κ of the 4-space preserving Σ and taking V_i to the infinitely distant point in the direction of the x_1 -axis. The image of the cone under the transformation κ is a cylinder crossing the hyperplane $x_1 = 0$ by a quadric (or a plane) D_i . Thus the quadric (or a plane) D_i is the projection of $\kappa \overline{D}$ along the x_1 -axis. Take a quadratic parametrization of the quadric D_i . Inverting the projection, performing the inverse transformation κ^{-1} , and finally performing the stereographic projection from Z we get the required parametrization.

Case 3: V_i is inside the sphere Σ . Perform a projective transformation κ of the 4-space preserving Σ and taking V to the center of the sphere Σ . The image of the cone under the transformation intersects the hyperplane $x_1 = 1$ by a quadric (or a plane) D_i . Thus the quadric (or a plane) D_i is the central projection of the cyclide from the origin. Take a quadratic parametrization of the quadric D_i . Inverting the projection, performing the inverse transformation κ^{-1} , and finally performing the stereographic projection from Z we get the required parametrization.

4 Webs from circles on Darboux cyclides

In this section we define 3-webs, give classical examples of planar C-webs, and finally classify all possible C-webs on Darboux cyclides.

A 3-web (or hexagonal web) in a surface is 3 families of smooth curves which are locally diffeomorphic to 3 families of lines x = const, y = const, x + y = const in the plane Oxy. These lines for integral values of the constants form a triangular lattice in the plane; taking the preimage of the lattice under the diffeomorphism, we get a discrete 3-web in the surface (see Fig. 18).

A 3-web is characterized by the following *closure condition* (Blaschke and Bol (1938); see also Fig. 17). Take an arbitrary point O of the surface. Draw the curves k_1, k_2, k_3 of the 3 families through the point O. Take an arbitrary point $A_1 \in k_1$ sufficiently close to O. Draw the curve l_2 of the second family

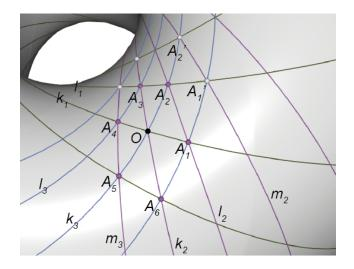


Fig. 17. The closure condition characterizing 3-webs; see the beginning of Section 4 for explanation. This figure also illustrates an algorithm for computation of discrete 3-webs on Darboux cyclides; see the end of Section 4.

through the point A_1 . Set $A_2 = l_2 \cap k_3$. Draw the curve l_1 of the remaining (first) family through the point A_2 . Set $A_3 = l_1 \cap k_2$. Draw the curve l_3 of the remaining (third) family through A_3 and set $A_4 = l_3 \cap k_1$. Continuing in this way, construct points A_5 , A_6 , and A_7 . The *closure condition* asserts that $A_7 = A_1$. This condition and symmetry considerations often allow to verify that certain triple of families is indeed a 3-web.

First let us give the following known beautiful examples of 3-webs of lines and circles in the plane needed for the sequel. In these examples by a 3-web we mean a 3-web in an appropriate nonempty domain in the plane. Three families of curves are *crossing*, if some 3 curves of distinct families have a common point of transversal intersection.

Theorem 14 (Graf and Sauer (1924); Blaschke and Bol (1938)) Three crossing families of (pairwise distinct) straight lines in the plane form a 3-web if and only if all these lines are tangent to one curve of algebraic class 3 (including reducible ones).

A *cyclic* is a curve given by equation of the form

$$\lambda (x^2 + y^2)^2 + (x^2 + y^2)(\mu x + \nu y) + Q(x, y) = 0,$$

where $\lambda, \mu, \nu \in \mathbb{R}$ and Q(x, y) is a polynomial of degree at most 2. (This is a one-dimensional counterpart of a cyclide.)

Theorem 15 (Wunderlich (1938)) Three crossing families of circles doubly tangent (in the sense of complex algebraic geometry) to a cyclic (possibly with singularities) form a 3-web.

Remark 16 Performing the inverse stereographic projection and then a projective transformation one gets the following corollary: the tangent planes to 3 of the 4 quadratic cones (possibly reducible) passing through the intersection c of two oval quadrics in \mathbb{R}^3 cut a 3-web of conics in each of the oval quadrics, once the 3 families of conics are crossing (cf. Fig. 7).

Since we have up to 6 real families of circles on a cyclide, the question arises whether and how we can arrange triples of them into 3-webs. To this end, we will prove the following result (see Fig. 18):

Theorem 17 Three families of circles on a nontrivial irreducible Darboux cyclide form a 3-web unless one takes two nonspecial paired families and another family which has a paired one. Thus we have 5 types of 3-webs from circles on a Darboux cyclide:

- (i) A web of type 1 is formed by 3 non-single families of circles, such that no two of them are paired families. Hence, this type only exists on a cyclide with 6 real families of circles, and we have 8 different 3-webs on such a cyclide; see Fig. 18.
- (ii) A web of type 2 is formed by 2 special paired families and another family which has a paired one. This type only exists on the image of a one-sheet hyperboloid under an inversion; see Fig. 19.
- (iii) A web of type 3 is formed by a single family and 2 paired families; see Fig. 16 to the left.
- (iv) A web of type 4 is formed by a single family and 2 non-single families, which are not two paired families; see Fig. 20.
- (v) A web of type 5 consists of 2 single families and another family which has a paired one. Hence, this type only exists on the Dupin ring cyclide and consists of its principal curvature lines and a family of Villarceau circles; see Fig. 16 to the right.

Proof. The main idea of the proof is to use the surface $\overline{D} \subset \mathbb{R}^4$, the cones which define the circle families and to verify webs at hand of appropriate projections onto a plane or 3-space. Types 2,4,5 are in fact degenerations of type 1.

Type 1: Here \overline{D} is the carrier of a pencil of quadrics which contains three cones (with vertices V_1, V_2, V_3) each of which contains planes. By Remark 8 the pencil of quadrics must also contain a cone with a real vertex V_4 and an oval base quadric. Now we project \overline{D} from V_4 onto a hyperplane H_4 (not through V_4) and obtain (a part of) an oval quadric Φ . The three circle families of \overline{D} (no two of them paired) are projected to conics (on Φ) in tangent planes of quadratic cones; Φ and these cones lie in a pencil of quadrics. By Proposition 5 it follows that the conics of distinct families are crossing. We have now exactly the situation of Remark 16 and conclude that these three families of conics

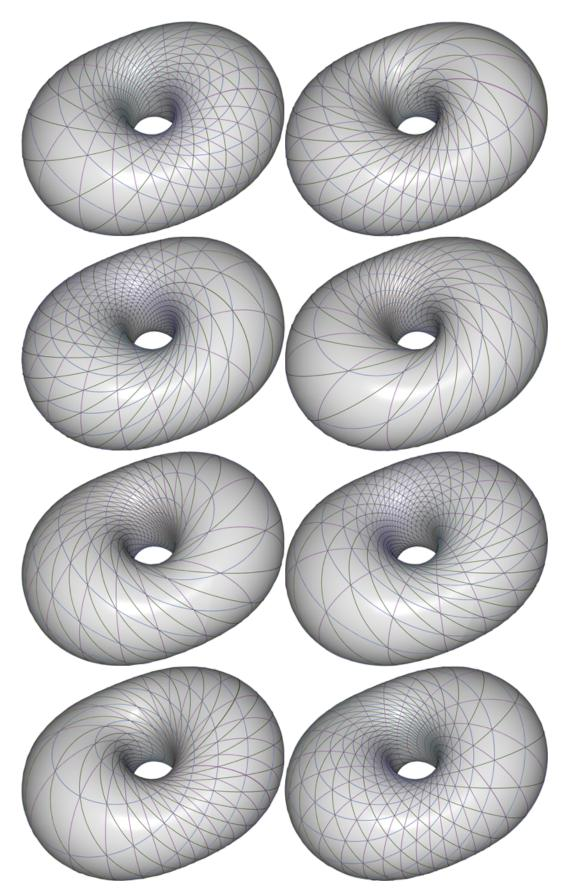


Fig. 18. Eight different 3-webs of type 1 in a Darboux cyclide.




Fig. 19. A 3-web of type 2 in a Darboux cyclide (right) obtained from a non-rotational one-sheet hyperboloid (left) by an inversion.

form a 3-web. Hence, also the 3 circle families on the cyclide form a 3-web.

Type 2: Let $V_1 \in \Sigma$ be vertex of the cone giving the special paired families. Let V_2 be the vertex of the cone Γ_2 giving the other non-single family. Project from the line connecting V_1 and V_2 onto a plane. Then the special paired families are projected either to tangents to a conic or to two pencils of lines. Since $V_1 \in \Sigma$ it follows that $V_1 \in \Gamma_2$. Thus the 3rd non-single family is projected to a pencil of lines. The resulting straight lines are tangent to a reducible curve of algebraic class 3 and by Theorem 14 form a 3-web. Hence, also the 3 circle families on the cyclide form a 3-web.

Special paired families only exist on cyclides which are images of quadrics under inversion. Among the quadrics only a one-sheet hyperboloid (not of revolution) contains 4 families of circles/lines. Thus the cyclide in type 2 can only be an image of a one-sheet hyperboloid under inversion. (This web on a hyperboloid was also discussed by Wunderlich (1938).)

Type 3: We connect the cone vertex V_1 (associated with the two paired families) with any point on the vertex line v_2 of the cone that determines the single family. From the resulting line L we project into a plane (not intersecting L). The image of the two paired circle families are either the tangents of a conic or two pencils of lines. The image of the single family is a pencil of lines. So together we have the tangents of a reducible curve of algebraic class 3, which according to Theorem 14 form a 3-web.

Type 4: The proof is literally the same as in the proof for type 1. We only need to remark that one of the cones in the hyperplane H_4 now degenerates to a pair of planes and its *tangent planes* are understood in the sense of algebraic geometry: these are the ones passing through the vertex line of the cone.

Type 5: We may apply an inversion to map the ring Dupin cyclide to a ring torus. Now it follows from the rotational symmetry that the Villarceau circles together with meridian circles and parallel circles (rotational paths) form a 3-web.

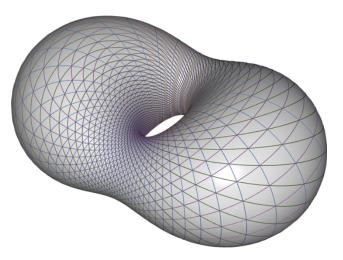


Fig. 20. A 3-web of type 4 in a Darboux cyclide.

We still have to show that two (nonspecial) paired families and a 3rd (nonsingle) circle family cannot form a 3-web. Again, project from the line connecting the two involved cone vertices, say V_1, V_2 onto a plane. The two paired families are projected either to tangents to a conic or to two pencils of lines. Since $V_1 \notin \Sigma$ it follows that the 3rd family is projected to tangents to a (nondegenerate) conic. The resulting straight lines are tangent to a reducible curve of algebraic class 4 and due to Theorem 14 do not form a 3-web.

Remark 18 Similarly, there are the same 5 types of 3-webs of conics in the intersection of two arbitrary 3-dimensional nonsingular quadrics in \mathbb{R}^4 (if the intersection does not contain 2-dimensional quadrics as a whole). If we project such a 3-web from \mathbb{R}^4 to \mathbb{R}^2 we get a 3-web of conics in the plane. The conics of the planar 3-web are tangent to the "visual contour" (i.e., the boundary of the projection) of the intersection of the quadrics, which is a curve of order ≤ 12 ; cf. Schmid (1936), Timorin (2007).

The closure condition can be used for the computation of discrete 3-webs as follows. Consider 3 families of curves on a surface, forming a 3-web. We use the notation from the definition of the closure condition at the beginning of Section 4. We prescribe the requested "size" N of the web, as well as starting points O and $A_1 \in k_1$. One step of algorithm is to draw the curve m_3 of the third family through the point A_1 ; set $A'_1 = m_3 \cap l_1$; then draw the curve m_2 of the second family through the point A'_1 ; set $A'_2 = m_2 \cap k_3$. The next step of algorithm is the same, but now A_2 and A'_1 are chosen as starting points. Performing N such steps one gets N curves of the first family and N curves of the second one. After that, we make similar N steps starting from the points O and A_2 to get N curves of the third family.

One can apply this algorithm to construct *finite* 3-webs, i.e., discrete 3-webs forming a triangulation of the whole closed surface. Indeed, parameterize one of the curve families, say, the first one, so that the curve k_1 corresponds to

parameter values both 0 and 1 (we assume that the surface has ring shape). Running the algorithm we get N curves of the first family, let σ be the parameter value of the N-th curve. Let $\tilde{A}_1 \in k_1$ be a point such that $O\tilde{A}_1 = OA_1/\sigma$. Repeat the same procedure starting from the points O and \tilde{A}_1 until σ is close enough to 1. Eventually a discrete 3-web close to a finite one is constructed this way. On Darboux cyclides, there are arbitrary dense finite 3-webs of type 1 by (Wunderlich, 1938, Section 4).

5 Related studies and open problems

There are several directions in which we would like to continue our research:

- We are still lacking a proof for the conjecture that any surface which carries three families of circles is a Darboux cyclide and that any surface with two families of circles intersecting under a constant angle is a Dupin cyclide. Moreover, we would like to classify all surfaces which carry two families of circles and discuss them from a geometric modeling perspective.
- Cyclides of isotropic geometry may also deserve attention. Recall that an *isotropic circle* is either a parabola with a vertical axis (a favorite element of architecture) or an ellipse whose projection into a horizontal plane (top view) is a circle. An *isotropic cyclide* is given by equation (1), in which both instances of $(x^2 + y^2 + z^2)$ are replaced by $(x^2 + y^2)$. Viewing isotropic cyclides from the Laguerre geometric perspective, we can transform them into surfaces which are enveloped by several families of right circular cones. This would, for example, provide access to architectural structures from strips of right circular cones.
- It is also interesting to obtain an algorithm for rational parametrizations of Darboux cyclides and the corresponding rational Bezier representation; this is expected to result from the work of Krasauskas and Zube (2011).

Acknowlegdements

The authors are grateful to A. Kochubei for valuable discussions.

References

Blaschke, W., Bol, G., 1938. Geometrie der Gewebe. Springer.
Blum, R., 1980. Circles on surfaces in the Euclidean 3-space. Lecture Notes in Math. 792, 213–221.

- Bo, P., Potmann, H., Kilian, M., Wang, W., Wallner, J., 2011. Circular arc structures. ACM Trans. Graphics 30, #101,1–11, proc. SIGGRAPH.
- Coolidge, J., 1916. A treatise on the circle and sphere. Clarendon Press.
- Darboux, G., 1880. Bull. Sci. Math. 4, 348–384, 2nd series.
- Degen, W., 2002. Cyclides. In: Farin, G., Hoschek, J., Kim, M.-S. (Eds.), Handbook of Computer Aided Geometric Design. Elsevier, pp. 575–601.
- Eigensatz, M., Kilian, M., Schiftner, A., Mitra, N. J., Pottmann, H., Pauly, M., 2010. Paneling architectural freeform surfaces. In: ACM Trans. on Graphics (Proc. SIGGRAPH). pp. 45:1–45:10.
- Fu, C.-W., Lai, C.-F., He, Y., Cohen-Or, D., 2010. K-set tilable surfaces. In: ACM Trans. on Graphics (Proc. SIGGRAPH). pp. 44:1–44:6.
- Graf, H., Sauer, R., 1924. Uber dreifache Geradensysteme. Sitz. Bayer. Akad. Math.-nat. Abt., 119–156.
- Ivey, T., 1995. Surfaces with orthogonal families of circles. Proc. AMS 123 (3), 865–872.
- Krasauskas, R., Mäurer, C., 2000. Studying cyclides with Laguerre geometry. Computer Aided Geometric Design 17, 101–126.
- Krasauskas, R., Zube, S., 2011. Bezier-like parametrizations of spheres and cyclides using geometric algebra. In: Guerlebeck, K. (Ed.), Proceedings of 9th International Conference on Clifford Algebras and their Applications in Mathematical Physics. Weimar, Germany.
- Kummer, E., 1865. Crelle Journal 64, 66–76.
- Liu, Y., Pottmann, H., Wallner, J., Yang, Y.-L., Wang, W., 2006. Geometric modeling with conical meshes and developable surfaces. ACM Trans. on Graphics (Proc. SIGGRAPH) 25 (3), 681–689.
- Pottmann, H., Asperl, A., Hofer, M., Kilian, A., 2007a. Architectural Geometry. Bentley Institute Press.
- Pottmann, H., Liu, Y., Wallner, J., Bobenko, A., Wang, W., 2007b. Geometry of multi-layer freeform structures for architecture. ACM Trans. Graphics 26 (3), # 65,1-11.
- Pottmann, H., Schiftner, A., Bo, P., Schmiedhofer, H., Wang, W., Baldassini, N., Wallner, J., 2008. Freeform surfaces from single curved panels. ACM Trans. Graphics 27 (3), #76,1–10.
- Schiftner, A., Höbinger, M., Wallner, J., Pottmann, H., 2009. Packing circles and spheres on surfaces. ACM Trans. on Graphics (Proc. SIGGRAPH Asia) 28 (5), #139,1–8.
- Schmid, W., 1936. Uber Kegelschnitt-Dreiecksnetze, die sich mittels der Römerfläche Steiners ableiten lassen. Monatshefte Mat. 45 (1), 13–20.
- Shelekhov, A. M., 2007. Classification of regular three-webs formed by pencils of circles. J. Math. Sciences 143 (6), 3607–3629.
- Singh, M., Schaefer, S., 2010. Triangle surfaces with discrete equivalence classes. In: ACM Trans. on Graphics (Proc. SIGGRAPH). pp. 45:1–45:7.
- Strubecker, K., 1932. Über ein Klasse spezieller Dreiecksnetze aus Kreisen. Monaths. Math. Phys. 39, 395–398.
- Takeuchi, N., 1985. A sphere as a surface which contains many circles. J.

Geometry 24, 123–130.

- Takeuchi, N., 1987. A closed surface of genus one in E^3 cannot contain seven circles through each point. Proc. AMS 100, 145–147.
- Takeuchi, N., 2000. Cyclides. Hokkaido Math. J. 29, 119–148.
- Timorin, V. A., 2007. Rectifiable pencils of conics. Mosc. Math. J. 7 (3), 561–570.
- Uhlig, F., 1976. A canonical form for a pair of real symmetric matrices that generate a nonsingular pencil. Linear Algebra Appl. 14, 189–209.
- Volk, O., 1929. Über spezielle Kreisnetze. Sitzungsber. Bayr. Akad. Wiss.
- Wunderlich, W., 1938. Uber ein besonderes Dreiecksnetz aus Kreisen. Sitzungsber. Akad. Wiss. Wien 147, 385–399.