Monotone drawings of planar graphs^{*}

János Pach[†] City College, CUNY and Hungarian Academy of Sciences $G\acute{e}za \ T\acute{o}th^{\ddagger}$ Rényi Institute of the Hungarian Academy of Sciences

Abstract

Let G be a graph drawn in the plane so that its edges are represented by x-monotone curves, any pair of which cross an even number of times. We show that G can be redrawn in such a way that the x-coordinates of the vertices remain unchanged and the edges become non-crossing straight-line segments.

1 Introduction

A drawing $\mathcal{D}(G)$ of a graph G is a representation of the vertices and the edges of G by points and by possibly crossing simple Jordan arcs connecting the corresponding point pairs, resp. When it does not lead to confusion, we make no notational or terminological distinction between the vertices (resp. edges) of the underlying abstract graph and the points (resp. arcs) representing them. Throughout this paper, we assume that in a drawing

- 1. no edge passes through any vertex other than its endpoints;
- 2. any two edges cross only a finite number of times;
- 3. no three edges cross at the same point;
- 4. if two edges of a drawing share an interior point p then they properly cross at p, i.e., one arc passes from one side of the other arc to the other side;
- 5. no two vertices have the same x-coordinate.

^{*}This is a revised version of [PT04]. See the Remark at the end of Section 2.

[†]Supported by NSF grant CR-00-98246, PSC-CUNY Research Award 63382-0032 and OTKA-T-032452.

[‡]Supported by NSF grant OTKA-T-038397, OTKA-T-032452.

A drawing is called x-monotone if every vertical line intersects every edge in at most one point. We call a drawing *even* if any two edges cross an even number of times.

Hanani (Chojnacki) [Ch34] (see also [T70]) proved the remarkable theorem that if a graph G permits an even drawing, then it is *planar*, i.e., it can be redrawn without any crossing. On the other hand, by Fáry's theorem [F48], [W36], every planar graph has a straight-line drawing. We can combine these two facts by saying that every even drawing can be "stretched".

The aim of this note is to show that if we restrict our attention to x-monotone drawings, then every even drawing can be stretched without changing the x-coordinates of the vertices.

Consider an x-monotone drawing $\mathcal{D}(G)$ of a graph G. If the vertical ray starting at $v \in V(G)$ and pointing upward (resp. downward) crosses an edge $e \in E(G)$, then v is said to be *below* (resp. *above*) e. Two drawings of the same graph are called *equivalent*, if in a small neighborhood of each vertex $v \in V(G)$, the above-below relationships between the edges adjacent to v are the same.

In the next two sections we establish the following two results.

Theorem 1. For any x-monotone even drawing of a connected graph, there is an equivalent x-monotone drawing in which no two edges cross each other and the x-coordinates of the corresponding vertices are the same.

Theorem 2. For any non-crossing x-monotone drawing of a graph G, there is an equivalent non-crossing straight-line drawing, in which the x-coordinates of the corresponding vertices are the same.

Two edges are called *adjacent* if they share an endpoint. It is an interesting open problem to decide whether Theorem 1 remains true under the weaker assumption that any two *non-adjacent* edges cross an even number of times. Hanani's theorem mentioned above is valid in this stronger form. It was suggested by Tutte "that crossings of adjacent edges are trivial, and easily got rid of." We have been unable to verify this view.

2 Proof of Theorem 1

We can assume that G is connected. We follow the approach of Cairns and Nikolayevsky [CN00]. Consider an x-monotone drawing \mathcal{D} of a graph on the xy-plane, in which any two edges cross an even number of times. Let u and v denote the leftmost and rightmost vertex, respectively. We can assume without loss of generality that u = (-1, 0) and v = (1, 0). Introduce two additional vertices, w = (0, 1) and z = (0, -1), each connected to u and v by arcs of length $\pi/2$ along the unit circle C centered at the origin, and suppose that every other edge of the drawing lies in the interior of C. Denote by G the underlying abstract graph, including the new vertices w and z.

For each crossing point p, attach a *handle* (or bridge) to the plane in a very small neighborhood N(p) of p, with radius $\varepsilon > 0$. Assume that (1) these neighborhoods are pairwise disjoint, (2) N(p) is disjoint from every other edge that does not pass through p, and that (3) every vertical line intersects every handle only at most once. For every p, take the portion belonging to N(p) of one of the edges that participate in

the crossing at p, and lift it to the handle without changing the x- and y-coordinates of its points. The resulting drawing \mathcal{D}_0 is a crossing-free embedding of G on a surface S_0 of possibly higher genus.

Let S_1 be a very small closed neighborhood of the drawing \mathcal{D}_0 on the surface S_0 , with positive radius $\varepsilon' < \varepsilon$. Note that S_1 is a compact, connected surface, whose boundary consists of a finite number of closed curves. Attaching a disk to each of these closed curves, we obtain a surface S_2 with no boundary. According to Cairns and Nikolayevsky [CN00], S_2 must be a 2-dimensional *sphere*. To verify this claim, consider two closed curves, α_2 and β_2 , on S_2 . They can be deformed into closed walks, α_1 and β_1 , respectively, along the edges of \mathcal{D}_0 . The projection of these two walks into the (x, y)-plane are closed walks, α and β in \mathcal{D} , that must cross each other an even number of times. Every crossing between α and β occurs either at a vertex of \mathcal{D} or between two of its edges. By the assumptions, any two edges in \mathcal{D} cross an even number of times. (The same assertion is trivially true in $\mathcal{D}_0 \subset S_2$, because there no two edges cross.) Using the fact that in $\mathcal{D}_0 \subset S_2$ the cyclic order of the edges incident to a vertex is the same as the cyclic order of the same is true for α_2 and β_2 . Thus, S_2 is a surface with no boundary, in which any two closed curves cross an even number of times. This implies that S_2 is a sphere. Consequently, \mathcal{D}_0 , a crossing-free drawing of G on S_2 , corresponds to a plane drawing.

For any point q, let x(q) denote the x-coordinate of q. As before, every boundary curve of S_1 corresponds to a cycle of G. Since in the original drawing, the cycle vwuz encloses all other edges and vertices of G, one of the boundary curves of S_1 , say γ , corresponds to the cycle vwuz. Let D_{γ} be the disk attached to γ . Since S_2 is homeomorphic to a sphere, $S_2 \setminus int(D_{\gamma})$ is homeomorphic to a closed disk D, whose boundary corresponds to the cycle vwuz. We will define a function f on the points $p \in D$ such that f(p) can be regarded as the "x-coordinate of p." Using this function, the drawing \mathcal{D}_0 can also be regarded as an xmonotone plane drawing of G, in which the x-coordinates of the vertices are the same as the x-coordinates of the corresponding vertices in \mathcal{D} .

First, we prove Theorem 1 for cycles.

Lemma 2.1. For any x-monotone even drawing of a cycle, there is an equivalent non-crossing straight-line drawing, in which the x-coordinates of the corresponding vertices are the same.

Proof. Suppose that $C = v_1 v_2, \dots v_i$ is a cycle with an x-monotone even drawing. For i = 3, 4, the lemma can be easily verified. Let i > 3, and suppose that we have already proved the assertion for every integer smaller than i. Let x_1, x_2, \dots, x_i denote the x-coordinates of v_1, v_2, \dots, v_i , respectively. Choose an index j for which $|x_{j+1} - x_j|$ is minimum, where the indices are taken modulo i. Suppose without loss of generality that $x_j < x_{j+1}$. If we have $x_{j+1} < x_{j+2}$ (or $x_{j-1} > x_j$), then delete x_{j+1} (resp., x_j), apply the lemma to the remaining sequence, and insert an extra vertex v_{j+1} (resp. v_j) whose x-coordinate is x_{j+1} (resp., x_j) in the corresponding side of the resulting polygon. Otherwise, by the minimality assumption, we have $x_{j+2} < x_j < x_{j+1} < x_{j-1}$. In this case, apply the lemma to the sequence obtained by the deletion of v_j and v_{j+1} , and notice that the $v_{j-1}v_{j+2}$ side of the resulting polygon, whose endpoints have x-coordinates x_{j-1} and x_{j+2} , can be replaced by three edges meeting the requirements, running very close to it. \Box

Consider the drawing \mathcal{D}_0 of G on S_1 . For each point p on the edges of G, let f(p) = x(p), where x(p)

denotes the x-coordinate of p in the original drawing \mathcal{D} .

Let κ be a boundary curve of S_1 , distinct from γ , the boundary curve corresponding to the cycle vwuz. Let C_{κ} be the cycle of G that corresponds to κ , as it was drawn in the original drawing \mathcal{D} . Apply Lemma 2.1 to C_{κ} , and denote the resulting drawing by C'_{κ} . Let D_{κ} be the closed polygonal region (topological disk) bounded by C'_{κ} . For any point $p \in D_{\kappa}$ let f(p) = x(p). The points of κ (a boundary curve of S_1) and the points of C'_{κ} (the boundary of D_{κ}) are both in one-to-one correspondence with the points of C_{κ} . Repeating the same procedure for each boundary curve of S_1 , different from γ , we obtain a crossing-free drawing of G on D, together with a continuous function f(q) defined on D, which coincides with x(q) for every point q that lies on an edge or on a vertex of G. By our construction, we have f(u) = -1, f(v) = 1, and -1 < f(q) < 1 for each $q \in D$, $q \neq u, v$.

In order to justify the claim that f(q) can be regarded as the x-coordinate of q in the new drawing, we have to show that for any fixed x, -1 < x < 1, the set $L(x) = \{ q \mid f(q) = x \}$ is a simple curve connecting two boundary points of D. Clearly, there is exactly one point q_1 (resp. q_2) on the path uzv(resp. uwv) with $x(q_1) = f(q_1) = x$ (resp. $x(q_2) = f(q_2) = x$. If L(x) is not a level curve connecting q_1 and q_2 , then it must contain a loop (a simple closed subcurve). In the interior of such a loop, f must have a local maximum or minimum, say, at a point r. Thus, it is enough to show that no such r exists. If r lies in the interior of a disk D_{κ} , then it cannot be locally extreme, because in such a region f is defined as the x-coordinate of the points in a planar embedding of D_{κ} . If r lies in the interior of an edge, then it cannot be locally extreme either, since restricted to edges, f is a strictly monotone function. We are left with the case when r is a vertex of G. If there is at least one edge incident to r on both sides of r, then we can argue in the same way as in the last case.

The only remaining case is when r is a vertex and all edges incident to r are on one side of r. To deal with this case, we need some preparation.

Let $C = v_1 v_2 \cdots v_i$ be a cycle (closed curve) in the plane, passing through the points v_i in this order. Orient it arbitrarily. Given a point p not on C, its winding number w(p) is the number of times C travels counterclockwise around p. The interior I(C) and the exterior E(C) of C are defined as the set of all points in the plane with odd winding number and the set of all points with even winding number, respectively. If we reverse the orientation of C, its interior and the exterior remain unchanged. Apart from a bounded region, all points of the plane belong to the exterior of C.

Let v_j be one of the vertices of C. The edges (arcs) $v_j v_{j-1}$ and $v_j v_{j+1}$ divide a small neighborhood of v_j into two parts; one of them belongs to I(C), the other to E(C). Listing the arcs and regions in the counter-clockwise order around v_j , there are two possibilities: $v_j v_{j-1}$, I(C), $v_j v_{j+1}$, E(C), or $v_j v_{j-1}$, E(C), $v_j v_{j+1}$, I(C). In the first case, v_j is said to be of type 1, in the second case it is said to be of type 2.

Lemma 2.2. Let C and C' be two equivalent x-monotone even drawings of a cycle $v_1v_2\cdots v_i$, in which the x-coordinates of the corresponding vertices are the same. Then the type of each vertex is the same in both drawings.

Proof. Suppose that v_1 is the leftmost vertex of C. Then in both drawings, both v_1v_i and v_1v_2 lie to the right of v_1 . Assume without loss of generality that in C, in a small neighborhood of v_1 , the arc v_1v_i is below v_1v_2 . Since v_1 is the leftmost vertex, I(C) must lie to the right of v_1 . Thus, in C, vertex v_1 is of type 1. It follows from the equivalence of the two drawings that in C', in a small neighborhood of v_1 , the arc v_1v_i lies below v_1v_2 and I(C') is to the right of v_1 . Hence, in C' the vertex v_1 is also of type 1. In particular, in both drawings, in a small neighborhood of v_1 , region I(C), resp. I(C'), must lie below v_1v_2 . Moving from v_1 to v_2 along the edge v_1v_2 , we encounter an even number of crossings. Therefore, in both drawings, in a small neighborhood of v_2 , the region I(C), resp. I(C'), also lies below v_1v_2 . This, in turn, implies that the type of v_2 is also the same in both drawings. In the same way, we can prove by induction that the types of v_3, \ldots, v_i are the same in both drawings. \Box

Return to the proof of Theorem 1. We were left with the case, where r is a vertex of G and all edges incident to r are on the same side of r, say, to the *left* of it. We will show that the function f cannot attain a local extremum at r. Obviously, it cannot attain a local *minimum*.

Consider a small neighborhood of r. Let e_1, e_2, \ldots, e_i denote the edges incident to r, listed in counterclockwise order around r. For any j, $1 \leq j \leq i$, let κ_j denote the uniquely determined boundary curve of S_1 , in which the arcs corresponding to e_j and e_{j+1} are consecutive. (The indices are taken modulo i.) Let C_j denote the cycle in G which corresponds to κ_j in the original drawing \mathcal{D} . Using our notation, we have $C_j = C_{\kappa_j}$.

We claim that in a small neighborhood of r, κ_j is in the *interior* of C_j . Notice that this claim is true if and only if κ_j is in the *interior* of C_j in a small neighborhood of any other vertex of C_j . (This follows from the fact that \mathcal{D} is an even drawing and κ_j is a boundary curve of S_1 .) Since $r \neq u, w, v, z$, we have $\kappa \neq \gamma$, that is, $C_j \neq uwvz$. Therefore, in \mathcal{D} , at least one of the vertices u, w, v, z is in the *exterior* of C_j . Take such a vertex and a shortest path connecting it to a vertex p_1 of C_j . Let p_2 be the previous vertex along this path. Clearly, p_2 belongs to the exterior of C_j , because any two edges cross an even number of times. In a small neighborhood of p_1 , κ_j lies between two consecutive edges incident to p_1 , so the edge p_1p_2 lies on the side of C_j opposite to κ_j . Since p_2 belongs to the exterior of C_j , and p_1p_2 crosses C_j an even number of times, in a small neighborhood of p_1 , the edge p_1p_2 is in the exterior and κ in the *interior* of C_j .

Consider now C'_j , the crossing-free drawing of C_j , meeting the requirements of Lemma 2.1. We glued D_j , the *interior* of C'_j , to κ_j , and repeated this procedure for every j. Consider now the index j, for which the interior of C_j contains a short horizontal segment whose left endpoint is r. Starting at r and moving along this segment to the right, the *x*-coordinates of the points increase. Applying Lemma 2.2 to C_j and C'_j , we can conclude that starting at r, within D_j we can also move to the right. Therefore, along such a path f increases. This implies that r cannot attain a local maximum at r.

Summarizing: \mathcal{D}_0 is a crossing-free drawing of G in a disc D, and f is a function defined on D. Along the vertices and edges of G, f was defined to be equal to the x-coordinate of the corresponding point in the original drawing \mathcal{D} . Each level curve of f is a simple curve connecting a pair of boundary points of D. Therefore, the level curves can be consistently parameterized so that the new parameter can be regarded as the y-coordinate, and the function f as the x-coordinate of the points. The resulting drawing satisfies the requirements of Theorem 1. \Box .

Remark. We are grateful to M. Pelsmajer and M. Schaefer, who pointed out a mistake in the published version of the above proof. Originally, we defined two drawings to be equivalent if the above-below relationship between vertices and edges are the same. However, one can guarantee only the weaker property that in the new drawing the above-below relationship is preserved in small neighborhoods of the vertices. In the present version, two x-monotone drawings are defined to be equivalent if they satisfy this condition.

3 Proof of Theorem 2

Let $\mathcal{D} = \mathcal{D}(G)$ be a non-crossing x-monotone drawing of a graph G. First, we show that it is sufficient to prove Theorem 2 for *triangulated* graphs. Deleting all vertices (points) and edges (arcs) of \mathcal{D} from the plane, the plane falls into connected components, called *faces*. The x-coordinate of any vertex v will be denoted by x(v).

Lemma 3.1. By the addition of further edges and an extra vertex, if necessary, every non-crossing x-monotone drawing \mathcal{D} can be extended to a non-crossing x-monotone triangulation.

Proof. Consider a face F, and assume that it has more than 3 vertices. It is sufficient to show that one can always add an x-monotone edge between two non-adjacent vertices of F, which does not cross any previously drawn edges.

For the sake of simplicity, we outline the argument only for the case when F is a bounded face. The proof in the other case is very similar, the only difference is that we may also have to add an extra vertex.

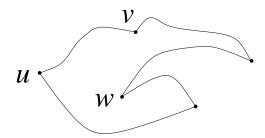


Figure 1. The vertex w is extreme, u and v are not.

A vertex w of F is called *extreme* if it is not the left endpoint of any edge or not the right endpoint of any edge in \mathcal{D} , and a small neighborhood of w on the vertical line through w belongs to F. In particular, if the boundary of F is not connected, the leftmost (and the rightmost) vertex of each component of the boundary other than the exterior component, is extreme. See Fig. 1.

Suppose first that F has an extreme vertex w. We may assume, by symmetry, that w is not the right endpoint of any edge in \mathcal{D} . Starting at w, draw a horizontal ray in the direction of the negative x-axis.

Let p be the first intersection point of this ray with the boundary of F. If p is a vertex, then the segment wp can be added to \mathcal{D} . Otherwise, one can add an x-monotone edge joining w to the left endpoint of the edge that p belongs to.

Suppose next that none of the vertices of F are extreme. In this case, the boundary of F is connected and any two vertices of F can be joined by an x-monotone curve inside F. However, an edge can be added to \mathcal{D} only if the corresponding two vertices do not induce an edge in the exterior of F. Clearly, letting v_1 , v_2 , v_3 , and v_4 denote four consecutive vertices of F, at least one of the pairs (v_1, v_3) and (v_2, v_4) has this property. \Box

Now we turn to the proof of Theorem 2. The proof is by induction on the number of vertices. If G has at most 4 vertices, the assertion is trivial. Suppose that G has n > 4 vertices and that we have already established the theorem for graphs having fewer than n vertices. By Lemma 3.1, we can assume without loss of generality that the original x-monotone drawing \mathcal{D} of G is triangulated.

CASE 1. There is a triangle $T = v_1 v_2 v_3$ in \mathcal{D} , which is not a face.

Then there is at least one vertex of \mathcal{D} in the interior and at least one vertex in the exterior of T. Consequently, the drawings \mathcal{D}_{in} and \mathcal{D}_{out} defined as the part of \mathcal{D} induced by v_1, v_2, v_3 , and all vertices inside T and outside T, resp., have fewer than n vertices. By the induction hypothesis, there exist straightline drawings \mathcal{D}'_{in} and \mathcal{D}'_{out} , equivalent to \mathcal{D}_{in} and \mathcal{D}_{out} , resp., in which all vertices have the same xcoordinates as in the original drawing. Notice that there is an affine transformation A of the plane, of the form

$$A(x,y) = (x,ax+by+c),$$

which takes the triangle induced by v_1, v_2, v_3 in \mathcal{D}_{in} into the triangle induced by v_1, v_2, v_3 in \mathcal{D}_{out} . Since the image of a drawing under any affine transformation is equivalent to the original drawing, we conclude that $A(\mathcal{D}'_{in}) \cup \mathcal{D}'_{out}$ meets the requirements.

In the sequel, we can assume that \mathcal{D} has no triangle that is not a face. Fix a vertex v of \mathcal{D} with minimum degree. Since every triangulation on n > 4 vertices has 3n - 6 edges, the degree of v is 3, 4, or 5. If the degree of v is 3, the neighbors of v induce a triangle in \mathcal{D} , which is not a face, contradicting our assumption.

There are two more cases to consider.

CASE 2. The degree of v is 4.

Let v_1, v_2, v_3, v_4 denote the neighbors of v, in clockwise order. There are three substantially different subcases, up to symmetry. See Fig. 2.

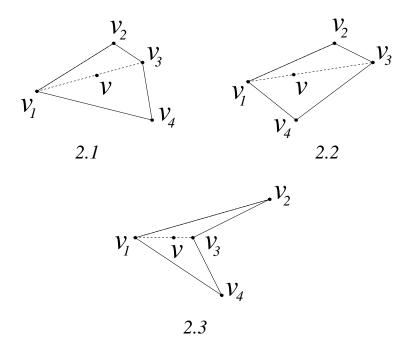


Figure 2. CASE 2.

SUBCASE 2.1: $x(v_1) < x(v_2) < x(v_3) < x(v_4)$

Clearly, at least one of the inequalities $x(v) > x(v_2)$ and $x(v) < x(v_3)$ is true. Suppose without loss of generality that $x(v) < x(v_3)$. If v_1 and v_3 were connected by an edge, then vv_1v_3 would be a triangle with v_2 and v_4 in its interior and in its exterior, resp., contradicting our assumption. Remove v from \mathcal{D} , and add an x-monotone edge between v_1 and v_3 , running in the interior of the face that contains v. Applying the induction hypothesis to the resulting drawing, we obtain that it can be redrawn by straight-line edges, keeping the x-coordinates fixed. Subdivide the segment v_1v_3 by its (uniquely determined) point whose x-coordinate is x(v). In this drawing, v can also be connected by straight-line segments to v_2 and to v_4 . Thus, we obtain an equivalent drawing which meets the requirements.

SUBCASE 2.2: $x(v_1) < x(v_2) < x(v_3) > x(v_4) > x(v_1)$

SUBCASE 2.3: $x(v_1) < x(v_2) > x(v_3) < x(v_4) > x(v_1)$

In these two subcases, the above argument can be repeated *verbatim*. In Subcase 2.3, to see that $x(v_1) < x(v) < x(v_3)$, we have to use the fact that in \mathcal{D} both vv_2 and vv_4 are represented by x-monotone curves.

CASE 3. The degree of v is 5.

Let v_1, v_2, v_3, v_4, v_5 be the neighbors of v, in clockwise order. There are four substantially different cases, up to symmetry. See Fig. 3.

SUBCASE 3.1: $x(v_1) < x(v_2) < x(v_3) < x(v_4) < x(v_5)$

SUBCASE 3.2: $x(v_1) < x(v_2) < x(v_3) < x(v_4) > x(v_5) > x(v_1)$ SUBCASE 3.3: $x(v_1) < x(v_2) < x(v_3) > x(v_4) < x(v_5) > x(v_1)$ SUBCASE 3.4: $x(v_1) < x(v_2) > x(v_3) > x(v_4) < x(v_5) > x(v_1)$

In all of the above subcases, we can assume, by symmetry or by x-monotonicity, that $x(v) < x(v_4)$. Since \mathcal{D} has no triangle which is not a face, we obtain that v_1v_3 , v_1v_4 , and v_2v_4 cannot be edges. Delete from \mathcal{D} the vertex v together with the five edges incident to v, and let \mathcal{D}_0 denote the resulting drawing. Furthermore, let \mathcal{D}_1 (and \mathcal{D}_2) denote the drawing obtained from \mathcal{D}_0 by adding two non-crossing x-monotone diagonals, v_1v_3 and v_1v_4 (resp. v_2v_4 and v_1v_4), which run in the interior of the face containing v. By the induction hypothesis, there exist straight-line drawings \mathcal{D}'_1 and \mathcal{D}'_2 equivalent to \mathcal{D}_1 and \mathcal{D}_2 , resp., in which the x-coordinates of the corresponding vertices are the same.

Apart from the edges v_1v_3 , v_1v_4 , and v_2v_4 , \mathcal{D}'_1 and \mathcal{D}'_2 are non-crossing straight-line drawings equivalent to \mathcal{D}_0 such that the *x*-coordinates of the corresponding vertices are the same. Obviously, the convex combination of two such drawings is another non-crossing straight-line drawing equivalent to \mathcal{D}_0 . More precisely, for any $0 \le \alpha \le 1$, let \mathcal{D}'_{α} be defined as

$$\mathcal{D}'_{\alpha} = \alpha \mathcal{D}'_1 + (1 - \alpha) \mathcal{D}'_2.$$

That is, in \mathcal{D}'_{α} , the x-coordinate of any vertex $u \in V(G) - v$ is equal to x(u), and its y-coordinate is the combination of the corresponding y-coordinates in \mathcal{D}'_1 and \mathcal{D}'_2 with coefficients α and $1 - \alpha$, resp.

Observe that the only possible concave angle of the quadrilateral $Q = v_1 v_2 v_3 v_4$ in \mathcal{D}'_1 and \mathcal{D}'_2 is at v_3 and at v_2 , resp. In \mathcal{D}'_{α} , Q has at most one concave vertex. Since the shape of Q changes continuously with α , we obtain that there is a value of α for which Q is a *convex* quadrilateral in \mathcal{D}_{α} . Let \mathcal{D}' be the straight-line drawing obtained from \mathcal{D}'_{α} by adding v at the unique point of the segment v_1v_4 , whose x-coordinate is x(v), and connect it to v_1, \ldots, v_5 . Clearly, \mathcal{D}' meets the requirements of Theorem 2.

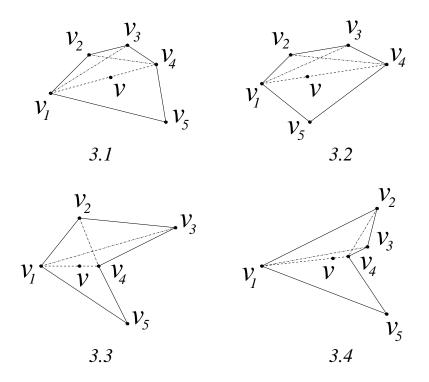


Figure 3. CASE 3.

Remark: We are grateful to Professor P. Eades for calling our attention to his paper [EFL96], sketching a somewhat more complicated proof for a result essentially equivalent to our Theorem 2.

References

- [Ch34] Ch. Chojnacki (A. Hanani), Über wesentlich unplättbare Kurven im dreidimensionalen Raume, Fund. Math. 23 (1934), 135–142.
- [CN00] G. Cairns and Y. Nikolayevsky, Bounds for generalized thrackles, Discrete Comput. Geom. 23 (2000), 191–206.
- [DETT99] G. Di Battista, P. Eades, R. Tamassia, and I. G. Tollis, *Graph Drawing*, Prentice Hall, Upper Saddle River, NJ, 1999.
- [EFL96] P. Eades, Q.-W. Feng, and X. Lin, Straight line drawing algorithms for hierarchical graphs and clustered graphs, in: Graph Drawing 96 (S. North, ed.) Lecture Notes in Computer Science 1190, 113-128.

- [EET76] G. Ehrlich, S. Even, and R. E. Tarjan, Intersection graphs of curves in the plane, Journal of Combinatorial Theory, Series B 21 (1976), 8–20.
- [F48] I. Fáry, On straight line representation of planar graphs, Acta Univ. Szeged. Sect. Sci. Math. 11 (1948), 229–233.
- [PT04] J. Pach and G. Tóth, Monotone drawings of planar graphs, J. Graph Theory 46 (2004), 39-47.
- [T70] W. T. Tutte, Toward a theory of crossing numbers, J. Combinatorial Theory 8 (1970), 45–53.
- [W36] K. Wagner, Bemerkungen zum Vierfarbenproblem, Jber. Deutsch. Math. Vereinigung 46 (1936), 26–32.