## The errant life of a heavy quark in the quark-gluon plasma

Harvey B. Meyer

Johannes Gutenberg Universität Mainz, Institut für Kernphysik, 55099 Mainz, Germany (Dated: February 5, 2022)

In the high-temperature phase of QCD, the heavy quark momentum diffusion constant determines, via a fluctuation-dissipation relation, how fast a heavy quark kinetically equilibrates. This transport coefficient can be extracted from thermal correlators via a Kubo formula. We present a lattice calculation of the relevant Euclidean correlators in the gluon plasma, based on a recent formulation of the problem in heavy-quark effective field theory (HQET). We find a  $\approx 20\%$  enhancement of the Euclidean correlator at maximal time separation as the temperature is lowered from  $6T_c$  to  $2T_c$ , pointing to stronger interactions at lower temperatures. At the same time, the correlator becomes flatter from  $6T_c$  down to  $2T_c$ , indicating a relative shift of the spectral weight to lower frequencies. A recent nextto-leading order perturbative calculation of the correlator agrees with the time dependence of the lattice data at the few-percent level. We estimate how much additional contribution from the  $\omega \leq T$  region of the perturbative spectral function would be required to bring it in agreement with the lattice data at  $3.1T_c$ .

PACS numbers: 12.38.Gc, 12.38.Mh, 25.75.-q

#### I. INTRODUCTION

Imagine a heavy quark moving through the plasma of light quarks and gluons with more than its fair share of thermal kinetic energy  $\frac{3}{2}k_BT$ . Interactions with the medium will gradually cause it to slow down, at a rate determined by the drag coefficient  $\eta$ . It also experiences stochastic interactions which balance the drag force in such a way that the heavy quark's kinetic energy tends to  $\frac{3}{2}k_BT$ . In this article we study from first principles the strength of these stochastic interactions, which is characterized by a parameter called the momentum diffusion coefficient and denoted by  $\kappa$ . This is a quantity of phenomenological interest. Measurements at the Relativistic Heavy Ion Collider (RHIC) have shown that heavy quarks display substantial elliptic flow [1, 2], implying stronger medium interactions than extrapolated weak-coupling calculations would suggest. It has been estimated [3] that a diffusion coefficient  $D \leq 1/T$ , or equivalently,  $\kappa/T^3 \geq 2$ , is required in order to accomodate the RHIC data. Theoretically, we will be concerned with collisional energy loss, which is expected to dominate for small P/M; however one should keep in mind that in heavy-ion collisions, the quarks are not produced at rest, hence radiative energy loss can play a role too – see [4] for a recent review. A separate motivation is that the dynamics of the heavy-quark probe is somewhat simpler to study than the diffusion of transverse momentum carried by the constituents of the plasma, which is characterized by the shear viscosity. There are reasons to expect that once the heavy quark diffusion constant has been determined, it can be used to calibrate other transport coefficients such as the shear viscosity, because ratios of transport coefficients are more stable predictions of the weak-coupling expansion [5].

We briefly review the known analytic results for the momentum diffusion coefficient. To strict leading order,  $\kappa$  is given by [5]  $(C_F \equiv \frac{N_c^2 - 1}{2N_c})$ 

$$\kappa = \frac{g^2 C_F T}{6\pi} m_D^2 \left( \log \frac{2T}{m_D} + \frac{1}{2} - \gamma_E + \frac{\zeta'(2)}{\zeta(2)} + \frac{N_{\rm f} \log 2}{2N_c + N_{\rm f}} \right). \tag{1}$$

Unfortunately, for realistic values of the Debye screening mass  $m_D$ , this expression is negative. Carrying out the integrals without expanding in  $m_D$  ( $m_D^2 = g^2 T^2 (N_c/3 + N_f/6)$ ) in leading order), positive values are obtained, for instance at  $g^2 \approx 3$ ,  $\kappa/T^3 \approx 0.4$  for  $N_f = 3$  and 0.23 for  $N_f = 0$  [5]. Remarkably, a next-to-leading order computation has been carried out [6], with the result  $\kappa/T^3 \approx$ 2.7 for  $g^2 \approx 3.0$  for  $N_f = 3$ . It is unclear at this point how useful the expansion is.

The  $\mathcal{N} = 4$  SYM theory provides an interesting testing ground for analytic methods. The result obtained by holographic methods in the strong coupling limit of  $\mathcal{N} = 4$  SYM theory is  $\kappa/T^3 = \pi\sqrt{\lambda}$  [3, 7, 8], where  $\lambda \equiv g^2 N_c$  is the 't Hooft coupling. On the other hand, the NLO weak-coupling result has also been worked out [9],

$$\kappa^{\text{SYM}} = \frac{\lambda^2 T^3}{6\pi} \left( \log \frac{1}{\sqrt{\lambda}} + 0.4304 + 0.8010\sqrt{\lambda} \right). \tag{2}$$

Although the apparent convergence is again poor, it is encouraging that the strong coupling result crosses the weak-coupling result at an intermediate coupling of  $\lambda \approx 10.2$ . This suggests that the values obtained from NLO expressions such as (2) are in the right ball-park<sup>1</sup>.

In the next section, we review the steps that lead to a Kubo formula for the momentum diffusion coefficient  $\kappa$  in the static limit of the probe-quark. In section III we present our numerical results for the Euclidean correlators obtained by Monte-Carlo simulations, and conclude in section IV.

<sup>&</sup>lt;sup>1</sup>  $\lambda \approx 10.2$  is a moderately large coupling. For a 't Hooft coupling of 10–12, the spatial scalar correlator computed by holographic methods in the SYM theory and on the lattice in the SU( $N_c$ ) gauge theory exhibits a non-trivial agreement up to about  $2T_c$  [10]. In this range, the O( $1/\lambda^{3/2}$ ) correction to the  $\lambda = \infty$  shear viscosity to entropy density ratio amounts to about 20%.

#### **II. THE SPECTRAL FUNCTION OF THE HEAVY-QUARK CURRENT**

This section is mainly a review of recent literature on the subject of heavy-quark diffusion, with some comments pertinent to calculations performed in Euclidean space. The basic definitions of thermal correlators and the relations among them are gathered in the Appendix, to which we refer the reader for unexplained notation. The main equations of the linear response framework are also reviewed there.

To study the diffusion of a conserved charge such as the heavy quark number  $N = \int d\mathbf{x} n(t, \mathbf{x})$ , the Hamiltonian can be perturbed by

$$H_{\mu} = H - \int \mathrm{d}\boldsymbol{x} \,\mu(t, \boldsymbol{x}) n(t, \boldsymbol{x}), \qquad \mu(t, \boldsymbol{x}) = \mu(\boldsymbol{x}) \,e^{\epsilon t} \theta(-t). \tag{3}$$

In the hydrodynamic treatment of the problem, Fick's law  $\mathbf{j} = -D\nabla n$  and the conservation equation  $\partial_t n + \nabla \cdot n = 0$  lead to the diffusion equation, whose solution in Fourier space takes the form

$$\tilde{n}(\omega, \boldsymbol{k}) = \frac{\chi_s(\boldsymbol{k})\mu(\boldsymbol{k})}{-i\omega + D\boldsymbol{k}^2}, \qquad \tilde{n}(\omega, \boldsymbol{k}) \equiv \int_0^\infty e^{i\omega t} \int d\boldsymbol{x} \, e^{-i\boldsymbol{k}\cdot\boldsymbol{x}} n(t, \boldsymbol{x}). \tag{4}$$

Here  $\chi_s(\mathbf{k}) = \beta \int d\mathbf{x} e^{-i\mathbf{k}\mathbf{x}} \langle n(t, \mathbf{x})n(0) \rangle$  and  $\chi_s \equiv \chi_s(\mathbf{0})$  is the particle number susceptibility. Via (A20), this determines the retarded correlator  $G_R^{nn}(\omega)$  for small  $\omega$  and  $\mathbf{k}$ ,

$$G_R^{nn}(\omega, \mathbf{k}) = \frac{(D\mathbf{k}^2)^2 + i\omega D\mathbf{k}^2}{\omega^2 + (D\mathbf{k}^2)^2} \chi_s(\mathbf{k}).$$
(5)

Before proceeding further, it is also instructive to write down the correlator in the real-time domain,

$$G_R^{nn}(t, \boldsymbol{k}) \stackrel{t \to \infty}{\sim} \chi_s(\boldsymbol{k}) D \boldsymbol{k}^2 \exp\left(-D \boldsymbol{k}^2 t\right).$$
 (6)

Using Eq. (A10), the contribution of this exponential tail to the Euclidean correlator (say) at  $t = \beta/2$  is  $\chi_s(\mathbf{k})$ , independently of the diffusion coefficient D. This is a manifestation of the difficulty to extract transport information from Euclidean correlators.

The longitudinal part of the current correlator (i.e.  $\langle j_z j_z \rangle$  if  $\mathbf{k} = (0, 0, k)$ ) is related to the density correlator by the current conservation equation,  $\rho_L(\omega, \mathbf{k}) = \frac{\omega^2}{\mathbf{k}^2} \rho^{nn}(\omega, \mathbf{k}) = \frac{1}{\pi} \frac{\omega^2}{\mathbf{k}^2} \operatorname{Im} G_R^{nn}(\omega, \mathbf{k})$ . Thus the current spectral function reads

$$\frac{\rho_L(\omega, \boldsymbol{k})}{\omega} = \frac{\chi_s(\boldsymbol{k})}{\pi} \frac{D\omega^2}{\omega^2 + (D\boldsymbol{k}^2)^2},\tag{7}$$

implying in particular the Kubo formula

$$D\chi_s = \pi \lim_{\omega \to 0} \lim_{\mathbf{k} \to 0} \frac{\rho_L(\omega, \mathbf{k})}{\omega}.$$
(8)

The diffusion of a heavy quark (one has in mind the charm or preferably, from a theoretical point of view, the bottom quark) in the quark-gluon plasma is characterized by a time scale  $M/T^2$ which is long compared to the thermal time scale of 1/T. For this reason it is expected that a classical Langevin equation should appropriately describe the thermalization of heavy quarks [5]. See [11] and References therein for a derivation. The heavy-quark's classical equations of motion are

$$\frac{d\boldsymbol{x}}{dt} = \frac{\boldsymbol{p}}{M}, \quad \frac{d\boldsymbol{p}}{dt} = \boldsymbol{\xi}(t) - \eta \boldsymbol{p}(t), \tag{9}$$

$$\langle \xi^i(t)\xi^j(t')\rangle = \kappa \delta^{ij}\delta(t-t'). \tag{10}$$

For a given  $\xi(t)$ , the equation is easily solved to give

$$\boldsymbol{p}(t) = e^{-\eta t} \left[ \boldsymbol{p}(0) + \int_0^t \mathrm{d}s \boldsymbol{\xi}(s) e^{\eta s} \right],\tag{11}$$

implying

$$\lim_{t \to \infty} \langle p_i(t) p_j(t) \rangle = \frac{\kappa}{2\eta} \delta_{ij}.$$
(12)

The equipartition of energy requires  $\frac{p^2}{2M}$  to be  $\frac{3}{2}T$  in equilibrium; the drag and fluctuation coefficients are thus related by the fluctuation-dissipation relation

$$\eta = \frac{\kappa}{2MT}.\tag{13}$$

The mean square distance covered by the particle is also easily worked out. For a thermal initial distribution of momenta,  $\langle p_i(0)p_j(0)\rangle = MT\delta_{ij}$ , it reads

$$\frac{1}{3} \langle \boldsymbol{x}^2(t) \rangle = 2D \big[ t - \frac{1}{\eta} (1 - e^{-\eta t}) \big].$$
(14)

This equation describes both the early-time directed motion,  $\frac{1}{3}\langle \boldsymbol{x}^2(t)\rangle = \frac{1}{3}v^2t^2$ ,  $\frac{1}{3}v^2 = \frac{T}{M}$ , and the late-time diffusive motion,  $\frac{1}{3}\langle \boldsymbol{x}^2(t)\rangle = 2Dt$  [12]. Let now  $P(t, \boldsymbol{x})$  be the probability that a heavy quark starts at the origin at t = 0 and moves a distance  $\boldsymbol{x}$  over a time t. If the distribution of heavy quarks at time zero is  $n(0, \boldsymbol{x})$ , at time t it will be given by the convolution

$$n(t, \boldsymbol{x}) = \int d\boldsymbol{x}' P(t, \boldsymbol{x} - \boldsymbol{x}') n(0, \boldsymbol{x}'), \qquad (15)$$

or equivalently

$$n(t, \mathbf{k}) = P(t, \mathbf{k}) n(0, \mathbf{k}).$$
(16)

If one assumes the noise to be Gaussian distributed, then the probability distribution  $P(t, \boldsymbol{x})$  is Gaussian [12], with a width given by Eq. (14), and therefore so is  $P(t, \boldsymbol{k})$ . Applying the general rule (A20), one then obtains the retarded correlator,

$$G_R^{nn}(\omega, \mathbf{k}) = \chi_s(\mathbf{k}) \left[ 1 + i\omega \int_0^\infty dt \, e^{i\omega t} \, P(t, \mathbf{k}) \right]$$
(17)

The resulting spectral functions were obtained numerically in [12]. In particular, the  $\mathbf{k} = 0$  spectral function takes the form

$$\frac{\rho_L(\omega, \mathbf{0})}{\omega} = \frac{\chi_s}{\pi} \frac{T}{M} \frac{\eta}{\omega^2 + \eta^2}.$$
(18)

The spectral structure that is obtained from the Langevin equation is expected to arise for a sufficiently heavy diffusing particle. Conversely, the presence of a transport peak allows one to *define* the quantities appearing in the Langevin equation directly from the spectral function [13]. The effective mean-square velocity is then given by

$$\frac{1}{3} \langle \boldsymbol{v}^2 \rangle \equiv \frac{1}{\chi_s} \int_{-\Lambda}^{\Lambda} \frac{\mathrm{d}\omega}{\omega} \rho_L(\omega), \qquad (19)$$

where  $\Lambda$  is a cutoff that separates the scale  $\eta$  from the correlation time of the medium (which is typically of order T, or gT at weak coupling). The 'kinetic mass'  $M_{\rm kin}$  is further defined so as to satisfy the equipartition theorem,  $M_{\rm kin} \langle v^2 \rangle = 3T$ . Finally, the momentum diffusion coefficient  $\kappa(M)$  can be defined as

$$\kappa(M) = \frac{2\pi M_{\rm kin}^2}{\chi_s} \left. \omega \rho_L(\omega) \right|_{\eta \ll |\omega| \ll \Lambda}.$$
(20)

A weak-coupling calculation shows that while  $\kappa(M)$  and D are only weakly dependent on M, the drag coefficient  $\eta \sim T^2/M \times$  a power of the coupling constant is parametrically small compared to the medium time-scale. By reexpressing the right-hand side of (20) in terms of the correlator of two heavy-quark currents, the authors of [3, 13] were able to formulate the task of computing  $\kappa$  in the static limit of Heavy-Quark Effective Theory (HQET). In that limit, the leading contribution is the 'force-force' correlator, where the force is given by the Lorentz expression gE. The relevant Euclidean correlator reads, after evaluating the fermion line contractions,

$$G_E^{\text{HQET}}(t) = \frac{\left\langle \operatorname{Re}\operatorname{Tr}\left(U(\beta, t)gE_k(t, \mathbf{0})U(t, 0)gE_k(0, \mathbf{0})\right)\right\rangle}{-3\left\langle \operatorname{Re}\operatorname{Tr}U(\beta, 0)\right\rangle},\tag{21}$$

where the color parallel transporters  $U(t_2, t_1)$  in the fundamental representation are propagators of static quarks. In particular the Polyakov loop appears in the denominator of (21). The momentum diffusion coefficient is given by the low-frequency limit of the corresponding spectral function via Eq. (A12),

$$\kappa = \lim_{\omega \to 0} \frac{2\pi T}{\omega} \rho^{\text{HQET}}(\omega).$$
(22)

The obvious advantage of this formulation is that the large scale M has disappeared from the problem. The spectral function  $\rho^{HQET}$  has been studied in detail at next-to-leading order (NLO) in perturbation theory [14]. Remarkably, even in the weak-coupling limit, the function is smooth as small frequencies. This is in contrast with the narrow transport peaks that are found at weak-coupling in e.g. the shear channel. This property represents a clear advantage for numerical studies of the spectral function: the form of the kernel in Eq. (A12) makes the Euclidean correlator very insensitive to the functional form of the spectral function at  $\omega \lesssim T$ . On the downside, while the spectral function of the current-current correlator grows as  $\frac{N_c}{12\pi^2}\omega^2$  at large frequencies, the spectral function of the *E*-field correlator grows even faster, like  $\frac{g^2 C_F}{6\pi^2}\omega^3$  [13]. This implies that the low-frequency part makes a comparatively small contribution to the Euclidean correlator studied in the next section.

## III. FORCE-FORCE CORRELATORS FROM LATTICE GAUGE THEORY

In this section we describe a first calculation of the HQET 'force-force' correlator (21) by means of Monte-Carlo simulations in Euclidean space. The calculation is performed in the deconfined phase of SU(3) gauge theory. We employ the isotropic Wilson action [15],

$$S_{\rm g} = \frac{1}{g_0^2} \sum_{x,\mu \neq \nu} \operatorname{Tr} \left\{ 1 - P_{\mu\nu}(x) \right\},$$
(23)

where the 'plaquette'  $P_{\mu\nu}$  is the product of four link variables  $U_{\mu}(x) \in SU(3)$  around an elementary cell in the  $(\mu, \nu)$  plane. The size of the lattice is  $N_{\tau} \times N_{\sigma}^3$ , with periodic boundary conditions in all directions. As a local update algorithm, we use the standard combination of heatbath and over-relaxation [16–19] sweeps in a ratio increasing from 5 to 7 as the lattice spacing is decreased. No multi-level algorithm [20, 21] was used here, although we expect that for sufficiently small lattice spacing, such an algorithm will be beneficial, since the fluctuations of the E fields will be UV-dominated. To set the scale we use the parametrization of the Sommer scale  $r_0 \approx 0.5$ fm given in [22] based on the data [23], and convert between  $r_0$  and  $T_c$  by using  $r_0T_c = 0.746(7)$  ([24] and Refs. therein).

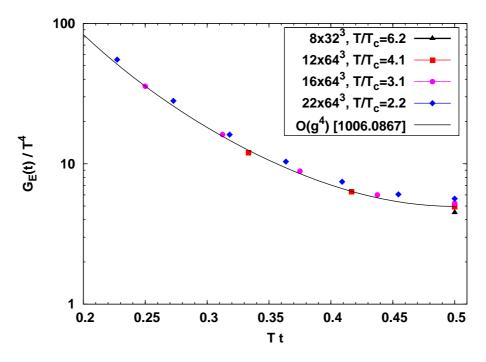


FIG. 1. The Euclidean force-force correlator extracted from simulations with the Wilson action at  $\beta = 7.483$ and the HYP1 discretization of HQET. The black curve indicates the NLO result of Burnier et al [14]. This result has been used to determine the normalization of the E-field by matching the lattice data to it at  $tT = \frac{1}{4}$  and  $3.1T_c$ . Statistical error bars are smaller than the data symbols.

There is a lot of freedom in discretizing the HQET Lagrangian (see [25] for an introduction). As color parallel transporters, we choose the lattice gauge links obtained after one iteration of HYPsmearing [26]. This action has been used extensively at zero-temperature [27], and our choice of smearing parameters is known in the literature as the HYP1 action [28]. The original motivation for choosing this action is that it reduces the size of the UV-divergent self-energy, thus leading to a reduction in the statistical errors. At the same time the cutoff effects were found to be controllable. In [29], the chromo-magnetic field  $\boldsymbol{B}$  was also discretized with HYP-link variables, yielding also a benefit in statistical error reduction. Following this example, we use HYP-links for the chromo-electric field as well.

While the renormalization factor for the B field was computed in [29] (it is scale-dependent), the corresponding factor for the chromo-electric field remains to be computed. The same methods apply to the renormalization of this factor, but in the mean time we use a preliminary way of normalizing the chromo-electric operator. We expect that at short time separations t, perturbation theory provides an accurate prediction for  $G_E(t)$ . Therefore the absolute normalization of the chromoelectric field can be obtained by requiring that the lattice correlator match the NLO perturbative

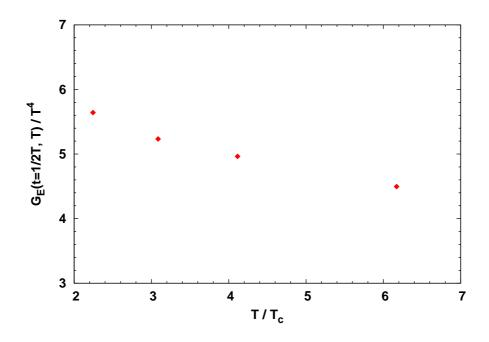


FIG. 2. The Euclidean force-force correlator, normalized as in Fig. 1, at t = 1/2T, with  $\beta = 7.483$  and  $N_{\tau} = 8, 12, 16, 22$ . Statistical error bars are smaller than the data symbols.

prediction at some reference time  $t_{\text{ref}}$ . The difficulty in this procedure is that  $t_{\text{ref}}$  must still be large enough in lattice units for the discretization errors to be under control. In this work we made the compromise to choose  $t_{\text{ref}} = 1/4T$  at a temperature of about  $3.1T_c$  on a  $16 \times 64^3$  lattice. In physical units, this represents a separation of about 0.05fm, and four lattice spacings in lattice units. At one value of the bare coupling  $g_0^2$ , this normalization is then valid for other values of  $N_{\tau}$ . In this way, we have varied the temperature by changing  $N_{\tau}$  from 8 to 22 at fixed  $6/g_0^2 = 7.483$ . The chromo-electric field correlators are displayed in Fig. 1. Only those points with  $t/a \geq 4$ are displayed. At shorter separations, the lattice correlators exhibit non-monotonicity (and are even negative at separation 0 and 1 lattice spacing), a not unexpected lattice artefact. It is clear that with the procedure adopted here, we cannot disentangle discretization errors from the barecoupling dependence of the renormalization factor of E. Our results should accordingly be regarded as preliminary. Eventually the renormalization factor should be computed along the lines of [29], where the B operator was treated instead.

To repeat, the data at  $3.1T_c$  has been calibrated to match the  $O(g^4)$  result of [14] at t = 1/4T. In Fig. 1, different temperatures are accessed by varying  $N_{\tau}$ . On the logarithmic scale of the plot, the temperature dependence of the Euclidean correlator normalized by  $T^4$  is weak. Furthermore the NLO perturbative prediction provides a rather good description of the *t*-dependence at  $3.1T_c$ . The temperature dependence of the mid-lattice data points (normalized as in Fig. 1) is shown in

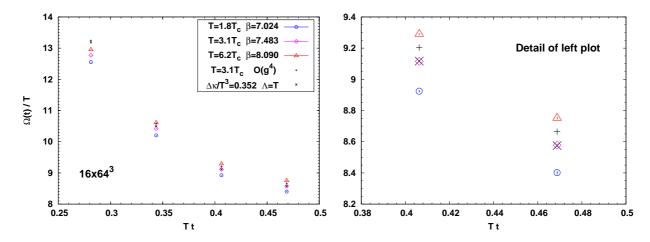


FIG. 3. The quantity displayed is  $\Omega(t)$ , defined in Eq. (24). The '+' denote the  $O(g^4)$  prediction at  $3T_c$  [14]. The '×' denote the function  $\Omega(t)$  that results from adding the low-frequency contribution  $\Delta\rho(\omega) = \frac{1}{\pi}\Delta\kappa \tanh(\frac{\omega}{2T})\theta(\Lambda - |\omega|)$  to the  $O(g^4)$  spectral function, with parameters  $\Delta\kappa$  and  $\Lambda$  given in the caption. Statistical error bars are smaller than the data symbols, but discretization errors are probably non-negligible, particularly at the smaller t values.

much greater detail in Fig. 2. The temperature variation between  $2T_c$  and  $6T_c$  is on the order of 20%. The sign of the variation is the same as predicted by the perturbative expression: the magnitude of the force-force correlator in the gluon plasma increases as the temperature decreases.

Although we do not yet have non-perturbative control over the absolute normalization of the correlators, the latter cancels out in the relative fall-off of the correlator. An observable that measures this is the quantity  $\Omega(t) \ge 0$  defined by

$$\frac{G_E(t-a/2)}{G_E(t+a/2)} = \frac{\cosh\left[\Omega(t)(\beta/2 - (t-a/2))\right]}{\cosh\left[\Omega(t)(\beta/2 - (t+a/2))\right]}$$
(24)

We remark that  $\Omega(t)$  has a continuum limit, in which  $\Omega \tanh \Omega(\beta/2 - t) = -\frac{d}{dt} \log G_E(t)$ . One can interpret it as the location of a delta function in the spectral function which by itself reproduces the local fall-off of the Euclidean correlator. The function  $\Omega(t)$  is displayed in Fig. 3 for three different temperatures, where the temperature is varied this time by changing the bare coupling  $g_0^2$  at fixed  $N_{\tau} = 16$ . We note that because the statistical samples of the numerator and the denominator in Eq. (24) are highly correlated, the numerical results for these ratios have uncertainties at the few-permille level. Figure 3 also displays the perturbative prediction at  $3.1T_c$  corresponding to the curve appearing in Fig. 1; it is based directly on Eq. (24) rather than on the continuum version of this equation, to allow for a more direct comparison with the lattice data. The lattice  $\Omega(t)$ differs from the perturbative one only by a few percent, namely the latter falls off slightly more steeply. Since the difference is so small, it could partly be due to discretization effects. To reduce their influence, we concentrate on the largest values of t. One may ask nonetheless, how large a difference in the transport coefficient  $\kappa$  could this discrepancy possibly correspond to. An estimate is obtained by adding a low-frequency correction to the perturbative spectral function,

$$\Delta \rho(\omega) = \frac{1}{\pi} \cdot \Delta \kappa \tanh(\frac{\omega}{2T}) \ \theta(\Lambda - |\omega|).$$
(25)

Other functional forms than (25), such as a Breit-Wigner curve, would perhaps be more realistic, but would not change our conclusions in any significant way. Adding such a term to the spectral function has the effect of making the Euclidean correlator flatter, and indeed, by adjusting  $\Delta \kappa$ , one can obtain good agreement for the largest two t values between the perturbative prediction modified by Eq. (25) and the lattice data. At  $T = 3.1T_c$  we find that, for  $\Lambda = T$  and  $\Delta \kappa/T^3 = 0.352(38)$ , agreement is obtained with the lattice data at the two largest t values. This represents a substantial enhancement of  $\kappa$  over the leading-order perturbative value mentioned in the introduction. An equally good agreement is obtained if one chooses  $\Lambda = 2T$ , which leads to  $\Delta \kappa/T^3 \approx 0.204(22)$ .

# IV. CONCLUSION

To summarize, we have found that the Euclidean force-force correlator evaluated at  $t = \beta/2$ admits a  $\approx 20\%$  increase as the temperature is lowered from 6 to  $2T_c$ . At  $3.1T_c$  its t-dependence is described at the few-percent level by the recent NLO perturbative result [14]. The somewhat flatter behavior seen in the lattice data can be explained by an enhancement of the spectral function at low frequencies, and adopting this explanation leads to a substantial increase of  $\kappa$  over the leadingorder result obtained in [5]. While it is too early to draw phenomenological conclusions, at present the increase appears to be not quite sufficient to explain the experimentally observed elliptic flow of heavy quarks, as discussed in the introduction. It will be interesting to see the results brought by the current lead-lead collisions at the LHC. The ALICE experiment has very recently reported [30] an integrated elliptic flow (i.e. of light constituents) about 30% larger than at RHIC.

From a technical point of view, it is encouraging that a precision at the few per-mille level can be achieved on the force-force correlator on a  $16 \times 64^3$  lattice. Given this statistical precision, it is essential, as a next step, to control the discretization errors at a comparable level. One could then study more systematically and quantitatively the implications of the lattice data for the spectral function. A mandatory step in controlling the discretization errors is to compute the renormalization factor of the E field non-perturbatively. The motivation to carry out these calculations is now quite strong.

#### ACKNOWLEDGMENTS

I thank Mikko Laine for interesting discussions and for providing the  $O(g^4)$  prediction in Fig. 1, and Rainer Sommer for helpful discussions about HQET. Lattice computations for this work were carried out on facilities of the USQCD Collaboration, which are funded by the Office of Science of the U.S. Department of Energy.

# Appendix A: Thermal correlators and linear response

We start by recalling some of the definitions, which allows us to fix our notation. At finite temperature  $T \equiv 1/\beta$ , correlation functions are defined as

$$G_{>}^{AB}(t) \equiv \operatorname{Tr}\left\{\hat{\rho}A(t)B(0)\right\},\tag{A1}$$

with  $\hat{\rho} \equiv \frac{1}{Z} e^{-\beta H}$  the equilibrium density matrix. Expectation values of commutators,

$$G^{AB}(t) = i \operatorname{Tr} \left\{ \rho[A(t), B(0)] \right\} = i \left( G^{AB}_{>}(t) - G^{BA}_{>}(-t) \right), \tag{A2}$$

play a particularly important role in finite-temperature physics. The integral transform over the positive half-axis

$$G_R^{AB}(\omega) = \int_0^\infty \mathrm{d}t \, e^{i\omega t} G^{AB}(t) \tag{A3}$$

is analytic in the half complex plane  $\text{Im}(\omega) > 0$ . We will refer to it as the retarded correlator. The spectral function, which is really a distribution, is defined as

$$\rho^{AB}(\omega) = \frac{1}{2\pi i} \int_{-\infty}^{+\infty} \mathrm{d}t \; e^{i\omega t} \; G^{AB}(t). \tag{A4}$$

For  $B = A^{\dagger}$ , the spectral function is identically related to the imaginary part of the retarded correlator,

$$\rho^{AA^{\dagger}}(\omega) = \frac{1}{\pi} \operatorname{Im} G_R^{AA^{\dagger}}(\omega) \in \mathbb{R} \,. \tag{A5}$$

The Euclidean correlator is defined as

$$G_E^{AB}(t) = G_{>}^{AB}(-it). \tag{A6}$$

It obeys the Kubo–Martin-Schwinger relation

$$G_E^{BA}(\beta - t) = G_E^{AB}(t), \qquad (A7)$$

and therefore admits a representation as a Fourier series,

$$G_E(t) = T \sum_{\ell \in \mathbb{Z}} G_E^{(\ell)} e^{-i\omega_\ell t}, \qquad G_E^{(\ell)} = \int_0^\beta dt \, e^{i\omega_\ell t} G_E(t), \qquad (A8)$$

where  $\omega_{\ell} = 2\pi T \, \ell$  and we have dropped the label specifying the operators A, B.

In frequency space, the Euclidean and retarded correlators are related by

$$G_R(i\omega_\ell) = G_E^{(\ell)} \,. \tag{A9}$$

The  $\ell = 0$  case has to be treated somewhat more carefully, see [31] for details. In coordinate space, the relation between the Euclidean correlator and the real-time correlator is

$$G_E^{AB}(t) + G_E^{BA}(t) = T \int_0^\infty dt' \left( G^{AB}(t') + G^{BA}(t') \right) \frac{\sinh(2\pi Tt')}{\cosh(2\pi Tt') - \cos(2\pi Tt)}, \quad (A10)$$

$$i(G_E^{AB}(t) - G_E^{BA}(t)) = T \int_0^\infty dt' (G^{AB}(t') - G^{BA}(t')) \frac{\sin(2\pi Tt)}{\cosh(2\pi Tt') - \cos(2\pi Tt)}.$$
 (A11)

Finally, the most commonly used relation between Euclidean and real-time correlators is the mixed coordinate-frequency space relation

$$G_E^{AB}(t) + G_E^{AB}(\beta - t) = \int_{-\infty}^{\infty} d\omega \,\rho^{AB}(\omega) \,\frac{\cosh \omega(\frac{\beta}{2} - t)}{\sinh \beta \omega/2},\tag{A12}$$

$$G_E^{AB}(t) - G_E^{AB}(\beta - t) = \int_{-\infty}^{\infty} d\omega \,\rho^{AB}(\omega) \,\frac{\sinh \omega (\frac{\beta}{2} - t)}{\sinh \beta \omega/2}.$$
(A13)

The retarded correlator  $G_R^{AB}$  is important because it is related to the response of operator A to a perturbation of the system by operator B. A time-dependent perturbation of the Hamiltonian by an operator B,

$$H_f(t) = H - f(t)B(t), \tag{A14}$$

leads to a 'response' of physical quantities, i.e. a change in their expectation values with respect to the unperturbed ensemble. The evolution equation of an operator A is given by

$$i\frac{\partial}{\partial t}A(t) = -[H_f(t), A(t)].$$
(A15)

One then finds that to linear order in f, the expectation value of A in the perturbed system is

$$\delta \langle A(t) \rangle \equiv \langle A(t) \rangle_f - \langle A(0) \rangle = \int_{-\infty}^t \mathrm{d}t' G^{AB}(t-t') f(t') + \mathcal{O}(f^2).$$
(A16)

Equation (A16) is the master formula of linear response theory. It shows that the retarded correlator  $G_R^{AB}$  determines the response of an observable A to a time-dependent external field that couples to B. A source term of the form

$$f(t) = e^{\epsilon t} \theta(-t) f_0 \tag{A17}$$

is often adopted to study how the system relaxes back to equilibrium after having been perturbed adiabatically. The static susceptibility is defined as the expectation value of A at t = 0,

$$\delta \langle A(t=0) \rangle_f = \chi_s^{AB} f_0. \tag{A18}$$

From (A16), it follows that

$$\chi_s^{AB} = \int_0^\infty dt \, e^{-\epsilon t} \, G^{AB}(t) = G_R^{AB}(i\epsilon). \tag{A19}$$

Integrating both sides of (A16),  $\int_0^\infty d\omega \, e^{i\omega t}(.)$ , one obtains for the adiabatic perturbation (A17)

$$G_R^{AB}(\omega)f_0 = \langle \delta A(0) \rangle_f + i\omega \int_0^\infty dt \, e^{i\omega t} \langle \delta A(t) \rangle_f.$$
(A20)

This formula shows that the relaxation of observable A back to its equilibrium value and the retarded correlator  $G_R^{AB}(\omega)$  are in one-to-one correspondence. Since the late-time relaxation is expected to be described by hydrodynamic evolution, this equation can be exploited to obtain a prediction of the small- $\omega$  functional form of  $G_R$ .

- [1] B. I. Abelev et al. (STAR), Phys. Rev. Lett. 98, 192301 (2007), arXiv:nucl-ex/0607012.
- [2] A. Adare et al. (PHENIX), Phys. Rev. Lett. 98, 172301 (2007), arXiv:nucl-ex/0611018.
- [3] J. Casalderrey-Solana and D. Teaney, Phys. Rev. D74, 085012 (2006), arXiv:hep-ph/0605199.
- [4] T. Renk, (2010), \* Temporary entry \*, arXiv:1012.0186 [hep-ph].
- [5] G. D. Moore and D. Teaney, Phys. Rev. C71, 064904 (2005), arXiv:hep-ph/0412346.
- [6] S. Caron-Huot and G. D. Moore, Phys. Rev. Lett. 100, 052301 (2008), arXiv:0708.4232 [hep-ph].
- [7] C. P. Herzog, A. Karch, P. Kovtun, C. Kozcaz, and L. G. Yaffe, JHEP 07, 013 (2006), arXiv:hep-th/0605158.
- [8] S. S. Gubser, Phys. Rev. D74, 126005 (2006), arXiv:hep-th/0605182.
- [9] S. Caron-Huot and G. D. Moore, JHEP 02, 081 (2008), arXiv:0801.2173 [hep-ph].
- [10] N. Iqbal and H. B. Meyer, JHEP 11, 029 (2009), arXiv:0909.0582 [hep-lat].
- [11] D. T. Son and D. Teaney, JHEP 07, 021 (2009), arXiv:0901.2338 [hep-th].
- [12] P. Petreczky and D. Teaney, Phys. Rev. D73, 014508 (2006), arXiv:hep-ph/0507318.
- [13] S. Caron-Huot, M. Laine, and G. D. Moore, JHEP 04, 053 (2009), arXiv:0901.1195 [hep-lat].
- [14] Y. Burnier, M. Laine, J. Langelage, and L. Mether, JHEP 08, 094 (2010), arXiv:1006.0867 [hep-ph].
- [15] K. G. Wilson, Phys. Rev. **D10**, 2445 (1974).
- [16] M. Creutz, Phys. Rev. **D21**, 2308 (1980).
- [17] N. Cabibbo and E. Marinari, Phys. Lett. **B119**, 387 (1982).
- [18] A. D. Kennedy and B. J. Pendleton, Phys. Lett. B156, 393 (1985).

- [19] K. Fabricius and O. Haan, Phys. Lett. **B143**, 459 (1984).
- [20] M. Luscher and P. Weisz, JHEP 09, 010 (2001), arXiv:hep-lat/0108014.
- [21] H. B. Meyer, JHEP 01, 048 (2003), arXiv:hep-lat/0209145.
- [22] S. Durr, Z. Fodor, C. Hoelbling, and T. Kurth, JHEP 04, 055 (2007), arXiv:hep-lat/0612021.
- [23] S. Necco and R. Sommer, Nucl. Phys. B622, 328 (2002), arXiv:hep-lat/0108008.
- [24] H. B. Meyer, JHEP **01**, 071 (2009), arXiv:0808.3151 [hep-lat].
- [25] R. Sommer, (2010), arXiv:1008.0710 [hep-lat].
- [26] A. Hasenfratz and F. Knechtli, Phys. Rev. D64, 034504 (2001), arXiv:hep-lat/0103029.
- [27] B. Blossier, M. della Morte, N. Garron, and R. Sommer, JHEP 06, 002 (2010), arXiv:1001.4783 [hep-lat].
- [28] M. Della Morte, A. Shindler, and R. Sommer, JHEP 08, 051 (2005), arXiv:hep-lat/0506008.
- [29] D. Guazzini, H. B. Meyer, and R. Sommer (ALPHA), JHEP 10, 081 (2007), arXiv:0705.1809 [hep-lat].
- [30] K. Aamodt et al. (The ALICE), (2010), arXiv:1011.3914 [nucl-ex].
- [31] H. B. Meyer, JHEP 04, 099 (2010), arXiv:1002.3343 [hep-lat].