C oulom b zero bias anom aly for fractal geom etry and conductivity of granular system s near the percolation threshold.

A.S. Ioselevich

Landau Institute for Theoretical Physics RAS, 117940 Moscow, Russia, Moscow Institute of Physics and Technology, Moscow 141700, Russia. (D ated: February 22, 2024)

A granular system slightly below the percolation threshold is a collection of nite m etallic clusters, characterized by wide spectrum of sizes, resistances, and charging energies. Electrons hop from cluster to clusters via short insulating \links" of high resistance. At low tem peratures all clusters are C oulom b blockaded and the dc-conductivity is exponentially suppressed. At lowest T the leading transport m echanism is variable range cotunneling via largest (critical) clusters, leading to the m odi ed E fros-Shklovsky law. At interm ediate tem peratures the principal suppression of originates from the C oulom b zero bias anom aly occurring, when electron tunnels between adjacent large clusters with large resistances. Such clusters are essentially extended objects and their intermal dynam ics should be taken into account. In this regime the T-dependence of is stretched exponential with a nontrivial index, expressed through the indices of percolation theory. D ue to the fractal structure of large clusters the anom aly is strongly enhanced: it arises not only in low dimensions, but also in d = 3 case.

PACS num bers: 72.23.Hk, 73.22.-f, 72.80.Tm

G ranular materials play important role in modern technology and material science (see [1]). In the recent years nanocomposite granular materials were invented, with characteristic grain size a on the scale of 1 10 nm [2]. For systems with so small grains quantum e ects should be essential, in particular the Coulomb blockade e ect]. Therefore it is important to understand, how the Coulomb blockade is manifested in realistic disordered granular metal.

There are two large fam ilies of granular m etallic m aterials. In the system s of the stam ily conducting grains are random ly embedded in an insulating matrix (Fig.1a), while the systems of the second family are mixtures of conducting and insulating grains (Fig.1b). The percolation [4, 5] is a general geom etric phenom enon, generic for system sofboth fam ilies. Som e conducting grainsm ay touch each other [6], establishing a good contact (with dim ensionless conductance G), while the conductances g_{ii} between grains i and j which do not touch each other, are much smaller: q_{ij} G. If there is a percolation via a network of touching each other conducting grains, then electrons can travel throughout the system hopping from grain to grain only via good contacts G. O therw ise hopping through som e bad contacts g is unavoidable.

If all conductances are small (both G 1 and g_{ij} 1), then the C oulom b blockade e ect exists at each m etallic grain of the system. It is characterized by charging energy on the scale $E_c^{(0)} = e^2 = a$. The mechanism of the electronic transport at T $E_c^{(0)}$ in this case is either direct intergrain hopping, described by the Arrhenius law

/ expf $E_{act}=Tg; T_{ES} T T_{Arr};$ (1)

or variable range cotunneling (VRC) [7, 8, 9], described

by the modi ed E fros Shklovskii law [0]

$$/ \exp^{n} (E_{ES}=T)^{1=2}$$
; $T T_{ES}$; (2)

where


$$T_{A rr} = E_{C}^{(0)}; T_{ES} = E_{C}^{(0)} = L;$$
 (3)

$$E_{act} = E_{C}^{(0)}; \quad E_{ES} = L(T)E_{C}^{(0)};$$
 (4)

L
$$\ln(1=\bar{g})$$
; L(T) L + $\ln T_{ES}^2 = (T^2 + T_{e1}^2)$: (5)

Here \overline{g} is a properly averaged intergrain conductance. The temperature $T_{el} = [E_c^{(0)}]^{l=2} = T_{ES}$ (being the typical level spacing in a grain) corresponds to the crossover from the inelastic cotunneling (at $T > T_{el}$) to the elastic cotunneling (at $T < T_{el}$). The details can be found in [8]. Thus, L is a moderately large logarithm ic factor and the Arrhenius law can only be observed in a restricted intermediate temperature range. In the low-G case the presence or absence of the percolation in the system is only relevant for the value of \overline{g} , appearing in L as an argument of the log-function, and, therefore, it is only of a secondary importance.

In this paper we will study the large-G case: g_{ij} 1, but G 1. Here the mechanism of transport is very sensitive to the percolation transition. The resistance between two contacting metal grains is so low that the charge easily spreads over clusters of connected metal grains (see Fig.1), and it is clusters { not the individual grains { that may either be C oulom b blockaded, or not blockaded. If the fraction of the metal in the system x is larger than the percolation threshold x_c , then the



(b)

FIG. 1: Clusters of conducting grains in granular materials. (a) { M etal grains (shown black) in an insulating matrix (shown grey). Random ly distributed distances d_{ij} between two non-touching conducting grains determ ine corresponding tunnel conductances g_{ij} . (b) { A mixture of conducting and insulating grains. The \links" (one-grain insulating bridges) between two conducting clusters are supposed to have the same conductances $g_{ij} = g$, while all longer bridges have q_{ij} g and can be neglected.

C oulom b blockade of nite clusters is not relevant, since the in nite cluster of conducting grains exists (see 4, 5]), the current goes through this in nite cluster, and electrons do not have to visit nite clusters whatsoever. It is not the case below the percolation threshold, for $x < x_c$, where the in nite cluster does not exist, and electrons have to hop from one conducting cluster to another due to tunneling through high-resistance insulating bridges between them.

C best to the percolation threshold the distribution N (n) of numbers of grains n in a cluster has a long power-law tail: N (n) n at 1 n n_{cr} . This tail is cut o only at n p_r , where

$$n_{cr} = d_{f} (x_{c} x) d_{f} 1$$
 (6)

is the num ber of grains in a critical cluster, (x_c x) is its radius (m easured in the units of a), d_f is the fractal dimension of the in nite percolation cluster (and of any large nite cluster with n in the range 1 $n < n_{cr}$ as well). The values of relevant critical exponents are given in the table I. An estimate for typical charging energy for a cluster consisting of n grains was found in [11]:

$$E_{c}(n) = E_{c}^{(0)} n^{(+s)=d_{f}}$$
 (7)

W e will see in what follows that the critical clusters with low charging energy

$$E_{C}^{(cr)} = E_{C}(n_{cr}) = E_{C}^{(0)}(x_{c} - x)^{+s} = E_{C}^{(0)}$$
 (8)

play the key role in low tem perature transport at $x < x_c$.

It is natural to expect that the universal character of the percolation transition, generic form ost granular systems, should lead to the essential universality of the conductivity mechanism for $x_c = x = 1$. One should, how ever, have in m ind that besides the topological disorder

d		df			S		~	'
d= 2	4/3	91/48	187/91	1.30	1.30	0.14	0.11	0.33
d= 3	0.875	2.524	2.32	2.14	0.74	0.38	80.0	0.41

TABLE I: Num erical values of som e critical exponents

(that is responsible for the percolation phenom ena), there is yet another disorder: the random ness of <code>\bad"</code> conductances g_{ij} . Indeed, $g_{ij} / \exp(2 d_{ij})$ where d_{ij} is the separation between the two grains and is the tunneling decrement of the electronic wave function in the insulator. If typical value of d_{ij} 1, then the dispersion of g is exponentially wide.

In m ixtures the distribution of g is approximately discrete: the thickness d_{ij} of the insulating interval between two m etal clusters is, roughly, measured in the units of the diameter of the insulating grain d. Then the tunneling conductances of shortest one-grain insulating bridges (links) are $g_1 / \exp(2 d)$; the conductances of two-grain bridges are $g_2 / \exp(4 d) = g_1$, and so on. For such a system one can simply ignore all long insulating bridges and take into account only the shortest { the links, ascribing the same conductance g = g to all of them. The conduction process in the resulting system resembles the next nearest neighbor (NNN) percolation (see [11] for detailed discussion of this process).

For metal grains, embedded in an insulating continuum, the distribution of d_{ij} is essentially continuous. This fact introduces to the system yet another percolation-like physics, similar to that of the standard hopping conductivity (see, e.g., [12]). In the present paper we do not consider this facet of the problem explicitly, so that, strictly speaking, the consideration below is directly applicable only to mixtures. We expect, how ever, that the principal universal features of conductivity, based on the universal properties of the clusters distribution near the threshold, will be present also for the system s with continuous insulating matrix.

The tem perature dependence of conductivity of a m ixture in the interm ediate range of tem peratures

$$E_{\rm C}^{\rm (cr)};E_{\rm C}^{\rm (m)} T E_{\rm C}^{\rm (0)}; \qquad (9)$$

was already studied in the previous paper [11]. Here

$$E_{C}^{(m)} = E_{C}^{(0)}G^{(s+)=[+(2 d)]} = E_{C}^{(0)}$$
(10)

is the charging energy of a \mbox{m} arginal cluster", whose classic resistance R_m 1. The classic resistance across a fractal cluster of n grains (see Fig 2 and Refs. [5, 11]) is

R (n)
$$G^{1}n^{[+(2d)]=d_{f}};$$
 (11)

so that the num ber of grains in the marginal cluster is

$$n_m \quad G^{d_f = [+(2 \ d)]} \quad 1:$$
 (12)

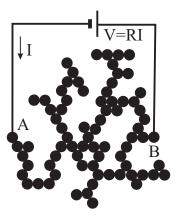


FIG.2: Denition of the classic resistance R across a cluster. External voltage V is applied to points A and B at the periphery of the cluster, then the ratio of V and the current I in the external circuit is the resistance R.

The clusters with $n < n_m$ (and, therefore, with R < 1) can be treated as structureless point-like supergrains characterized by the unique quantity { the charging energy E_c (n). Under the condition (9) that is true for all relevant clusters in the system and the conductivity is described (see [11]) by the form ulas

$$_{ins}(x;T)$$
 $_{ins}^{(0)}(x)[T=E_{C}^{(0)}]$; $T = T_{cross}(x);$ (13)

cross (T)
$$^{(0)}_{\text{cross}} [T = E_{C}^{(0)}]$$
; T $T_{\text{cross}}(x)$; (14)

where

$$T_{cross}(x) = E_{C}^{(0)} [(x_{c} = x) = cross]^{(+s)=}$$
 (15)

is the temperature of the crossover from the \insulatorcontrolled" conduction mode, where the resistivity is dominated by the insulating links, to the \critical crossover" mode, where the voltage drops occur both on links and on the conducting clusters. Note, that in the latter regime the conductivity cross does not depend on x. The critical exponents

$$= \frac{(d \ 2) + s \ 1}{+ s}; \quad {}^{0} = \frac{1}{+ s}$$
(16)

are given in the table I. At high tem peratures T $E_{C}^{(0)}$, when the Coulomb blockade e ect becomes irrelevant, the expressions (13,14) m atch with the known results (see [13]) obtained in the absence of the Coulomb e ects:

$$\begin{array}{cccc} {}^{(0)}_{\text{ins}} & g(\mathbf{x}_{\text{c}} & \mathbf{x}) \, {}^{\text{s}}; & (\, _{\text{cross}} & \mathbf{x}_{\text{c}} & \mathbf{x} \, \, 1); & (17) \\ {}^{(0)}_{\text{ins}} & g^{=(\, + \, \text{s})} \, G^{\, \text{s}=(\, + \, \text{s})}; & (\mathbf{x}_{\text{c}} \, \, \, \mathbf{x}^{<} \, \, \, \text{cross}); & (18) \\ \end{array}$$

where the width of the critical crossover dom ain of concentrations is

$$cross = (g=G)^{1=(+s)}$$
 (19)

The physics behind the results (13,14) is as follows: In the tem perature range (9) it is possible to $nd conduct-ing paths consisting of only large m etal clusters connected by links, so that an electron never visits the C oulom b-blockaded sm all clusters with <math display="inline">n < n_{CB}$ (T) (and with charging energies $E_{\rm C}$ (n) > T). Provided n_{CB} (T) $< n_{\rm cr}$, the NNN-percolation in the system persists despite the fact that all sm all clusters with $n < n_{CB}$ (T) are not available for travelling electrons. This fact is by no means trivial, since alm ost all conductivity relates the reduction of the number of available conducting paths.

In the present paper w e w ill address the follow ing questions:

- 1. W hat is changed if T $E_{C}^{(m)}$, so that the relevant clusters are not point-like zero-dimensional, but essentially extended objects with their internal dynamics? How one should describe the C oulom b blockade phenomena in this case?
- 2. W hat is the conduction mechanism and what is the T-dependence of conductivity at very low temperatures, when all clusters are C oulom b blockaded?

The low-tem perature tunneling into a nite, but extended conductor is suppressed due to the process of charge spreading which transforms the initial point-like distribution of the tunneling charge into the smooth equipotential distribution. The corresponding suppression factor exp $(S_{spr}(T))$ is nothing else, but the Coulom b zero-bias-anom aly (ZBA) factor, which appears in the tunneling probability alongside with the usual Coulom b blockade factor exp ($E_C = T$). At low tem peratures, when the sam ple size L is sm aller than the \spreading length" L (T), the activation factor dom inates, while at interm ediate tem peratures (for L > L(T)) the principal contribution com es from the ZBA factor. Explicit expressions for S_{spr} (T) (as well as for L (T)) are known for di usive conductors of di erent geom etries: one-, two-, and three-dim ensional (see [14, 15, 16, 17, 18, 19, 20]); the suppression is exponentially strong only in 1d case. In our problem we deal with an unusual case: we have to

nd the ZBA -factor for tunneling between two large clusters with fractal geom etry, where the di usion constant D, the conductivity \sim , and the dielectric constant " are scale-dependent. W e will see that for such a geom etry the suppression is exponentially strong in any dimension: in particular, in 2d and in 3d.

Let us consider a tunneling of an electron through a link between two clusters with sim ilar num bers of grains $n_1 \quad n_2 \quad n$. Immediately after the intercluster hop the system ands itself under the barrier, with large energy de cit $E_c^{(0)}$, so that the charge density has yet to spread over a large region in a tunneling manner, before the system manages to get from under the barrier (see

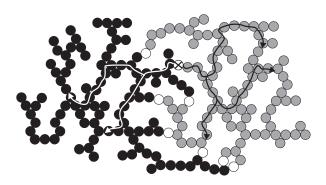


FIG. 3: The charge spreading process. A fler the tunneling of an electron between two clusters (black and grey) through one of the links (m arked by a cross) a di usional spreading of charge occurs in both clusters.

Fig.3). As a result, the suppression factor has the form expf S (T)g with

$$S(T;n) = E_{C}(n) = T + S_{spr}(T;n);$$
 (20)

where the under-barrier action $S_{\rm spr}(\Gamma;n)$ can be estimated by the sem iclassical method. Di erent variants of such method were proposed in [16, 17], in this paper we will use the variant due to Levitov and Shytov [17].

Strictly speaking, the act of the electron hop between two neighboring large clusters creates an electron-hole pair, and each component of this pair then spreads over its own cluster. However, this separation does not prevent the Coulomb interaction of both components. The electron-hole interaction e ectively leads to partial screening of self-interaction in each cloud. If both clouds develop in the same spatial dom ain, then this screening is strong and leads to a dram atic suppression of the action $S_{\rm spr}$. Exactly this situation arises, when electron and hole clouds proliferate in nearby parallel planes with sim ilar properties. The action in this case is param etrically sm aller than that in the STM case, where the hole is im m ediately evacuated [17].

In our problem we apparently have an intermediate case. The neighboring large clusters to some extent interpenetrate, but by no means they coincide. The relative overlap is probably considerable, but de nitely it is not close to a complete coincidence. O byiously, the e ect ofmutual screening is in portant for our problem, but it only leads to an e ective suppression of self-interaction by a numerical factor, without introducing any new scale or any new small parameter. Thus, we conclude, that neglecting the mutual screening would overestim ate the under-barrier action $S_{\rm spr}$ only by a numerical factor of order, say, two. Since we are anyway not able to determ ine the numerical factor in the action, we will neglect the e ect ofmutual screening in what follows.

W e write the expression of the action S_{spr} in the case, when the process is controlled by nite tem perature (not by the external voltage), and neglect them utual electronhole screening:

$$S_{spr}(T;n) = \frac{X^{d}}{\sum_{k=0}^{k=0} \frac{2 T}{2 T (2k+1) + D_{q}q^{2}}} \frac{Z_{1}}{\sum_{l=L}^{l} \frac{d^{d}q}{(2)^{d}} \frac{U_{q}}{2 T (2k+1) + \sim_{q}q^{2}U_{q} + D_{q}q^{2}}; \quad (21)$$

(see [20] for details). Here L is the size of an electrode, ~ and D are its conductivity and di usion constant, and U is the screened C oulom b interaction. The wave-vector q is measured in the units of 1=a. Now we extend the result (21) to the fractal case with

$$\sim_{q} G q^{=}; D_{q} G E_{D}^{(0)} q^{d_{f} d^{+}};$$
$$U_{q} E_{C}^{(0)} q^{1 d^{+}s^{=}}; L n^{1=d_{f}}; \qquad (22)$$

(see [5]). The energy scale $E_D^{(0)} = E_C^{(0)} (ap_F)^2 = E_C^{(0)}$, therefore the di usion term sD_qq^2 can be neglected in both denominators in (21). The sum over k in (24) is dominated by k 1 and the integrals over q are dominated by q L(T)¹, where

L (T)
$$G E_{C}^{(0)} = T$$
 = [+ s+ (3 d)] : (23)

The spreading factor is the dominant one, if 1 L (T) L. Introducing new variable Q = qL(T)(2k + 1) = [+s+(3 d)], and extending the integration to the in nity, we get

$$S_{spr}(T;n) = E_{c}^{(m)} = T;$$
 (24)

where the new critical exponent ' is expressed in terms of the universal indices of the percolation theory:

$$' = \frac{+(2 \ d)}{+ \ s + (3 \ d)} = \begin{pmatrix} 0:33; \ (d = 2); \\ 0:41; \ (d = 3): \end{pmatrix} (25)$$

The situation, when the action (20) is dominated by the activation term, we call the C oulom b blockade", while the regime, dominated by the spreading term is called the C oulom b ZBA". The phase diagram for different regimes on the n T plane is shown in Fig4. The crossover line is de ned by

$$n_{CB} (T) (T = E_{C}^{(0)})^{d_{f} = (+s)}; (T = E_{C}^{(m)}); (T = G E_{C}^{(0)})^{d_{f} = [+s+(3-d)]}; (T = E_{C}^{(m)}):$$

1

The crossover temperature $T_{A rr}(x)$, below that all clusters in the system are Coulomb blockaded, so that the A rrhenius activated regime of conduction sets on, can be found from the condition $n_{cr}(x) = n_{CB} (T_{A rr})$:

$$\frac{T_{A rr}(x)}{E_{C}^{(0)}} \qquad (x_{c} x)^{s+}; (x_{c} x m);$$
(26)
$$G(x_{c} x)^{+s+(3 d)}; (x_{c} x m);$$

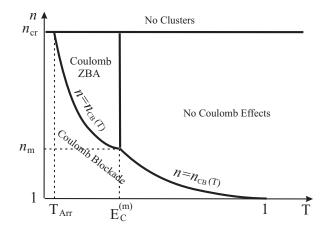


FIG.4: D i erent regim es for tunneling between two clusters with n grains each on the n T plane. The most interesting case $n_{\rm cr} > n_m$ is shown; in the opposite case, for $n_{\rm cr} < n_m$, there are no clusters in the \C oulom b ZBA" dom ain.

where

$$m X_{c} X_{m} G^{1=[+(2 d)]}$$
 (27)

and x_{m} is de ned by the equation $n_{er}\left(x_{m}\right)$ = n_{m} .

The result (24) is very di erent from the standard C oulom b ZBA e ect in plain (non-fractal) systems, where the stretched exponential law (with power 1=2) appears only in one-dimensional case [17, 18, 19, 20], while in 2-d there is only a log-squared function of T in the exponent and in 3-d the anom aly is weak. The reason for such a striking di erence is the nontrivial scale dependence (22) of both dielectric screening and the conductivity in the fractal system.

In the range $T_{A rr}(x)$ T $E_{C}^{(m)}$ the NNNpercolation via large non-blockaded clusters (with n_{CB} (T) < n < n_{cr}), is still possible. However, the tunneling between these clusters is strongly modiled due to the C oulom b ZBA. As a consequence, the expressions for conductivity (13,14) are modiled also: The result (13) for the insulator controlled transport is changed to

$$\frac{\ln s(\mathbf{x};T)}{\ln s(\mathbf{x})} = \frac{T}{E_{c}^{(0)}} = B \exp \left(c \frac{E_{c}^{(m)}}{T} \right); (28)$$

where c is some unknown numerical constant, $B = B T = E_{c}^{(m)}$ is unknown prefactor. Note that the expression on the right hand side of (28) does not depend on x. The result (14) for the conductivity in the critical crossover range is changed to

and the expression for the crossover tem perature (15) is

changed to

$$T_{\text{cross}}(\mathbf{x}) = E_{\text{C}}^{(\text{m})} \ln^{1-\prime} \left[c_{\text{cross}} = (\mathbf{x}_{\text{C}} \mathbf{x}) \right]; \quad (30)$$

ss crossG
$$(+ s)[+ (2 - d)]$$
: (31)

The modi ed critical exponents

cro

$$\sim = \frac{(d \ 2) + s \ 1}{+ s + (3 \ d)}; \qquad {}^{0} = \frac{\sim}{+ s}:$$
(32)

Now we turn to the question about the nature and the tem perature dependence of the conductivity at low tem peratures T < T_{Arr}. Here an electron can not avoid Coulomb blockaded clusters, since practically all clusters are blockaded. At m oderately low T electrons travel through the \critical network of critical clusters". This mode of transport is similar to the standard nearestneighbor-hopping regime in the hopping conductivity (see [12]). The hopping goes via critical clusters, since, $E_{C}^{(cr)}$, on one hand, they have sm all charging energies and, on the other hand, they form an NNN-percolation network (i.e., it is possible to travel by hopping from one critical cluster to another through direct links). In this regime the conductivity obeys the Arrhenius law (1) with $E_{C}^{(cr)}$. E_{act} (x)

If the tem perature is low ered further, then, in the spirit of the M ott's variable range hopping [12, 21] the variable range cotunneling regim e (VRC) [7, 8, 9] sets on. This regim e is characterized by distant hops between resonant clusters with sm all charging energies. The hops are realized as acts of multiple cotunneling (elastic or inelastic) through chains of nonresonant clusters, connecting the resonant ones. Thus, VRC involves two sorts of clusters:

> The term inal ones, where the real charged states can occur. These clusters should be resonant.

> The interm ediate clusters, form ing chains of virtual interm ediate states. These nonresonant clusters should be as large as possible - to m in in ize the num ber of interm ediate states. O fcourse, they also should be NNN-connected.

W hat is the nature of the resonant clusters? W hile the characteristic scale of the charging energy for a cluster of size n is E_C (n), its particular value for a given cluster is random, due to random form of the clusters, and, m ost important, due to random electrostatic potentials of the surrounding. The electrostatic interaction of m etallic clusters with charges Q_i (m easured in the units of electronic charge e) is H_C fQ g = $\frac{e^2}{2}^P_{ij}$ C¹ $_{ij}$ Q_iQ_j, where Q_i (Q_i q) and C_{ij} is the matrix of capacitances. The so called \background charges" 1=2 < q < 1=2 are due to random potentials of stray charges, trapped in the insulator; the set of q_i is chosen so that the ground state

corresponds to Q_i 0. W hen one extra electron (one extra hole) is put on the cluster i, the energy of the system is changed by

$$E_{Ci}^{()} = \frac{e^2}{2} \cdot C_{ii}^{1} = \frac{e^2}{2} \cdot C_{iii}^{1} \cdot C_{ij}^{2} \cdot C_{ij}^{1} \cdot C_{ij}^{1} \cdot C_{ij}^{2} \cdot C_{ij}^{1} \cdot C_{$$

The resonant clusters are characterized by anom alously small $E_{ci}^{(+)}$ or $E_{ci}^{(-)}$. Counter-intuitively, the principal contribution to the low energy density of states com es not from large resonant clusters, but from sm all resonant clusters. To prove this, let us rst neglect the long range Coulom b interaction (i.e., the Coulom b gap e ect) for a while, and consider the so called \density of ground states" $^{(0)}_{GS}$ (E) (see [7] for the detailed de nition). It is instructive to decompose it into the sum of contributions $_{GS}^{(0)}$ (E;n) of clusters with xed n. Under the m ost natural condition of strong charge disorder (when q_i are hom ogeneously distributed in the interval 1=2 < $q_{ii} <$ 1=2) each $_{\rm G~S}^{(0)}$ (E ;n) is a structureless function with a single scale E_{C} (n), so that $_{GS}^{(0)}$ (E; n) 1= E_{C} (n) for $E < E_{c}(n)$ and $G_{S}^{(0)}(E;n) = 0$ for E E_c (n). As a result, for the sum we obtain

$${}^{(0)}_{GS}(E) = {}^{X}_{GS}(E;n)N(n)$$

n

$${}^{R}X^{(E)}_{n} = E_{C}(n)$$

$${}^{n}n = 1$$

$${}^{(0)}_{GS}(E;n)N(n)$$

n

$${}^{(s+)=d_{f}} = 1: (34)$$

Here n (E) is de ned by E_C (n) = E. Since (s +)= $d_f > 1$, the sum is indeed dom inated by small clusters with n 1. It is important to stress that, although m ost clusters with low charging energies are small resonant clusters, the latter do not play any role in the conduction processes at T > $T_{A\,rr}$. Unlike large clusters, these small resonant clusters are not NNN-connected: they are separated from each other by m any nonresonant ones. That is why we did not take them into account in the previous parts of this paper (as well as in [11]).

Taking into account the long range C oulom b interaction m odi es the result 34 and leads to the appearance of the soft C oulom b gap [7, 12],

$$_{\rm GS}(E) \pm \frac{1}{2} (=e^2)^d;$$
 (35)

but it can not alter the small-cluster nature of the majority of low energy states.

The asymptotic law (35) is valid only for lowest energies $f_{\rm C}$ j $E_{\rm C}^{\rm (cr)}$, while in the range $E_{\rm C}^{\rm (cr)}$ E 1 the density of states is strongly modiled by the fractal character of the system. However, the VRC regime is actual just in the temperature range, where the resonant clusters have energies E $E_{\rm C}^{\rm (cr)}$, so that the form ula (35) is su cient for our purposes. The interm ediate clusters involved in the acts of multiple cotunneling are the critical ones. In contrast with sm all resonant clusters, which are alwayspoint-like, these clusters can be either point-like (if $n_{\rm cr} < n_m$), or extended (if $n_m < n_{\rm cr}$). There is a considerable di erence in the cotunneling probability between the two cases.

Under the condition $n_{\rm cr} < n_m$ all the critical clusters at low temperature act as elective "supergrains" with characteristic charging energy E $_{\rm C}^{\rm (cr)}$. The average num – ber of links, connecting two adjacent critical clusters, is N $_{\rm links}$ () 1=(x, x) (see [1]). Therefore the elective conductance between the two clusters is

ge

$$gN_{links}() g=(x_e x)$$
: (36)

In this paper we consider only the case g_e 1. We also concentrate on the case the inelastic cotunneling; a subtle question about the elastic cotunneling and the x-dependence of $T_{el}(x)$ will be discussed in a separate publication. For point-like clusters the m ethod of evaluation of the probability of multiple cotunneling, proposed in [8], can be applied directly. Introducing the characteristic number K of critical clusters, separating two resonant ones, and the width of the M ott strip, we obtain

$$_{ins} / g_e^K = K E_C^{(cr)} \exp f = T g;$$
 (37)

for $T_{el}(x)$ T $T_{Arr}(x)$. Then, having in m ind the relation $_{GS}()(K)^d$ 1 between and K, and optim izing the conductivity (37), we arrive at the form ula (2) with E_{ES} L (T) $E_c^{(cr)}$ and

$$L(T) = L + 2 \ln (T_{ES} = T); L \ln (1 = q_{E}):$$
 (38)

Thus, for point-like critical clusters T_{ES} $T_{Arr}=L$.

In the case $n_{cr} < n_m$ we have to deal with cotunneling through extended objects with large resistance. Such cotunneling was considered in [20] for the case of long di usive wire; the corresponding exponential factor was found by means of modi ed Levitov-Shytov sem iclassicalm ethod. The approach of [20] can be applied also to the extended fractal clusters. W riting the action for the process, where an electron and a hole are simultaneously injected into an extended cluster at its opposite ends, at distance r from each other, we obtain

$$S_{\text{cotun}} (T) = \frac{\chi^{4}}{2 T} \frac{2 T}{2 T (2k + 1) + D_{q}^{2} q^{2}}$$

$$Z_{1} = \frac{d^{d}q}{(2)^{d}} \frac{U_{q} \sin^{2} (q r=2)}{2 T (2k + 1) + \sim_{q} q^{2} U_{q} + D_{q}^{2} q^{2}}$$

$$2R (n_{cr}) \ln (T_{A rr}=T): (39)$$

The expression (39) di ers from l1) only in the factor $\sin^2 (q r=2)$. In the \C oulom b ZBA scenario" the integral over q in (21) is cut o at the intrinsic scale q L¹(T), controlled by the temperature and x-independent. On

the contrary, in the VRC regime L (T) , so that the integral is cut o at q 1 . A s long as we are interested only in the inelastic cotunneling, the di usion term s \mathbb{J}_{q}^{2} again can be neglected in both denom inators in (39)

Now, repeating the arguments of the formula (37) with account for the exponential suppression of the cotunneling am plitude, we get again the result (2), but with $E_{ES} = L(T)E_{C}^{(cr)}R(n_{cr})$, $T_{ES} = T_{A\,rr}=L$ and L 1=R (n_{cr}) ln (1=g_e).

F inally the results for both $n_{\rm cr} < n_m$ and $n_{\rm cr} < n_m$ can be uni ed in the following form : the crossover tem peratures $T_{\rm A\,rr}$ and $T_{\rm E\,S}$, separating the domains of validity of the Arrenius law (1) and the E fros-Shklovskiilaw (2) are strongly reduced in the vicinity of percolation threshold,

$$T_{A rr} = E_{C}^{(cr)} = R_{e} ; T_{ES} = T_{A rr} = L ;$$
 (40)

 $L = 1 + (1=R_e) \ln (1=g_e)$; $R_e = 1 + R (n_{cr})$; (41)

R (n_{cr}) G¹ (x_c x)
$$^{1=[+(2 d)]}$$
; (42)

and R_e has the meaning of the elective dimensionless resistance across the critical cluster.

Note that the gap between $T_{A rr}$ and T_{ES} only exists, if L 1. This condition is fullled for $x_e \propto 0$, where

$$_{0} = _{m} [\ln (1=g)]^{[+(2 d)]}; \qquad (43)$$

while for x_c $x < {}_0$ L 1 so that the gap shrinks to zero and there is no room for the Arrhenius law (see Fig5). The \activation energies" E_{act} and E_{ES} entering (1) and (2) are also reduced:

$$E_{act} = E_{C}^{(cr)}; \quad E_{ES} = L (T) E_{C}^{(cr)} R_{e};$$
 (44)

$$L(T) = L + 2 \ln (T_{ES} = T);$$
 (45)

In conclusion, we have studied the low -tem perature behavior of a granular system near the percolation threshold. The peculiarities of this behavior stem from the strong dispersion and fractal properties of the conducting clusters. As in the system away from the percolation threshold, the transport mechanism at lowest tem peratures is variable range cotunneling, and the corresponding tem perature dependence of is the E fros-Shklovsky law . However, the parameters entering this law are dram atically renorm alized in the vicinity of the threshold. In particular, the onset of the VRC regime is shifted to low er tem peratures. At higher tem peratures the VRC is replaced by alternative phisical mechanisms. One of them { the NNN-percolation with excluded small (Coulomb blockaded) clusters, was studied in [11], the other { the Coulom b zero-bias anom aly scenario is rst discussed in the present paper. The Coulom b interaction suppresses

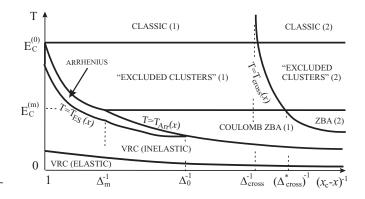


FIG. 5: Phase diagram of di erent regimes for the conductivity. \Classic (1)" { classic T-independent transport, controlled by the links (see Eq(17)); C lassic (2)" { the same in the critical crossover region (see Eq (18)); \Excluded clusters (1)" { transport via large (non-blockaded) NNN-connected clusters, the T-dependence is a power law (see Eq(13)); Excluded clusters (2)" { the same in the critical crossover region (see Eq(14)); \Coulomb ZBA (1)" { transport is controlled by the C oulom b zero-bias anom aly, the T -dependence is stretched exponential (see Eq(28)); $\ ZBA$ (2)" { the same in the critical crossover region (see Eq(29)); \Arrhenius" { direct hopping between Coulom b blockaded critical clusters, the T-dependence is simple activation (see Eq(1)); VRC { variable range cotunneling (elastic or inelastic) between small resonant clusters via chains of critical non-resonant clusters, the T-dependence is the modi ed E fros-Shklovskii law (see Eq(2)).

the probability of tunneling between large m etallic clusters in the \zero bias anom aly" m anner. Due to the fractal structure of clusters the tem perature dependence of the C oulom b ZBA factor is described by stretched exponential law (28) with nontrivial index '.

The Author is indebted o M .V Feigelm an fornum erous illum inating discussions and comments which were crucial for this work. This research was supported by RFBR grant # 06-02-16533.

- [1] Disorder and Granular Media, eds. D. Bideau and A. Hansen, (North-Holland, Amsterdam, 1993)
- [2] Nanocom posite Science and Technology, edited by P.M.A jayan, L.S. Schadler, and P.V. Braun, (W iley-VCH, W einheim, 2003)
- [3] Single Electron Tunnelling, edited by H. Grabert and M. H. Devoret (Plenum Press, New York and London, 1992)
- [4] D. Stau er and A. Aharony, Introduction to Percolation Theory (Taylor and Fransis, London, 1994)
- [5] A. Bunde and S. Havlin, Percolation I, in Fractals and D isordered Systems, eds. A Bunde and S. Havlin (Springer, Berlin, 1996)
- [6] The term \touching" does not necessarily mean direct metalmetal contact. In some systems a thin insulating (e.g., oxide) layer still separates two touching grains, but

its thickness is much smaller than for nontouching grains.

- [7] J.Zhang and B.I.Shklovskii, Phys.Rev. B 70, 115317 (2004)
- [8] M V Feigelm an and A S. Joselevich, JETP Letters 81, 341 (2005).
- [9] IS Beloborodov, A V Lopatin, V M V inokur, Phys. Rev. B 72, 125121 (2005).
- [10] A.L.E fros and B.I.Shklovskii, J.Phys.C 8, L49 (1975).
- [11] A.S. Ioælevich and D.S. Lyubshin, JETP Letters, 90, 746 (2009)
- [12] B. I. Shklovskii and A. L. E fros Electronic Properties of D oped Sem iconductors, Springer, Berlin, (1984)
- [13] A.L.E fros and B.I.Shklovskii, Phys. Stat. Sol. b 76, 475 (1976)
- [14] B.L.Altshuler and A.G.Aronov, in Electron-electron interactions in disordered solids, edited by A.L.E fros and M.Pollak (North-Holland, Amsterdam, 1985).

- [15] A.M. Finkelshtein, JETP 57, 97, (1983); A.M. Finkelstein, JETP 59, 213, (1984)
- [16] Yu.V.Nazarov, JETP 68, 561, (1990); Yu.V.Nazarov, Phys.Rev. B 43, 6220, (1991); G.-L. Ingold and Yu.V.Nazarov, Charge tunneling rates in ultrasmall junctions, Chapter 2 (p.21) in Ref.[3].
- [17] L.S.Levitov and A.V.Shytov, JETP Letters 66, 214 (1997).
- [18] E G M ishchenko, A V Andreev and L IG lazman, PhysRevLett., 87, 246801 (2001).
- [19] R Egger, A D G ogolin, PhysRevLett., 87, 066401 (2001).
- [20] M V Feigelm an and A S Joselevich, JETP Letters 88, 882 (2008).
- [21] N F M ott, J. Non-Cryst. Solids 1, 1 (1968)