Universal covariant quantum cloning circuits for qubit entanglem ent manipulation

Levente Szabo

Institute of Physics, University of Pecs, H-7624 Pecs, Ifjusag utja 6, Hungary

M atyas K oniorczyk

Institute of Physics, University of Pecs, H-7624 Pecs, Ifjusag utja 6, Hungary and Research group for high performance computing, SP!Project 0 ce, University of Pecs, H-7633 Pecs, Szanto Kovacs Janos u. 1/B.

Peter A dam and Jozsef Janszky Institute of Physics, University of Pecs, H-7624 Pecs, Ifjusag utja 6, Hungary and Research Institute for Solid State Physics and Optics, Hungarian A cadem y of Sciences, H-1525 Budapest, P.O. Box 49., Hungary (D ated: N ovem ber 20, 2009.)

We consider the entanglement manipulation capabilities of the universal covariant quantum cloner or quantum processor circuit for quantum bits. We investigate its use for cloning a member of a bipartite or a genuine tripartite entangled state of quantum bits. We not that for bipartite pure entangled states a nontrivial behavior of concurrence appears, while for GHZ entangled states a possibility of the partial extraction of bipartite entanglement can be achieved.

PACS num bers: 03.67.-a,03.67.Bg

I. IN TRODUCTION

A sit is prevalently known, quantum mechanics forbids the copying of individual quantum systems, however, it is still possible to create in perfect replicas of a quantum state with optim al delity [1]. This protocol, originally introduced by Buzek and Hillery [2], is called quantum cloning, and it has been studied very extensively (see Ref. [3] for a review).

In this paper we are interested in universal cloning transformations for individual quantum bits. A quantum circuit was designed by Buzek et al. for this purpose [4], which was later generalized to arbitrary dim ensional quantum systems [5]. We shall call this circuit UCQC (universal covariant quantum cloner) in what follows. It has a special feature of being quantum controlled, that is, the delity ratio of the two clones is controlled by the initial quantum state of two ancillary quantum bits (one of which will carry the clone after the process). This idea turned out to be related to the concept of program m able quantum networks or quantum processors [6]. These are xed quantum networks which are capable of performing operations on quantum systems in a way that the operation itself is encoded into the initial quantum state of ancillae. It was found that the very circuit for universal quantum cloning is in fact a probabilistic universal quantum processor [7].

In this paper we consider UCQC-s as entanglement manipulation devices. In the context of cloning, one may ask several questions. One may consider the cloning of an entangled quantum state as a whole, in order to obtain sim ilar entangled pairs. For two qubits this has been analyzed in detailby by several authors [8, 9, 10]. In particular, Buzek at al. [11] com pare the delity of cloning of an entangled pair by global and local operations. A nother approach m ight be the broadcasting of entanglem ent, proposed by Buzek et al. [11]. In this case two parties share an entangled pair and use cloners locally to obtain two partially entangled pairs. This protocol attracted a relevant attention in the literature, too. Topics such as state-dependent broadcasting [12], broadcasting ofm ultipartite entangled states: W -states [12, 13], GHZstates [14], and linear optical realizations [15] were discussed in detail. Our present study is motivated mainly by these works.

Consider an entangled pair. It is always interesting to ask what happens to the entanglem ent if any of the m em bers of the pair is subjected to some quantum information processing protocol. In the case of quantum teleportation, for instance, rather strikingly the teleported qubit inherits the entanglem ent of the original qubit with its pair. It is rather natural to ask what happens in the case of a universal quantum cloner. The answer for qubit pairs is partly given by Bandyopadhyay and Kar [16]. They show that if a m em ber (or both m em bers) of a m axim ally entangled qubit pair is subjected to an optim al universal quantum cloning operation, the resulting state is a W emer state. It is likely, however, that a cloning transform ation is realized by som e quantum circuit, which uses ancillae for carrying out the operation. It is obviously interesting how the entanglem ent between the di erent quantum bits of such a scenario (including also ancillae) behaves. In this paper we consider the UCQC as a circuit, not only the cloning operation itself. W e calculate entanglem ent as m easured by concurrence. It turns out that the ancillae play a very speci c role and the behavior of concurrence shows a rather interesting pattern. The recent optical realization of certain program m able quantum gate arrays [17] also contributes to the relevance of this question.

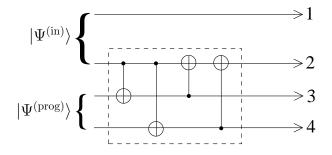


FIG.1: The setup for bipartite entangled states. The dashed box contains the universal covariant cloning circuit, com posed of four controlled-NOT gates.

A nother sim ilar question m ight be the partial extraction of bipartite entanglement from a GHZ-type threepartite resource. It is known that if a three qubits are in a GHZ state [18], then a measurement on either of the three qubits in the j i basis (eigenbasis of the $_{\rm x}$ Pauli-operator) projects the state of the remaining two qubits into a maxim ally entangled state. We show that if the given particle is cloned in advance, it is possible to create bipartite entanglem ent by m easuring the clone, while there still remains som e purely threepartite entangled resource in the state of the three parties. This is indicated by the possibility of entangling a di erent pair of qubits by a next m easurem ent. The nature of the entanglem ent in the multipartite system can be also analyzed with the aid of the Coman-Kundu-Wootters inequalities [19], which quantify the monogam y of entanglem ent. W e shall present such an analysis, too.

This paper is organized as follows: in Section II we analyze the behavior of bipartite entanglement in the case when UCQC is applied to clone a member of a maximally entangled pair. In Section III we consider the application of UCQC for the partial extraction of bipartite entanglement from a Greenberger Home-Zeilinger state. In Section IV the results are summarized and conclusions are drawn.

II. BIPARTITE PURE STATES

The considered setup is depicted in Fig. 1. The quantum circuit in the dashed box is the universal quantum cloner [5]. Its rst input port (which is port 2 in our current notation) receives the state to be cloned, while on the second two ports there in pinges a so-called program state:

$$j_{34}^{(prog)}i = N$$
 (($ji(ji + ji)$) + ($j0i + j1i$)); (1)

where N = $1 = \frac{p}{2(r + 2)}$ is a norm alization constant and = 1 . Were a single-qubit state % in pingent on port 2, the output states would be:

The clones reside in ports 2 and 3, the original qubit and the rst ancilla, whereas in the port 4 there is an ancilla, the state of which is a mixture of the state described by them ixture of the transpose of the density operator of the original state and the identity operator. The delity of the clones depends on the value of : for = 0 there is no cloning, whereas for = 1 the state of the original qubit is fully transferred to the clone, leaving the original qubit in a completely mixed state. For other values of alpha there are optim al clones generated. Note the sym metry of the form ulae in and .

Let us return to the description of the whole scenario in argument, depicted in Fig. 1. The qubits 1 and 2 carry the initial bipartite input state. Q ubit 2 is subject to cloning, while qubit 1, the rst part of the pair is not manipulated. We are interested in the entanglement relations between the dimension of opporting in the resulting state. As for the measure of bipartite entanglement for qubits, we apply concurrence according to the W ootters formula: for a quantum state % of two qubits,

$$C (\%) = \max (0; 1 2 3 4);$$

$$i = eig_{i} \left(\frac{7}{8} \sqrt{\frac{p}{8}}; (3) \right)$$

where \$ = y y \$ y y is the W ootters-tilde, y is the second Pauli-operator, and \$ is the transpose of the density matrix \$ in the product basis [20].

As an input state we consider a state in either of the following four form s:

$$j_{12}^{(in)}i = \stackrel{p}{\underset{c_{0}}{\longrightarrow}} \stackrel{p}{\underset{c_{1}}{\longrightarrow}} \stackrel{p}{\underset{c_{1}}{\longrightarrow}} \stackrel{or}{\underset{c_{0}}{\longrightarrow}} \stackrel{p}{\underset{c_{1}}{\longrightarrow}} \stackrel{or}{\underset{c_{1}}{\longrightarrow}} \stackrel{p}{\underset{c_{1}}{\longrightarrow}} \stackrel{or}{\underset{c_{1}}{\longrightarrow}} \stackrel{p}{\underset{c_{1}}{\longrightarrow}} \stackrel{or}{\underset{c_{0}}{\longrightarrow}} \stackrel{(in)}{\underset{c_{0}}{\longrightarrow}} \stackrel{p}{\underset{c_{1}}{\longrightarrow}} \stackrel{or}{\underset{c_{1}}{\longrightarrow}} \stackrel{(in)}{\underset{c_{1}}{\longrightarrow}} \stackrel{p}{\underset{c_{1}}{\longrightarrow}} \stackrel{(in)}{\underset{c_{1}}{\longrightarrow}} \stackrel{p}{\underset{c_{1}}{\longrightarrow}} \stackrel{(in)}{\underset{c_{1}}{\longrightarrow}} \stackrel{p}{\underset{c_{1}}{\longrightarrow}} \stackrel{(in)}{\underset{c_{1}}{\longrightarrow}} \stackrel{(in)}{\underset{c_{1}}{\longrightarrow}} \stackrel{p}{\underset{c_{1}}{\longrightarrow}} \stackrel{(in)}{\underset{c_{1}}{\longrightarrow}} \stackrel{(in)}{\underset{c_{1}}{\longrightarrow} \stackrel{(in)}{\underset{c_{1}}{\longrightarrow}} \stackrel{(in)}{\underset{c_{1}}{\longrightarrow} \stackrel{(in)}{\underset{c_{1}}{\longrightarrow}} \stackrel{(in)}{\underset{c_{1}}{\longrightarrow}} \stackrel{(in)}{\underset{c_{1}}{\longrightarrow} \stackrel{(in)}{\underset{c_{1}}{\longrightarrow} \stackrel{(in)}{\underset{c_{1}}{\longrightarrow} \stackrel{(in)}{\underset{c_{1}}{\longrightarrow} \stackrel{(in)}{\underset{c_{1}}{\longrightarrow} \stackrel{(in)}{\underset{c_{1}}{\underset{c_{1}}}{\longrightarrow} \stackrel{(in)}{\underset{c_{1}}{\underset{c_{1}}{\underset{c_{1}}{\underset{c_{1}}{\underset{c_{1}}{\underset{c_{1}}{\underset{c_{1}}{\underset{c_{1}}{\underset{c_{1}}{\underset{c_{$$

As for the nonzero concurrences between the various pairs of qubits, we obtain the behavior in Fig. 2, regardless of the choice from the above states. The output states, how ever, depend on this actual choice, we shall comment on this later.

In the gure one can observe that the entanglement between qubits 1 (the one not manipulated) and qubit 2 (the original qubit) behaves in the sim ilar way as that between qubit 1 and 3 (the one not manipulated and the clone). For = 0 (no cloning), qubits 1 and 2 are entangled as they were originally, while for = 1, complete cloning, the entanglement is transferred to qubits 1 and 3, the clone plays the role of the former original qubit

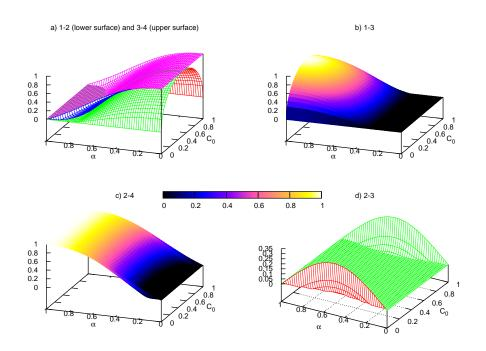


FIG. 2: (color online) The entanglem ent between the various pairs of qubits at the output of the setup in Fig. 1. The input state is either of the four in Eq. (4), the same gure is obtained for each choice, though the states them selves di er. The program " state is the one in Eq.(1). The concurrence between qubits 1 and 4 is zero.

com pletely. The surfaces representing the concurrence for the pairs 1-2 and 1-3 are symmetric in the cloning parameter , that is, they can be obtained from each other by the ! 1 substitution. The dependence of these entanglements from is monotonous but not continuous: for small values there is a region where the entanglement is zero, and it appears suddenly and non continuously. The dependence of these concurrences on the initial entanglement in the state C₀ is monotonous and continuous.

It is also interesting to observe that a similar nonsymmetric behavior appears in the concurrence of qubits 3-4 and 2-4. The program state of Eq. (1), in which the qubits 3-4 are prepared initially, is maximally entangled for = 0, the case of no cloning, and its entanglem ent decreases with the increase of the cloning parameter . A ccordingly, the entanglem ent of qubits 3-4 decreases with

also after the cloning operation, while the com plan entary behavior (in the sense of ! 1 substitution) appears between qubits 2 and 4 (the cloned part of the input state and the ancilla of the cloner). Note that the entanglem ent of qubits 3 and 4 is not equal to their entanglem ent before the cloning operation: the concurrence of the partially entangled program state in Eq. (1) is a m onotonous and continuous function of , and its values are not equal to the concurrence of qubits 3 and 4 after the cloning also depends slightly on that of the input state of qubits 1 and 2, in Eq. 4.

As for the remaining pairs, qubits 1 and 4 (the qubit

not manipulated and the ancilla) will not be entangled, while between qubits 2 and 3 (the second input state and its clone), as a nontrivial eet, there is a sm allam ount of entanglem ent appearing only in the case the input state (of qubits 1-2) is only slightly entangled.

A special case arises if the input state of qubits 1 and 2 is maxim ally entangled. This is the case of $C_0 = 1=2$ in Fig 2. The concurrence between qubits 1-2 and 3-4 (two originals, two program qubits of the cloner) is equal to each other. The complementary pairs, qubits 1-3 (not manipulated-clone) and 2-4 (clone-ancilla) have also equal concurrences. The dependence of these concurrences on is depicted in Fig. 3. The behavior of these curves is due to the fact that the universal cloning transform ation produces W emer states. Indeed, if the input state is in Eq. (4) is the maxim ally entangled j ⁽⁺⁾ i Bell-state, where the states of qubit-pairs 1-2, 1-3, 2-4, 3-4 are W emer-states of the form

$$%^{(W \text{ emer})} = j^{(+)} ih^{(+)} j + \frac{1}{4} \hat{1};$$
 (5)

where $\hat{1}$ stands for the identity operator of the two-qubit space. The value of the parameter is

$$_{12} = _{34} = - + _{2}$$
 (6)

for pairs 1-2 and 3-4, while it is

$$_{13} = _{24} = - + _{2} :$$
 (7)

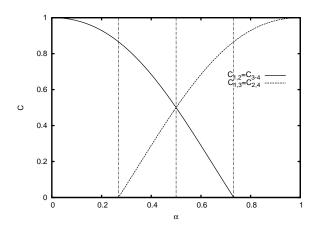


FIG. 3: A slice of Figs. 2 a-c) for $C_0 = 1=2$, that is, for any of the maxim ally entangled Bell-states as input.

Note that the denom inator on the right-hand-side of the above form ulae com es directly from the norm alization constant of the program state in Eq. (1) (i.e. the scaling of parameters in Eqs. (6) and (7) is merely a consequence of our particular choice of param eters). In the case we choose a di erent one from the states in Eq. (4), we obtain local unitary transform softhe W erner state in Eq. (6). The message of the consideration for cloning an elem ent of a maxim ally entangled pair is not the fact that W emer states are obtained in qubits 1-2 and 1-3, since it was known from the literature [16]. W hat is nontrivial here that in the UCQC circuit this behavior is repeated between the ancilla (qubit 4), and qubits 2 and 3, and this holds only in the case of the cloning of a member of a maxim ally entangled state. Finally let us note that the behavior of qubits 2, 3, and 4 cannot depend on the properties of qubit 1 since it is a rem ote system from the UCQC's point of view. It is the reduced density operator of qubit 2 which can in uence their behavior. We have found that only for a maxim ally entangled pair, a concurrence characterizing a nonlocal property is equal to another concurrence which is a local property of the cloner.

III. THE GHZ STATE

In this section we consider the case in which a m em ber of a G reenberger-H orme-Zeilinger (G H Z) state is cloned. This tripartite state, of the form

$$j^{(G H Z)} i = \frac{1}{\frac{p}{2}} (j000i + j111i)$$
 (8)

is known to be genuinely tripartite entangled. That is, all the pairw is entanglem ents (as m easured by concurrence) are zero, how ever, all of the three qubits are in a m axim ally entangled state. When any of the qubits is

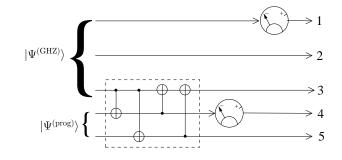


FIG. 4: The setup for the tripartite GHZ state. Qubits 1-3 hold the GHZ state initially. The dashed box contains the universal covariant cloning circuit, com posed of four controlled-NOT gates. The $\mbox{meters}^{"}$ measure in the j i basis. First the clone (qubit 3), then a member of the original GHZ state (qubit 1) is measured. The horizontal position from the left to the right side thus represents the order of operations in time.

subject to a von Neum ann measurem ent in the basis

$$j i = \frac{1}{\frac{p}{2}} (j D i j l i); \qquad (9)$$

the other two qubits will be in either of the maximally entangled Bell-states

$$j \quad i = \frac{1}{\frac{p}{2}} (j00i \quad j11i);$$
 (10)

depending on the m easurem ent result. The probability of the m easurem ent results are equal. In this way the tripartite entangled resource in the GHZ state can be converted into m axim albipartite entanglem ent.

The scenario we consider for GHZ states is depicted in Fig. 4. Qubits 1-3 carry the input state which is a GHZ state in Eq. (8). Qubit 3 enters the UCQC's rst port. The program ports of the UCQC are qubits 4 and 5, considered again to be in the program state in Eq. (1).

D irectly after the operation of the cloner all pairw ise concurrences are zero, except for the one between qubits 3-5 and 4-5. Their value is represented by curves A " and B in Fig. 5. This fact is easily explained by the following reasoning. From the point of view of the UCQC circuit, qubits 1 and 2 are rem ote ones, thus they cannot in uence the local properties of qubits 3, 4 and 5. All we \see" at the locus of the UCQC is that qubit 3 is in a maximally mixed state, as it is a member of the maxim ally entangled threepartite GHZ state of Eq (8). But the same situation would arise if qubit 3 were maxim ally entangled in a bipartite sense with one additional qubit, as we have considered in the previous Section. Thus the behavior of concurrences between the pairs ancillaoriginal and ancilla-clone are the very same as in the case of cloning a m em ber of a bipartite m axim ally entangled state (or a m em ber of any kind of multipartite entangled state which is itself in a completely mixed state for this reason): W erner states are obtained.

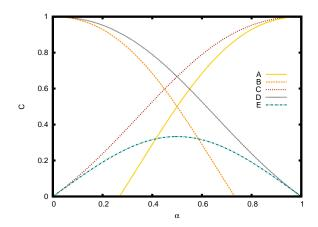


FIG. 5: (color online) Pairwise concurrences in the GHZcloning scenario. A :qubits 3-5 after the cloner and also after each m easurem ent, B : qubits 4-5 after the operation of the cloner, C :qubits 1-2 after the rst m easurem ent, D : qubits 2-3 after the second m easurem ent, E : qubits 2-5 after the second m easurem ent.

a. Projective measurement on the clone. Motivated by the relation of the projective measurements of the members of a GHZ state on the j i basis, one may now consider a m easurem ent of this kind on the clone, that is, on qubit 4. This measurement will not alter the bipartite entanglem ent between qubits 3-5, and that between 4-5 will disappear due to the measurement. However, there will be an even larger entanglem ent appearing between qubits 1 and 2, this is curve \C in 5. Both measurem ent outcom es will have equal probability and also the entanglem ent behavior is the sam e for both cases. In case of full cloning (= 1), we obtain a pure EPR pair as expected. (W e remark here that if we were to measure on the original qubit (qubit 3) instead of its clone, we would obtain the counter propagating curve of the sam e shape, curve D in Fig. 5, as one would expect. The role of the original and the clone is symmetric. Entanglement of 4-5 will not alter, while that of 3-5 will disappear in this case.) This is a partial conversion of the resource available as genuine tripartite entanglem ent into bipartite entanglem ent.

In order to further justify this statem ent let us consider a second m easurem ent, now on qubit 1. A gain, the results will be uniform ly distributed and the entanglem ent itself will not depend on the m easurem ent result. The entanglem ent between qubits 3 and 5 will be untouched, and that between qubits 1 and 2 will be destroyed by the m easurem ent of course. M eanwhile we obtain nonzero entanglem ent between pairs 2-3 and 2-5, these are the curves \D " and \E " in Fig. 5, respectively. Indeed, if the extraction of the tripartite entanglem ent was not full (i.e. \leq 1, one can still obtain bipartite entanglem ent by m easuring another qubit this tim e. Curves \C " and \D ", describing the entanglem ent between 1-2 after the rst m easurem ent, and 2-3 between the second, respectively, are counter propagating, re ecting the interplay between the two extractions. As a side e ect, there is a small am ount of entanglem ent which appears between qubits 2-5 after the second measurem ent, this is curve E in Fig. 5.

The use of the partial extraction of the entanglem ent is the follow ing. Consider that qubit 1 is at A lice, qubit 2 at Bob, while the rest of the qubits is at Charlie. Initially they share a tripartite GHZ resource. Charlie wants to enable A lice and Bob to use a bipartite maximally entangled channel. He might perform the projective measurement on the clone he has, however, in this case his qubit 3 gets disentangled from the rest of the parties. However, if he perform s cloning and m easures the clone, A lice and Bob still obtains a partially entangled bipartite resource. However, A lice can decide that instead of using a bipartite channel with Bob, she wants to create a channel between Bob and Charlie. All she has to do is to perform a proper measurement on her qubit and communicate the result: Bob and Charlie shall posses a partially entangled bipartite resource. This would not be possible without the cloning. The same could be done of course by Bob, to enable the bipartite resource between A lice and Charlie.

In order to obtain a deeper insight into the behavior of bipartite entanglement in this multipartite system, it is worth exam ining the Comman-Kundu-Wootters inequalities: for a system of quantum bits in a pure state it always holds that

$$\begin{array}{c} X \\ k \\ & C_{k,1}^{2}; \\ & 16 k \end{array}$$
(11)

where $_{k} = 4 \det \&(k)$ is the one-tangle, the linear entropy of the density operator of the k-th qubit. If these inequalities are saturated, the bipartite entanglement is maximal.

To quantify the saturation we evaluate

$$s = {}_{k} {}^{X} C_{k;1}^{2}; \qquad (12)$$

which is zero if the inequalities are saturated. A fler the rst m easurement we obtain nonzero values except for the fourth qubit (apart from the case of = 1. The behavior is depicted in Fig. 6. The fact that the CKW inequalities are not saturated also suggests the presence of additional multipartite entanglement in the system. A fler the second measurement, on the other hand, we nd that all the CKW inequalities are saturated: the system is in a sense maxim ally bipartite entangled.

${\tt IV}$. ${\tt CONCLUSION}$

W e have shown that when using a universal covariant quantum cloning circuit to clone a member of an entangled pair of qubits, a very speci c behavior of the entanglem ent of the qubits appears. The main feature is that behavior of the entanglem ent between the not cloned

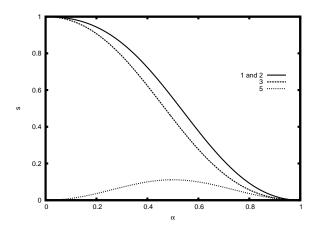


FIG. 6: The quantity in Eq. (12), which is zero if the CKW inequalities are saturated, for each qubit after the rst measurem ent in our GHZ-cloning scenario. For qubit 4 the quantity is zero.

part of the pair and the cloned one is repeated in the entanglem ent of certain ancillae, and so is that of the not cloned qubit and the clone, provided that the original W e have also investigated the cloning of an elem ent of the GHZ state. It appears that the universal quantum cloning circuit facilitates the partial extraction of bipartite entangled resources from a genuine tripartite entangled resource. W e provided a detailed analysis of the entanglem ent behavior, including the relation to C o m an-K undu-W ootters inequalities.

In conclusion, the universal quantum cloning circuit (or quantum processor) for qubits is found to be useful as an entanglem ent m anipulator as well. It can perform entanglem ent m anipulations which are potentially applicable in quantum information processing.

A cknow ledgm ents

W e acknow ledge the support of the Hungarian Scientic Research Fund (OTKA) under the contract No. T049234.M K.acknow ledges the support of the project TAM OP 422. \SP!IKT - Science, Please! Innovative Research Team ".

- [1] R.F.W emer, Phys. Rev. A 58, 1827 (1998).
- [2] V.Buzek and M.Hillery, Phys. Rev. A 54, 1844 (1996).
- [3] V. Scarani, S. Iblisdir, N. G isin, and A. Ac n, Rev. M od. Phys. 77, 1225 (2005).
- [4] V. Buzek, S. L. Braunstein, M. Hillery, and D. Bru, Phys. Rev. A 56, 3446 (1997).
- [5] S.Braunstein, V.Buzek, and M.H illery, Phys. Rev. A 63, 052313 (2001).
- [6] M.A.Nielæn and I.L.Chuang, Phys. Rev. Lett. 79, 321 (1997).
- [7] M. Hillery, V. Buzek, and M. Ziman, Phys. Rev. A 65, 022301 (2002).
- [8] J. Novotny, G. Alber, and I. Jex, Phys. Rev. A 71, 042332 (2005).
- [9] L.-P. Lam oureux, P. Navez, J. Fiurasek, and N. J. Cerf, Phys. Rev. A 69, 040301 (2004).
- [10] E.Karpov, P.Navez, and N.J.Cerf, Phys. Rev. A 72, 042314 (2005).
- [11] V. Buzek and M. Hillery, Phys. Rev. Lett. 81, 5003

(1998).

- [12] S.Adhikari, B.Choudhury, and I.Chakrabarty, J.Phys. A-M ath.Gen. 39, 8439 (2006).
- [13] I. Chakrabarty and B. S. Choudhury, Int. J. Quantum Inf. 7, 559 (2009).
- [14] S. Adhikari and B. S. Choudhury, Phys. Rev. A 74, 032323 (2006).
- [15] I.Ghiu and A.Karlsson, Phys. Rev. A 72, 032331 (2005).
- [16] S.Bandyopadhyay and G.Kar, Phys. Rev. A 60, 3296 (1999).
- [17] M. MiCuda, M. Jezek, M. Dusek, and J. Fiurasek, Phys. Rev. A 78, 062311 (2008).
- [18] D. M. Greenberger, M. A. Home, and A. Zeilinger, Physics Today 46, 22 (1993).
- [19] V.Coman, J.Kundu, and W.K.Wootters, Phys. Rev. A 61, 052306 (2000).
- [20] W .K.W ootters, Phys.Rev.Lett. 80, 2245 (1998).