Gauge fields for ultracold atoms in optical superlattices

Fabrice Gerbier and Jean Dalibard

E-mail: fabrice.gerbier@lkb.ens.fr; jean.dalibard@lkb.ens.fr Laboratoire Kastler Brossel, ENS, UPMC-Paris 6, CNRS; 24 rue Lhomond, 75005 Paris, France

Abstract.

We present a scheme that produces a strong U(1)-like gauge field on cold atoms confined in a two-dimensional square optical lattice. Our proposal relies on two essential features, a long-lived metastable excited state that exists for alkaline-earth or Ytterbium atoms, and an optical superlattice. As in the proposal by Jaksch and Zoller [New Journal of Physics 5, 56 (2003)], laser-assisted tunneling between adjacent sites creates an effective magnetic field. In the tight-binding approximation, the atomic motion is described by the Harper Hamiltonian, with a flux across each lattice plaquette that can realistically take any value between 0 and π . We show how to take advantage of the superlattice to ensure that each plaquette acquires the same phase, thus simulating a uniform magnetic field. We discuss the observable consequences of the artificial gauge field on non-interacting bosonic and fermionic gases. We also outline how the scheme can be generalized to non-Abelian gauge fields.

1. Introduction

The fractional quantum Hall (FQH) phases realized by two-dimensional electron gases in very large magnetic fields are among the most intriguing states of matter (see, for instance, [1]). In such systems, electrons "bind" to magnetic vortices, forming strongly correlated phases with striking properties, such as exotic excitations ("anyons") which obey fractional statistics [2]. Analogous quantum Hall phases should also arise in cold atomic gases when they are set into fast rotation (see [3] and references therein). Due to the mathematical similarity between Coriolis and Lorentz forces, rotating neutral gases are indeed the exact analogue of an assembly of charged particles plunged in a magnetic field. Observing these highly correlated phases is one of the major goals in the field of trapped quantum gases [3, 4]. This goal has, however, not yet been reached, because of the difficulty of communicating the required amount of angular momentum (on the order of $N\hbar$ per atom, with N the number of particles) to the system [5, 6]. In practice, the residual static trap anisotropy limits the total angular momentum to much smaller values, for which the rotating gas is well described by a mean field approach [7]. Recently alternative schemes to "simulate" artificial gauge fields for neutral atoms have been explored using two-dimensional (2D) optical lattices [8, 9, 10, 11, 12, 13, 14]. As they do not involve any mechanical rotation of the system, they should be less sensitive to the imperfection of the trapping potential and thus easier to implement. The guideline for these proposals is the celebrated Harper model [15, 16], defined by the two-dimensional (2D) single-particle Hamiltonian,

$$H_{\text{Harper}} = -J \sum_{n,m,\pm} e^{\pm i2\pi\alpha m} \hat{c}^{\dagger}_{n\pm 1,m} \hat{c}_{n,m} + \hat{c}^{\dagger}_{n,m\pm 1} \hat{c}_{n,m} + \text{h.c.}$$
(1)

This tight-binding model was initially introduced [15] to describe electrons hopping on a square lattice perpendicular to a constant magnetic field B. The operator $\hat{c}_{n,m}^{\dagger}$ creates a particle at position (x = nd, y = md), d is the lattice spacing, and J is the tunnel energy to nearest neighbors in the absence of magnetic field. The effect of a vector potential (here in the Landau gauge, $\mathbf{A} = -By\mathbf{e}_x$) is included in the so-called Peierls phase factor, $2\pi\alpha m$, where $\alpha = eBd^2/h$ is the flux per unit cell expressed in units of the flux quantum $\phi_0 = h/e$. The Harper Hamiltonian in Eq. (1) has been studied extensively in the literature (see, e.g. [15, 16, 17, 18]). For zero flux, the Harper model reduces to a standard tight-binding model on a square lattice, with a single Bloch band of width 8J. For rational fluxes $\alpha = p/q$ (where p and q are integers), the model is still periodic but with larger unit cells of size $qd \times d$. The Bloch band splits into q magnetic sub-bands, and the ground state becomes q-fold degenerate. This results in the peculiar self-similar structure in an energy-magnetic flux diagram known as Hofstadter's butterfly [16]. This structure exists in a strict sense for infinitely extended systems. For a finite system of size L, the details of this structure are washed out on fine scales such that q > L/d.

In their seminal proposition for an implementation of (1) [8], Jaksch and Zoller (JZ) suggested that the phase $2\pi\alpha$ can be imprinted by a laser beam inducing hopping between adjacent sites (see also [9, 10, 11, 12, 13, 14] for alternative proposals). A major advantage of this approach is that large flux $\alpha \sim 1$ can be reached under experimentally realistic conditions. For a filling factor with ~ 1 atom per site, the quantum Hall regime then becomes reachable in presence of moderate atomic interactions [11, 19, 20, 21, 22]. Theoretical studies have found that some of these phases were essentially similar to that encountered in the bulk [11, 19, 20, 22], whereas others are without counterpart in the bulk phase [23, 24].

Although the existing proposals for implementing the Harper Hamiltonian with atomic quantum gases open many avenues, they are still challenging from an experimental point of view (for reasons discussed in detail below). In this paper, we extend the JZ proposal and discuss a new scheme based on an optical superlattice [25, 26] to generate a gauge potential leading to (1). At variance with earlier works where alkali atoms were considered, we propose here to use atoms with a long-lived metastable excited state, such as alkaline-earth [27, 28, 29] or Ytterbium [30, 31] atoms. For concreteness we will discuss the case of Ytterbium, for which degenerate gases have already been produced for both bosonic and fermionic isotopes [30, 31]. We take advantage of this level structure to alleviate many practical difficulties encountered

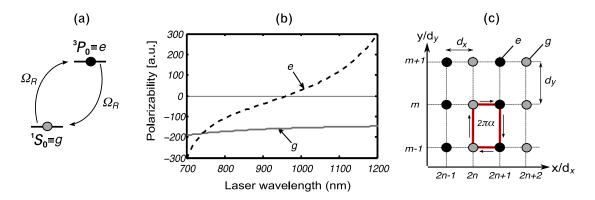


Figure 1. (a) Sketch of the level scheme showing the two internal states g and e coherently coupled by a laser beam; (b): Dynamic polarizability $\alpha(\lambda)$ of atoms in the ground (solid line) or excited states (dashed line). The light-shift experienced by the atoms is $\alpha(\lambda)|\mathbf{E}|^2/2$, with $|\mathbf{E}|$ the electric field strength at wavelength λ . Two particular wavelengths are of special interest, a "magic" wavelength $\lambda_{\rm m} \approx 760$ nm and an "anti-magic" wavelength $\lambda_{\rm am} \approx 1.12 \ \mu {\rm m}$. (c) Sketch of the atomic configuration in a state-dependent optical lattice, showing the two interlaced sublattices for g (grey dots) and e (black dots) atoms. The y lattice is formed by a standing wave at the "magic" wavelength and confines both states identically. The x lattice is tuned near the "anti-magic" wavelength and confines the two states in two distinct sublattices shifted by $\lambda_{\rm am}/4$.

with alkalis. Importantly, our scheme uses only building blocks which have already been individually demonstrated.

This paper is organized as follows. We first introduce the system, consisting of atoms with a ground state g and a long-lived metastable excited state e trapped in a twodimensional (2D) lattice. The optical lattice is tuned near an "anti-magic" wavelength where the polarisabilities of e and g are opposite [32]. The two internal states thus live in spatially separated sublattices. We show that the case $\alpha = 1/2$, leading to Dirac points analogous to those appearing in graphene [33], can be achieved rather simply with a single laser beam coupling e and g. We then extend our scheme to generate arbitrary values of α using an optical superlattice, at the expense of several lasers operating at different frequencies. Subsequently, we address the influence of the additional potential that must be added to confine the particles. We investigate its effect by looking at (i) the density of states that determines the density profile of a trapped ideal Fermi gas, (ii) the ground state of the system, relevant for non-interacting bosons. In both cases, we obtain a clear signature for a non-zero value of α . We conclude by indicating how the method can be generalized to generate non-Abelian gauge fields [34].

2. Two-electron atoms in state-dependent optical lattices

Two-electron atoms, such as Ytterbium and alkaline-earth atoms, generally have a spinsinglet (${}^{1}S_{0} \equiv g$) ground state and an extremely long-lived spin triplet (${}^{3}P_{0} \equiv e$) excited state (see Fig. 1a). The very long lifetime of e (around 20 s for Yb [35]) allows one to operate optical atomic clocks at the resonance wavelength $\lambda_0 \approx 578$ nm between g and e [36, 37, 38]. It has also inspired novel proposals for quantum information processing [39, 40, 41] or quantum simulation [42, 43]. States g and e usually react differently to far-off resonance laser light, as they couple optically to many different states. The polarizabilities of the two states calculated using the data from [44] are shown in Fig. 1b. For laser light tuned at the so-called magic wavelength $\lambda_{\rm m}$ (~ 760 nm for Yb), both states have the same polarizability and feel the same optical trapping potential [45]. Central to our proposal is the existence of an "anti-magic" wavelength $\lambda_{\rm am} \approx 1.12 \ \mu {\rm m}$ [32], for which the polarizabilities of g and e are opposite‡§. As we will see, this allows to create easily internal-state dependent potentials.

The first building block of our proposal consists in a laser beam at the magic wavelength, forming an horizontal light sheet that freezes the vertical motion of the atoms irrespective of their internal state e or g. From now on, we shall focus on the atom dynamics in the horizontal xy plane. The second ingredient consists in an optical standing wave along the y axis, also at the magic wavelength, which generates the same potential $V(y) = -V_0 \cos^2(\pi y/d_y)$ for both states g and $e(V_0 > 0)$. For the third building block, we apply another optical standing wave at the "anti-magic" wavelength $\lambda_{\rm am}$ along the x axis, generating the potential $V'(x) = \pm V_1 \cos^2(\pi x/2d_x)$, where the +and - signs refer to e and g, respectively. The resulting potential V'(x) + V(y) creates two shifted sublattices (see Fig. 1c). Atoms in state g sit at positions $\mathbf{r}_g = (2n, m)$ and atoms in state e at positions $\mathbf{r}_e = (2n + 1, m)$, where n, m are integers. Here we take as lengths scales $d_x = \lambda_{\rm am}/4$ along x, and $d_y = \lambda_{\rm m}/2$ along y. We write the Wannier functions for the lowest Bloch band as $w_g(\mathbf{r} - \mathbf{r}_g)$ and $w_e(\mathbf{r} - \mathbf{r}_e)$. The potential V_0 is chosen such that the tunnelling energy $J^{(y)}$ along the vertical lines is significant. On the opposite, we choose V_1 large enough to neglect direct tunnelling along the x axis.

Tunnelling along the x axis is induced by a coherent optical coupling between g and e. Since atoms in e and g are trapped in separate optical lattices, this coupling induces hopping from one sublattice to the other. Following Jaksch and Zoller [8], we calculate the effective g - e hopping matrix element between two neighboring sites located at $\mathbf{r}_g = (2n, m)$ and $\mathbf{r}_e = \mathbf{r}_g + \mathbf{b} = (2n + 1, m)$ as

$$J_{eg}^{(x)}e^{i\mathbf{q}\cdot\mathbf{r}_g} = \frac{\hbar\Omega}{2}e^{i\mathbf{q}\cdot\mathbf{r}_g}\int w_e^*(\mathbf{r}-\mathbf{b})e^{i\mathbf{q}\cdot\mathbf{r}}w_g(\mathbf{r})\,\mathrm{d}^2\mathbf{r},\tag{2}$$

with Ω and \mathbf{q} the laser Rabi frequency and wavevector. We suppose that the coupling laser propagates in the yz plane, so that $\mathbf{q} \cdot \mathbf{r}_g = 2\pi\alpha m$, where $|\alpha|$ can take any value between 0 and $\lambda_m/2\lambda_0$ ($\simeq 0.66$ for Yb) by adjusting the angle between the coupling laser beam and the z axis.

[‡] There exists another anti-magic wavelength near 620 nm, which is unfortunately rather close to a transition connecting to the ${}^{3}P_{0}$ state (649 nm). A lattice at this wavelength is thus likely to suffer from excessive spontaneous emission.

[§] A many-electrons calculation [46] using more accurate parameters for the positions and widths of the optical transitions predict the anti-magic wavelengths near 1120.3 nm and 618.7 nm [A. Derevianko, private communication (2009)].

Before proceeding with further analysis, let us give some numerical estimates for the different physical quantities involved in this experimental configuration. The anti-magic wavelength $\lambda_{\rm am}$ corresponds for Yb to a recoil energy $E_{\rm R}/h = h/(2m\lambda_{\rm am}^2) \approx 900$ Hz. Realistic values up to several tens of kHz can be achieved for the depth of the optical lattice potential V_1/h . In order to avoid excitations to higher-lying Bloch bands, the Rabi frequency Ω must be small compared to Δ/\hbar , where Δ is the energy gap between the ground and first excited band. To give numerical estimates, we take $V_1 = 20 E_{\rm R}$, corresponding to a gap $\Delta \approx 8 E_{\rm R}$. Assuming a moderate Rabi frequency $\Omega = E_{\rm R}/\hbar$, we find a laser-induced tunneling energy $J_{eg}^{(x)} \approx 0.05 E_{\rm R}$, much larger than the residual tunneling energy in each sublattice without change in internal state, $J_{gg}^{(x)} = J_{ee}^{(x)} \approx 2.5 \times 10^{-3} E_{\rm R}$. In principle, besides resonant transitions between the fundamental bands of the two sublattices, the coupling laser also induces second-order tunneling processes, where an atom tunnels to a neighboring site in a given sublattice, via a virtual transition to an intermediate excited band in the other sublattice. We have verified that the corresponding tunneling rates were negligible compared to $J_{aa}^{(x)}$ for the range of parameters investigated here. Finally, one can calculate the spontaneous emission and associated heating rates for atoms in each sublattice [47]. For lattice depths $V_0 = V_1 \sim 30 E_{\rm R}$, we find total heating rates $\gamma_{\rm h}^{(g)} \sim 0.4 \text{ nK/s}$ and $\gamma_{\rm h}^{(e)} \sim 0.9 \text{ nK/s}$, respectively, or $\gamma_{\rm h}^{(g)}/E_{\rm R} \sim 0.01 \text{ s}^{-1}$ and $\gamma_{\rm h}^{(e)}/E_{\rm R} \sim 0.02 \text{ s}^{-1}$. The heating rates (dominated by the vertical arm at $\lambda_{\rm m}$) are small enough to maintain the atoms in the ground band for several seconds.

3. State-dependent lattice: Harper Hamiltonian for $\alpha = \frac{1}{2}$

We first consider the simplest experimental arrangement, with a spin-dependent lattice as described above and a single coupling laser (Fig. 2a). The two-component g - equantum gas, which is assumed to populate the lowest Bloch band only, is described by the Hamiltonian

$$H = -J \sum_{n,m,n \text{ even}} \left(e^{i2\pi\alpha m} \hat{c}_{2n+1,m}^{\dagger} \hat{c}_{2n,m} + e^{i2\pi\alpha m} \hat{c}_{2n-1,m}^{\dagger} \hat{c}_{2n,m} + \text{h.c.} \right) -J \sum_{n,m,\pm} \left(\hat{c}_{n,m\pm 1}^{\dagger} \hat{c}_{n,m} + \text{h.c.} \right),$$
(3)

when the lattice amplitudes are adjusted so that $J^{(y)} = J_{eg}^{(x)} = J$. As in [8], the operator $\hat{c}_{n,m}^{\dagger}$ creates an atom at site (n,m), the parity of n identifying the internal state unambiguously. Alternatively, the internal degrees of freedom can be eliminated by going to a dressed state basis, and the spatial wavefunctions associated with each dressed state obey the *same* Harper equation [15, 16] as the one derived from (1). Hence, at least in the absence of interactions (which we assume through this paper), the internal state is merely a label that can be ignored in the analysis.

In the original equation (1), the phase picked up across each link has the same sign for a given link direction in *real* space: $e^{+i2\pi\alpha m}$ in the +x direction and $e^{-i2\pi\alpha m}$

in the -x direction. Here, we find in contrast that the phase is tied to the direction in *internal* space: $e^{+i2\pi\alpha m}$ for $g \to e$ transitions and $e^{-i2\pi\alpha m}$ for $e \to g$ transitions. In real space, given the sublattices geometry, this corresponds to a phase that alternates in sign from an arbitrary unit cell (or "plaquette") to the neighboring one along the xaxis. More precisely, consider a particle going clockwise around an elementary cell (figure 1c). The phase picked up along the path $(2n, m-1)_g \to (2n, m)_g \to (2n+1, m)_e \to$ $(2n+1, m-1)_e \to (2n, m-1)_g$ is the product of the two factors $e^{i2\pi\alpha m}e^{-i2\pi\alpha(m-1)} = e^{i2\pi\alpha}$. Thanks to the phase factor $\propto e^{i\mathbf{q}\cdot\mathbf{r}_g}$, a particle making a loop around a plaquette acquires a non-zero global phase factor, reflecting the non-zero "magnetic flux" through the cell. However, for the adjacent plaquette, the path (also with clockwise orientation) $(2n+1, m-1)_e \to (2n+1, m)_e \to (2n+2, m)_g \to (2n+2, m-1)_g \to (2n+1, m-1)_e$ leads to a phase factor $e^{-i2\pi\alpha}$ opposite to the previous one. One then achieves in this way a *staggered* magnetic field, with a phase per plaquette $\pm 2\pi\alpha$ constant on a given column and changing sign from one column to the next (Fig. 2b).

The case $\alpha = \frac{1}{2}$ is peculiar, since in this case a staggered or a uniform flux both correspond to a tunneling phase $e^{\pm i2\pi\alpha m} = (-1)^m$ alternating between adjacent links depending on the parity of m. The Hamiltonian remains periodic, with a unit cell $d_x \times 2d_y$ and two sites per unit cell. The energy spectrum is given by

$$E(k_x, k_y) = \pm 2J \sqrt{\cos^2(k_x d_x) + \cos^2(k_y d_y)},$$
(4)

where the Bloch vector (k_x, k_y) sits in the first Brillouin zone $] - \pi/d_x, \pi/d_x] \times] - \pi/2d_y, \pi/2d_y]$. We note that this dispersion relation gives rise to two 'Dirac points" for $(k_x, k_y) = (\pm \pi/2d_x, \pi/2d_y)$ around which the dispersion relation is linear [13, 48] (see also [49, 50, 51, 52, 53] for discussions of the Dirac points occurring in different settings, such as hexagonal lattices or non-Abelian gauge fields). The physical consequences of the existence of these Dirac points are similar to those found in the case of Graphene [33]. However, their topological robustness [54] might be affected by small deviations from $\alpha = 1/2$ that break the two-site periodicity.

For $\alpha \neq \frac{1}{2}$, the staggered value of the phase per plaquette leads to a Hamiltonian that is different from (1), and which, in fact, does not exhibit any structure reminiscent of Hofstader's butterfly [55]. This can be linked to a general argument due to Haldane [56], emphasizing that breaking time-reversal invariance symmetry is the key factor to generate systems with properties similar to (integer) quantum Hall phases. The situation considered up to this point, where the same laser beam drives all $g \rightarrow e$ transitions, is invariant with respect to time-reversal. We describe in the next section a mean to break this invariance and achieve a flux with a constant sign on all plaquettes.

4. State-dependent superlattice: Harper Hamiltonian for arbitrary α

4.1. Flux rectification

To ensure an identical phase $2\pi\alpha$ per plaquette, instead of the staggered values $\pm 2\pi\alpha$, we consider a situation where the on-site energies are modulated spatially along x with

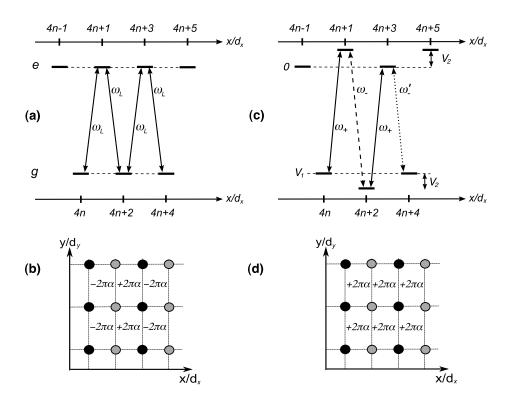


Figure 2. Laser schemes for realizing staggered (\mathbf{a}, \mathbf{b}) and uniform (\mathbf{c}, \mathbf{d}) magnetic fields. (a): The figure shows the different on-site energies along x, in the case of a simple-period lattice. All transition frequencies are degenerate, so that a single laser beam at frequency ω_L is sufficient to couple all sites across the lattice. (b): Staggered effective magnetic field for a single coupling laser propagating along y with degenerate transition frequencies as shown in (a). (c): In a configuration where an additional, doubly-periodic shift of the on-site energies is introduced, the degeneracy between the transition frequencies is lifted. (d): With several dedicated laser beams $(\omega_+ \text{ propagating along } y, \omega_- \text{ and } \omega'_- \text{ propagating along } -y)$, one obtains a "rectified" uniform magnetic field.

a period equal to twice the lattice spacing, as depicted in Fig. 2c (the y lattice remains identical for both states and is ignored in the following). Assume that the on-site energies are modulated according to

$$E_g - V_1$$
, for $x/d_x = 4n$,
 $E_e + V_2$, for $x/d_x = 4n + 1$,
 $E_g - V_1 - V_2$, for $x/d_x = 4n + 2$,
 E_e , for $x/d_x = 4n + 3$.

Here the E_{α} ($\alpha = e, g$) denote the internal energies in free space, where V_1 is the amplitude of the fundamental lattice with period d_x and where $V_2 \ll V_1$ is the amplitude of the modulation with period $2d_x$. In this potential landscape, the resonance frequencies for transitions linking neighboring sites become non-degenerate (Fig. 2c),

 $\omega_{+} = \omega_{0} + (V_{1} + V_{2})/\hbar \quad \text{for } |g; 4n, m\rangle \rightarrow |e; 4n + 1, m\rangle,$

Gauge fields for ultracold atoms in optical superlattices

$$\begin{split} \omega_{-} &= \omega_{0} + (V_{1} + 2V_{2})/\hbar \quad \text{for} \quad |e; 4n + 1, m\rangle \rightarrow |g; 4n + 2, m\rangle, \\ \omega_{+} &= \omega_{0} + (V_{1} + V_{2})/\hbar \quad \text{for} \quad |g; 4n + 2, m\rangle \rightarrow |e; 4n + 3, m\rangle, \\ \omega'_{-} &= \omega_{0} + V_{1}/\hbar \quad \text{for} \quad |e; 4n + 3, m\rangle \rightarrow |g; 4n + 4, m\rangle, \end{split}$$

with $\hbar\omega_0 = E_e - E_g$.

To the state-dependent lattice, one thus applies three coupling lasers propagating along y with frequencies ω_+ , ω_- and ω'_- . The laser at frequency ω_+ is chosen with a wavevector \mathbf{k}_L , and the lasers at frequencies ω_- and ω'_- with the opposite wavevector $-\mathbf{k}_L$. The alternance of the wavevectors compensates the alternance of the plaquette phases, thereby "rectifying" the staggered flux obtained in a single-frequency configuration. If we neglect off-resonant transitions, an analysis similar to that made in the previous section confirms that each plaquette now acquires the same phase factor $e^{i2\pi\alpha}$, and that the system is indeed described by the Harper Hamiltonian (1).

4.2. Optical superlattice

To realize such a modulation in practice, we propose to superimpose along the x direction an additional lattice potential with a double spatial period $2\lambda_{\rm am}$, which can be written as $V''(x) = V_{g/e} \cos(\pi x/4d_x + \varphi)^2$, where φ is the relative phase between the fundamental and double period lattices. Such superlattice potentials have been demonstrated experimentally for quantum gases [25, 26]. This potential can be realized in practice by adding a second laser with frequency $c/2\lambda_{\rm am}$ phase locked to the fundamental lattice to control the relative phase φ [26]. The amplitudes $V_{g/e}$ depend on the internal state and are fixed by the initial choice of wavelength for the fundamental lattice. The analysis in Section 4.1 above (where $V_g = V_e$) can be generalized straightforwardly to this less symmetric potential, with four non-degenerate transition frequencies in the general case. Moreover, it is possible to reduce the number of required laser frequencies to three by using a particular value of the relative phase φ that reproduces exactly the scheme described previously, with $V_2 = V_e \cos \varphi - V_g \sin \varphi \parallel$.

4.3. Conditions of validity

We now discuss the domain of validity of our model.

- First, as in the previous sections, we demand that laser-assisted tunneling dominates over regular tunneling without change in internal state. For a superlattice potential in the tight-binding regime, regular tunneling is suppressed when $V_2 \ge E_{\rm R}$, since $J_{gg}^{(x)}, J_{ee}^{(x)} \ll E_{\rm R}$.
- Second, the ratio $\hbar\Omega/V_2$, with Ω the Rabi frequency characterizing the atom-laser coupling, must remain small to neglect off-resonant transitions and describe the

|| Practically, the fluctuations $\delta\varphi$ of φ must be small enough to ensure that fluctuations of V_2 remain much smaller than the width of the g-e resonance, set by the Rabi frequency Ω , or $\delta\varphi \ll \hbar\Omega/V_2 \lesssim 0.1$. This is well within present technological capabilities.

system by an effective Harper model [8]. In practice, one can use a conservative value $\hbar\Omega = V_2/10$.

• Finally, the modulation V_2 must be small enough to avoid excitations to higher-lying Bloch bands by one of the coupling lasers. A reasonable choice is $V_2 = \Delta/3$, where Δ is the energy gap between the ground and first excited bands for $V_2 = 0$. This guarantees that transitions mixing different bands are detuned by at least $\Delta/3$. For example, if we focus on the $|e; 4n + 3, m\rangle \rightarrow |g; 4n + 4, m\rangle$ transition, transitions linking the ground and first excited bands occur at frequencies $\omega'_{-} \pm \Delta/\hbar$. One can check that the detunings for the different coupling lasers are $|V_2 \pm \Delta|, |2V_2 \pm \Delta|, \Delta$, which are indeed $\geq \Delta/3$ for the choice $V_2 = \Delta/3$.

We note that in the tight-binding regime, Δ is notably larger than $E_{\rm R}$, which allows one to fulfill simultaneously all these conditions while maintaining a substantial value for $J_{eg}^{(x)}$. We summarize our considerations in Table 1, where we give typical values for lattice parameters and laser-assisted tunneling matrix elements in the superlattice configuration. We note that the values for $J_{eg}^{(x)}$ remain sizeable, being on the same order as the tunnel energies $J_{gg}^{(x)}$ in the g sublattice ($\hbar\Omega = V_2 = 0$) at moderate depths (~ 10 $E_{\rm R}$).

Depth	Energy gap	Laser-assisted
$V_1/E_{\rm R}$	$\Delta/E_{\rm R}$	tunneling $J_{eg}^{(x)}/E_{\rm R}$
10	4.7	16×10^{-3}
20	7.8	13×10^{-3}
30	9.8	9×10^{-3}

Table 1. Characteristic tunnel energies (along the x axis) achievable for realistic experimental parameters in the superlattice configuration. Here J_{eg} denotes the laser-assisted coupling from one sublattice to the other. We used a Rabi frequency $\hbar\Omega = V_2/10 = \Delta/30$ (see text).

4.4. Comparison with the Jaksch-Zoller proposal

The scheme as described in this paper is inspired by the earlier proposal by Jaksch and Zoller [8]. That proposal was designed for alkali atoms in spin-dependent optical lattices. In this context, g and e denoted two different hyperfine states in the ground state manifold, and the spin-dependent optical potential was obtained by exploiting the vector light-shift arising in a laser field with suitable polarization (see [57, 58], for example).

The first difference between our method and the JZ proposal comes from the choice of two-electron atoms, versus "one-electron" alkalis. To obtain a useful spin-dependent lattice for akalis demands in practice to tune the lattice laser between the D_1 and D_2 lines, relatively close to resonance. For light alkalis, such as ⁶Li or ⁴⁰K, the fine splitting between the D_1 and D_2 transitions is rather small (less than 1 nm), and spontaneous emission rates are too large to maintain the cloud in the nK regime. The most practical candidate seems to be ⁸⁷Rb, which has only stable bosonic isotopes and would probably still suffer from spurious spontaneous emission due to the coupling (Raman) lasers or from the lattice lasers. The choice of Yb removes all these drawbacks, by using only far-off resonant lasers and a dissipation-free coupling transition, and by allowing to study bosonic and fermionic systems in the same setup.

The use of a superlattice to ensure the same flux for all plaquettes constitutes the second main difference of our proposal with respect to JZ's proposal. There, a strong "tilting" potential independent of the internal state was introduced in order to distinguish $|g; 2n, m\rangle \rightarrow |e; 2n \pm 1, m\rangle$. Although this could be done in principle using a large static electric field or the light shift from an intense far-off resonant laser beam, it turns out to be rather challenging from an experimental point of view¶. In addition, this tilting potential has to be almost perfectly linear over the extent of the cloud. Otherwise, the various transition frequencies would depend on space, spoiling the flux uniformity and the scalability of the method. We believe that the use of a superlattice optical potential will be a more flexible and more reliable tool that can be readily implemented experimentally.

5. Role of an external trap potential

We now discuss the properties of a system of non-interacting particles described by Eq. (1) in order to identify observable consequences of the laser-induced gauge potential. For a uniform system without trapping potential, and for $\alpha = 0$, the model reduces to a standard tight-binding Hamiltonian. The spectrum consists in an allowed energy band of width 8J centered at zero energy. For the uniform Harper model, without trapping potential but with $\alpha = p/q \neq 0$ (p and q are integers), the initial Bloch band splits into q magnetic sub-bands separated by well-defined energy gaps. This results in q distinct peaks in the density of state (DoS-see Fig. 3a and b). In a practical experiment, an additional trapping potential is inevitably present in addition to the optical lattice. Hence the physical system is both finite and inhomogeneous. This can strongly affect the properties of the uniform Harper model given in Eq. 1, but also provide novel experimental signatures, as we discuss in this section.

5.1. Density of states in presence of an external trap

We consider here the Harper model in Eq. (1) with an additional isotropic trapping potential $V_{\text{trap}} = \kappa (r/d)^2$. Let us recall that, with $\alpha = 0$, one finds a quasi-continuum

[¶] The Stark shift from the electric field is proportional to $\alpha |E|^2$, with α the static polarizability. Using a configuration where the cloud is offset from the center of the electrodes creating the field, one can create a linear potential of the form $\eta x/d_x$, with $\eta \sim \alpha U^2 d_x/D$ with D the distance between the electrodes and with U the applied electrostatic potential difference. For ⁸⁷Rb and $D \sim 1$ cm, we find that a site-to-site energy offset on the order of the energy gap Δ , $\eta \sim \Delta/3 \sim 10$ kHz requires $U \sim 50$ kV, which is rather challenging to produce.

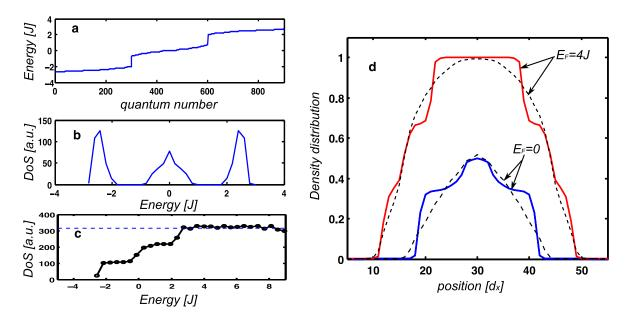


Figure 3. (a): Energy spectrum and (b): density of states (DoS) for the uniform model and $\alpha = 1/3$. (c): density of states for the trapped model with $\alpha = 1/3$ and confinement strength $\kappa/J = 0.01$. The dashed line shows the expected density of states for $E \gg J$, irrespective of α . (d) Density profile for non-interacting fermions in a harmonic trap with $\kappa/J = 0.01$, for a flux $\alpha = 1/3$ (solid lines) and Fermi energies $E_{\rm F} = 0$ (half-filled band) and 4J (filled band). The density profiles for $\alpha = 0$ (dashed lines) are also shown for comparison. The calculation was performed on a 63×63 space grid.

of allowed states in the combined lattice plus external trap, in striking contrast with the uniform case [59]. States with energy lower than 4J are qualitatively similar to the Bloch eigenstates of the uniform problem. These states are approximately contained in a disk of radius $R_{\text{eff}} \sim \sqrt{J/\kappa}$. States with higher energy (which corresponds to the bandgap of the uniform system) are well-localized states offset from the cloud center [60], with an energy mostly determined by the local potential energy near the turning point. In two dimensions, the density of states saturates at an asymptotic value of π/κ .

We now address the case with $\alpha = p/q \neq 0$. The finiteness of the central region where tunneling is significant limits the relevant values of q to $q < q_{\text{max}} = R_{\text{eff}}/d$. We consider here the case $\alpha = 1/3$ for concreteness. Solving the full model numerically, we find that the trapping potential has a dominant effect on the DoS and little remains of the initial peak structure (compare Fig. 3b and Fig. 3c). This indicates that global observables (such as thermodynamic quantities) will not be very sensitive to the presence of the gauge potential. We can understand this behavior from a semiclassical argument. Indeed, in a local density approximation, the density of states in a generic power-law potential $\kappa(r/d)^{\gamma}$ can be approximated as

$$\rho_{\rm trap}(E) = \sum_{n} \int \frac{d^{(2)} \mathbf{r} d^{(2)} \mathbf{k}}{(2\pi)^2} \delta\left(E - \epsilon_n(\mathbf{k}) - \kappa \left(\frac{r}{d}\right)^{\gamma}\right)$$
(5)

where $\epsilon_n(\mathbf{k}) = 4J\chi_n(\mathbf{k})$ is the relation dispersion for the *n*th magnetic sub-band of the untrapped system. This can be simplified into

$$\rho_{\rm trap}(E) = \frac{(4J)^{1-\frac{\gamma}{2}}}{\gamma\kappa} \sum_{n} \int_{\frac{E}{4J} > \chi_n(\mathbf{k})} \frac{d^{(2)}\mathbf{k}}{S_{\rm BZ}} \left(\frac{E}{4J} - \chi_n(\mathbf{k})\right)^{2-\gamma}.$$
 (6)

Here $S_{\rm BZ} = (2\pi/d)^2$ is the surface of the Brillouin zone. For a harmonic potential $(\gamma = 2)$, the dependance on the reduced dispersion function χ is mild since it only arises from the upper bound of the integral: the peculiarities of the spectrum are essentially washed out by the spatial integration. This can be improved by using a steeper trap with $\gamma > 2$, e.g. a quartic potential as demonstrated in [6].

5.2. Spatial distribution for non-interacting fermions

In the case of non-interacting fermions in a gauge potential, a more sensitive observable is given by the particle density [22], assuming it can be measured *in situ*. Indeed, still within a semiclassical approximation, the spatial density can be written as

$$n(\mathbf{r}) = \sum_{n} \int \frac{d^{(2)}\mathbf{k}}{(2\pi)^2} f_{\rm FD} \left[\epsilon_n(\mathbf{k}) + V_{\rm trap}(r) - E_{\rm F}\right],$$

with $f_{\rm FD}$ the Fermi-Dirac distribution at T = 0 and $E_{\rm F}$ the Fermi energy. We rewrite this as

$$n(\mathbf{r}) = \sum_{n} \int \frac{d^{(2)}\mathbf{k}}{(2\pi)^2} \int_{-4J}^{\infty} dE \ f_{\rm FD} \left[V_{\rm trap} + E - E_{\rm F} \right] \ \delta \left[\epsilon_n(\mathbf{k}) - E \right]$$
$$= \int_{-4J}^{\infty} dE' f_{\rm FD} \left[V_{\rm trap} + E' - E_{\rm F} \right] \ \rho_{\rm hom} \left[E' \right], \tag{7}$$

where

$$\rho_{\text{hom}}[E] = \sum_{n} \int \frac{d^{(2)}\mathbf{k}}{(2\pi)^2} \,\delta\left[\epsilon_n(\mathbf{k}) - E\right] \tag{8}$$

is the density of state for the *homogeneous* system. For low enough temperatures, the clustering of energy levels in subbands in presence of a gauge potential will result in well-defined plateaux in the spatial density of the trapped cloud. These plateaux correspond to "band-insulating" regions, similar to that appearing for other incompressible systems in traps such as Mott insulators [61, 62]. We have verified this fact in our numerical calculations, as shown in Fig. 3d. We conclude that the in-trap density profile will provide a clear signature of the gauge potential in the case of fermionic atoms.

5.3. Momentum distribution for non-interacting bosons

With non-interacting bosons, such a signature will be absent, as the atoms will condense into the lowest single-particle states (for the purpose of this paper, we do not consider interactions). However, signatures of the gauge potential will appear in reciprocal momentum space, which can be probed using standard time-of-flight imaging. The dephasing term $e^{i2\pi\alpha m}$ generates quasi-momentum components at the various harmonics

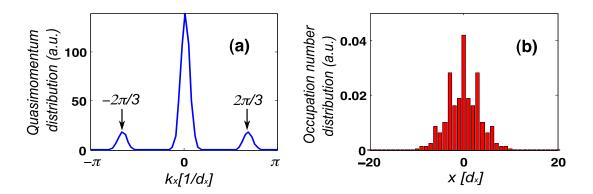


Figure 4. Typical momentum (a) and spatial (b) distributions in the ground state for non-interacting bosons and a flux $\alpha = 1/3$. The presence of a gauge potential reveals itself in momentum components at $\pm 2\pi/3d$ in the former plot, and in the fine structures with period 3d in the latter. The confinement strength is $\kappa/J = 0.005$.

of the fundamental period $2\pi\alpha$. As a result, clear satellite peaks can be observed in the momentum distribution (see Fig. 4a), which will provide a direct experimental signature for bosonic species. We note in addition that the density distributions corresponding to these eigenstates shows periodic structures with period q (see Fig. 4b), although this signature appears on a much finer scale than in the fermionic case (thus being more difficult to observe).

6. Conclusion and perspectives

In this article, we have discussed how to implement Abelian artificial gauge potentials for Yb (or alkaline-earth) atoms, a scheme valid for bosons and fermions alike. In contrast to the bosonic isotopes with zero total spin, fermionic isotopes have nuclear spin. This potentially enables to simulate non-Abelian gauge fields, along the lines proposed by Osterloh *et al.* [34]. Let us focus for concreteness on the 171 Yb isotope, with nuclear spin $I = \frac{1}{2}$. In the presence of a moderate magnetic field of a few tens of Gauss, the degeneracy of the $m_I = \pm \frac{1}{2}$ states within the *e* and *g* manifolds are lifted, giving in general four different internal transitions, $\pm \frac{1}{2} \rightarrow \pm \frac{1}{2}$ and $\pm \frac{1}{2} \rightarrow \pm \frac{1}{2}$, with different frequencies. At the expense of using more laser frequencies and state-dependent lattices along both x and y directions, one can then arrange for the lasers to imprint different phases depending on the internal state or generate arbitrary rotations in internal space. As shown in [34], a straightforward generalization of the Abelian scheme then allows to engineer non-Abelian gauge potentials. Instead of a simple phase, hopping from sublattice q to e then corresponds to a rotation in internal space generated by noncommuting matrices. Combined with interatomic interactions, an entirely new class of superfluid or strongly correlated systems becomes accessible with ultracold atoms [34, 53, 63, 64, 65]. In a wider context, this technique can be used to emulate spin-orbit coupling, similar to the Rashba interaction $\propto \hat{\sigma}_x \cdot k_y - \hat{\sigma}_y \cdot k_x$ in planar semiconductors, or for the study of strongly interacting, ultracold fermionic matter in a non-Abelian

background field, possibly relevant to high-energy physics.

We wish to thank the members of the "Bose-Einstein condensates" and "Fermi gases" group at LKB, G. Montambaux and G. Juzeliunas for helpful discussions, and A. Derevianko for a useful correspondence. This work was supported by ANR (Grant ANR-08-BLAN-65BOFL), IFRAF, the European Union (MIDAS project), and DARPA (OLE project). Laboratoire Kastler Brossel is unité mixte de recherche (UMR) n° 8552 of the CNRS.

References

- S. M. Girvin. The quantum Hall effect: Novel excitations and broken symmetries. In A. Comtet, T. Jolicoeur, S. Ouvry, and F. David, editors, *Topological Aspects of Low Dimensional Systems*. EDP Sciences and Springer-Verlag, 1999. arXiv:cond-mat/9907002.
- [2] A. Stern. Anyons and the quantum Hall effect a pedagogical review. Annals of Physics, 323(1):204-249, 2008.
- [3] N. R. Cooper. Rapidly rotating atomic gases. Advances in Physics, 57:539, 2008.
- [4] I. Bloch, J. Dalibard, and W. Zwerger. Many-body physics with ultracold gases. *Rev. Mod. Phys.*, 80(3):885, 2008.
- [5] V. Schweikhard, I. Coddington, P. Engels, V. P. Mogendorff, and E. A. Cornell. Rapidly rotating Bose-Einstein condensates in and near the lowest Landau level. *Phys. Rev. Lett.*, 92(4):040404, 2004.
- [6] V. Bretin, S. Stock, Y. Seurin, and J. Dalibard. Fast rotation of a Bose-Einstein condensate. *Phys. Rev. Lett.*, 92(5):050403, 2004.
- [7] T.-L. Ho. Bose-Einstein condensates with large number of vortices. *Phys. Rev. Lett.*, 87(6):060403, 2001.
- [8] D. Jaksch and P. Zoller. Creation of effective magnetic fields in optical lattices: the Hofstadter butterfly for cold neutral atoms. *New Journal of Physics*, 5:56, 2003.
- [9] J. Ruostekoski, G. V. Dunne, and J. Javanainen. Particle number fractionalization of an atomic Fermi-Dirac gas in an optical lattice. *Phys. Rev. Lett.*, 88(18):180401, Apr 2002.
- [10] E. J. Mueller. Artificial electromagnetism for neutral atoms: Escher staircase and Laughlin liquids. *Phys. Rev. A*, 70(4):041603, 2004.
- [11] A. S. Sorensen, E. Demler, and M. D. Lukin. Fractional quantum Hall states of atoms in optical lattices. *Phys. Rev. Lett.*, 94(8):086803, 2005.
- [12] A. M. Dudarev, R. B. Diener, I. Carusotto, and Q. Niu. Spin-orbit coupling and berry phase with ultracold atoms in 2d optical lattices. *Phys. Rev. Lett.*, 92(15):153005, 2004.
- [13] L.-K. Lim, C. Morais Smith, and A. Hemmerich. Staggered-vortex superfluid of ultracold Bosons in an optical lattice. *Phys. Rev. Lett.*, 100(13):130402, 2008.
- [14] A. Klein and D. Jaksch. Phonon-induced artificial magnetic fields in optical lattices. Europhys. Lett., 85(1):13001, 2009.
- [15] P. G. Harper. Single band motion of conduction electrons in a uniform magnetic field. Proceedings of the Physical Society. Section A, 68(10):874–878, 1955.
- [16] D. R. Hofstadter. Energy levels and wave functions of Bloch electrons in rational and irrational magnetic fields. *Phys. Rev. B*, 14(6):2239–2249, 1976.
- [17] D. J. Thouless, M. Kohmoto, M. P. Nightingale, and M. den Nijs. Quantized Hall conductance in a two-dimensional periodic potential. *Phys. Rev. Lett.*, 49(6):405–408, 1982.
- [18] M. Kohmoto. Zero modes and the quantized Hall conductance of the two-dimensional lattice in a magnetic field. *Phys. Rev. B*, 39(16):11943–11949, 1989.
- [19] R. N. Palmer and D. Jaksch. High-field fractional quantum Hall effect in optical lattices. Phys. Rev. Lett., 96(18):180407, 2006.

- [20] R. N. Palmer, A. Klein, and D. Jaksch. Optical lattice quantum Hall effect. Phys. Rev. A, 78(1):013609, 2008.
- [21] M. Hafezi, A. S. Sorensen, E. Demler, and M. D. Lukin. Fractional quantum Hall effect in optical lattices. *Phys. Rev. A*, 76(2):023613, 2007.
- [22] R. O. Umucalilar, H. Zhai, and M. O. Oktel. Trapped Fermi gases in rotating optical lattices: Realization and detection of the topological Hofstadter insulator. *Phys. Rev. Lett.*, 100(7):070402, 2008.
- [23] M. Hafezi, A. S. Sorensen, M. D. Lukin, and E. Demler. Characterization of topological states on a lattice with Chern number. *Europhys. Lett.*, 81(1):10005, 2008.
- [24] G. Möller and N. R. Cooper. Composite fermion theory for bosonic quantum Hall states on lattices. Phys. Rev. Lett., 103(10):105303, 2009.
- [25] J. Sebby-Strabley, M. Anderlini, P. S. Jessen, and J. V. Porto. Lattice of double wells for manipulating pairs of cold atoms. *Phys. Rev. A*, 73(3):033605, 2006.
- [26] S. Folling, S. Trotzky, P. Cheinet, M. Feld, R. Saers, A. Widera, T. Muller, and I. Bloch. Direct observation of second-order atom tunnelling. *Nature*, 448(7157):1029–1032, 2007.
- [27] S. Kraft, F. Vogt, O. Appel, F. Riehle, and U. Sterr. Bose-Einstein condensation of alkaline earth atoms: ⁴⁰Ca. *Phys. Rev. Lett.*, 103(13):130401, 2009.
- [28] S. Stellmer, M. Khoon Tey, B. Huang, R. Grimm, and F. Schreck. Bose-Einstein condensation of strontium. *Phys. Rev. Lett.*, 103(20):200401, 2009.
- [29] Y. N. Martinez de Escobar, P. G. Mickelson, M. Yan, B. J. DeSalvo, S. B. Nagel, and T. C. Killian. Bose-Einstein condensation of ⁸⁴Sr. Phys. Rev. Lett., 103(20):200402, 2009.
- [30] Y. Takasu, K. Maki, K. Komori, T. Takano, K. Honda, M. Kumakura, T. Yabuzaki, and Y. Takahashi. Spin-singlet Bose-Einstein condensation of two-electron atoms. *Phys. Rev. Lett.*, 91(4):040404, 2003.
- [31] T. Fukuhara, Y. Takasu, M. Kumakura, and Y. Takahashi. Degenerate Fermi gases of Ytterbium. *Phys. Rev. Lett.*, 98(3):030401, 2007.
- [32] W. Yi, A. J. Daley, G. Pupillo, and P. Zoller. State-dependent, addressable subwavelength lattices with cold atoms. New Journal of Physics, 10(7):073015, 2008.
- [33] A. H. Castro Neto, F. Guinea, N. M. R. Peres, K. S. Novoselov, and A. K. Geim. The electronic properties of graphene. *Rev. Mod. Phys.*, 81(1):109, 2009.
- [34] K. Osterloh, M. Baig, L. Santos, P. Zoller, and M. Lewenstein. Cold atoms in non-Abelian gauge potentials: From the Hofstadter "moth" to lattice gauge theory. *Phys. Rev. Lett.*, 95(1):010403, 2005.
- [35] S. G. Porsev, A. Derevianko, and E. N. Fortson. Possibility of an optical clock using the $6^{1}S_{0} \rightarrow 6^{3}P_{0}$ transition in ^{171,173}Yb atoms held in an optical lattice. *Phys. Rev. A*, 69(2):021403, 2004.
- [36] T. Hong, C. Cramer, E. Cook, W. Nagourney, and E. N. Fortson. Observation of the ¹S₀ ³P₀ transition in atomic Ytterbium for optical clocks and qubit arrays. *Opt. Lett.*, 30(19):2644–2646, 2005.
- [37] C. W. Hoyt, Z. W. Barber, C. W. Oates, T. M. Fortier, S. A. Diddams, and L. Hollberg. Observation and absolute frequency measurements of the S₁ – P₃ optical clock transition in neutral Ytterbium. *Phys. Rev. Lett.*, 95(8):083003, 2005.
- [38] Z. W. Barber, C. W. Hoyt, C. W. Oates, L. Hollberg, A. V. Taichenachev, and V. I. Yudin. Direct excitation of the forbidden clock transition in neutral ¹⁷⁴Yb atoms confined to an optical lattice. *Phys. Rev. Lett.*, 96(8):083002, 2006.
- [39] I. Reichenbach and I. H. Deutsch. Sideband cooling while preserving coherences in the nuclear spin state in group-II-like atoms. *Phys. Rev. Lett.*, 99(12):123001, 2007.
- [40] R. Stock, N. S. Babcock, M. G. Raizen, and B. C. Sanders. Entanglement of group-II-like atoms with fast measurement for quantum information processing. *Phys. Rev. A*, 78(2):022301, 2008.
- [41] A. V. Gorshkov, A. M. Rey, A. J. Daley, M. M. Boyd, J. Ye, P. Zoller, and M. D. Lukin. Alkalineearth-metal atoms as few-qubit quantum registers. *Phys. Rev. Lett.*, 102(11):110503, 2009.

- [42] M. Sato, Y. Takahashi, and S. Fujimoto. Non-Abelian topological order in s-wave superfluids of ultracold fermionic atoms. *Phys. Rev. Lett.*, 103(2):020401, 2009.
- [43] A. V. Gorshkov, M. Hermele, V. Gurarie, C. Xu, P. S. Julienne, J. Ye, P. Zoller, E. Demler, M. D. Lukin, and A. M. Rey. Two-orbital SU(N) magnetism with ultracold alkaline-earth atoms. arXiv:0905.2610, 2009.
- [44] Z. Barber. Ytterbium Optical Lattice Clock. PhD thesis, University of Colorado, 2007.
- [45] J. Ye, H. J. Kimble, and H. Katori. Quantum state engineering and precision metrology using state-insensitive light traps. *Science*, 320(5884):1734–1738, 2008.
- [46] V. A. Dzuba and A. Derevianko. Dynamic polarizabilities and related properties of clock states of Ytterbium atom. arXiv:0908.2278v1, 2009.
- [47] J. P.Gordon, and A. Ashkin. Motion of atoms in a radiation trap. Phys. Rev. A, 21(5):1606–1617, 1980.
- [48] J.-M. Hou, W.-X. Yang, and X.-J. Liu. Massless Dirac fermions in a square optical lattice. Phys. Rev. A, 79(4):043621, 2009.
- [49] E. Zhao and A. Paramekanti. BCS-BEC crossover on the two-dimensional honeycomb lattice. *Phys. Rev. Lett.*, 97(23):230404, 2006.
- [50] S.-L. Zhu, B. Wang, and L.-M. Duan. Simulation and detection of Dirac fermions with cold atoms in an optical lattice. *Phys. Rev. Lett.*, 98(26):260402, 2007.
- [51] C. Wu and S. Das Sarma. $p^{x,y}$ -orbital counterpart of graphene: Cold atoms in the honeycomb optical lattice. *Phys. Rev. B*, 77(23):235107, 2008.
- [52] K. Loon Lee, B. Grémaud, R. Han, B.-G. Englert, and C. Miniatura. Ultracold fermions in a graphene-type optical lattice. *Phys. Rev. A*, 80(4):043411, 2009.
- [53] N. Goldman, A. Kubasiak, A. Bermudez, P. Gaspard, M. Lewenstein, and M. A. Martin-Delgado. Non-Abelian optical lattices: Anomalous quantum Hall effect and Dirac fermions. *Phys. Rev. Lett.*, 103(3):035301, 2009.
- [54] G. Montambaux, F. Piéchon, J.-N. Fuchs, and M. O. Goerbig. Merging of Dirac points in a two-dimensional crystal. *Phys. Rev. B*, 80(15):153412, 2009.
- [55] Y.-F. Wang and C.-D. Gong. Hofstadter butterflies in macroscopic time-reversal invariant systems: Tight-binding electrons under $n\sqrt{2} \times n\sqrt{2}$ staggered magnetic fields. *Phys. Rev. B*, 74(19):193301, 2006.
- [56] F. D. M. Haldane. Model for a quantum Hall effect without Landau levels: Condensed-matter realization of the "parity anomaly". *Phys. Rev. Lett.*, 61(18):2015–2018, 1988.
- [57] C. Cohen-Tannoudji and J. Dupont-Roc. Experimental study of Zeeman light shifts in weak magnetic fields. *Phys. Rev. A*, 5(2):968–984, 1972.
- [58] O. Mandel, M. Greiner, A. Widera, T. Rom, T. W. Hänsch, and I. Bloch. Coherent transport of neutral atoms in spin-dependent optical lattice potentials. *Phys. Rev. Lett.*, 91(1):010407, 2003.
- [59] C. Hooley and J. Quintanilla. Single-atom density of states of an optical lattice. Phys. Rev. Lett., 93(8):080404, 2004.
- [60] H. Ott, E. de Mirandes, F. Ferlaino, G. Roati, V. Türck, G. Modugno, and M. Inguscio. Radio frequency selective addressing of localized atoms in a periodic potential. *Phys. Rev. Lett.*, 93(12):120407, 2004.
- [61] S. Folling, A.Widera, T. Muller, F. Gerbier, and I. Bloch. Formation of spatial shell structure in the superfluid to Mott insulator transition. *Phys. Rev. Lett.*, 97(6):060403, 2006.
- [62] G. K. Campbell, J. Mun, M. Boyd, P. Medley, A. E. Leanhardt, L. G. Marcassa, D. E. Pritchard, and W. Ketterle. Imaging the Mott Insulator Shells by Using Atomic Clock Shifts. *Science*, 313(5787):649–652, 2006.
- [63] N. Goldman. Spatial patterns in optical lattices submitted to gauge potentials. Europhys. Lett., 80(2):20001, 2007.
- [64] I. I. Satija, D. C. Dakin, J. Y. Vaishnav, and C. W. Clark. Physics of a two-dimensional electron gas with cold atoms in non-Abelian gauge potentials. *Phys. Rev. A*, 77(4):043410, 2008.
- [65] N. Goldman, A. Kubasiak, P. Gaspard, and M. Lewenstein. Ultracold atomic gases in non-Abelian

gauge potentials: The case of constant Wilson loop. Phys. Rev. A, 79(2):023624, 2009.