## Frustration induced plateaux in S 1=2 H eisenberg spin ladders

Frederic M ichaud,<sup>1</sup> Tom m aso C oletta,<sup>1</sup> Salvatore R.M anm ana,<sup>1</sup> Jean-D avid P icon,<sup>1</sup> and Frederic M ila<sup>1</sup>

<sup>1</sup>Institute for Theoretical Physics, EPF Lausanne, CH-1015 Lausanne, Switzerland

(Dated: April 1, 2024)

We study the T = 0 m agnetization of frustrated two-leg spin ladders with arbitrary value of the spin S. In the strong rung limit, we use degenerate perturbation theory to prove that frustration leads to m agnetization plateaux at fractional values of the m agnetization for all spins S, and to determ ine the critical ratios of parallel to diagonal inter-rung couplings for the appearance of these plateaux. These ratios depend both on the plateau and on the spin. To con m these results, and to investigate the properties of these ladders away from the strong coupling limit, we have perform ed extensive density m atrix renorm alization group (DMRG) calculations for S 2. For large enough inter-rung couplings, all plateaux simply disappear, leading to a m agnetization curve typical of integer-spin chains in a m agnetic edd. The interm ediate region turns out to be surprisingly rich how ever, with, upon increasing the inter-rung couplings, the developm ent of m agnetization jumps and, in som e cases, the appearance of one or m ore phase transitions inside a given plateau.

PACS num bers: 75.10 Jm, 75.10 Pq, 75.40 Mg, 75.30 Kz

### I. IN TRODUCTION

#### A. M otivation

Q uantum magnets in high magnetic elds possess a rich variety of physical phenom ena ranging from the existence of fractionalm agnetization plateau<sup>1,2</sup> or the Bose-E instein condensation of magnons<sup>3</sup> to the possible existence of the spin-equivalent of a supersolid phase.<sup>4,5,6,7,8</sup> O f particular interest in this context are spin ladder system s.<sup>9</sup> From the theoretical point of view, they constitute an interesting and non trivial step from 1D to 2D. Severalm aterials are known to realize spin-ladders. M ost of these system s have spin S = 1=2, but recently system s which are modeled by higher spins have been found. A n exam ple for this is B IP-TENO, which is considered to be a frustrated S = 1 spin ladder.<sup>10</sup>

In this paper, we consider general two-leg ladders with arbitrary values of the spin S. We pay particular attention to the behavior in the strong-rung lim it which is amenable to an e ective description in terms of perturbation theory. Starting from this lim it, we investigate the e ect of frustrating interactions, in particular the appearance of additional fractionalm agnetization plateaux, which have already been shown to exist in several frustrated quasi-1D systems such as spin-1/2 ladders,<sup>11,12</sup> spin-1/2 tubes,<sup>13</sup> spin-1/2 chains with nearest and nextnearest neighbor exchange<sup>14</sup> and their generalization to arbitrary values of S<sup>15</sup> as well as som e m odels of spin-1 ladders.<sup>16,20</sup> In a combined analysis using perturbative m ethods and the density m atrix renorm alization group (DMRG), we make exact predictions for the existence, the position and the sizes of these frustration induced plateaux in the strong rung lim it. We then extend the analysis beyond the strong rung lim it and identify an intermediate regime in which additional features, i.e., jum ps in the magnetization curves and phase transitions inside the plateaux, are realized and compare to recent ndings for particular values of the interactions.

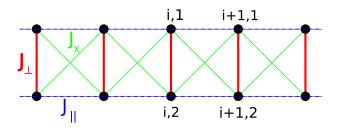


FIG.1: (color online) G raphical representation of the ladder m odel, Eq. (1).

Note that, since we are considering large values of the spin, one may wonder whether a sem i-classical approach would be applicable. For the triangular lattice, the 1/3 plateau has indeed been shown to be an essentially classical phase of the up-up-down type stabilized in a eld range by thermal uctuations or by quantum uctuations treated at the level of linear spin wave theory,<sup>17</sup> and this approach has been extended to a number of other plateaux.<sup>18</sup> W e believe how ever that such an approach cannot account form ost of the plateaux reported here for two reasons. First of all, the results depend crucially on the value of the spin (S=1, 3/2 or 2). Besides, and more importantly, most plateaux are 'quantum' in the term inology of Hida and A eck.<sup>19</sup> They correspond to phases that have no classical counterpart with up and down spins, and a sem i-classical approximation in terms of uctuations around a classical state is clearly inapplicable.

#### B. M odeland M ethods

W e study ladder system s with frustrating interactions between the rungs depicted in Fig. 1 and described by the H am iltonian

$$H = J_{?} \qquad S_{i;1} \qquad S_{i;2} \qquad H \qquad (S_{i;1}^{z} + S_{i;2}^{z}) + J_{k} \qquad (S_{i;1} \qquad S_{i+1;1} + S_{i;2} \qquad S_{i+1;2}) + J \qquad (S_{i+1;1} \qquad S_{i;2} + S_{i;1} \qquad S_{i+1;2})$$
(1)

Here, the S<sub>i</sub>; are spin operators acting on the sites positioned on rung i= 1;:::;N and leg = 1;2. J<sub>?</sub>, J<sub>k</sub> and J denote the rung coupling, the inter-rung parallel coupling and the frustrating diagonal interaction, respectively, as sketched in Fig. 1, and H is the magnetic edd. In the following, we allow the spins to be of arbitrary magnitude S and we choose ~ = 1. In addition, we work in units of the energy where J<sub>?</sub> 1.

Throughout the paper, the results will be discussed in terms of the magnetization per rung de ned by:

$$M = \frac{1}{N_{rung}} \sum_{i}^{X} hS_{i;1}^{z} + S_{i;2}^{z}i$$
(2)

where N  $_{\rm rung}$  is the number of rungs. This magnetization varies between 0 and 2S, and for isolated dimers and at zero temperature, it is a stepwise function of the magnetic eld and takes the integer values 0;1;:::;2S.

If  $J_2$ ,  $J_k + J$ , the behavior of the ladder is governed by the physics of single dimers and at nite eldsm agnetization plateaux at 0;1;:::;2S will appear. In the follow ing, we will refer to these plateaux as integer plateaux. How ever, the inter-rung coupling will induce uctuations between the dimers and in particular the competition between  $J_k$  and J will lead to new features. If the interactions between the rungs are not too strong, these can be captured by an elective model which can be derived using degenerate perturbation theory. This elective model in the present case is an anisotropic  $S = 1=2 \times X \times Z$ -chain. It can be solved exactly using the Bethe ansatz, leading to exact predictions on the positions and the sizes of possible plateaux.

The scope of the present paper is two-fold. Starting from the strong-rung limit, we discuss the ective model. In particular, we identify critical values of the magnetic eld at which in addition to the integer plateaux new, frustration induced plateaux are created. These predictions are compared to results obtained using the density matrix renormalization group (DMRG).<sup>21,22,23,24</sup> W e consider system swith open boundary conditions (OBC) with up to N = 139 rungs and perform, when necessary, 15 sweeps keeping maxin ally 1200 density matrix eigenstates. Typically, the maximum discarded weight is of the order of 10<sup>10</sup>. We extrapolate our nite-size results for the size of the various plateaux to the therm odynam ic lim it and compare them to the predictions from the e ective model for system s with spin up to S = 2. In order to estimate the error of our results after extrapolation, we com pute numerically the gap for the XXZ-chain and perform the

same extrapolation of the nite-size data as for the ladder system s. We nd that our extrapolated results for the chain agree with the Bethe ansatz up to an absolute error of the order of  $5 10^4$ . A ssum ing that the error in the extrapolation of the data for the ladder system is of a sim ilar size, it is thus possible to com pare the num erical results with a high precision to the results of the ective m odel.

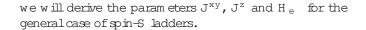
In the second part of the paper, we leave the strong rung  $\lim it$  and consider cases where  $J_k + J$ Ъ.For  $J_k + J$ J<sub>2</sub>, the system is described in terms of a single chain with e ective spin  $S_{chain} = 2S$ . Therefore, the behavior at nite elds is governed by the physics of integer spin chains. Between the strong rung lim it and the lim it of an integer spin chain, we nd a crossover region in which the plateaux disappear. In this interm ediate region where the description in term softhe e ective model is not valid any longer, we nd that the magnetization curves possess additional interesting features. In particular, jumps in the vicinity of the plateaux are observed. The size of the plateaux can become non-monotonic when increasing  $J_k + J_{k-1}$ , and it is possible to obtain phase transitions inside the plateaux as already reported in Ref. 16 for the special case  $J_k = J$ .

The paper is organized as follows. In Sec. IIA, we derive the e ective model and form ulate its predictions for the existence and the size of additional flustration induced plateaux. In Sec. IIB, we present our DMRG results for ladders with S = 1, S = 3=2 and S = 2. For the low est lying flustration induced plateaux we perform a careful nite size extrapolation and compare with the quantitative predictions of the elective model. In Sec. III, we leave the strong rung limit and consider the magnetization behavior for systems with S = 1=2 up to S = 3=2 as obtained by the DMRG calculations. In Sec. IV, we nally summarize our ndings.

# II. FRUSTRATED LADDERS IN THE STRONG RUNG LIM IT

# A. E ective m odel from degenerate perturbation theory

In this section we derive an elective 1D H am iltonian in the strong rung lim it  $J_2$   $J_k + J$  for general values of the spin S. This lim it has previously been considered in Ref. 25 for the case of non-frustrated ladders (J = 0). Here, we consider both the inter-rung couplings  $J_k$  and the frustrating interactions J asperturbations and start from isolated dimers which can be treated exactly. This problem has been treated in Ref. 11 for the case S = 1=2and in Ref. 10 for S = 1. At the critical values of the elds at which the levels of the dimers cross (cf. Fig. 2), we apply degenerate perturbation theory and derive an electivem odel for each level crossing. (Note that on each rung the degeneracy at all level crossings for the present H eisenberg H am iltonian can only be two-fold).



## 1. Mapping at the j<sup>th</sup> critical magnetic eld

In order to perform the perturbative treatment, we rewrite the H am iltonian as

$$H = H_{0} + V$$

$$H_{0} = \int_{i}^{P} J_{2} S_{i;1} S_{i;2} H_{C_{j}} \int_{i}^{P} S_{i;1}^{z} + S_{i;2}^{z}$$

$$V = J_{k} S_{i;1} S_{i+1;1} + S_{i;2} S_{i+1;2}$$
(4)
$$+ J S_{i;2} S_{i+1;1} + S_{i;1} S_{i+1;2}$$

$$(H H_{C_{j}}) \int_{i}^{P} S_{i;2}^{z} + S_{i;2}^{z}$$

Here,  $H_{C_1}$  denotes the critical eld at which the j<sup>th</sup> level crossing takes place. It is given by  $H_{C_1} = jJ_2$ with j 2 fl;::: 2Sg. At these values of the elds, the ground state of the single rung is a superposition of the states jj 1;m = j 1i and jj;m = ji where the rst num ber refers to the total spin on the rung and the second one to its projection in the z direction. Note that the ground states of H  $_{\rm 0}$  at H  $_{\rm C_{+}}$  are product states of these doubly-degenerate states on the rungs. For two adjacent interacting rungs i and i+ 1, it is therefore useful to express the perturbation operator  $V_i$  in the basis  $j_{i_{j+1}}$  with a; b 2 fjj 1; m = j 1i; j; m = jig. jai, Since the z component of the total spin is conserved under the action of V, the expectation value of the operators  $S_{i,k}$   $S_{i+1,1}$  (k; l = 1; 2) can be reduced to two non zero matrix elements: (i) the diagonal matrix elements haj hbj $_{i+1}$  S $_{ik}^{z}$  S $_{i+1;1}^{z}$  jai jbi $_{i+1}$  which can be shown to be equal to  $\frac{1}{4}$  haj hbj<sub>+1</sub> S<sup>z</sup><sub>i</sub>S<sup>z</sup><sub>i+1</sub> jai<sub>i</sub> jbi<sub>i+1</sub> independently of k and 1, where  $S_i^z = S_{i;1}^z + S_{i;2}^z$ , and (ii) the o -diagonal elements, which do not depend on k and leither and are given by

$$D_{j}(S) = \frac{1}{2} h_{j}; j_{1}h_{j} 1; j 1_{j} j_{1}\hat{O} j_{j} 1; j 1_{j} j_{j}; j_{i+1}$$
(5)

with  $\hat{O} = S_{i;1}^+ S_{i+1;1} + S_{i;1} S_{i+1;1}^+$ . A closed form can be obtained by expressing the rung eigenstates in the basis of the individual spins of the rung using C lebsch-G ordan coe cients:

$$D_{j}(S) = \frac{1}{2} X \qquad cg(m_{1};m_{2};j)cg(m_{3} \quad 1;m_{4};j \quad 1) = \frac{m_{1}+m_{2}=j}{m_{3}+m_{4}=j} = \frac{cg(m_{3};m_{4};j)cg(m_{1} \quad 1;m_{2};j \quad 1)}{\frac{S(S+1) \quad m_{1}(m_{1} \quad 1)}{S(S+1) \quad m_{3}(m_{3} \quad 1)};}$$
(6)

where  $cg(m_1;m_2;j)$  is the Clebsch-Gordan coe cient corresponding to the projection of the rung eigenstate

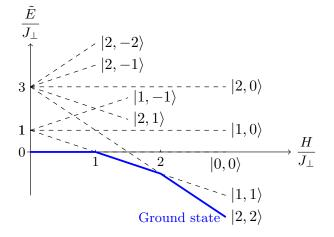


FIG.2: (color online) Level crossings of a single rung for spins S = 1. The full line denotes the ground state at di erent values of the magnetic eld with the two critical points H  $_{C_1} = J_2$  and H  $_{C_2} = 2J_2$  at which the ground state changes from singlet to triplet and from triplet to quintuplet, respectively. Note that at the critical elds the separation between the energy levels is  $J_2$ , de ning the energy scale for which a perturbation theoretical treatm ent in the strong rung lim it is expected to work.

j	$S = \frac{1}{2}$	S = 1	$S = \frac{3}{2}$	S = 2	$S = \frac{5}{2}$	:::	S
1	1=4	2=3	5=4	2	35=12		D $_{1}$ (S )
2		1=2	6=5	21=10	16=5		D $_{\rm 2}$ (S )
3			3=4	12=7	81=28		D $_3$ (S)
4				1	20=9		D 4 (S)
5					5=4		D $_{\rm 5}$ (S )

TABLE I:Num erical values of the st few coe cients D  $_{j}(S)$  up to S = 5=2 as obtained from Eq. (6).

In the strong rung lim it in the vicinity of the critical elds, the physics of the system is described by the two states whose energy levels cross, since the energy separation with higher energy levels is of the order of  $J_2$  so that their in uence can be neglected. Thus, an elective description around the level crossings is possible by a model which takes into account two degrees of freedom on each rung. This suggests to introduce a S = 1=2 spin chain. W orking out the details of the degenerate perturbation theory, one indeed nds the resulting H am iltonian to be of the form

$$H = {P \atop i} J^{xy} \left( {x \atop i} {x \atop i+1} + {y \atop i} {y \atop i+1} \right) + J^{z} {z \atop i} {z \atop i+1} + \frac{H_{e}}{2} \left( {z \atop i} + {z \atop i+1} \right); \qquad (3)$$

where the  $_{i}^{x,y;z}$  are the Pauli matrices acting at rung position i. Thus, the resulting elective model is a S = 1=2 XXZ-chain in a magnetic eld H<sub>e</sub>. In the following,

J =J <sub>k</sub>	$S = \frac{1}{2}$	S = 1	$S = \frac{3}{2}$	S = 2	$S = \frac{5}{2}$	:::		S
H <sub>C1</sub>	1=3	13=19		15=17	67=73		(8D 1 (S)	1)=(8D <sub>1</sub> (S) + 1)
H <sub>C 2</sub>		3=5	43=53	79=89	123=133		(8D <sub>2</sub> (S)	1)=(8D <sub>2</sub> (S) + 1)
Н <sub>СЗ</sub>			5=7	89=103	155=169			
H $_{\rm C}$ $_{\rm 4}$				7=9	151=169			
H <sub>C 5</sub>					9=11			
÷								:
Н <sub>сј</sub>							(8D <sub>j</sub> (S )	1)=(8D j (S) + 1)
:								:
H <sub>C<sub>2S</sub></sub>							(8D <sub>2S</sub> (S)	1)=(8D <sub>2S</sub> (S) + 1)

TABLE II: Num erical values of the critical ratios of J =  $J_k$  beyond which frustration induced plateaux appear around elds H  $_{C_j}$ .

jj;m<sub>1</sub> + m<sub>2</sub>i<sub>1</sub> onto the product state of spins composing the rung  $\beta$ ;m<sub>1</sub>i<sub>1;1</sub>  $\beta$ ;m<sub>2</sub>i<sub>1;2</sub>. m<sub>1</sub>;m<sub>2</sub>;m<sub>3</sub> and m<sub>4</sub> 2 f S;:::;Sg. The num erical values of the rst few coefcients D<sub>i</sub>(S) for S 5=2 are displayed in Tab.I

At each  $H_{c_j}$ , the mapping to the anisotropic spin  $\frac{1}{2}$  chain Eq. (3) is now achieved by introducing the pseudospin operators i acting on the states jj 1; m = j 1i and jj; m = ji as follow s:

W ith this convention, the e ective model takes on the form of an XXZ-chain in terms of these pseudo-spin operators. The param eters of this e ective H am iltonian can be expressed in terms of the original param eters of the ladder system as

$$J^{z} = \frac{1}{2} J_{k} + J$$

$$J^{xy;j}(S) = 4D_{j}(S) J_{k} J$$

$$H_{e}^{j} = 2J^{z} j \frac{1}{2} H H_{C_{j}}; (8)$$

Note that  $J^z$  does not depend on j while the other param – eters  $J^{xy}$  and H<sub>e</sub> are di erent at each H<sub>Cj</sub>. This shows that the critical behavior, in particular the appearance and the size of plateaux, will depend on the level crossing j. Note also that we expect the region of validity of the elective model to become esmaller for larger spins and higher lying plateaux since the di erence between

the center of the plateaux de ned by  $H_e^{j} = 0$  and the level crossing point  $H_{c_1}$  increases with j.

### 2. Position and size of the frustration induced plateaux

From the expressions (8), the Heisenberg point at which  $J^z = J^{xy;j}$  translates into the condition

$$\frac{J}{J_{k}}(S) = \frac{8D_{j}(S)}{8D_{j}(S) + 1}$$
(9)

As is known from the Bethe ansatz<sup>26</sup> at this point a gap opens for  $J^z > J^{xy;j}$ , leading to a plateau in the m agnetization curve of the original ladder system. Since these plateaux are only due to the existence of flustrating inter-rung interactions, we refer to them in the following as flustration induced plateaux. In Tab. II we present the critical values of the ratios  $J = J_k$  for general spin-S ladder system s at which these plateaux appear. Note that the H am iltonian is symmetric under exchange of J and  $J_k$ , so that at ratios larger than 1 another critical point is obtained at which the plateaux disappear at the inverse of the ratios given in Tab. II.

The size of these frustration induced plateaux can be determ ined by considering the analytic expression for the gap obtained from the Bethe ansatz. For convenience, we rew rite the elective model as

$$H = J^{xy;j}(S)(S_{i}^{x}S_{i+1}^{x} + S_{i}^{y}S_{i+1}^{y} + {}^{j}(S)S_{i}^{z}S_{i+1}^{z})$$
(10)

where

$$^{j}(S) = \frac{J^{z}}{J^{\times y; j}(S)} = \frac{J_{k} + J}{8D_{j}(S)(J_{k} - J)}$$
: (11)

The size of the gap for > 1 is then found to be  $(J^{xy;j}(S) = 1)^{2^6}$ 

$$() = \sinh() \frac{X^{2}}{1} \frac{(1)^{n}}{\cosh(n)}; \quad \cosh() = (12)$$

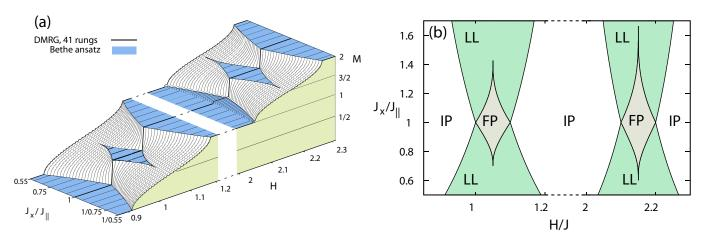


FIG.3: (color online) (a) DMRG results for the magnetization of a S = 1 ladder with N = 41 rungs in the strong rung limit as a function of  $r = J_k = J$  for  $J_k + J = 0.1$ . The solid lines delimiting the plateaux are the results obtained from the Bethe ansatz solution of the elective model (3) for the position and the size of the plateaux. (b) Phase diagram as obtained from the Bethe ansatz solution of the elective model. For  $r = J_k = J = 6$  1 the frustration induced plateaux (FP) are separated from the integer plateaux (IP) by Luttinger liquid phases (LL), while for r = 1 the plateaux are connected by jumps.

This function grows exponentially for 1, but becomes linear for ! 1. Thus, from Eq. (12) we obtain two approximate expressions for the size of the fractional plateau  $w_{frac}^{j}$ :

$$w_{\text{frac}}^{j} = J_{jj} + J \quad 16D_{j}(S) \ J_{jj} \ J$$
  
if 1, i.e.,  $J_{jj} \ J$  (13)

$$w_{\text{frac}}^{j} = 32 D_{j}(S) J \qquad J_{jj} \exp \frac{r}{\frac{1}{D_{j}(S)}} \frac{J_{+}J_{jj}}{J_{-}J_{jj}} \qquad 8$$
  
if 1, i.e.,  $J = J_{jj} = r_{e};$  (14)

where we denote by  $r_c$  the critical value of  $J = J_k$  at which the plateau opens.

Note that if () > 0, the plateau opens at the value of H given by  $H_e = 0$  in both directions when increasing and when decreasing H. Thus, the size of the plateau is given by twice the size of the gap in the e ective m odel, which has already been taken into account in the above expressions. In addition, from the e ective m odel using the Bethe ansatz it is possible to deduce the range over which the m agnetization grows until it reaches the next integer plateau. Thus, it is possible to obtain expressions for the size of the integer plateaux. We nd

$$w_{int}^{j;j+1} = J_{?} \quad 4 J_{k} \quad J \quad (D_{j}(S) + D_{j+1}(S)) \quad (15)$$

For the special case  $J = J_k$  the size of the integer plateau is always  $J_i$ , as expected from isolated dimers. The same considerations lead to expressions for the critical elds delimiting the magnetization curves between two integer plateaux. We obtain

$$H_{c_{low}} = J_{?} \quad 4D_{j}(S) J_{k} J$$
 (16)

$$H_{C_{high}} = 2S J_{?} J_{k} J 4D_{j}(S) J_{k} J (17)$$

F inally, we would like to mention that the prediction for both the integer as well as the fractional plateaux is in full agreement with general considerations for quantum many-body systems which state that a nite excitation gap (and therefore a plateau) is only possible if n (S m) = integer, where n is the periodicity of the ground state and m the average magnetization per spin.<sup>27,28</sup> In the following section we will compare these predictions from the elective model to the results of our DMRG calculations.

# B. Frustration induced plateaux for S = 1, S = 3=2 and S = 2 $\,$

In this section we present our DMRG results for ladder system s with 1 S 2 as a function of  $J = J_k$ keeping J +  $J_k = 0.1$ , which we expect to be su ciently small for the systems to be in the strong rung limit. In Fig. 3 (a) we show our results for a nite system with N = 41 rungs for S = 1. For small values of  $r = J = J_k$ , the behavior is characterized by a very large plateau at M = 1 and a Luttinger liquid (LL) before and after this plateau. For r 1, how ever, two new plateaux appear, one at M = 1=2 and the other one at M = 3=2. These are the frustration induced plateaux predicted by the e ective model. For a comparison of the predictions in the therm odynam ic lim it for the size and position of these additional plateaux with the nitesize DMRG results we have included the boundaries of the plateaux as obtained from Bethe ansatz. Although the system is rather small, the comparison is excellent. However, due to the exponentially slow opening of the plateaux at the critical elds it is very di cult to estim ate the critical points in this com parison. W e w ill com e back later to this point and present a detailed com par-

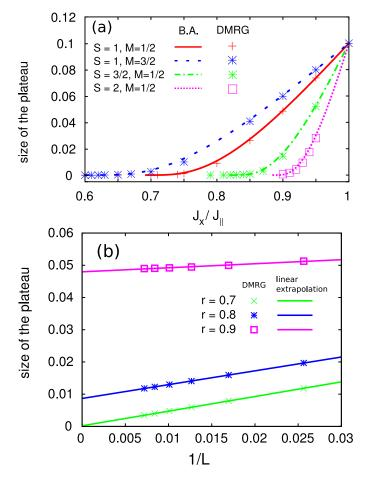


FIG. 4: (color online) (a) Size of some frustration induced plateaux for di erent values of S. The lines correspond to the Bethe ansatz result for the elective model and the data points are the results of nite size extrapolations of DMRG results. We estimate the error of the extrapolation to be of the order of the symbol size or smaller, see text. (b) Examples of our nite size extrapolation for some selected values of the parameters. A s can be seen, a linear extrapolation is applicable for these system s.

ison after nite size scaling of the numerical results. In Fig. 3(b) we present the magnetic phase diagram as obtained from Bethe ansatz. Two remarks are in order. First, the frustration induced plateaux are of di erent size and open at di erent critical values of  $r = J = J_k$ ; the plateau at M = 3=2 appears at a signi cantly sm aller value of r then the plateau at M = 1=2. Indeed, in order to observe the lower frustration induced plateau, rather large values of  $J = J_k$  are needed, so that we expect that only strongly frustrated magnetic ladder com pounds will possess this plateau. Second, at r = 1 the size of the plateau as a function of r has a kink. This is due to the symmetry of the system under exchange of J and  $J_k$ .

Now, we turn to the nite-size extrapolation of the numerical data. In Fig. 4 (a), we present the results of this extrapolation for the size of various frustration induced plateaux as a function of r for system s with S = 1,

S = 3=2, and S = 2, and in Fig 4 (b) an example of the nite size scaling for the M = 1=2 plateau in S = 1 system s is given. D ue to the sym m etry under exchange of J and J<sub>k</sub>, we only discuss results for r 1 in the follow ing. As can be seen, in all cases the plateau opens exponentially and possesses the same size  $w_{\text{frac}} = (J + J_k)$  at r = 1, independent of the value of S in accordance to the prediction of the e ective model, Eq. (13). The overall agreem ent with the Bethe ansatz results is very good, in particular for r approaching 1. However, due to the exponentially slow opening of the plateau, it is very di cult to identify num erically with a high precision the values of the critical elds, but up to this uncertainty, they are in good agreem ent with the predicted values. Note that in the param eter region where the curvature is maxim althe extrapolated results show the largest deviation from the Bethe ansatz. This deviation seems to be system atic and the obtained size of the plateau is found to be smaller than the predicted one. This tendency becom es stronger when increasing the value of  $J + J_k$ .

A dditional calculations for some selected values of the parameters for S = 3=2 and S = 2 give further support for this picture. Since we do not expect any signi cant deviations from the predictions of the elective model, we refrain from presenting a detailed analysis for these cases. We therefore conclude this section by con rm ing the validity of the description in terms of the elective model for values of J + J<sub>k</sub> 0:1 for S 2 and expect it to be valid for general values of S. In the next section we increase the strength of these interactions and describe our notings beyond the strong rung limit.

### III. BEYOND THE STRONG RUNG LIM IT

Increasing the value of  $J + J_k$  will eventually lead to a situation where the spacing of the energy levels of the single dimers  $J_2$  is not large enough any more to consider the inter-rung couplings as perturbations. For J<sub>?</sub>, the system can be described in term s of  $J + J_k$ a single chain with e ective spin  $S_e = 2S_{\prime}^{13}$  leading to a continuously grow ing m agnetization curve w ithout any plateau. Between the strong rung lim it and the lim it of integer spin chains, how ever, we expect to nd a crossover region in which the physics is not a priori clear. This region has been studied in Ref. 16 for the fully frustrated case  $\boldsymbol{J}_k$  =  $\boldsymbol{J}$  , and various plateaux have been identi ed over a wide range of  $J_k + J$ . Interestingly, within some of these plateaux, a rst order phase transition has been found to take place. It is therefore interesting to investigate the behavior of the integer and frustration induced plateaux in the more general case  $J_k \in J$  . In order to keep a connection to the previous ndings, we choose values of r so that frustration induced plateaux exist, but which are at the same time dierent enough from r = 1 so that new aspects can come into play. Since, to our know ledge, this region of the parameter space has not yet been investigated for S = 1=2 two-leg ladder system s,

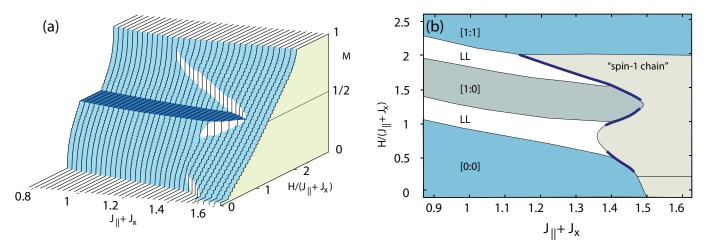


FIG.5: (color online) (a) DMRG results for the magnetization of a S = 1=2 ladder with N = 39 rungs when changing  $J_k + J$ and keeping r =  $J_k$ =J = 0.8 xed. (b) Phase diagram as obtained from the DMRG calculations for system s with N = 39 rungs. The notation [i:j] refers to the value of the total spin of two consecutive rungs i and j as described in the text. Thick solid lines indicate the position of jumps in the magnetization curves.

we will start our analysis with this case. In the following, we extend it to higher spins up to S = 3=2 in order to capture the changes in the magnetization behavior when increasing the value of S. Due to the complexity of the calculations for these cases, and since the details of the transitions are not a main focus of the present work, we refrain from performing an elaborate nite size scaling analysis at this point and expect that the main features are well captured for systems of the sizes presented. A more detailed analysis of the nature of the phase transitions and of the possible signi cance of nite-size e ects for S > 1=2 ladders beyond the strong rung limit is left for future studies.

In Fig. 5 we present our DM RG results for S = 1=2 ladders with N = 39 rungs as a function of J + J<sub>k</sub> while keeping J =J<sub>k</sub> = 0.8 xed. There are several features we would like to discuss. Even for the rather large values of the inter-rung couplings, the fractional plateau at M = 1=2 exists and is of a size comparable to the one in the strong rung lim it. At J + J<sub>k</sub> 1:5, how ever, the plateau vanishes and the magnetization curve resembles the one of a S = 1 spin chain. Between J + J<sub>k</sub> 1:2 and the point at which the plateau vanishes, a jump in the magnetization curve is visible which starts at values M

1 and comes down when increasing the value of  $J + J_k$ . It is remarkable that this jump and the plateau both disappear around the same values of the interactions. In addition to this jump above the fractional plateau, two other jumps appear. One reaching the  $M = \frac{1}{2}$  plateau from below and the other going down to M = 0. Such discontinuities indicate the position of a rst order phase transition which has been discussed in R ef. 29 to connect a region populated by a mixture of singlets and triplets with a region consisting only of triplets in the case of the jump above the plateau. We expect the other jumps to be of sim ilar nature and to delim it the region in which the system gets e ectively described in terms of a spin-1 chain against the region in which the ladder physics is predom inant. The plateau at M = 1=2 is characterized by an alternation between rungs in a singlet and a triplet state. To describe this, we adapt the notation introduced in Ref. 16 and denote possible alternating order by [i:j], where the integers i and j denote the values of  $S_{total}^{i} = S_{i;1} + S_{i;2}$  on two consecutive rungs i and j. Note that for r = 1, the rungs are in exact eigenstates of  $(S_{total}^{i})^{2}$ , while for  $r \in 1$  this, in general, is only approximately true. In our notation we then choose the value of  $S_{total}^{i}$  which is closest to the next integer value.

In Fig. 6 we present the magnetic behavior of S = 1ladders beyond the strong rung lim it. The overall in pression is similar to the one obtained for S = 1=2 system s. In particular, magnetization jumps are obtained in the vicinity of the plateaux and for  $J + J_k > 13$ the magnetization curve resembles that of a spin-2 chain. The fractional plateaux vanish slightly before the integer plateau. For the fractional plateau at M = 3=2, and also for the integer plateau at M = 1, the point at which the plateaux disappear seems to be connected to the existence of the jumps in the magnetization curve. An additional interesting feature is obtained for the integerplateau at M = 1. At  $J + J_k$ 1, there is a kink in the size of the plateau. At this point, we nd indications for a phase transition taking place from a phase in which all rungs are in the triplet state to a phase with broken translational symmetry in which singlets alternate with quintuplets. This is shown in more detail in Fig. 6(c), where the local magnetizations on the two rungs at the center of the system are shown. The plateau at M = 1has a uniform spin density up to the critical value of 1 where an alternating pattern between sin- $J + J_k$ glets and quintuplets form s and then suddenly disappears when the plateau closes. This transition corresponds to the rst-order transition found in Ref. 16 for the special case  $J = J_k$ , where at the transition the total spin of the

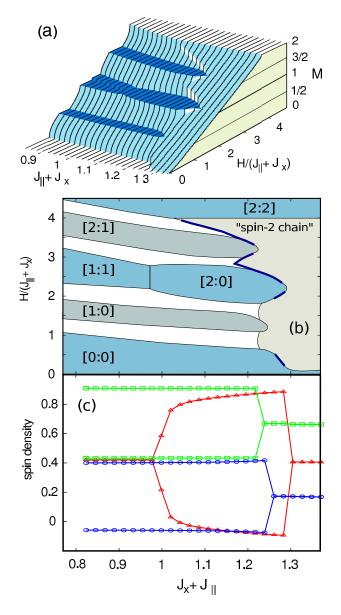


FIG.6: (coloronline) (a) DMRG results for the magnetization of a S = 1 ladder with N = 39 rungs as a function of  $J_k + J$  for  $r = J_k = J = 0.9$ . (b) Phase diagram as obtained from the DMRG results for this nite system . The notation [i:j] refers to the value of the total spin of two consecutive rungs i and j as described in the text. Thick solid lines indicate the position of jumps in the magnetization curves. (c) Value of  $hS_z$  i for the sites of two consecutive rungs at the center of the system as a function of  $J_k + J$  inside the plateaux at M = 1=2 ( ), M = 1 (4 ) and M = 3=2 ( ).

rungs jumps abruptly from 1 to 0 resp. 2 on alternating rungs. In the present case, despite an attempt at a nitesize analysis, we have not been able to decide whether the transition remains discontinuous, or whether it turns into a continuous phase transition of the Ising type, a plausible alternative in view of the dimerized nature of the [2:0] phase, and the nature of this transition as well as of the disappearance of the plateaux is left for future investigation. Note, how ever, that such a transition from a uniform to a symmetry broken state can be expected due to the fact that upon increasing the inter-rung coupling a state in which adjacent spins become more and more di erent is favored since it minimizes the energy of the inter-rung couplings. For completeness, we have also shown in Fig. 6 (c) the magnetization pattern of the fractional plateaux. As expected from the analysis in the strong rung limit, the fractional plateaux at M = 1=2and 3=2 have an alternating pattern between singlet and triplet rungs, or between triplet and quintuplet rungs, respectively.

In Fig. 7 nally we present our results for the magnetization curves for the S = 3=2 ladder system s. The situation here is much richer than for the ladders with 1. Again, for values of the inter-rung couplings S large enough  $(J + J_k > 1.25)$  the magnetization curve resembles that of an integer spin chain with S = 3 in this case. Jumps are visible above the plateaux at M The size of these plateaux becom es non-m onotonic when increasing the values of the inter-rung interactions, indicating phase transitions sim ilar to the one found in the M = 1 plateau for the S = 1 ladder. Note that in the region  $1:15 < J + J_k < 1:25$  the lower parts of the magnetization curves show anom alous behavior, like a kink around M 0:6. Despite signi cant e orts to improve the convergence of the DMRG, in this region it turns out that the DMRG tends to get stuck at excited states and it is di cult to nd the true ground states. W e depict the corresponding magnetization curves in Fig. 7 (a) with a dotted line. Repeated computation of these curves with much stricter convergence parameters shows that, over a wide range, the magnetization curves are well reproduced. How ever, in the interesting regions the quality of the calculations remains unclear and we consider these results with caution.

In Fig. 7 (c) we analyze the magnetization pattern inside the various plateaux. As expected from the e ective m odel, when the inter-rung coupling is not too large, the magnetization patterns inside the fractional plateau at M = 1=2; 3=2 and 5=2 show a breaking of the translational symmetry and the local magnetizations alternate between values close to the ones of rung-singlets and triplets (M = 1=2), triplets and quintuplets (M = 3=2) and between quintuplets and septuplets (M = 5=2). As for the spin-1 case, and in agreement with the analysis of R ef. 16, the integer plateaux undergo a transition from [1:1] to [2:0] and from [2:2] to [1:3] respectively. However, this is not the whole story, and Fig. 7 (c) reveals additional and unexpected phase transitions. First of all, phase transitions are not only found in integer plateaux, but there is clear evidence of transitions in the 1=2 and 3=2 plateau. In the case of the 3=2 plateau, it is quite sim ilar to the tendency observed in R ef. 16, with positive but m ore strongly alternating magnetizations upon increasing the inter-rung coupling. By contrast, the transition that takes place in the 1=2 plateau is to a "ferrim agnetic" state where the magnetization alternates between positive and negative values. Finally, the integer plateau at M = 1 undergoes two transitions. A fler the expected transition from the [1 :1] phase to the [2 :0] phase, it undergoes a second transition to another "ferrim agnetic" phase with alternating positive and negative m agnetization.

In order to provide further support for this picture, we show in Fig. 8(a) the magnetization on two consecutive rungs for di erent system sizes up to N = 99 rungs for the M = 1 plateau. A dditional evidence is obtained by considering the value of the total spin  $S_{total}^{i}$  on two consecutive rungs in the bulk which is done by com puting the expectation value  $h(S_{total}^{i})^{2}i$ . When r = 1, we nd the rungs to be in exact eigenstates of  $(S_{total}^{i})^{2}$  for the various system sizes under consideration. In the case r = 0.9, we perform a nite size scaling by considering system sizes ranging from N = 39 up to N = 99 rungs. The results are shown in Fig. 8(b).

In the case r = 1, we clearly identify three phases realized on the M = 1 plateau in which the two consecutive rungs are in eigenstates of  $(S_{total}^{i})^{2}$  with values of the total spin [1:1], [0:2], and [1:3]. The rst transition happens exactly at  $J_k + J = 1$  as shown in Ref. 16. It is a st order transition connecting a state without broken translational symmetry with a state with broken translational symmetry. The second transition point is obtained using num erical results for the ground state energies in the third phase, which is described by a chain of alternating spin-1 and spin-3 sites and whose ground state energy is a linear function of  $J_k + J$ . The intersection point with the ground state energy of the system in the second phase, which is a constant since we are dealing with a product wave function of rung singlets and rung quintuplets, results in the critical point which we locate at J<sub>k</sub> + J 1:17. This is fully consistent with the num erical results for  $S_i^z$  and  $S_{total}^i$ .

For the case r = 0.9, after extrapolating to the therm odynam ic lim it, our results for  $S_{total}^{i}$  provide essentially the same picture. However, the rungs are not in exact eigenstates of  $(S_{total}^{i})^{2}$ , leading to non-integer e ective values of the computed  $S_{total}^{i}$ . The data presented in Fig. 8(b) indicates the existence of a jump in  $S_{total}^{i}$  at both transitions, supporting the picture that both could be of rst order.

The phase transitions to the "ferrim agnetic" con gurations raise an interesting issue. First of all, we note that no translational symmetry is broken at the transition since all phases are dimerized. But at the same time, since the total spins of the rungs are not conserved when r  $\epsilon$  1, these operators cannot be used as conserved quantities to characterize the phases. It thus remains an open problem to nd a way to characterize these phases. This is reminiscent of the problem of characterizing dierent singlet phases in spin-1 chains with additional interactions, or in spin-1/2 ladders. In that context, non-local string order parameters have been shown to have dierent values in dierent phases, and to provide the appropriate way to distinguish the phases.<sup>30,31,32</sup> W hether such non-

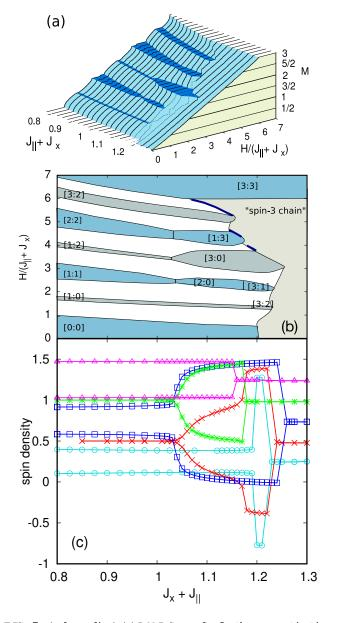


FIG.7: (color online) (a) D M RG results for the magnetization of a S = 3=2 ladder with N = 39 rungs as a function of  $J_k + J$  for  $r = J_k = J = 0.9$ . (b) P hase diagram as obtained from the D M RG results for these nite systems. The notation [i : j] denotes the value of the total spin of two consecutive rungs i and j as described in the text. Thick solid lines indicate the position of jumps in the magnetization curves. (c) Value of hS<sub>z</sub> i on the sites on two consecutive rungs at the center of the system as a function of  $J_k + J$  inside the plateaux at M = 1=2 (), M = 1 (), M = 3=2 (), M = 2 () and M = 5=2 (4).

local order parameters can be constructed in the present case is left for future investigation.

In conclusion, we have investigated the magnetic behavior of general Heisenberg spin-S two-leg-ladders in a magnetic eld. Starting from the strong rung-lim it, we describe the physics of the system s (independent of the value of S) in term s of an e ective S = 1=2 X X Z-chain obtained from degenerate perturbation theory for values of the interactions J +  $J_k$ J<sub>?</sub>. In this lim it, we predict the existence of additional fractional plateaux which are purely frustration induced and provide exact values for the position and the size of these plateaux. W ithin the accuracy of our num erical resolution, we con m these predictions with our DMRG calculations and nd that the e ective model for S 2 is a qualitatively good description up to values of J +  $J_k$ J. In the opposite limit, for  $J + J_k$  $J_2$ , the magnetizations are rem iniscent of the ones of integer 2S spin chains. In an intermediate regime around  $J + J_k = 1:1J_2$  to  $1:5J_2$ (depending on the actual value of S), we nd additional interesting features in the magnetization curves. O fparticular signi cance are jumps in the vicinity of some of the plateaux which can also be realized at M = 0 and

phase transitions inside the plateaux which can be visible as kinks in the size of the plateaux. Some of these phase transitions were predicted in Ref. 16 for the special case  $J = J_k$  for general values of S and were found to be of rst order. In this special case, plateaux at M = 0; 1=2 and at M = 2S; 2S1=2 are found not to possess these phase transitions, while the others should all possess at least one rst order transition inside the plateaux. A lthough we leave the question on the nature of the transitions open, our ndings for nite systems for S 1 are in qualitative agreement with the r = 1case. However, we nd indications for additional, possibly rst-order transitions inside the M = 1 and M = 1=2plateaux in the S = 3=2 case into 'ferrim agnetic' phases where the rung magnetizations alternate between positive and negative values. At these transitions, no sym metry is broken. W hether non-local order parameters can be devised to characterize these phases is left for future investigation.

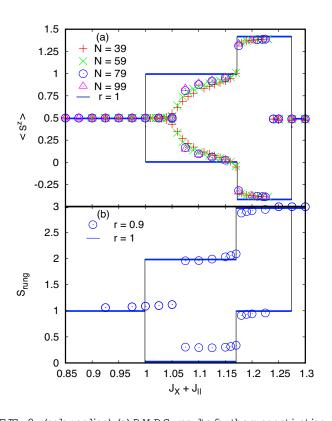


FIG.8: (coloronline) (a) DMRG results for the magnetization pattern inside the M = 1 plateau for S = 3=2 ladders for di erent system sizes when r = 0.9 (data points) and in the therm odynam ic lim it for r = 1 (continuous line). (b) E ective value of the total spin on two adjacent rungs in the bulk in the therm odynam ic lim it after nite-size extrapolation for r = 0.9 (data points) and as found from exact considerations when r = 1 (continuous line).

W e acknow ledge discussions with I. Rousochatzakis and T A. Toth and nancial support by the Swiss NationalFund and by M aNEP.

A cknow ledgem ents

- <sup>1</sup> H.K ageyam a, K.Yoshim ura, R.Stem, N.V.M ushnikov, K.O nizuka, M.K ato, K.K osuge, C.P.Slichter, T.G oto, and Y.Ueda, Phys. Rev. Lett. 82, 3168 (1999).
- <sup>2</sup> K.Kodama, M.Takigawa, M.Horvatic, C.Berthier, H. Kageyama, Y.Ueda, S.Miyahara, F.Becca, and F.Mila, Science 298, 395 (2002).
- <sup>3</sup> C.Ruegg, N.Cavadini, A.Furrer, H.-U.Gudel, K.K ramer, H.Mutka, A.Wildes, K.Habicht, and P.Vorderwisch, Nature 423, 62 (2003).
- <sup>4</sup> K.-K. Ng and T. K. Lee, Phys. Rev. Lett. 97, 127204 (2006).
- <sup>5</sup> P.Sengupta and C.D.Batista, Phys.Rev.Lett.98, 227201 (2007).
- <sup>6</sup> N.La orencie and F.M ila, Phys. Rev. Lett. 99, 027202 (2007).
- <sup>7</sup> K.P.Schm idt, J.D orier, A.M. Lauchli, and F.M ila, Phys. Rev.Lett. 100, 090401 (2008).
- <sup>8</sup> T.M om oiand K.Totsuka, Phys. Rev. B 62, 15067 (2000).
- <sup>9</sup> E.D agotto and T.R ice, Science 271, 618 (1996).
- <sup>10</sup> T.Sakai, K.O kam oto, K.O kunishi, and M.Sato, J.Phys.: Cond. M atter 16, S785 (2004).
- <sup>11</sup> F.M ila, Eur. Phys. J.B 6, 201 (1998).
- <sup>12</sup> K.Totsuka, Phys. Rev. B 57, 3454 (1998).
- <sup>13</sup> A.Honecker, F.M ila, and M.Troyer, Eur. Phys. J.B 15, 227 (2000).
- <sup>14</sup> K. Okunishi and T. Tonegawa, Journal of the Physical Society of Japan 72, 479 (2003).
- <sup>15</sup> F.Heidrich-Meisner, I.A. Sergienko, A.E. Feiguin, and E.R.Dagotto, Phys.Rev.B 75, 064413 (2007).
- $^{16}$  V.Chandra and N.Surendran, Phys.Rev.B 74, 24421

(2006).

- <sup>17</sup> A.V. Chubukov and D.I.Golosov, J. Phys.: Condens. M atter 3, 69 (1991).
- <sup>18</sup> M.E.Zhitom irsky, A.H onecker, and O.A.Petrenko, Phys. Rev.Lett. 85, 3269 (2000).
- <sup>19</sup> K.Hida and I.A eck, J.Phys.Soc.Jpn.74, 1849 (2005).
- <sup>20</sup> N.O kazaki, K.O kam oto, and T.Sakai, J.Phys.Chem. Sol. 63, 1455 (2002).
- <sup>21</sup> S.R.W hite, Phys. Rev. Lett. 69, 2863 (1992).
- <sup>22</sup> S.R.W hite, Phys.Rev.B 48, 10345 (1993).
- <sup>23</sup> U.Schollwoeck, Rev.Mod.Phys.77,259 (2005).
- <sup>24</sup> R.M. Noack and S.R.M anm ana, A P Conf. Proc. 789, 93 (2005).
- <sup>25</sup> M .Sato, Phys.Rev.B 71, 024402 (2005).
- <sup>26</sup> J.Des C loizeaux and M.G audin, J.M ath.Phys. 7, 1384 (1966).
- <sup>27</sup> M. Oshikawa, M. Yamanaka, and I. A eck, Phys. Rev. Lett. 78, 1984 (1997).
- <sup>28</sup> M.Oshikawa, Phys. Rev. Lett. 84, 1535 (2000).
- <sup>29</sup> J.B.Fouet, F.M ila, D.C larke, H.Youk, O.T chemyshyov, P.Fendley, and R.M. Noack, Phys. Rev. B 73, 214405 (2006).
- <sup>30</sup> M. den Nijs and K. Rommelse, Phys. Rev. B 40, 4709 (1989).
- <sup>31</sup> Y.Nishiyama, N.Hatano, and M. Suzuki, Journal of the Physical Society of Japan 64, 1967 (1995).
- <sup>32</sup> E.H.Kim, G.Fath, J.Solyom, and D.J.Scalapino, Phys. Rev.B 62, 14965 (2000).