Density Dynam ics in Translationally Invariant Spin-1=2 Chains at H igh Tem peratures: a Current Auto-Correlation Approach to Finite Tim e- and Length-Scales

Robin Steinigeweg¹, and Jochen Gemmer¹

¹Fachbereich Physik, Universitat Osnabruck, Barbarastrasse 7, D-49069 Osnabruck, Germany

(D ated: February 22, 2024)

We investigate transport in several translationally invariant spin-1=2 chains in the lim it of high tem peratures. We concretely consider spin transport in the anisotropic Heisenberg chain, the pure Heisenberg chain within an alternating eld, and energy transport in an Ising chain which is exposed to a tilted eld. Our approach is essentially based on a connection between the evolution of the variance of an inhom ogeneous non-equilibrium density and the current auto-correlation function at nite tim es. A lthough this relationship is not restricted to the case of di usive transport, it allows to extract a quantitative value for the di usion constant in that case. By means of num erically exact diagonalization we indeed observe di usive behavior in the considered spin chains for a range of m odel parameters and con rm the di usion coe cients which were obtained for these systems from non-equilibrium bath scenarios.

PACS num bers: 05.60.G g, 05.30.-d, 05.70.Ln

I. IN TRODUCTION

Although transport in low-dimensional quantum systems has intensively been investigated theoretically in the past years, there still is an ongoing interest in understanding the transport phenomena in such systems, including their temperature and length scale dependence^{1,2,3,4,5,6,7,8,9,10,11,12,13,14,15,16,17,18,19,20,21,22,23,24} Those works have often addressed a qualitative classi cation of the occurring transport types into ballistic or normal di usive behavior and, in particular cases, the crucial mechanisms which are responsible for the emergence of di usion have been studied. In this context the role of non-integrability and quantum chaos is frequently discussed as an at least necessary condition^{9,10,21,28,30} Signi cant theoretical attention has been devoted to spin- $1=2 \text{ chains}^{1,2,3,4,5,6,7,8,9,10,11,12,13,14,15,16,17,18,19,20,21,22,23}$, e.g. to the prominent anisotropic Heisenberg chain $(X \times Z \text{ m odel})^{1,2,3,4,5,6,7,8,9,10,11,12,13,14,15,16,17,18,19}$. Most controversial appears the question whether or not the (nite tem perature) transport in the pure Heisenberg chain is ballistic^{1,2,3,4,5,6,7,8,9,10,11,12}

Even though there certainly is a large variety of di erent methods for the investigation of transport in quantum systems, we concentrate here on two of the main approaches in detail which are also most relevant in the context of the present work. The st approach m ay be classi ed as a direct one, since it is rather close to an experim entalm easurem ent setup: W ithin the theory of open quantum system s^{32} the model of interest is coupled locally, e.g. at both ends of a spin chain, to reservoirs of the transported quantity, e.g. at di erent tem perature or chem ical potential^{3,13,16,20,21,22,24,31,33}. Due to the coupling to reservoirs, a stationary non-equilibrium state eventually results for which all relevant expectation values such as the current and the spatial density pro le of the transport quantity can be evaluated. Here, a vanishing pro le corresponds to ballistic behavior, whereas normaldi usive dynamics is associated with a strictly linearprole, according to Fourier's law, respectively Fick's law, see, e.g. Ref. 13. In the latter case a nite conductivity is simply given by the ratio of the current and the spatial density gradient of the transported quantity. This conductivity can be also understood in terms of a di usion coe cient, since transport is driven by a gradient within the considered m odel and not by an external force³⁴. One may therefore directly com pare with the diffusion constant of a corresponding closed scenario, where transport is not induced by the coupling to baths but by an initially inhom ogeneous non-equilibrium density^{31,34}.

In order to simulate the in uence of the baths the Liouville-von Neumann equation for the coherent evolution of the density matrix is routinely extended by an incoherent dam ping term, see, e.g. Ref. 33. The derivation of such a dynamical equation from a microscopic bath model is highly non-trivial and involves a combination of various subtle approximation schemes, e.g. im proper approxim ations may eventually lead to a mathem atically correct but physically irrelevant quantum m aster equation $(Q M E)^{33}$. One often intends to derive a properQME of the Lindblad form³⁵, because its special structure allows to apply the numerically e cient method of stochastic unraveling 36,37 , e.g. spin-1=2 chains with about 16 sites becom e num erically tractable¹⁶. How ever, a recently suggested m atrix product operator A nsatz has been shown to signi cantly increase this num ber of available sites up to several dozens¹³, i.e. nite size e ects are drastically reduced and the extracted conductivity may be interpreted as a pure bulk property of the model, if it does not depend crucially on the concrete form and strength of the bath coupling, of $course^{31}$.

A nother approach for the investigation of transport in quantum systems is the Green-Kubo formula (KF) which was originally derived for electrical conductance by the use of linear response theory^{38,39}. In that case the (frequency-dependent) electrical eld is an external force which perturbs the system and the resulting current of charge through the system is the response to this external perturbation. The K F as such gives the (frequencydependent) conductivity as the linear response coe cient in terms of a current auto-correlation function. The same approach is also used in the context of gradientdriven transport phenom ena, e.g. for transport of energy or heat. In that case the current is driven by a much more com plicated m echanism 25,27,40,41,42,43,44 , especially since it can not be treated as a perturbation to the system. N evertheless, sim ply by the replacement of the electrical current, e.g. by the energy current⁴⁰, the K F is used for gradient-driven transport, too. But a rigorous justi cation of this replacement remains still a conceptual problem, see R ef. 25 or the overview paper 41 (and the com prehensive literature which is cited therein).

the KF is now adays a standard However, method for the investigation of transport in spin $chains^{1,2,4,5,6,7,8,15,20,23}$, not least due to its direct com putability, once a nite piece of the considered system has been exactly diagonalized. As far as num erics is concerned, exact diagonalization is restricted to spin-1/2 chains with at most 24 sites. But another di culty arises, if the KF is evaluated on the basis of a nite piece: One often distinguishes between ballistic and normal di usive transport by the notion of the D rude weight, essentially the conductivity's singular contribution at zero-frequency, see the review 7, for example. W henever it is nite, the long-time behavior is expected to be ballistic, and whenever it vanishes, the dc-conductivity as the zero-frequency lim it of the conductivity's regular non-singular part determines the long-time behavior. Since for any nite system the conductivity exclusively consists of delta peaks at di erent frequencies, there apparently are only singular contributions and it therefore is a di cult question how to extract and extrapolate the dc-conductivity from a nite system²⁵. Moreover, the quantitative com parison of the resulting dc-conductivity (due to a possibly hypothetic external force) with a di usion constant (from non-equilibrium bath scenarios) is hardly possible without the detailed know ledge about an Einstein relation between both quantities.

In the present paper we do not intend to further discuss the above mentioned conceptual and methodological problems which may come along with the KF. Instead we will present a di erent but in a sense related approach which particularly is not concerned with the most of those problems. To this end we will rstly introduce a \typical" inhom ogeneous non-equilibrium density in Sec. II and then connect the evolution of the variance of this density to a current auto-correlation function at

nite tim es³⁴. Remarkably, in the special limit of innitely long times this connection will be shown to yield a generalized E instein relation which relates the di usion constant to the dc-conductivity, i.e. as evaluated by the K F. M oreover, we will demonstrate that the great advantage of the connection is given by its direct applicability at nite times and for nite systems as well. In this context we will suggest another concept for the analysis of data which is available from current auto-correlations functions.

By the use of the suggested concept we will investigate in Secs. III-V transport in several translationally invariant spin-1/2 chains in the special lim it of high tem peratures. We will concretely consider spin transport in the anisotropic H eisenberg chain, the pure H eisenberg chain within an alternating eld, and energy transport in an Ising chain which is exposed to a tilted eld. By means of num erically exact diagonalization we indeed observe strong indications for di usive behavior in the considered spin chains for a range of model parameters and, what is more, we are able to quantitatively con m the di usion constants which were found for these systems from nonequilibrium bath scenarios in R efs. 13,16,21,22. F inally, we will close in Sec.V I with a sum m ary and a conclusion.

II. CONNECTION BETW EEN VARIANCE AND CURRENT AUTO-CORRELATION FUNCTION

In this Sec. we are going to introduce our approach to density-driven transport in translationally invariant quantum systems. To this end the next Sec. IIA rstly presents the pertinent de nitions and exclusively describes the general theory which eventually yields the basic Eq. (13) for the time-dependent di usion constant D (t). In the following Sec. IIB we then motivate to evaluate D (t) for nite timest and particularly illustrate the concept which will be used for the concrete spin chains in the subsequent Secs. Thus, the reader which is not primarily interested in the theoretical details may directly continue with Sec. IIB.

A. Diusion Constant

In the present paper we will investigate translationally invariant, one-dimensional quantum spin systems which are described by a respective H am iltonian \hat{H} . In those quantum systems we will consider an overall conserved transport quantity \hat{X} , i.e. \hat{H} ; \hat{X}] = 0. This transport quantity and the H am iltonian as well are decom posable into N formally identical addends \hat{x} , respectively \hat{h} corresponding to di erent positions, i.e.

$$\hat{X} = \overset{X^{N}}{*} ; \hat{H} = \overset{X^{N}}{h} ; (1)$$

Thus, $\hat{\mathbf{x}}$ is a local density of the transported quantity $\hat{\mathbf{x}}$. Note that the $\hat{\mathbf{x}}$ may be dended on the positions of the $\hat{\mathbf{h}}$, in between, or both. The above decomposition is further done in such a way that H eisenberg's equation of motion for the local densities $\hat{\mathbf{x}}$ reads

$$\frac{\mathrm{d}}{\mathrm{d}t}\hat{\mathbf{x}} = \{ \hat{\mathbf{\mu}}; \hat{\mathbf{x}} \} = \{ \hat{\mathbf{\mu}}; \hat{\mathbf{x}} \} + \{ \hat{\mathbf{\mu}}; \hat{\mathbf{x}} \}; \qquad (2)$$

where \hat{h} and \hat{h}_{+} represent those local addends of the H am iltonian \hat{H} which are located directly on the lh.s., respectively rh.s. of \hat{x} . This apparently implies a kind of locality. However, such a description can always be at least approximately enforced, if only interactions are reasonably short-ranged. For all quantum systems in the following Secs. III-V the description will be even exact, because interactions between nearest-neighbors are taken into account solely. As routinely done, the comparison with a continuity equation suggests the de nition of a local current \hat{j} according to the scheme in Eq. (2), see Ref. 25, for example. This de nition is consistent, if

$$\left\{ \underbrace{ \begin{bmatrix} \hat{h} \\ + \\ z \end{bmatrix} }_{\hat{j}}^{2} \right\}^{+} \left\{ \underbrace{ \begin{bmatrix} \hat{h}_{(+1)} \\ z \end{bmatrix} }_{\hat{j}}^{2} \right\}^{+} \left\{ \underbrace{ \begin{bmatrix} \hat{h}_{(+1)} \\ z \end{bmatrix} }_{\hat{j}}^{2} \right\}^{+} \left\{ \underbrace{ \begin{bmatrix} \hat{h}_{(+1)} \\ z \end{bmatrix} }_{\hat{j}}^{2} \right\}^{+} \left\{ \underbrace{ \begin{bmatrix} \hat{h}_{(+1)} \\ z \end{bmatrix} }_{\hat{j}}^{2} \right\}^{+} \left\{ \underbrace{ \begin{bmatrix} \hat{h}_{(+1)} \\ z \end{bmatrix} }_{\hat{j}}^{2} \right\}^{+} \left\{ \underbrace{ \begin{bmatrix} \hat{h}_{(+1)} \\ z \end{bmatrix} }_{\hat{j}}^{2} \right\}^{+} \left\{ \underbrace{ \begin{bmatrix} \hat{h}_{(+1)} \\ z \end{bmatrix} }_{\hat{j}}^{2} \right\}^{+} \left\{ \underbrace{ \begin{bmatrix} \hat{h}_{(+1)} \\ z \end{bmatrix} }_{\hat{j}}^{2} \right\}^{+} \left\{ \underbrace{ \begin{bmatrix} \hat{h}_{(+1)} \\ z \end{bmatrix} }_{\hat{j}}^{2} \right\}^{+} \left\{ \underbrace{ \begin{bmatrix} \hat{h}_{(+1)} \\ z \end{bmatrix} }_{\hat{j}}^{2} \right\}^{+} \left\{ \underbrace{ \begin{bmatrix} \hat{h}_{(+1)} \\ z \end{bmatrix} }_{\hat{j}}^{2} \right\}^{+} \left\{ \underbrace{ \begin{bmatrix} \hat{h}_{(+1)} \\ z \end{bmatrix} }_{\hat{j}}^{2} \right\}^{+} \left\{ \underbrace{ \begin{bmatrix} \hat{h}_{(+1)} \\ z \end{bmatrix} }_{\hat{j}}^{2} \right\}^{+} \left\{ \underbrace{ \begin{bmatrix} \hat{h}_{(+1)} \\ z \end{bmatrix} }_{\hat{j}}^{2} \right\}^{+} \left\{ \underbrace{ \begin{bmatrix} \hat{h}_{(+1)} \\ z \end{bmatrix} }_{\hat{j}}^{2} \right\}^{+} \left\{ \underbrace{ \begin{bmatrix} \hat{h}_{(+1)} \\ z \end{bmatrix} }_{\hat{j}}^{2} \right\}^{+} \left\{ \underbrace{ \begin{bmatrix} \hat{h}_{(+1)} \\ z \end{bmatrix} }_{\hat{j}}^{2} \right\}^{+} \left\{ \underbrace{ \begin{bmatrix} \hat{h}_{(+1)} \\ z \end{bmatrix} }_{\hat{j}}^{2} \right\}^{+} \left\{ \underbrace{ \begin{bmatrix} \hat{h}_{(+1)} \\ z \end{bmatrix} }_{\hat{j}}^{2} \right\}^{+} \left\{ \underbrace{ \begin{bmatrix} \hat{h}_{(+1)} \\ z \end{bmatrix} }_{\hat{j}}^{2} \right\}^{+} \left\{ \underbrace{ \begin{bmatrix} \hat{h}_{(+1)} \\ z \end{bmatrix} }_{\hat{j}}^{2} \right\}^{+} \left\{ \underbrace{ \begin{bmatrix} \hat{h}_{(+1)} \\ z \end{bmatrix} }_{\hat{j}}^{2} \right\}^{+} \left\{ \underbrace{ \begin{bmatrix} \hat{h}_{(+1)} \\ z \end{bmatrix} }_{\hat{j}}^{2} \right\}^{+} \left\{ \underbrace{ \begin{bmatrix} \hat{h}_{(+1)} \\ z \end{bmatrix} }_{\hat{j}}^{2} \right\}^{+} \left\{ \underbrace{ \begin{bmatrix} \hat{h}_{(+1)} \\ z \end{bmatrix} }_{\hat{j}}^{2} \right\}^{+} \left\{ \underbrace{ \begin{bmatrix} \hat{h}_{(+1)} \\ z \end{bmatrix} }_{\hat{j}}^{2} \right\}^{+} \left\{ \underbrace{ \begin{bmatrix} \hat{h}_{(+1)} \\ z \end{bmatrix} }_{\hat{j}}^{2} \right\}^{+} \left\{ \underbrace{ \begin{bmatrix} \hat{h}_{(+1)} \\ z \end{bmatrix} }_{\hat{j}}^{2} \right\}^{+} \left\{ \underbrace{ \begin{bmatrix} \hat{h}_{(+1)} \\ z \end{bmatrix} }_{\hat{j}}^{2} \right\}^{+} \left\{ \underbrace{ \begin{bmatrix} \hat{h}_{(+1)} \\ z \end{bmatrix} }_{\hat{j}}^{2} \right\}^{+} \left\{ \underbrace{ \begin{bmatrix} \hat{h}_{(+1)} \\ z \end{bmatrix} }_{\hat{j}}^{2} \right\}^{+} \left\{ \underbrace{ \begin{bmatrix} \hat{h}_{(+1)} \\ z \end{bmatrix} }_{\hat{j}}^{2} \right\}^{+} \left\{ \underbrace{ \begin{bmatrix} \hat{h}_{(+1)} \\ z \end{bmatrix} }_{\hat{j}}^{2} \right\}^{+} \left\{ \underbrace{ \begin{bmatrix} \hat{h}_{(+1)} \\ z \end{bmatrix} }_{\hat{j}}^{2} \right\}^{+} \left\{ \underbrace{ \begin{bmatrix} \hat{h}_{(+1)} \\ z \end{bmatrix} }_{\hat{j}}^{2} \right\}^{+} \left\{ \underbrace{ \begin{bmatrix} \hat{h}_{(+1)} \\ z \end{bmatrix} }_{\hat{j}}^{2} \right\}^{+} \left\{ \underbrace{ \begin{bmatrix} \hat{h}_{(+1)} \\ z \end{bmatrix} }_{\hat{j}}^{2} \right\}^{+} \left\{ \underbrace{ \begin{bmatrix} \hat{h}_{(+1)} \\ z \end{bmatrix} }_{\hat{j}}^{2} \right\}^{+} \left\{ \underbrace{ \begin{bmatrix} \hat{h}_{(+1)} \\ z \end{bmatrix} }_{\hat{j}}^{2} \right\}^{+} \left\{ \underbrace{ \begin{bmatrix} \hat{h}_{(+1)} \\ z \end{bmatrix} }_{\hat{j}}^{2} \right\}^{+} \left\{ \underbrace{ \begin{bmatrix} \hat{h}_{(+1)} \\ z \end{bmatrix} }_{\hat{j}}^{2} \right\}^{+} \left\{ \underbrace{ \begin{bmatrix} \hat{h}_{(+1)} \\ z \end{bmatrix} }_{\hat{j}}^{2} \right\}^{+} \left\{ \underbrace{ \begin{bmatrix} \hat{h}_{(+1)} \\ z \end{bmatrix} }_{\hat{j}}^{2} \right\}^{+} \left\{ \underbrace{ \begin{bmatrix} \hat{h}_{(+1)} \\ z$$

where the latter holds, if \hat{X} is globally preserved. The total current \hat{J} is given by

$$\hat{J} = \int_{-1}^{X^{N}} \hat{J} : \qquad (4)$$

Once the above decomposition has been established, we can de ne a certain class of initial states (0) which corresponds to some inhom ogeneous, non-equilibrium density. To those ends let

$$\hat{d}$$
 \hat{x} h \hat{x} i (5)

denote the deviation of the local densities \hat{x} from their equilibrium average $h\hat{x} = Trf\hat{x}_{eq}g$, where $_{eq}$ is any stationary equilibrium state, i.e. $[\hat{H}; _{eq}] = 0$. Then the initial state (0) reads

(0)
$$_{eq} + \frac{X^{N}}{2} - \frac{\frac{1}{2}}{eq} \hat{d} - \frac{1}{2} \hat{d}$$
 (6)

with some realization for the numbers $\,$. The factor 2 is concretely given by

$$\frac{1}{N}$$
 (hX²i bX²i²) (7)

and therefore quanti es the equilibrium $\$ uctuations of the transported quantity \hat{X} .

For the special initial state (0) we now consider the actual expectation values

~

It follows that

$$X^{N} = X^{N}$$

d (t) = ; (9)
= 1 = 1

i.e. the sum of the numbers in Eq. (6) determines the sum of the actual expectation values d (t).

O f particular interest is the spatial variance W 2 (t) of the d (t). It is given by

If the dynam ics of the d $\$ (t) was indeed generated by a discrete di $\$ usion equation of the form

$$\frac{d}{dt}d(t) = D(t)[d_{1}(t) 2d(t) + d_{+1}(t)]; (11)$$

then the evolution of this variance would read

$$\frac{d}{dt}W^{2}(t) = 2D(t);$$
 (12)

as long as the d (t) vanish at the ends of a chain (open boundary conditions) or are reasonably concentrated at a sector of a ring (closed boundary conditions). Even though Eq. (11) in plies Eq. (12), the inverse direction generally is not true, of course.

However, in Ref. 29 a connection of the form (12) has recently been found directly from Eq. (10), i.e. by rstly applying Heisenberg's equation of motion to Eq. (10) and subsequently manipulating the resulting equations. The tim e-dependent di usion constant D (t) reads

$$D(t) = \frac{1}{N^{2}} \int_{0}^{Z} dt^{0}C(t^{0})$$
(13)

and is essentially given in terms of a time-integral over the current auto-correlation function

C (t) $\operatorname{Trff}(t) \stackrel{\frac{1}{2}}{\underset{eq}{\operatorname{eq}}} j \stackrel{\frac{1}{2}}{\underset{eq}{\underset{eq}{\operatorname{eq}}}} g;$ (14)

i.e. $C(t) = h\hat{J}(t)\hat{J}i$ in the limit of high temperatures (T ! 1). This limit will be considered throughout this work.

Strictly speaking, the above di usion constant D (t) is restricted to the special initial state (0) in Eq. (6), of course. Nevertheless, due to its concrete form, this initial state represents an ensemble average w.r.t. to typicality^{45,46,47} or, more precisely, the dynamical typicality of quantum expectation values⁴⁸. Thus, the overwhelming majority of all possible initial states with the same d (0) as (0) is also expected to approximately yield the d (t) corresponding to (0), if the dimension of the relevant H ilbert space is su ciently large, see especially Ref. 48. The latter largeness is certainly ful-

led for all practical purposes. Or, in other words, the concrete curves for d (t) and thus for W²(t) only slightly $\$ uctuate" around the curve of the ensemble average. In fact, for the single-particle quantum system in Refs. 25,26,29,49 it has been demonstrated that Eqs. (12)-(14) correctly describe the dynam ics for all pure initial states j (0) i which are not created explicitly in order to violate these equations, see Ref. 25,49.

Eventually, let us relate the non-perturbative result for the di usion constant D (t) to the standard result of linear response theory for the dc-conductivity $d_{c}^{38,39}$. In the lim it of high temperatures this conductivity may be written as

$$d_{c} = \frac{Z_{1}}{N} dt^{0}C(t^{0}); \qquad (15)$$

where is the inverse tem perature. The comparison of Eq. (15) with Eq. (13) yields

D (t! 1) =
$$\frac{dc}{2}$$
; (16)

i.e. it leads to an E instein relation. It is well-known that the integral in Eq. (15) will diverge, whenever C (!), the Fourier transform of C (t), has a nite contribution at ! = 0, see Ref. 7, for example. As routinely done, we may hence de ne a D rude weight D, e.g.

D
$$\lim_{t \le 1} \frac{D(t)}{t} = \frac{C(!=0)}{N^2}$$
: (17)

B. Finite Tim e and Length Scales

If the total current is strictly preserved, i.e. $[\hat{H}; \hat{J}] = 0$, the di usion constant D (t) is completely governed by the D rude weight D, i.e. D (t) = D t for all t. Consequently, transport is purely ballistic at each time, respectively length scale. Even if the total current does not represent a strictly conserved quantity, a non-zero D rude weight directly im plies that the di usion constant D (t) is still approximately given by the straight line D t in the lim it t ! 1 . How ever, at some nite time or length scale the di usion constant D (t) may nevertheless appear to be alm ost constant, i.e. D (t) D, as expected for di usive behavior. Such a behavior requires that the D rude weight D is not relevantly large (on the corresponding scale), the

niteness of D by itself is not crucial in this context. In fact, it is well-known that the classi cation of transport types for a given quantum system generally is a concept which crucially depends on the considered time or length scale, see Refs. 25,26,29, for example.

The above line of reasoning becomes also relevant in those situations where some model parameter induces a transition from a nite towards a zero D rude weight D, e.g. where D vanishes above some critical value of , say c. Then at this critical value $_{\rm C}$ a sharp transition from ballistic towards non-ballistic transport is to be expected at the in nite time scale. However, such a transition does not necessarily appear at some mite time, respectively length scale. Even if there was a transition, a sharp one would require at the critical value $_{\rm C}$ a sudden jump of the D rude weight D from a mite and relevantly large number (on the corresponding scale) to zero.

W e hence do not concentrate m erely on D rude weights and their niteness, although those are also discussed, of course. Instead of that we focus on the di usion constant D (t), as de ned in Eq. 13), at nite times and for nite system s as well. A coording to Eq. (13), we can evaluate the underlying current auto-correlation function directly in the time domain, i.e. C (t), instead of the frequency domain, i.e. C (!). This way we are not concerned with the problem s which m ay arise due to the fact that C (!) is a highly non-smooth function for a nite system. We particularly exploit that the D (t)-curve does not change at su ciently short time scales any more, when the size of a system becomes large enough. Thus, at those short time scales, interesting signatures of the in nitely large system may already be extractable for a system with an accessible size. In the following Secs. III-V this concept will be demonstrated in full detail.

III. ISING CHAIN W ITHIN A TILTED FIELD

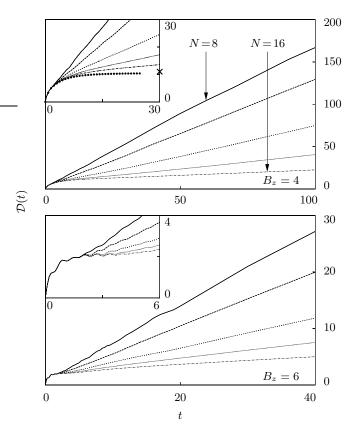


FIG.1: The di usion constant D (t), as given by Eq. (13), for energy transport in the Ising chain within a tilted eld in the high temperature limit (T = 1). Insets zoom in D (t) at short t. Param eters: J = 8, $B_x = 6.75$, $B_z = 4$ (top) as wellas $B_z = 6$ (bottom). A ll curves are evaluated num erically (exact diagonalization) for chain lengths N = 8, 10, :::, 16 (arrow s). The circles (top inset) represent additional data for N = 24, extracted from Ref. 21 and computed by the use of approximative num erical integrators. The cross (top inset) indicates the conductivity D_{bath} = 11 from Ref. 13⁵⁰, as obtained from a non-equilibrium bath scenario for the same set of param eters.

In the present Section we will study a rst example of a translationally invariant spin system. This system is

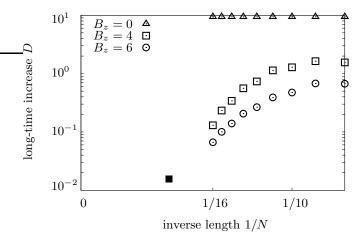


FIG. 2: The long-time increase D of the di usion constant D (t), the D rude weight, for energy transport in the Ising chain within a tilted eld at high temperatures (T = 1). Parameters: J = 8 and $B_x = 6.75$. All open symbols are evaluated numerically (by the use of exact diagonalization) for chain lengths N 16 and for z-components B_z 6. The led square is extracted from R ef. 21 and represents an upper bound for N = 24.

an Ising chain which is exposed to a, say, tilted m agnetic eld B . Concretely, its H am iltonian reads (~ = $1^{\frac{1}{2},21,22}$

$$\hat{\mathbf{h}} = \frac{J}{4} \hat{\mathbf{h}}_{+1} \hat{\mathbf{h}}_{+1} \hat{\mathbf{h}}_{-1} \hat{\mathbf{h}}_{+1} \hat{\mathbf{h}}_{-1} \hat{\mathbf{h}}_{-1$$

where B_z and B_x denote the z-component, respectively x-component of the total vector $B = (B_x; 0; B_z)$. Here, one might think of some magnetic eld which originally was in line with the z-direction and has been rotated about the y-axis with the angle = $\arctan(B_x=B_z)$.

In the H am iltonian (18) the operators i (i = x;y;z) are the standard Pauli matrices (corresponding to site); J denotes the coupling strength; and N represents the total num ber of sites. Throughout this work we use periodic boundary conditions, i.e. N + 1 1.

Due to the presence of the tilted magnetic eld, the only trivial sym metries are translational invariance and m irror sym metry²¹ such that the whole H ilbert space is decomposable into 2N decoupled subspaces with sim ilar dimensions. For the present model the component of the total spin $\hat{S} = 1 = 2^{1} \sum_{n=1}^{N} \hat{N}$ in B-direction (and any other direction) is non-preserved. Therefore magnetization (or spin) is not a suitable transport quantity here.

However, this model is appropriate to investigate the transport of energy, i.e. it allows to study the density dynam ics of the local quantities \hat{h} , see Eq. (18). Note that these quantities contain contributions from both the Ising interaction and the Zeem an energy. The respective

energy current \hat{J}^{E} is given by 13,21,22

$$\hat{J}^{E} = \begin{cases} \hat{h} & \hat{h}_{+1} \end{bmatrix} = \frac{B_{x} J}{8} (^{z} - \frac{x^{2}}{4}) (^{y} + 1) \end{cases}$$
(19)

and the factor 2 , as de ned in Eq. (7), reads

$$^{2} = \frac{1}{16} (J^{2} + 2B_{z}^{2} + 2B_{x}^{2}) :$$
 (20)

If the component B_z is identical to zero (= 90), the energy current (19) is strictly preserved. Furtherm ore, the H am iltonian (18) is well-known to be integrable. But it can become quantum chaotic for B_z € 0, e.g. for the special set of parameters J = 8, B_z = 4, B_x = 6:75 (59)^{13,21,22}. Recently, for exactly this parameter set, a strong evidence for di usive behavior has been found from non-equilibrium bath scenarios^{13,21,22}.

Fig.1 (top) shows the di usion constant D (t), as given by Eq. (13), for the above set of parameters. We observe that D (t) increases within the correlation time of the underlying current auto-correlation function but, already on this time scale, essentially the D rude weight governs the overall shape of the curve, at least for sm all lengths 8. But when N is increased, the D rude weight D Ν rapidly becom es smaller, ie D decreases faster than a power-law, see Fig. 2 (squares). In particular there is no need to assume a nite and relevant value for D in the therm odynam ic lim it N ! 1 . A lready for N 16 the D rude weight D is such small that the tendency of the di usion constant D (t) to gradually develop towards a horizontal line becom es visible. Nevertheless, only from those lengths which are available from num erically exact diagonalization a de nite conclusion may still be vaque, particularly conclusions about the time after which D (t) possibly remains constant and about the constant value D, too.

Fortunately, additional data is available in literature: In Ref. 21 the current auto-correlation function has been evaluated also by the use of an approximative numerical integrator. Based on this data the time evolution of the di usion constant D (t) can be extracted 51 for the length N = 24, see Fig. 1 (top inset). And in fact, for tim es which are larger than t 10 we observe that D (t) takes on a constant value D 10:5. The latter value further is in excellent agreem ent with the conductivities 10:3 from Ref.21 and D $_{\rm bath}$ = 11 from Ref.13 50 , D_{bath} as obtained therein for the same set of parameters from non-equilibrium bath scenarios. (In these works D bath is denoted by .)

W hen the z-component is decreased from $B_z = 4 \text{ dow n}$ to 0, di usive behavior eventually breaks down towards ballistic transport, because the current becomes strictly preserved for $B_z = 0$. Unfortunately, it is hardly possible to give a critical value for this transition, simply due to

the limited system sizes which are accessible by the use of exact diagonalization. However, such a value may be very unsharp for a continuous transition, i.e. if the D rude weight changes smoothly and does not jump suddenly from zero (or a nite, irrelevantly small number) to a nite, relevantly large number, cf. Sec.II.

Contrary, when the z-component is increased from B_z 4, the indications of di usive behavior become much more pronounced for the accessible system sizes, cf. Fig. 1 (bottom). Respective di usion constants may therefore be suggested for this parameter regime.

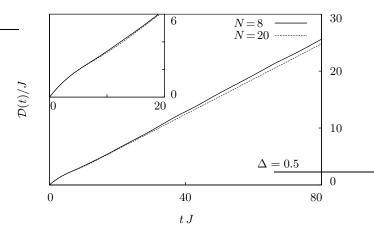


FIG.3: The di usion constant D (t), as given by Eq. (13), for m agnetization transport (spin transport) in the anisotropic H eisenberg chain (X X Z m odel) in the high temperature lim it (T = 1). Insets zoom in D (t) at short t. The curves are evaluated num erically (by the use of exact diagonalization) for the anisotropy parameter = 0.5 and for chain lengths N = 8 and 20.

IV. AN ISOTROPIC HEISENBERG CHAIN

In this Section we will investigate transport in the anisotropic H eisenberg chain (or X X Z m odel) as another and certainly m ore interesting example of a translation-ally invariant spin system. It is described by a H am iltonian of the form ($\sim = 1$)^{6,7,13,16}

$$\hat{H} = {\overset{X^{N}}{=}} \hat{h};$$

$$\hat{h} = {\overset{J}{=}} (^{x} ^{x} ^{x} _{+1} + ^{y} ^{y} _{+1} + ^{z} ^{z} _{+1})$$
(21)

with the anisotropy parameter \cdot . Independent from the concrete choice of \cdot , the H am iltonian (21) is integrable in term s of the B ethe A nsatz, see R ef. 1, for example.

In the presence of an external (uniform) magnetic eld B one may add to the Ham iltonian (21) a Zeem an term of the form $\hat{H}_B = B \hat{S}^z$. However, because the following investigation (at in nite temperature) will not depend on the concrete choice of B, we set B = 0 for simplicity.

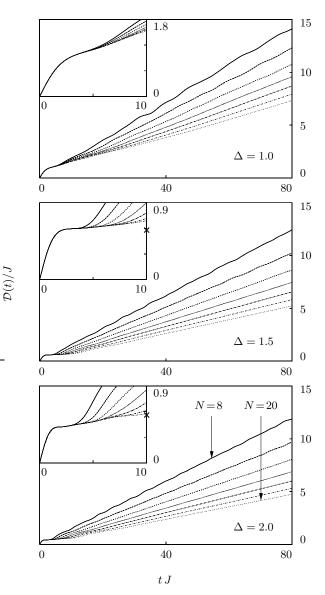


FIG.4: The di usion constant D (t), as given by Eq. (13), for m agnetization transport (spin transport) in the anisotropic H eisenberg chain (X X Z m odel) in the high tem perature lim it (T = 1). Insets zoom in D (t) at short t. The curves are evaluated numerically (by the use of exact diagonalization) for chain lengths N = 8, 10, :::, 20 (arrows) and for anisotropy parameters = 1:0 (top), 1:5 (m iddle), as well as 2:0 (bottom). One cross (m iddle inset) indicates the conductivity D to bath=J = 0.58 in Ref. 13^{50} , as found therein from a non-equilibrium bath scenario. A nother cross (bottom inset) represents the value $d_c = (^2J) = 0.56$ with the dc-conductivity $d_c = (J) = 0.14$ according to Ref. 15.

A swell-known, the Ham iltonian (21) is invariant under rotations about the z-axis, i.e. it com mutates with \hat{S}^z . A s a consequence \hat{H} can be diagonalized within decoupled subspaces with dimensions N over M + N =2, where M is the quantum number w.r.t. \hat{S}^z . M oreover, due to the translational invariance as well as the m irror sym m etry of (21), the problem can be reduced further by a factor

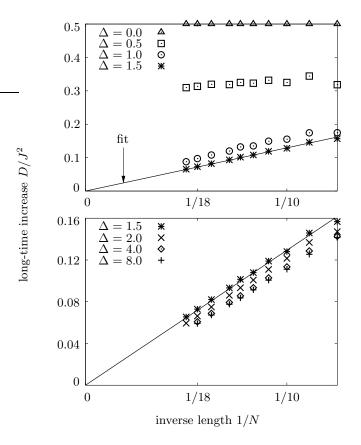


FIG.5: The long-time increase D of the di usion constant D (t), the D rude weight, for magnetization transport (spin transport) in the anisotropic H eisenberg chain (X X Z m odel) at high temperatures (T = 1). The symbols are evaluated numerically (by the use of exact diagonalization) for chain lengths N 20 and for anisotropy parameters 8. The line indicates a t for the special case of = 1:5.

2N.

Since \hat{S}^z represents a strictly conserved quantity, this model allows to investigate the density dynamics of the local quantities ^ =2, i.e. magnetization transport (or spin transport). The respective magnetization current \hat{J}^s is given by^{6,7,13,16}

$$\hat{J}^{S} = \overset{X^{N}}{\stackrel{\gamma}{}} \hat{J}^{S};$$

$$\hat{J}^{S} = \{ [\frac{1}{2} \stackrel{\gamma^{z}}{}; \hat{h}] = \frac{J}{4} (\stackrel{\gamma^{x}}{} \stackrel{\gamma^{y}}{}_{+1} \stackrel{\gamma^{y}}{}_{+1})$$
(22)

and the factor 2 , as de ned in \mathbb{Q}), takes on the xed value 1=4.

Sim ilarly, an energy current can be also introduced via the relation $\hat{J}^E = \{ [\hat{h}; \hat{h}_{+1}] \}$. But, since its commutator with the Ham iltonian (21) vanishes exactly, this current is strictly conserved such that energy transport is purely ballistic at each time-and length-scale (and for all nite tem peratures, see R ef. 19).

Except for the special case of = 0 (XY model) the magnetization current is non-preserved. On that account it could be in principle possible to individual distribution for non-zero anisotropies. Nevertheless, in the literature there is strong evidence that such a behavior is restricted to the regime > 1 only^{1,2,4,5,6,7,8,11,13,14,16}, most promising appear those which are close to $1.5^{13,14,16}$. Those expectations are also due to results on the D rude weight D^{1,4,8}, e.g. Bethe Ansatz approaches suggest that D is nite for the regime < 1 and zero for the regime $> 1^{1,8}$. Still controversial is the special case of = 1, where D m ay be already zero¹ or not⁸.

For completeness, we also show numerical results for the D rude weight in Fig. 5, although respective data can be found already in Ref. 4, also obtained by the use of exact diagonalization and additionally extrapolated to N ! 1 . This data can be transferred directly to the present investigation, if the concrete values for the D rude weight are multiplied by a factor $1=(^2) = 4=$. Further results on D rude weights from exact diagonalization can be found in, e.g. Refs. 2,5,6.

A. An isotropies < 1

Fig. 3 shows the di usion constant D (t), as de ned in Eq. (13), for the anisotropy parameter = 0.5. For N =8 the D nude weight D determ ines the overall shape of the D (t)-curve, i.e. on all time scales D (t) is very close to the straight line D t. There is only an insigning cantileviation from this line at short times scales below the correlation time of the underlying current auto-correlation function, see Fig. 3 (inset). For N = 20, i.e. when the length of the chain is more than doubled, the D (t)-curve remains practically the same. On that account it appears to be justimed to assume a similar curve in the therm odynamic limit N ! 1. This assumption is consistent with the extrapolation of the D nude weight in Ref. 4, see Fig. 5 (squares), too. We may therefore suggest purely ballistic behavior for the case = 0.5.

N ote that Sirker et al. have recently presented results in R ef. 12 which point towards a coexistence of di usive and ballistic dynamics, where the ballistic distribution is small due to a small D rude weight. Even though we reproduce that the D rude weight is large for N 20 and does not depend signi cantly on N, we can not exclude the possibility that the D rude weight eventually becomes small for N 20, of course.

B. Anisotropies > 1

In Fig. 4 (middle) we display the di usion constant D (t) for the anisotropy = 1.5. We observe that D (t) increases at short time scales, i.e. within the correlation time of the underlying current auto-correlation function C (t), and then remains approximately constant for an interval at intermediate time scales, i.e. a \plateau" is

form ed at those times. Finally, a renewed increase takes place on long time scales which is completely governed by the D rude weight, or by the zero-frequency distribution of C (!). Note that the plateau can not be seen, if zero- and

nite-frequency parts are treated separately from each other. It is a feature which arises from a combination of both contributions.

The above plateau remarkably is already visible for N = 8. M oreover, its \height" does not change with N, while its \width" seems to increase gradually, see Fig. 4 (middle inset). The latter increase particularly appears to be plausible, because the D rude weight is commonly expected to vanish in the therm odynam ic lim it N ! 1, as already outlined above. W e hence m ake the educated guess that the plateau of D (t) will be continued to, say, arbitrary long times, when only N becomes su ciently large, e.g. N ! 1. Then the height D = J0:60 directly determines the concrete value of the di usion constant, of course. And indeed, the latter value for D also is in excellent agreem ent with the conductivity $D_{bath}=J = 0.58$ in Ref. 13⁵⁰, as found therein from a non-equilibrium bath scenario. A lthough a respective gure is not show n for = 1:6, such an agreem ent is additionally obtained with the results in Ref. 16, namely D = J0:55 and $D_{\text{bath}}=J = 0.585$ 0.020. (In these works D_{bath} is denoted by .) Those quantitative agreem ents support the correctness of our guess and the emergence of di usive transport appears to be veried for those which are close to 1:5.

Independent from the above arguments regarding the long-time extrapolation for N ! 1, we should mention that for N = 20 the D (t)-curves have already converged for those times which are shorter than t 8=J, see Fig.4 (middle inset). Due to Eq. (12), this time corresponds to a length scale W on the order of about 3 sites. Thus, at least for W 3 the dynamics should be known.

For larger anisotropy parameters we nd a similar situation: Again there is a clearly developing plateau at intermediate time scales, see Fig. 4 (bottom) for the case

= 2.0. For the accessible system sizes, however, the nalplateau height D does not seem to be reached yet, i.e., D can not be read o with the same accuracy, as done before for 1.5. For comparison we hence indicate in Fig. 4 (bottom inset) the quantity $d_c = (^2J) = 0.56$ with the dc-conductivity $d_c = (J) = 0.14$ according to R ef. 15, obtained therein from an analysis on the basis of the standard G reen-K ubo form ula. The good agreem ent with this result is noticeable.

C. Anisotropy = 1

As already mentioned above, it is still controversial, whether or not the D rude weight is nite in the limit N ! 1, when becomes exactly 1:0. However, let us for the moment assume that the D rude weight is indeed

nite in that limit. Then at the in nite time scale the di usion constant D (t) is completely governed by this

non-zero D rude weight and increases linearly. At nite time scales, however, D (t) m ay still appear to be alm ost constant and feature a plateau like the one for the case

= 1.5. In principle such a plateau can be very wide, if only its height is large in comparison with the D rude weight D such that the niteness of D is by itself not crucial in this context, cf. Sec. II.

We hence show in Fig. 4 (top) the di usion constant D (t) for the special case = 1. The initial short-time increase directly passes into the nal long-time increase, ie in between a horizontal line is not observable for the accessible system sizes. Nevertheless, we can not exclude the possibility that a plateau with a height on the order of 1:0 will eventually develop, when the system size D=J is further increased, cf. Fig. 4 (top inset). W e m ay thus compare this value for D with the extrapolated D rude weight $D = J^2$ 0:025 in Ref. 4⁵², for example. (The latter extrapolated D is about 1=4 of the long-time slope for N = 20, cf. Figs. 4 and 5.) By the use of the rough estimation D to t;†=D 1 we directly obtain that an interval with D (t) D can not be wider than som e 40=J, respectively length scale time scale <u>t</u>2 t_j ₩ 2 Wıj 9. Thus, if the above extrapolation for the D rude weight was indeed correct, di usion would be restricted to very few sites only. Contrary, if the D rude weight was zero (or a nite, irrelevantly sm all num ber), di usion could occur for a possible arbitrary number of sites, of course.

V. HEISENBERG CHAIN WITHIN AN ALTERNATING FIELD

In this Section we are going to concentrate exclusively on the pure Heisenberg chain, i.e. = 1, and investigate another modi cation of the Ham iltonian 21) which m ay lead to di usive transport. Such a modi cation certainly is the incorporation of disorder, i.e. coupling constants or eld strengths which vary random ly from one site to another^{9,10,23,53,54}. But the investigation of disorder is num erically rather challenging and conceptually m ore subtle due to the localization phenom enon, even for a non-interacting single-particle system ^{29,55}. Instead we will consider another scenario w ithout disorder, where the Heisenberg chain is exposed to a strictly alternating eld. This scenario is concretely described by the Ham iltonian (21) and an additional Zeem an term of the form ^{13,16}

$$\hat{H}_{B} = \frac{X^{N}}{2} \frac{B + (1)}{2} B^{2} r^{2}; \qquad (23)$$

where B is the deviation from the mean B.As already done before, we may set B = 0 for simplicity.

The presence of the Zeem an term (23) does not a ect the commutation of \hat{H} and \hat{S}^z , i.e. the Ham iltonian can be diagonalized within decoupled M -subspaces, too. As long as N is even, there also is translational invariance

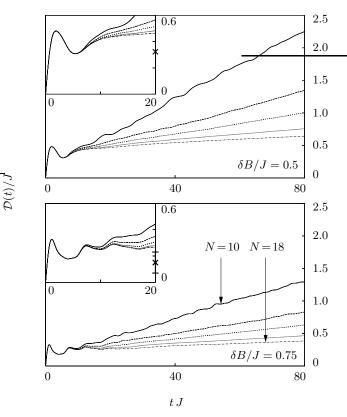


FIG.6: The di usion constant D (t), as given by Eq. (13), for m agnetization transport (spin transport) in the H eisenberg chain within an alternating eld in the high tem perature lim it (T = 1). Insets zoom in D (t) at short t. The curves are evaluated num erically (by the use of exact diagonalization) for chain lengths N = 10, 12, :::, 18 (arrows) and for eld strengths B = J = 0.5 (top) as well as 0:75 (bottom). The crosses (insets) indicate the conductivities $D_{bath} = J = 0.323$ 0:010 and 0:15 0:08 in Ref. 16, as obtained from a non-equilibrium bath scenario.

(w.r.t two sites) such that the problem can be reduced further by a factor N =2. (There is no m irror symmetry for even N .)

Since \hat{S}^z still represents a strictly conserved quantity, the present m odel allows to investigate the transport of m agnetization w.r.t. the eld parameter B. Note that the respective current \hat{J}^S and factor ² are identical to those in Sec. IV. When B is increased from zero and become s comparative with the coupling strength J, the m odelundergoes a transition to quantum chaos¹³, i.e. one m ay assume that the latter transition already is a rst pointer towards the onset of di usion. Even though it is entirely independent from those assumptions, we start our investigation with B=J=0.5.

For B = J = 0.5 the curve for the di usion constant D (t) has changed from Fig. 4 (top) into Fig. 6 (top). In particular the initial short-time increase does not directly pass into the nal long-time increase any more. Instead there is an oscillation in between such that, at the rst view, the situation appears to be much more complicated

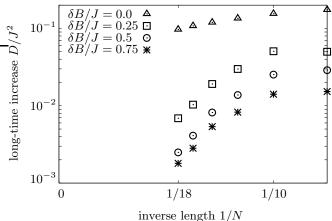


FIG.7: The long-time increase D of the di usion constant D (t), the D rude weight, for magnetization transport (spin transport) in the H eisenberg chain within an alternating eld at high temperatures (T = 1). The symbols are evaluated numerically (by the use of exact diagonalization) for chain lengths N 18 and for eld strengths B = J = 0.75.

than a simple horizontal line. However, for N = 18 the D (t)-curve has already converged until the end of this oscillation, see Fig. 6 (top inset). Exactly at this position the curve seems to gradually develop a plateau with a height on the order of D 0.42 J. The plateau becomes visible, since the D nude weight rapidly decreases with N, i.e. it is about one order of m agnitude sm aller for N = 18 than for N = 8, cf. Fig. 7 (circles). Note that the D nude weight does not fill ll a simple 1=N -dependence and decays faster than a power-law. Thus, there is no need to suppose a nite and relevant D nude weight in the lim it N ! 1.

Remarkably, the above suggested D for B = J = 0.5agrees well with the conductivity $D_{bath} = 0.323 \quad 0.010$ from Ref. 16, as found therein from a non-equilibrium bath scenario. The deviation from this conductivity is on the order of 30% solely. How ever, the sm all deviation may be explained as follows: In Ref. 16 the conductivity is evaluated by the use of the Lindblad equation, i.e., it is extracted from the steady state of a nite chain which is at both ends weakly coupled to baths at di erent tem peratures. This weak bath-coupling is essential for the validity of the Lindblad approach. But, for a nite chain, a too weak bath-coupling may also yield a value D_{bath} which is lower than the correct value, say, D, see Ref. 31. Since in Ref. 16 the independence of the conductivity from the bath-coupling strength is not analyzed in detail, we suppose that the above deviation results from a slightly too weak coupling of chain and reservoirs.

For larger eld param eters B suggestions are less reliable, since the initial oscillations of the D (t)-curves becom e m uch m ore pronounced, as already visible in F ig. 6 (bottom). Even though there are oscillations, D (t) still rem ains strictly positive, i.e. those oscillations probably are no pointer tow ards insulating behavior. N ote that de nite conclusions can not be made for the parameter regime B = J < 0.5, since the curves for D (t) continuously change from Fig. 4 (top) into Fig. 6 (top), i.e. one basically is concerned with the problem that the D rude weight governs the overall shape of the curve, at least for accessible system sizes.

VI. SUMMARY AND CONCLUSION

In the present paper we have investigated transport in several translationally invariant spin-1=2 chains in the special lim it of high tem peratures. We have concretely considered spin transport in the anisotropic Heisenberg chain, in the pure Heisenberg chain within an alternating eld, and energy transport in an Ising chain which is

exposed to a tilted eld.

To this end we have rstly reviewed on a recently derived connection between the evolution of the variance of som e \typical" inhom ogeneous non-equilibrium density and the current auto-correlation function at nite tim es^{34} . In the limit of in nitely long times this connection was shown to yield a generalized E instein relation which relates the di usion constant (in the absence of any external force) to the dc-conductivity (as the linear response coe cient in the presence of an external force, i.e. as evaluated from the standard G reen-K ubo form $ula^{38,39}$). However, we have additionally dem onstrated that the great advantage of the above connection is given by its direct applicability at nite times and for

nite system s, e.g. at short times interesting signatures of an in nitely large system may be extractable for a system with an accessible size.

By means of numerically exact diagonalization we have indeed observed strong indications for di usive behavior in the considered spin chains for a range of model parameters. Moreover, the suggested di usion constants have been found to be in quantitative agreement with recent results on di usion coe cients which were obtained for the same spin chains from numerically involved investigations of non-equilibrium bath scenarios in Refs. 13,16,21,22. A mongst all those and our notings at high temperatures the emergence of di usive transport of magnetization appears to be veri ed in the anisotropic H eisenberg chain with the anisotropy parameter $= 1.5^{13,16}$, despite the integrability of the model. It is known that the onset of quantum chaos is not a su cient condition for di usion^{9,10} but the latter result suggests also that non-integrability is not necessary at all.

Unfortunately, it is still an open question whether spin transport in the pure H eisenberg chain is di usive or ballistic. Sim ply by the use of num erically exact diagonalization we were not able to reach those system sizes which are required for any de nite conclusion on that question.

Therefore the next step certainly is the application of approximate methods in order to obtain the current auto-correlation function at nite times, either numericalones, e.g. Suzuki-Trotter decom positions^{56,57}, or analytical ones, e.g. projection operator techniques^{29,32,58,59} or moment methods^{17,18}. Approximative methods will also be in indispensable, when the investigation is extended from one-dimensional spin chains to, e.g. moredimensional spin lattices.

A part from the above m ethodic details, a physically interesting question is the dependence of transport on temperature, of course. Since the connection between the evolution of the variance and the current auto-correlation function is not restricted to in nite temperature, further investigations may be done in this direction, too. How - ever, we expect that for low temperatures the convergence of the di usion constant at nite times is much slower, when the system size is increased. Thus, for low temperatures conclusions on the basis of a nite system may be less reliable.

A cknow ledgm ents

We sincerely thank H.W ichterich, M.M ichel and F.Heidrich-Meisner for fruitful discussions. We further gratefully acknowledge nancial support by the Deutsche Forschungsgemeinschaft.

E lectronic address: rsteinig@ uos.de

- ¹ X.Zotos, Phys.Rev.Lett. 82, 1764 (1999).
- ² B.N.Narozhny, A.J.M illis, and N.Andrei, Phys.Rev.B 58, R2921 (1998).
- ³ M .M ichel, M .H artm ann, J.G em m er, and G .M ahler, Eur. Phys. J.B 34, 325 (2003).
- ⁴ F.Heidrich-Meisner, A.Honecker, D.C.Cabra, and W. Brenig, Phys.Rev.B 68, 134436 (2003).
- ⁵ D.A.Rabson, B.N.Narozhny, and A.J.M illis, Phys. Rev.B 69,054403 (2004).
- ⁶ F.Heidrich-Meisner, A.Honecker, and W.Brenig, Eur. Phys.J.SpecialTopics 151, 135 (2007).
- ⁷ X. Zotos and P. Prelovsek, Interacting Electrons in Low Dimensions (Kluwer Academic Publishers, 2003), vol. 25 of Physics and Chemistry of Materials with Low-Dimensional Structures, chap. Transport in One-DimensionalQuantum Systems.
- ⁸ J.Benz, T.Fukui, A.K lum per, and C.Scheeren, J.Phys. Soc.Jpn.Suppl. 74, 181 (2005).
- ⁹ R. Steinigeweg, J. Gemmer, and M. Michel, Europhys. Lett. 75, 406 (2006).
- ¹⁰ L.F.Santos, Phys. Rev. E 78, 031125 (2008).
- ¹¹ K. Fabricius and B. M. McCoy, Phys. Rev. B 57, 8340 (1998).

- ¹² J. Sirker, R. G. Pereira, and I. A eck, arX iv:0906.1978 (2009).
- ¹³ T. Prosen and M. Znidaric, J. Stat. Mech. 2009, P 02035 (2009).
- ¹⁴ S.Langer, F.Heidrich-Meisner, J.Gemmer, I.P.McCulloch, and U.Schollwock, Phys.Rev.B 79, 214409 (2009).
- ¹⁵ P.Prelovæk, S.ElShawish, X.Zotos, and M.Long, Phys. Rev.B 70, 205129 (2004).
- ¹⁶ M .M ichel, O .H ess, H .W ichterich, and J.G em m er, Phys. Rev.B 77, 104303 (2008).
- ¹⁷ U.Brandt and J.Stolze, Z.Phys.B 64, 327 (1986).
- ¹⁸ J.M.R.Roldan, B.M.M. Coy, and J.H.H.Perk, Physica A 136, 255 (1986).
- ¹⁹ K. Sakai and A. K lum per, J. Phys. A: M ath. Gen. 36, 11617 (2003).
- ²⁰ K.Saito, Europhys. Lett. 61, 34 (2003).
- ²¹ C.Meja-Monasterio, T.Prosen, and G.Casati, Europhys. Lett. 72, 520 (2005).
- ²² C.Meja-Monasterio and H.W ichterich, Eur.Phys.J.SpecialTopics 151, 113 (2007).
- ²³ A. Karahalios, A. M etavitsiadis, X. Zotos, A. Gorczyca, and P. Prelovsek, Phys. Rev. B 79, 024425 (2009).
- ²⁴ K. Saito, S. Takesue, and S. M iyashita, Phys. Rev. E 61, 2397 (2000).
- ²⁵ J.Gemmer, R.Steinigeweg, and M.Michel, Phys.Rev.B 73, 104302 (2006).
- ²⁶ R.Steinigeweg, H.-P.Breuer, and J.Gemmer, Phys.Rev. Lett. 99, 150601 (2007).
- ²⁷ L.-A.W u and D. Segal, Phys. Rev. E 77, 060101 (R) (2008).
- 28 A.Rosch and N.Andrei, Phys.Rev.Lett.85,1092 (2000).
- ²⁹ R. Steinigeweg, J. Gemmer, H.-P. Breuer, and H.-J. Schmidt, Eur. Phys. J. B 69, 275 (2009).
- ³⁰ H.Castella, X.Zotos, and P.Prelovsek, Phys.Rev.Lett. 74, 972 (1995).
- ³¹ R. Steinigeweg, M. Ogiewa, and J. Gemmer, Europhys. Lett. 87, 10002 (2009).
- ³² H.-P. Breuer and F. Petruccione, The Theory of Open Quantum Systems (Oxford University Press, 2007).
- ³³ H.W ichterich, M.J.Henrich, H.-P.Breuer, J.Gemmer, and M.M ichel, Phys. Rev. E 76, 031115 (2007).
- ³⁴ R. Steinigeweg, H. Wichterich, and J. Gemmer, arXiv:0906.2113 (2009).
- ³⁵ G.Lindblad, Commun.Math.Phys. 48, 119 (1976).
- ³⁶ J.Dalbard, Y.Castin, and K.M Imer, Phys.Rev.Lett. 68, 580 (1992).
- ³⁷ K.M lm er and Y.Castin, Quantum Sem iclass.Opt.8,49

(1996).

- ³⁸ R. Kubo, M. Yokota, and S. Hashtisume, Statistical Physics II: Nonequilibrium Statistical Mechanics, vol. 31 of Solid State Sciences (Springer, 1991), 2nd ed.
- ³⁹ G.D.M ahan, M any Particle Physics, Physics of Solids and Liquids (Springer, 2000), 3rd ed.
- ⁴⁰ J.M.Luttinger, Phys. Rev. 135, A 1505 (1964).
- ⁴¹ R.Zwanzig, Annu.Rev.Phys.Chem.16,67 (1965).
- ⁴² F. Bonetto, J. Lebow itz, and L. Rey-Bellet, M athem atical Physics 2000 (W orld Scienti c Publishing Company, 2000), chap.Fourier's Law: A Challenge to Theorists.
- ⁴³ S.Lepri, R.Livi, and A.Politi, Phys.Rep. 377, 1 (2003).
- ⁴⁴ P.L.G arrido, P.I.Hurtado, and B.N adrowski, Phys. Rev. Lett. 86, 5486 (2001).
- ⁴⁵ S.Goldstein, J.L.Lebow itz, R.Tum ulka, and N.Zanghi, Phys.Rev.Lett. 96, 050403 (2006).
- ⁴⁶ S.Popescu, A.J. Short, and A.W inter, Nature Phys. 2, 754 (2006).
- ⁴⁷ P.Reim ann, Phys. Rev. Lett. 99, 160404 (2007).
- ⁴⁸ C.Bartsch and J.G em m er, Phys.Rev.Lett. 102, 110403 (2009).
- ⁴⁹ M.Michel, J.Gemmer, and G.Mahler, Phys.Rev.Lett. 95, 180602 (2005).
- ⁵⁰ There system atically is a factor 2 between the di usion constants in the present work and the conductivities in R ef. 13 for both examples in Secs. IV and III.W e suppose that this factor 2 has been m issed in the de nition of the currents in R ef. 13.
- ⁵¹ In Ref. 21 the current auto-correlation function C (t) has been normalized to 1, i.e. C (0) 1. In order to extract the exact value for the di usion constant D (t), one has to know that C (0) = N $2^{N} B_{x}^{2} J^{2}$ =32. O ne has to incorporate additionally that in Ref. 21 the time axis is stretched by a factor 2.
- ⁵² The D rude weight D 0:020 in Ref. 4 m ust be multiplied by the factor $1=(^2) = 4=$.
- ⁵³ Y. Avishai, J. Richert, and R. Berkovits, Phys. Rev. B 66, 052416 (2002).
- ⁵⁴ L.F. Santos, J.Phys.A: Math.Gen. 37, 4723 (2004).
- ⁵⁵ P.W .Anderson, Phys. Rev. 109, 1492 (1958).
- ⁵⁶ H.F.Trotter, Proc.Am.M ath.Soc.10, 545 (1959).
- ⁵⁷ M.Suzuki, Phys.Lett.A 146, 319 (1990).
- ⁵⁸ S.Nakajima, Progr. Theor. Phys. 20, 948 (1958).
- ⁵⁹ R.Zwanzig, J.Chem.Phys. 33, 1338 (1960).