Zero Sound in Dipolar Ferm iGases

ShaiRonen and John L.Bohn

JILA and Department of Physics, University of Colorado, Boulder, Colorado, USA

(Dated: February 22, 2024)

Abstract

We study the propagation of sound in a hom ogeneous dipolar gas at zero tem perature, known as zero sound. We nd that undam ped sound propagation is possible only in a range of solid angles around the direction of polarization of the dipoles. Above a critical dipole moment, we nd an unstable mode, by which the gas collapses locally perpendicular to the dipoles' direction.

E lectronic address: bohn@murphy.colorado.edu

I. IN TRODUCTION

At ultracold temperatures, the usual propagation of them odynam ic sound waves in a gas is suppressed due to the rarity of collisions. Nevertheless, in a Ferm i gas, collective excitations known as zero sound can still propagate even at zero temperature [1, 2]. These excitations involve a deform ation of the Ferm i surface in a way distinguished from that of ordinary sound. The theory of zero sound has been applied in the past to isotropic, two component Ferm i liquids. Depending on the properties and strength of the interaction, one observes the possibility of di erent propagation modes (longitudinal or transverse) as well as the possibility of no zero sound propagation at all. Zero sound has been measured experimentally in liquid He-3 [3, 4] in which both longitudinal and transverse modes of zero sound co-exist. Another type of collective excitations that exist for two component Ferm i liquids is spin-dependent vibrations known as spin waves.

Here we shall be interested in zero sound in a hom ogeneous, single component dipolar Ferm i gas, where all the dipoles are oriented in one direction by an external eld. In particular we are interested in the question of how zero sound propagation is a ected by the long range and anisotropic nature of the dipolar interaction. In the case of Bose-Einstein condensates (BEC's), strong dipolar e ects have been observed in a gas of Chromium -52 atom swith relatively big magneticm om ents [5, 6, 7]-for a recent review of dipolar BEC's see [8]. In the case of Fermi gases, the atom ic magnetic dipolar interaction is sm all compared to the Fermi energy, so it may be hard to observe dipolare ects. How ever much strongere ects are expected in an ultracold gas of hetronuclear molecules with electric dipoles, where the dipolar interaction is considerably larger (such an ultracold gas of ferm ionic KRb m olecules has been recently realized in experiment [9, 10]). Previous theoretical work on ultracold dipolar Ferm i gases studied their ground state properties and expansion dynamics in the norm alphase [11, 12, 13, 14], as well as BCS super uidity [15, 16]. It has been shown that both the critical temperature for the super uid transition, and the BCS order parameter, are sensitive to the aspect ratio of the trap. In the case of a cigar trap, the order param eter becomes non-monotonic as a function of distance from the center of the trap, and even switches sign. However, zero sound refers to phenom ena in the norm alphase, therefore we are interested in the regime of tem peratures which are well below the Ferm i tem perature T_F, but still above the critical BCS tem perature. Zero sound in Ferm i dilute gases of alkali type (with contact interactions), in the crossover from 3D to 2D, has been recently studied in Ref. [17].

An interesting result due to M iyakawa eta al. ([12], [13]) is that the Ferm i surface of a dipolar gas is deformed. They postulated an ellipsoidal variational ansatz for the Ferm i surface, and by m inimizing the total energy of the system, found that that it is deformed into a prolate ellipsoid in the direction of the polarization of the dipoles. As a preliminary to studying zero sound, one of our aims in the present work is to compute numerically the equilibrium Ferm i surface, and thus, along the way, also check the reliability of the variationalm ethod.

This paper is organized as follows. In section (II) we nd numerically the shape of the Ferm i surface of a dipolar Ferm i gas at equilibrium, and compare it with the variational method. In section (III) we study the zero sound in this gas, and how it depends on the direction of propagation and the strength of the interaction. We also nd the instability of the gas above a critical dipolar interaction strength, manifested in the appearance of a complex eigenfrequency. Finally we present our conclusions in section (IV).

II. SHAPE OF THE FERM I SURFACE

We consider a hom ogeneous, single component, dipolar gas of ferm ions with mass m and magnetic or electric dipole moment d. The dipoles are assumed to be polarized along the z-axis. It is significant that dipolar ferm ions continue to interact in the zero-temperature limit, even if they are in identical internal states. This is a consequence of the long-range dipolar interaction. The system is described by the Ham iltonian:

$$H = \sum_{i=1}^{X^{N}} \frac{h^{2}}{2m} r_{i}^{2} + \sum_{i \in j}^{X} V_{dd} (r_{i} r_{j}); \qquad (1)$$

where $V_{dd}(\mathbf{r}) = (d^2 = r^3) (1 \quad 3z^2 = r^2)$ is the two-body dipolar interaction. We use the sem iclassical approach in which the one-body density matrix is given by [12]

$$(\mathbf{r};\mathbf{r}^{0}) = \frac{Z}{(2)^{3}} \frac{d^{3}k}{(2)^{3}} f \frac{\mathbf{r} + \mathbf{r}^{0}}{2}; \mathbf{k} e^{i\mathbf{k} (\mathbf{r} - \mathbf{r}^{0})}; \qquad (2)$$

where f(r;k) is the W igner distribution function. The number density distributions in real and momentum space are given by

$$n(\mathbf{r}) = (\mathbf{r};\mathbf{r}) = \frac{Z}{Z} \frac{d^{3}k}{(2)^{3}} f(\mathbf{r};\mathbf{k})$$
(3)
$$n(\mathbf{k}) = (2)^{3} d^{3}rf(\mathbf{r};\mathbf{k}):$$

W ithin the Thom as Ferm iD irac approximation, the total energy of the system is given by $E = E_{kin} + E_d + E_{ex}$, the sum of kinetic, dipolar and exchange energies, where:

$$E_{kin} = \frac{Z}{(2)^{3}} \frac{d^{3}k}{2m} \frac{h^{2}k^{2}}{2m} f(r;k); \qquad (4)$$

$$E_{d} = \frac{1}{2}^{Z} d^{3}r d^{3}r^{Q}V_{dd} (r r^{0})n (r)n (r^{0}); \qquad (5)$$

$$E_{ex} = \frac{1}{2} \begin{bmatrix} z & d^{3}r & d^{3}r^{0} \\ d^{3}r & d^{3}r^{0} \end{bmatrix} \frac{d^{3}k}{(2)^{3}} \begin{bmatrix} d^{3}k^{0} & d^{3}k^{0} \\ \frac{d^{3}k^{0}}{(2)^{3}} V_{dd} (r - r^{0})e^{i(k - k^{-0})} (r - r^{0}) \\ f & \frac{r + r^{0}}{2}; k = \frac{r + r^{0}}{2}; k^{0} :$$
(6)

We shall consider a hom ogeneous system of volum e V with number density n_f . Let k_F be the Ferm i wave number of an ideal Ferm i gas with that density. Then n_f is related to k_F by $n_f = k_F^3 = (6^{-2})$. For an hom ogeneous gas the exchange energy can be rewritten as

$$E_{ex} = V = 2^{Z} \frac{d^{3}k}{(2)^{3}} \frac{d^{3}k^{0}}{(2)^{3}} f(k) f(k^{0}) \nabla_{dd} (k k^{0});$$
(7)

Here we have used the Fourier transform of the dipolar potential, $\nabla_{dd}(q) = (4 = 3)d^2 (3 \cos^2 q = 1)$ where q is the angle between the momentum q and the direction of polarization, which is chosen to be along the k_z -axis.

For a hom ogeneous gas, the distribution function f is a function of k only. For an ideal gas or for a gas with isotropic interactions at zero tem perature, it is given by $f(k) = (k_F k)$, where (k) is Heaviside's step function. This describes a Ferm i sphere with radius k_F . In the case of dipolar gas, M iyakawa et al.([12], s[13]) postulated the following variational ansatz:

$$f(k) = k_F^2 - \frac{1}{2}(k_x^2 + k_y^2) - {}^2k_z^2;$$
 (8)

It is then possible to determ ine variationally the parameter that m in in izes the total energy of the system. In general it is found that < 1, namely the Ferm i surface is deformed into a prolate spheroid. This occurs due to the exchange interaction (Eq. (7)) being negative along the direction of polarization.

We shall rst be interested here in nding the accuracy of this variational method, and also derive some analytical results for the exchange energy, in a similar fashion to the well known exchange energy of a hom ogeneous electron gas.

Instead of directly m inim ising the total energy, our starting point is that the quasi-particle energy (k) $\frac{(2)^3}{V} - \frac{E}{f}$ on the Ferm i surface (i.e., the chem ical potential) must be constant in equilibrium. The quasi-particle energy is given by:

$$(k) = \frac{h^2 k^2}{2m} \qquad \frac{d^3 k^0}{(2)^3} f(k^0) \nabla_{dd} (k = k^0):$$
(9)

Further we shall assume that f(k) is either 0 or 1, that is, there is a well de ned and sharp Ferm i surface. Our rst calculation is perturbative. For small d, the solution of (k) = constant, is found. Let \hat{n} be a unit direction vector in k-space. Let $k = k\hat{n}$ lie on the

(deformed) Fermisurface. Then we have:

$$k = \hat{n} \quad k_{\rm F} + \frac{m}{k_{\rm F} h^2} \frac{d^3 k^0}{(2)^3} f(k^0) \tilde{V}_{\rm dd}(k_{\rm F} \hat{n} - k^0); \qquad (10)$$

where, for weak interaction, f on the right side can be taken to be the distribution function of an ideal gas. The integral can be evaluated analytically by using the convolution theorem, with the result:

$$k() = k_{\rm F} + \frac{1}{9} \frac{{\rm m} {\rm d}^2 k_{\rm F}^2}{{\rm h}^2} - 3\cos^2() - 1;$$
 (11)

where is the angle between \hat{n} and the z-axis. For small d, Eq. (11) is consistent with a Ferm i surface of slightly ellipsoidal shape, Eq. (8), with $= 1 - \frac{2}{9} \frac{m d^2 k_F}{h^2}$. This con rm s that the ellipsoidal ansatz is indeed correct for small d. The corresponding energy is then

$$E = V = \frac{h^2 k_F^5}{m} \frac{1}{20^2} \frac{1}{405^4} \left(\frac{m d^2 k_F}{h^2}\right)^2 ; \qquad (12)$$

and the chem ical potential is

$$= \frac{h^2 k_F^2}{2m} \quad 1 \quad \frac{28}{405^2} \left(\frac{m \, d^2 k_F}{h^2}\right)^2 : \qquad (13)$$

Next, for arbitrary d, we solve numerically for (k) = constant. The calculation is a self consistent iterative generalization of the perturbative calculation above, where the constant is adjusted to obtain a xed number of particles.

It is convenient to present our results in terms of a dimensionless parameter

$$D \qquad \frac{m d^2}{h^2} k_F; \qquad (14)$$

which signi es the strength of the dipolar interaction between two particles separated by a distance $1=k_F$, in units of the Ferm i energy. This dimensionless expression appears in the equations for E=V and above. For reference, a gas density of 10^{12} cm⁻³ with dipole m on ent of 1 D ebye, and atom ic m ass of 100 am u, has D = 5.8. In Fig. (1) we compare the Ferm i surface found numerically with the variational Ferm i surface for a strongly interacting dipolar gas with D = 12.0. We see that even for this relatively strong interaction, the variational method works quite well. The actual Ferm i surface is not exactly an ellipsoid and is slightly less prolate.

In Fig. (2a) we compare the exact and variational results for the aspect ratio of the Ferm i surface shape, and in Fig. (2b) we compare the chem ical potentials. For both quantities the variational method generally works very well.

Since our numerical results are close to those obtained by the variational method, we might also expect an instability, due to the inverse compressibility becoming negative, to occur around D 12:5, as found in Ref. [13]. However, a cautionary note is in place, since for such strong interactions one can expect deviations from the mean eld theory, which might stabilize the gas – as occurs in the case of a two-component Ferm i gas with negative contact interactions [18].

Recently, it has been suggested [14] that for strong enough dipolar interactions, bi-axial nem atic phase should appear. Namely, above a critical interaction strength, the Ferm i surface will distort into an ellipsoid with three di erent sem i-axis, spontaneously breaking cylindrical symmetry. In our work, we assumed from the start that cylindrical symmetry of the equilibrium state is not broken, However, the bi-axial phase was predicted to occur around D 30, which is above the compressional instability limit of D = 95. In what follows, we shall restrict ourselves to discuss zero sound for D < 95. In fact, we nd below that the gas becomes unstable and collapses even below this limit.

6

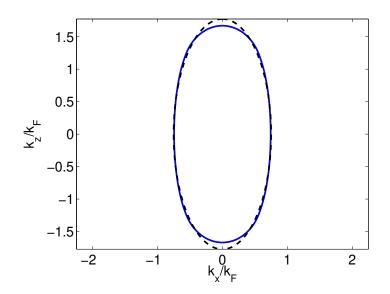


FIG. 1: Shape of the Ferm i surface of a hom ogeneous dipolar gas with interaction strength D = 12:0. Solid line: num erical calculation. D ashed line: variational method

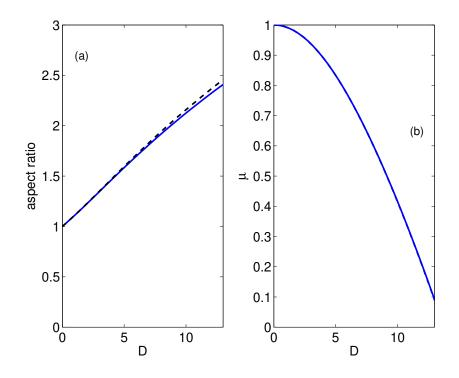


FIG.2: a) A spect ratio of the Ferm i surface of dipolar gas as a function of the interaction strength D. Solid line: num erical calculation. D ashed line: variational method. b) Chem ical potential of dipolar gas as a function of the interaction strength D. is given in units of $h^2 k_F^2 = m$. The num erical (solid) and variational (dashed) curves are virtually indistinguishable.

III. ZERO SOUND

We now consider collective excitations of a hom ogeneous dipolar Ferm igas at zero tem perature, is zero sound. The norm al speed of therm odynam is sound (rst sound) is $c^2 = \frac{1}{m} \frac{\partial P}{\partial n}$ where $P = \frac{\partial E}{\partial V}$ is the pressure. However, therm odynam is sound is highly attenuated for a rare ed gas at low temperatures (in the collisionless regime). The attenuation of sound is due to transfer of energy from the sound wave to random molecular motion (heat), and depends on the ratio of the collision rate to the sound frequency. Specifically, the collisionless regime is obtained for ! >> 1, where is the mean time between collisions, and ! the frequency of sound. In particular, for a Ferm i gas, the collisionless regime is rapidly obtained when the temperature drops below the Ferm i temperature, and collisions are quenched by Ferm i statistics. However Landau [1] discovered that a collective excitation of a Ferm i gas at zero temperature is still possible in this case. This zero sound as applied to a two component Ferm i gas with short range interactions is described in standard textbooks, e.g. [2, 19].

Our goal is to apply this theory to the case of the one component dipolar gas. The local quasi-particle energy at position r is given by

$$(\mathbf{r};\mathbf{k}) \qquad \frac{(2)^{3}}{V} \frac{\mathbf{E}}{f(\mathbf{r};\mathbf{k})} =$$

$$= \frac{h^{2}k^{2}}{2m} + \frac{Z}{d^{3}r^{0}} \frac{d^{3}k^{0}}{(2)^{3}} V_{dd} (\mathbf{r} - \mathbf{r}^{0}) f(\mathbf{r}^{0};\mathbf{k}^{0}) \qquad \frac{Z}{(2)^{3}} f(\mathbf{r};\mathbf{k}^{0}) \nabla_{dd} (\mathbf{k}^{0} - \mathbf{k});$$
(15)

where the last term, the contribution of exchange interaction, has been calculated within local density approximation (as in Eq. (9)), suitable for collective excitations with long wavelength. Note that, compared to Eq. (9), Eq. (15) shows an extra direct-interaction term involving V_{dd} (r r⁰). For a spatially hom ogeneous distribution function this term vanishes, because the angular average of the dipolar interaction is zero.

W e apply a Boltzm ann transport equation which reads:

$$\frac{df}{dt} = \frac{\partial f}{\partial t} + \frac{1}{h} r_r f r_k - \frac{1}{h} r_k f r_r = I(f); \qquad (16)$$

where I (f) is the collision integral, and can be taken, to rst order, to be the equilibrium quasi-particle energy. The collisional integral can be neglected in the collisionless regime we are interested in here. However, more generally, it is interesting to note that the dipolar

interaction is long range, giving rise to both a mean eld interaction (V_{dd} (r r⁰) term in the right side of Eq. (15)) and a collisional cross section that enters I (f). In this respect the dynamics of dipolar Ferm i gas are an intermediate between, on the one hand, plasm a dynamics which to a rst approximation are controlled by the mean eld potential (as in V lasov equation), and on the other hand, the dynamics of Ferm i liquids with short range interactions, which are controlled by the local exchange interaction and the collisional integral.

For small deviations from equilibrium, the distribution function changes in the near vicinity of the equilibrium Ferm i Surface, and can be written in the form

$$f = f_e + e^{i(q r ! t)} (k) (_e (k));$$
(17)

where is the equilibrium chemical potential, and $_{e}$ is as in Eq. (9). (k) is a function de ned on the equilibrium Ferm i Surface, and will signify the eigenmode of the zero sound wave. This perturbation describes a mode with spatial wavenum ber q and frequency !.

Eqs. (16) and (15) then give:

$$(! v(k) q) (k) = v(k) \prod_{q \neq 0}^{I} \frac{\sqrt[V]{dd}(k k^{0})(k^{0})}{(2)^{3}hjv(k^{0})j} + (18) + v(k) \sqrt[V]{dd}(q) \prod_{q \neq 0}^{I} \frac{dS^{0}(k^{0})}{(2)^{3}hjv(k^{0})j};$$

where $v(k) = \frac{r_{k-e}}{h}$. In the above equation, k and k^0 lie on the equilibrium Ferm i surface. A loo the integrals are taken on this surface. The set integral is an exchange interaction term, and the second a direct term. They can be combined to obtain:

$$(! v(k) q) (k) = v(k) \frac{I}{qdS} \frac{\nabla_{dd}(q) \nabla_{dd}(k k^{0})}{(2)^{3}hjv(k^{0})j} :$$
(19)

The problem of zero sound of a dipolar gas is thus reduced to nding, for a given wavenum – ber q, the eigenvalues ! and eigenm odes (k). In fact, it can be seen from Eq. (19) that ! is linear in jrj, and thus we expect a linear phonon spectrum with a speed of sound which in general depends on the relative direction of the propagation direction q with respect to the direction of polarization. It can be seen that for undam ped vibrations, the speed of sound s (\hat{q}) = $\frac{1}{3i}$ m ust exceed a critical velocity $v_{dam p}$ (\hat{q}) m ax_k fv (k) \hat{q} g, where $\hat{q} = q = jrj$. To

see this, replace by another unknown function $\sim (k) = (! v(k) q) (k)$. Then Eq19) can be rewritten as:

$$\sim (k) = v(k) \qquad \stackrel{I}{q} dS^{0} \frac{\nabla_{dd}(q)}{(! v(k^{0}) q)(2^{-3}h \dot{v}(k^{0}))}$$
(20)

When $! < max_k$ fv (k) qg, the integrand has a pole, which must be avoided by going around it in the complex plane, giving an imaginary part which signiles the decay of such a vibrational mode.

Eq. (19) can be solved numerically by discretizing it on the Ferm i surface. We use an evenly spaced, 64x64 grid, in spherical coordinates ;, where the 'north pole' is in the direction of polarization of the dipoles. In accordance with the discussion above, we select the undam ped m odes which satisfy $s(\hat{q}) > v_{dam p}(\hat{q})$. For that purpose, it is su cient to look for a few eigenm odes with the largest eigenvalues, using an A moldimethod. We checked our numerical code by calculating the modes for the case of an isotropic Ferm i Fluid [2], and comparing to the known analytic solutions.

Before discussing our results for the dipolar gas, it will be helpful to brie y review the known results for two component isotropic Ferm i liquids. The case relevant to us is that of same spin vibrations, in which the two components move in unison. For an isotropic uid the Ferm i surface is a sphere. The interaction term

$$F(q;k;k^{0}) \quad \tilde{V}_{dd}(q) \quad \tilde{V}_{dd}(k \quad k^{0}); \qquad (21)$$

which appears in Eq.(19), is replaced, in the case of isotropic liquids, by F (k;k⁰) = $\frac{2}{n} \frac{2}{k_F} F_0 + F_1 \hat{k} \hat{k}^0$, where F_0 and F_1 are the Landau parameters. One is not the following. When $F_1 = 0$ and $F_0 > 0$ there is a longitudinal mode which is concentrated on the Ferm i sphere around the forward direction of propagation, which becomes more and more concentrated around that point as F_0 ! 0. For $F_1 = 0$ and $F_0 < 0$, no zero sound propagation exists. For $F_1 > 6$, there also exists a transverse mode which has a vortex like structure on the Ferm i surface around the direction of propagation.

We now exam ine the results for the dipolar gas. Fig. (3) shows the speed of sound s = !=q in the dipolar Ferm igas for interaction strength parameter D = 1, as a function of the angle

between the direction of sound propagation and the direction of polarization. We nd one zero sound mode which, for small , satis as the criterion for propagation However sound does not propagate in all directions: for $> _{\rm c}$ 0:6 the gap between the calculated

speed of sound and the propagation lim it $v_{dam p}$ is essentially zero. This means that there is no undam ped propagating zero sound for a wide range of angles around the direction perpendicular to the direction of polarization.

To understand this result, we borrow lessons learned from the case of isotropic Ferm i uids. There, we know that spin-independent, longitudinal zero sound mode, only propagates for repulsive interaction (positive landau parameter F_0), and is damped for attractive interaction (negative landau parameter F_0). Thus, it makes sense that the anisotropy of the dipolar interaction gives rise to sound propagation only in a certain range of directions around the direction of polarization, where the elective interaction in momentum space is repulsive.

For weak interactions, we can gain some insight into the observed behavior, as follows. In this case, the Ferm isurface is nearly a sphere. Moreover, the eigenmode (k) is appreciably di erent from zero only in a small region on the Ferm isurface around the direction of q. This behavior is expected from the general Landau theory [2] and is con rm ed by exam ination of our num erical solutions. Therefore, we may replace, in Eq. (19), the interaction term F (q;k;k⁰) with its value for k⁰;k close to q̂. Since ∇_{dd} is an isotropic, F does not have in general a single-valued limit as k;k⁰ ! q, because the limit depends on the direction of k⁰ k. Nevertheless we can observe the following. For the case = 0, i.e., q along the direction of polarization, we nd F does have the single valued limit of F = 4 d². This is completely analogous to a positive Landau parameter F₀ in the isotropic Ferm i liquid [2], and thus we obtain a propagating zero sound mode in this direction. On the other hand, for = =2 it is easy to establish an upper bound F (q;k;k⁰) 0. A lithough here F does not have a single-valued limit, we can still expect, from analogy to the F₀ < 0 case in the isotropic Ferm i liquid, that longitudinal zero m ode does not propagate for this case.

As observed above, numerically we determ ine the critical angle for propagation to be around = 0.6 for D = 1. However we caution that we could not get to lim it of very weak interactions D ! 0 by our numerical method, since in this case the eigenmodes tend to be highly concentrated around the forward direction of propagation, and cannot be resolved with our grid.

As we increase the interaction strength from D = 1 to D = 3 (Fig. (4)), there is a noticeable change in the shape of the speed of sound curve. Yet, we still have one propagating mode with some critical angle beyond which zero sound does not propagate.

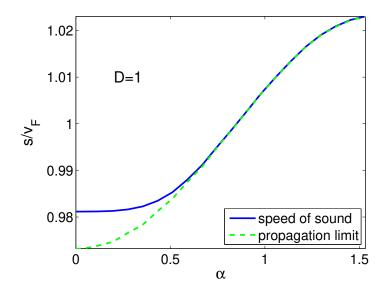


FIG.3: Speed of sound (solid curve) in a dipolar Ferm igas as a function of the angle of propagation relative to the direction of polarization, for dipolar interaction strength D = 1. The speed is measured in units of v_F hk_F =m. The dashed curve represents a lower bound on the speed of any undam ped mode. When the two curves merge, zero sound modes are damped and fail to propagate.

The deform ation of the Ferm i surface studied in the previous section contributes som ewhat to the change in the speed of sound. It som ewhat changes the Ferm i surface element and the Ferm i velocity (k) in Eq (19). However, the main factor giving rise to a change from propagation to damping of zero sound as a function of direction is the anisotropy of the dipolar interaction which directly enters that equation.

For D > 4 we nd that the solution of Eq.(19) adm its complex eigenvalues, in particular an eigenvalue which is purely in aginary and lies on the upper complex plane. This signiles an instability, since according to Eq. (17) such a mode grows exponentially. The imaginary eigenvalue appears rst about D = 4.0 and = -2. Thus, the gas is unstable to grow th of density waves in the plan perpendicular to the direction of the dipoles. For D > 4 we nd also additional propagating modes (with real valued frequencies), in particular a transverse mode analog to the transverse mode in super und H e-3. How ever, because of the instability, we conclude that these modes could not be experimentally observed, at least unless som e additional stabilizing mechanism is introduced.

As noted in the previous section, the compressibility of the gas only becomes in nite at

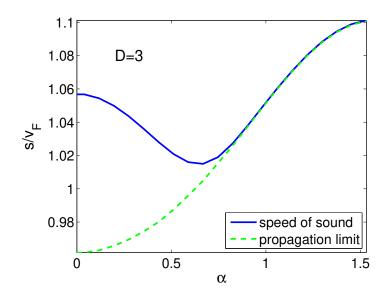


FIG. 4: Speed of sound in a dipolar Ferm i gas as a function of the angle of propagation , for D = 3.

D = 95. However it is physically reasonable that a dipolar gas becomes unstable prior to that. The reason is that the compressibility is a derivative of the pressure, which is an isotropic quantity. But due to the anisotropic interaction, the gas is actually more sensitive to collapse in a speci c direction, i.e., perpendicular to the dipoles. This tends toward the grow th of over-density regions where the dipoles are oriented head to tail, low ering the potential energy.

This mechanism is similar to that already long known for hom ogeneous dipolar Bose gases. A hom ogeneous Bose gas with a purely dipolar interaction is unstable, but it can be stabilized by the addition of repulsive short range interaction with scattering length a > 0[20]. In terms of a dimensionless dipolar interaction strength $D_B = m d^2 = h^2 a$, the stability criterion of the hom ogeneous Bose gas is $D_B < 3$. A lso, from examining the dispersion relation for the Bose gas it can be shown that it becomes not unstable at $D_B = 3$ due to density waves perpendicular to the direction of polarization. Finally, we note that D_B and the dipolar Ferm i parameter D (Eq. (14) are related by the simple exchange of the Ferm i length scale $1=k_F$ with the scattering length a. It is interesting to observe that in these respective units, the criteria for the onset of instability in Bose and Ferm i gases are very similar in magnitude.

Experim ental prospects: W e outline som e additional considerations regarding the exper-

in ental prospects of observing zero sound in dipolar Ferm i.gas. The condition to have a norm alphase is that $T > T_c$, where T_c , the critical tem perature for the super uid transition, is given by $T_c = 1.44T_f \exp((-3=(4D)))$, with T_f the Ferm i tem perature [15]. At the same e time, zero sound attenuation is proportional to $T^2 = -$, where is the relaxation time due to collisions [21]. This will set some maximal temperature T_m for realistic experimental detection of zero sound. Determining the zero sound attenuation at nite temperature theoretically is a task beyond the scope of this paper, but we note the following: observing zero sound in the normal phase requires $T_m > T > T_c$, and we thus obtain the condition $D < -3 = (4 \log (1.44T_f = T_m))$. As an illustration, if $T_m = 0.1T_f$, we obtain D < 2.9. Still, even for smaller T_m , restricting the observation of the zero sound to smaller D, it should be possible to see the propagation limited to certain directions only (as in Fig. (3). Finally, the above discussion is based on the requirement that $T > T_c$. Nevertheless, we note that, under certain conditions, zero sound of the normal phase can still persist below T_c , into the super uid phase [22, 23].

IV. CONCLUSIONS

In conclusion, we have studied num erically the deform ation of the Ferm i surface and zero sound excitations in a hom ogeneous, single component, degenerate Ferm i gas of polar atom s orm olecules polarized by an external eld. We nd that the Ferm i surface is described very well by the variational ansatz proposed in [12] up to about dipolar interactions strength D 12.5, where a compressional instability was predicted. We then study zero sound in the range D = 0 10. For D < 4 we nd that zero sound can propagate with a longitudinal m ode in directions between = 0 and some critical which depends weakly on D but is generally close to 0.6 0.7 radians (being the angle between the direction of propagation and the direction of polarization). Beyond this angle, undam ped propagation of zero sound is not possible. For D > 4, we nd a complex eigenfrequency indicating that the dipolar gas collapses due to an unstable m ode in the direction perpendicular to the dipoles.

Note added: after com pletion of this work, a work by Chan et al. appeared [24], who also study properties of dipolar Ferm igas, including zero sound.

A cknow ledgm ents

SR is grateful for helpful and motivating discussions with Jam i K innunen and D aw -W ei W ang. W e add where a nancial support from the NSF.

References

- [1] L.D.Landau. Soviet Phys. JETP, 5:101, 1957.
- [2] LM.Lifshitz and L.P.P itaevskii. Statistical Physics, Part 2. Butterworth-Heinem ann, 1980.
- [3] W.R.Abel, A.C.Anderson, and J.C.W heatley. Phys. Rev. Lett., 17:74, 1966.
- [4] Pat R. Roach and J. B. Ketterson. Phys. Rev. Lett., 36:736, 1976.
- [5] T. Lahaye, T. Koch, B. Frohlich, M. Fattori, J. Metz, A. Griesmaier, S. Giovanazzi, and T. Pfau. Nature, 448:7154, 2007.
- [6] T.Koch, T.Lahaye, J.M etz, B.Frohlich, A.G riem aier, and T.P fau. Nauture Physics, 4218, 2008.
- [7] T. Lahaye, J. Metz, B. Frohlich, T. Koch, M. Meister, A. Griesmaier, T. Pfau, H. Saito,
 Y. Kawaguchi, and M. Ueda. Phys. Rev. Lett., 101:080401, 2008.
- [8] T. Lahaye, C. Menotti, L. Santos, M. Lewenstein, and T. Pfau. arX iv:0905.0386, 2009.
- [9] S. O spelkaus, A. Pe'er, K.-K. Ni, J. J. Zirbel, B. Neyenhuis, S. Kotochigova, P. S. Julienne, J. Ye, and D. S. Jin. Nature Physics, 4:622, 2008.
- [10] K.-K. Ni, S. Ospelkaus, M. H. G. de Miranda, A. Pe'er, B. Neyenhuis, J. J. Zirbel, S. Kotochigova, P. S. Julienne, D. S. Jin, and J. Ye. Science, 322:231, 2008.
- [11] K.Goral, B.G. Englert, and K.Rzazewski. Phys. Rev. A, 63:033606, 2001.
- [12] T.M iyakawa T.Sogo and H.Pu.Phys.Rev.A., 77:061603, 2008.
- [13] T.Sogo, L.He, T.M iyakawa, S.Yi, H.Lu, and H.Pu. arX iv:0812.0948, 2008.
- [14] Benjam in M. Fregoso, Kai Sun, Eduardo Fradkin, and Benjam in L. Lev. arX iv:0902.0739, 2009.
- [15] M.A.Baranov, M.S.Marenko, Val.S.Rychkov, and G.V.Shlyapnikov. Phys. Rev. A, 66:013606, 2002.

- [16] M.A. Baranov, L.Dobrek, and M. Lewenstein. Phys. Rev. Lett., 92:250403, 2004.
- [17] Giovanni Mazzarella, Luca Salasnich, and Flavio Toigo. Phys. Rev. A, 79:023615, 2009.
- [18] S.Giorgini, Lev P.Pitaevskii, and Sandro Stringari. Rev. Mod. Phys., 80:1215, 2008.
- [19] John W .Negale and Henri O rland. Quantum M any-Particle Systems. Addison-W esely Publishing Compnay, 1988.
- [20] D.H.J.O'Dell, S.G iovanazzi, and C.Eberlein. Phys. Rev. Lett., 92:250401, 2004.
- [21] A.A.Abrikosov and I.M.Khalatnikov. Reports on Progress in Physics, 22:329, 1959.
- [22] A.J.Legget. Physical Review, 147:119, 1966.
- [23] J. P. Davis, J. Pollanen, H. Choi, J. A. Sauls, and A. B. Vorontsov. Phys. Rev. Lett., 101:085301, 2008.
- [24] Ching-Kit Chan, Congjun W u, Weicheng Lee, and S.Das Sama. arX iv:0906.4403, 2009.