Slow dynam ics in a driven two-lane particle system

Adam Lipowski¹ and Dorota Lipowska²

¹Faculty of Physics, Adam M ickiewicz University, 61–614 Poznan, Poland ²Institute of Linguistics, Adam M ickiewicz University, 60–371 Poznan, Poland

We study a two-lane model of two-species of particles that perform biased di usion. Extensive numerical simulations show that when bias q is strong enough oppositely drifting particles form some clusters that block each other. Coarsening of such clusters is very slow and their size increases logarithm ically in time. For smaller q particles collapse essentially on a single cluster whose size seem s to diverge at a certain value of $q = q_c$. Simulations show that despite slow coarsening, the model has rather large power-law cooling-rate e ects. It makes its dynamics di erent from glassy system s, but sim ilar to some three-dimensional Ising-type models (gonihedric models).

PACS num bers: 64.60.Cn

Keywords: slow dynam ics, driven particle system, cooling

D espite its apparent sin plicity, statisticalm echanics of low-dimensional driven di usive particle systems is still attracting a considerable interest [1]. This is due to numerous applications ranging from vehicular or pedestrian transport [2], to gelelectrophoresis [3], to molecular motors [4]. Moreover, such systems exhibit the wealth of highly nontrivial and offen surprising features. Indeed, in the steady state of these systems we observe noveluniversality classes [5], o -critical long-range correlations [6], or internal energy that is a decreasing function of tem – perature [7]. It shows that experience we have gained studying equilibrium systems is not very helpful in the realm of nonequilibrium phenomena.

There is a growing evidence that dynamics of these nonequilibrium systems is also very interesting. For example, asymptotic cluster growth in a certain two-species model is governed by the exponent that is twice as large as could be (naively) predicted using Lifshitz-Slyosov theory [8]. Nucleation of clusters in this model is also surprising: residence distribution develops a peak that signals formation of a macroscopic cluster, but that peak disappears, however, when the system size becomes extrem ely large [9].

For som e otherm odels E vans et al. predicted [10] that power-law coarsening, that typically accompanies sym m etry breaking transitions, should becom e logarithm m ically slow. However, due to num erical di culties such a behaviour was observed only in an e ective toy model. Such a slow coarsening is one of the important ingredients ofglassy dynam ics. A bænce ofquenched disorder means that kinetic barriers which slow down the evolution are generated by the dynam ics of the model. A sim ilar scenario takes place in the so-called ordinary glasses [11]. A nother in portant ingredient of glassy dynam ics are very sm all cooling-rate e ects, i.e., very slow (presum ably logarithm ically slow) growth of the characteristic length scale as a function of the inverse of the cooling rate. Som e three-dim ensional Ising-type m odels exhibit such a behaviour [12]. A lthough generation of barriers (even diverging ones) m ight lead to slow -coarsening it does not necessarily imply small cooling-rate e ects [13]. In addition, som e argum ents suggest that in two-dim ensional Ising-type models therm all uctuations should suppress generation of energy barriers restoring fast, power-law coarsening [14]. The role of dimensionality in the glassy dynamics is important also in o -lattice systems. Indeed, recent M olecular Dynamics simulations of one-, two-, three-, and four-dimensional Lennard-Jones systems show that the tendency to form glasses increases with dimensionality and in one-dimensional system s glassy transition was absent [15]. Let us notice, how ever, that sim ulations of o -lattice systems are computationally very demanding and it is often mere presence or absence of hysteresis that is used to identify the glassy transition.

The main objective of the present paper is to check whether absence of glassy transition in one-dimensional systems might be a property also of lattice models. Slowly coarsening driven di usive particle systems are good candidates for such an analysis. To examine whether other ingredients of glassy dynam ics m ight appear in such low-dimensional systems it would be desirable to analyse appropriately de ned cooling rate effects. Since analytically tractable driven di usive m odels usually can be solved only with respect to steady state properties [16], further understanding of dynam ics of these system sm ost likely have to rely on num erical approaches. In system swith slow dynamics developm ent ofe cient computational methods is particularly important. In the present paper, we exam ine a model where two species of particles perform a biased di usion on a one-dimensional (two-lane) lattice. C losely related models have already been analysed in the context of form ation of spatial structures [17], nucleation kinetics, and cluster grow th [8, 9] and our work contributes to better understanding of this class of m odels. Our simulations with an e cient algorithm clearly indicate that the regime with spatial inhom ogeneities is characterised by logarithm ically slow coarsening. However, rather large, power-law cooling-rate e ects show that phase transition separating hom ogeneous and inhom ogeneous phases of the model di ers from realistic glassy transition. W e also discuss similarities of the dynamics of our model and that of som e Ising-type m odels.

In our model there are N particles of two kinds,

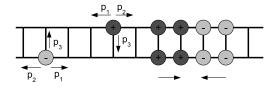


FIG.1: Probabilities of elem entary transitions in our model. Forp₂ > p_1 positive/negative particles are preferentially moving to the right/left and some gridlocks might form as the one to the right. However, collective movements of particles might create some holes and eventually elim inate such gridlocks. Since such movements are against the drive and thus are highly unlikely, the lifetime of such gridlocks rapidly increases with their size.

"positive" and "negative", that perform biased di usion on a two-lane lattice of size 2xL (all results reported in this paper are obtained for density $\frac{N}{2L} = 0.1$). Each site of the lattice can be occupied by at most one particle, and we assume that the number of "positive" and "negative" particles are equal. In addition, particles are exposed to "electric" eld that introduces som e bias on their di usion in the horizontal direction. D etailed dynam ics is speci ed below :

(i) Select random ly a particle.

(ii) Select the target site (one of the three nearest neighbours of the selected particle) with probability depending on the kind of the selected particle: For "positive" particles left and right neighbours are selected with probabilities p_1 and p_2 , respectively; For "negative" particles these probabilities are exchanged (see Fig.1). The probability of inter-lane jumps p_3 is for both kinds of particles the same and all results described in the present paper are obtained for $p_3 = 0.5$. An important param eter of the model, that is related with the strength of the "electric" eld, is the bias probability q de ned using the dierence of probabilities of right and left jum ps as $q = \frac{1}{2} (p_2 p_1)$, and of course, $p_1 + p_2 + p_3 = 1$. Let us also notice that dynam ics preserves CP sym m etry (i.e., probability of jum ping to the right for a "positive" particle is the same as that of jumping to the left for a "negative" particle).

(iii) P rovided that the target site is empty, the selected particle jumps to that site Ω there ise, the attempt to move the selected particle is rejected.

C beely related m odels have already been analysed by Schm ittm ann et al. [8, 9, 17]. In their form ulation of the dynam ical rules, how ever, it is a lattice bond that is selected random ly. A sa result, their algorithm is e cient but only for dense systems (when density is sm all there is a large probability of selecting a bond with no particles at its ends and no m oves are possible). In our case we can ensure that each tim e we select a particle. How ever, when large clusters of particles are form ed, a lot of particles get blocked. In such a case it is useful to keep the list of active particles (i.e., those that can m ove), and select

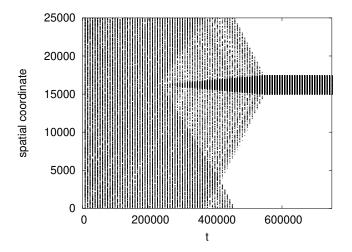


FIG.2: The time evolution of a random initial con guration of N = 5 10 particles on a ladder of length L = 25 10 and for q = 0.045. A fier around t = 5 10 M C steps essentially all particles form a single cluster. The con guration of every fth particle is recorded every 7500 M C steps.

particles only from such a list [18]. We have to notice, that since a unit of time in our model is de ned as a single, on average, update of each particle, selecting only from the list of active particles the simulation time t is increased by $1=N_A$, where N_A is the (current) number of active particles. Our algorithm was actually a hybrid version: when the number of active particles is large, we select a particle out of all particles, and only when it drops below the threshold we switch to the version where we select out of the list of active particles (as a threshold we used the value $N_A = N = 5$). Let us also notice that in the late-stage evolution there is usually a small number of active particles and the described algorithm is much more e cient than that where selection is made out of all particles.

It is already known [17] that form odels of this kind for su ciently small but positive bias q the model remains in the hom ogeneous phase with a slow drift of particles ("positive" to the right and "negative" to the left). For larger q it was reported [17] that after some time a large cluster of particles is formed and the drift stops. Form ation of such a cluster is illustrated in Fig.2 that show s the time dependence of the initially random con guration of 5 10 particles evolving at q = 0.045. Indeed, one can notice that around t = 2.5 10 a cluster is formed that grow and after t 5 10 alm ost all particles collapse on that cluster.

M ain results reported in the present paper are inspired by the observation that for larger bias q instead of form – ing a single cluster, the model gets trapped in the slow lycoarsening state with the wide spectrum of clusters of various sizes. An example of such an evolution is shown in Fig. 3.

To examine in more detail the coarsening we calcu-

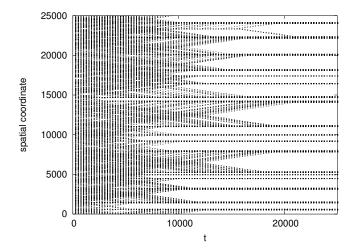


FIG.3: The time evolution of a random initial con guration of N = 5 $1\hat{0}$ particles on a ladder of length L = 25 $1\hat{0}$ and for q = 0:1. The con guration of every fth particle is recorded every 250 M C steps.

lated the average fraction of active particles $n_A = N_A = N$ as a function of time for several values of q (Fig. 4). Since active particles are mainly at the border of clusters [19], their number N_A is proportional to the number of clusters and the characteristic cluster size should scale as $N = N_A = 1 = n_A$. On the sem i-log plot of our data one can clearly see that $1 = n_A$ and thus the characteristic cluster size, after an initial fast grow th, at late stage increases logarithm ically slow ly in time ($\log(t)$). We also measured the average size of the maximum cluster N_{max} just after the initial fast grow th. Our data (inset in Fig. 4) suggest that this quantity diverges around $q = q_c$ 0:041.

Logarithm ically slow coarsening suggests that the dynam ics of the model might exhibit som e glassy features. Considering small-and large-q phases as analogs of highand low-tem perature phases, respectively, one can exam ine evolution of our model under continuous cooling. In our simulations we increase q linearly in time from 0 till 0.25 as q(t) = ct, where c can be interpreted asa cooling rate. The average value of n_A as a function of q is shown in Fig. 5. One can notice that for slow cooling n_A rapidly decreases around q = 0.04 and such a value agrees with the divergence of maximum cluster size N_{max} (inset in Fig. 4). In glassy dynamics it is of interest to exam ine the zero-tem perature characteristic length 1, and its dependence on the cooling rate. Som e arguments [14] and Monte Carlo simulations [20] suggest that in glassy systems lo should only very weakly increase with the decreasing cooling rate. Very sm all dependence on the cooling rate is also reported in some Molecular Dynamics simulations [21] as well as in some experiments [22]. Linear t to the average value of $n_{\rm A}$, as m easured at the end of the cooling, as a function of the c^{0:5} (inset cooling rate c suggests that $n_A (q = 0.25)$

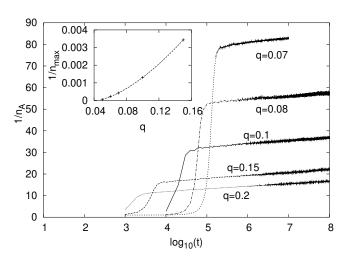


FIG.4: The time evolution of the inverse of the fraction of active particles n_A (sem i-log scale). Simulations were made for N=2 10 and averaged over 10^2 independent runs. The inset shows the q dependence of the inverse of the maximum cluster size N $_{m\ ax}$. These data suggest that N $_{m\ ax}$ diverges around $q=q_2$ 0.041.

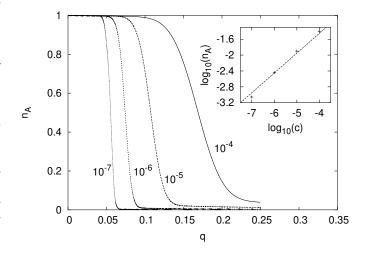


FIG.5: The fraction of active particles $n_{\rm A}$ as a function of q during the linear cooling with the values of cooling rate c indicated. Results are averages over $10^2 - 10^4$ independent runs (N = 2 10). The inset shows the value of $n_{\rm A}$ at the end of the cooling (q = 0.25) as a function of cooling rate c (log-log scale). The dotted line has a slope 0.5 that corresponds to $n_{\rm A}$ $c^{0.5}$.

in Fig. 5). Such a relation would imply that the characteristic cluster size at the end of the cooling increases as c $^{0.5}$.

Taking into account that the model has logarithm ically-slow coarsening, such a fast increase of the characteristic length seems to be rather surprising. In our opinion, there are two possible scenarios that might explain such a behaviour. First, there might be a regime close to the transition point $q_c < q < q_c^0$ where the coarsening dynamics is much faster (with presum ably power-law coarsening). The dom inant part of the coarsening would take place during the time spent in that regime and power-law increase of the characteristic length would be the expected feature. As shown by Shore et al., sim ilar scenario takes place in a certain three-dimensional Ising model with next-nearest neighbour interactions [14]. Our results on coarsening in Fig. 4 extends only up to q = 0.07 and we cannot exclude that for smaller q a power-law coarsening would operate (i.e., q_{c}^{0} , if exists, should be sm aller than 0.07). Another possibility is that the regime with logarithm ically slow coarsening extends up to the transition point $q = q_c$ but the dynam ics at this point being su ciently fast to generate such a growth. Such a situation most likely occurs in three-dimensional gonihedric Ising models and is caused by vanishing of energy barriers precisely at the critical tem perature [13].

A lthough the dynam ics of our model has much larger cooling-rate e ects than that expected in glasses, we cannot exclude that some other one-dimensional system will be more realistic with this respect. Let us notice that in three-dimensional Ising model with 4-spin (plaquette) interaction, which is a particular version of the already mentioned gonihedric model, there are very small, and presumably logarithmic, cooling-rate e ects (as well as

In conclusions, using extensive num erical simulations we have shown that in the two-lane two-species driven di usive particlem odel form ation of clusters proceeds via logarithm ically slow coarsening. A dopting phenom enology developed for glassy systems we implemented a cooling protocol for our model. Obtained results show that the model misses an important ingredient of glassy dynamics and despite slow coarsening it has rather strong, power-law cooling-rate e ects. Together with som e M olecular D ynam ics sim ulations of o -lattice system s [21], our work suggests that absence of glassy transition m ight be a m ore general feature of one-dim ensional system s. Of course, one cannot exclude that a certain modication of our model with e.g., dierent density of particles, di erent concentrations of "positive" and "negative" particles, or jum ping rules without CP sym m etry will behave di erently, exhibiting both slow coarsening and sm all cooling-rate e ects. A Itematively, there m ight be som em ore fundam ental reasons prohibiting glassy dynam ics in one-dimensional system s, and further research that would resolve that problem, in our opinion, should be undertaken.

A cknow ledgm ents: This research was supported with grant N N 202 071435. We gratefully acknow ledge access to the com puting facilities at Poznan Supercom – puting and N etworking C enter.

- [1] For reviews, see e.g., B.Schm ittm ann and R.K.P.Zia, Statistical Mechanics of Driven Diusive Systems in Phase Transitions and Critical Phenomena Vol. 17, edited by C.Domb and J.L.Lebowitz (Academic Press, New York 1995).
- [2] D. Chowdhury, L. Santen, and A. Schadschneider, Phys. Rep. 329, 199 (2000).
- [3] U.A lon and D.M ukam el, Phys. Rev. E 55, 1783 (1997).
- [4] J.Howard, Nature (London), 389, 561 (1997).
- [5] H.K.Janssen and B.Schm ittm ann, Z.Phys.B 64, 503 (1986).
- [6] P.L.Garrido, J.L.Lebow itz, C.Maes, and H.Spohn, Phys.Rev.A 42, 1954 (1990).G.Grinstein, D.H.Lee, S.Sachdev, Phys.Rev.Lett. 64, 1927 (1990).
- [7] R.K.P.Zia, E.L.Praestgaard, and O.G.Mouritsen, Am.J.Phys. 70, 384 (2002).
- [8] I. T. Georgiev, B. Schm ittm ann, and R. K. P. Zia, J.Phys.A 39, 3495 (2006).
- [9] I. T. Georgiev, B. Schm ittm ann, and R. K. P. Zia, Phys. Rev. Lett. 94, 115701 (2005).
- [10] M.R.Evans, Y.Kafri, H.M.Koduvely, and D.Mukamel, Phys. Rev. E 58, 2764 (1998). Y.Kafri, D.Biron, M.R.Evans and D.Mukamel, Euro. Phys. J.B 16, 669 (2000).
- [11] F.R itort and P.Sollich, Adv. in Phys. 52, 219 (2003).
- [12] A. Lipowski and D. Johnston, Phys. Rev. 61, 6375 (2000).

- [13] A. Lipowski, D. Johnston, and D. Espriu, Phys. Rev. 62, 3404 (2000).
- [14] J.D. Shore, M. Holzer, and J.P. Sethna, Phys. Rev. B 46, 11376 (1992).
- [15] R.Bruning, D.A.St-Onge, S.Patterson, and W.Kob, J.Phys.: Cond. M att. 21, 035117 (2009).
- [16] R.A.Blythe and M.R.Evans, J. Phys. A 40, R333 (2007).
- [17] B. Schm ittm ann, K. Hwang, and R. K. P. Zia, Europhys. Lett. 19, 19 (1992).
- [18] Such algorithms are frequently used, for example, in studying models with absorbing states (for review see G.Odor, Rev. Mod. Phys. 76, 663 (2004); H.Hinrichsen, Adv. Phys. 49, 815 (2000)). One can consider them as a zero-tem perature limit of the continuous-time algorithm (A.B.Bortz, M.H. Kalos, and J.L.Lebowitz, J.Comput. Phys. 17, 10 (1975)).
- [19] Som e active particles m ight be located inside clusters but during coarsening clusters com pactify and we expect that such con gurations are very rare especially at late stage.
- [20] G. S. Grest, C. M. Soukoulis, and K. Levin, Phys. Rev. Lett. 56, 1148 (1986).
- [21] K.Vollm ayr, W.Kob and K.Binder, Europhys.Lett. 32, 715 (1995).
- [22] R. Bruning, and M. Sutton, Phys. Rev. B 49, 3124 (1994).