Zhi-De Chen, Ying-Hua Huang, and Hang Wong Department of Physics, Jinan University, Guangzhou 510632, China

The existing studies of the temperature e ect of the spin-boson model show that the tunneling splitting will increase with temperature, no matter how weak the couplings are between the bath and the spin. However, the small polaron theory said that in the weak coupling and low temperature regime, the tunneling is, in fact, dominated by the diagonal transitions whereas this diagonal contribution to the tunneling should be faded away with increasing temperature. Taking advantage of the analysis originated from the Feynman-Vernon's in uence functional theory, the in uence on the tunneling by the phonon bath can be expressed as a product of the e ects of every single phonon mode, which can be studied by numerical exact diagonalization. We not that, in the weak coupling and low temperature regime, all the spin-single-mode systems exhibit the same decreasing dependence of tunneling on increasing temperature. In turn, with the conclusion of in uence functional theory, the bath structure. In the strong coupling regime, how ever, the temperature e ect reverses from suppressing to enhancing the tunneling with the increase of temperature. D iscrepancies between the old theories and the small polaron theory are also explained.

PACS num bers: 03.65.Y z, 03.65.X p, 73.40.G k

I. IN TRODUCTION

The spin-boson model which consists of a two-state system (TSS) coupled linearly to a phonon bath is a paradigm model of quantum dissipative systems. The study on this model has a long history and it still attracts a great deal of interest.¹ ¹⁹ The basic question is how therm al uctuations from the environment in uence quantum tunneling of the TSS since all the real system s are at nite temperature. The answer to this question is in portant for the observation of macroscopic quantum phenom ena and also for the realization of the quantum com puter where the stability of a \qubit" against therm al uctuations is critical.²⁰ Up to now, this issue has been addressed by various treatments,^{2,5,11,12,15} including numerical calculation, 7 and it seems that all got the same conclusion, i.e., quantum tunneling is enhanced by the tem perature in low tem perature regions. However, besides the dierent quantitative results, the preconditions to the conclusion are also di erent. U sing a perturbation approach combined with a renormalization group (RG) treatm ent based on path integral, B ray and M oore rstly found that quantum tunneling increases with temperature provided the coupling to the bath exceeds som e critical value. Num erical calculation based on path-integral also shown that the same conclusion can be found in the strong coupling regime but it was also stated that the situation in weak coupling regime is qualitatively di erent from that in the strong coupling regime.⁷ On the other hand, the ow equation analysis¹² and the variational calculation^{9,15} suggested the enhancem ent of quantum tunneling happens in the weak coupling and the low tem perature regions. Notably a quantitative result was derived and physics analysis on the enhancing mechanism was also provided in the variational calculation for the sub-0 hm ic case.¹⁵ In fact, the quantitative result found in the sub-0 hm ic case is in agreem ent with that found by

W eiss,² such a T^{1+s} dependence was also considered as the universality in dissipative two-state system and was declared to be valid for all the coupling strength before the localization happens.¹¹ N evertheless, physics analysis from the well-known sm allpolaron theory tells a di erent story.

It is known that the zero-biased spin-boson model is just a simple example of the polaron-phonon (or excitonphonon) system, i.e., the two-site problem ²¹ A coording to the sm allpolaron theory,²² the contribution to tunneling has two parts at nite temperature, say, the diagonal and non-diagonal contribution. In the weak coupling regin e, the diagonal part m akes the main contribution to quantum tunneling and hence quantum tunneling should decrease with increasing temperature in the low temperature regions, a result that is in conjuction with some analysis of the spin-boson model mentioned above. The discrepancy between various treatments indicates that the consensus of temperature e ect is still lacking and this is the main interest of the present work.

In this paper, the tem perature e ect on quantum tunneling in the spin-boson m odel is studied by analysis originated from the in uence functional theory developed by Feynm an and Vernon.⁴ One important conclusion of this theory is that the contribution of the whole bath can be expressed as a weighted integration over the contribution of single phonon modes; hence the tem perature e ect on quantum tunneling can be qualitatively known by studying the temperature e ect in the single mode case which can be exactly done by num erical calculation. It is found that, in the weak coupling regime, all the phonon modes contribute the same temperature e ect, i.e., quantum tunneling is suppressed by temperature, and the enhancing mechanisms by both the variational calculation¹⁵ and ow equation analysis¹² do not exist in a real system . In the strong coupling regime, how ever, the tem perature e ect is reversed, in agreem ent with the

known results.^{5,7} The organization for the rest of the paper is as follows. In the next section, the model and the explanation of our calculation m ethod are presented. Numerical results for both T = 0 and $T \in 0$ cases are given in Sec. III. C onclusion and discussion are presented in the last section.

II. THE MODEL AND THE EXPLANATION

The H am iltonian of the spin-boson model is given by (setting $\sim = 1)^{1/2}$

$$\hat{H} = \frac{0}{2} \hat{f}_{x} + \frac{X}{k} \hat{f}_{k} \hat{b}_{k} \hat{b}_{k} + \hat{f}_{z} \frac{X}{k} g_{k} (\hat{b}_{k}^{y} + \hat{b}_{k}); \quad (1)$$

where \uparrow_i (i = x;y;z) is the Pauli matrix, $\hat{b}_k \left(\hat{b}_k^{Y} \right)$ is the annihilation (creation) operator of the kth phonon mode with energy $!_k$ and g_k is the coupling parameter. The solution of this model depends on the so-called bath spectral function (density) which is de ned as^{1,2} J(!) = $_k g_k^2$ (! $!_k$): For frequencies below a high-energy cuto $!_c$, the spectral function has the power law form,

$$J(!) = \frac{1}{2} !^{s} = !^{s}_{c} !^{s}; \quad 0 < ! !_{c}; \quad (2)$$

where is a dimensionless coupling strength which characterizes the dissipation strength and the parameters s characterizes the property of the bath, i.e., 0 < s < 1, s = 1, and s > 1 represent, respectively, the sub-O hm ic, O hm ic, and super-O hm ic cases. It should be noted that the solution of the model (1) is merely determ ined by the spectral function J (!) comes from the fact that the bath degree of freedom can be integrated out as G aussian integrals,^{6,10} an ideas originated from the in uence functional theory.⁴

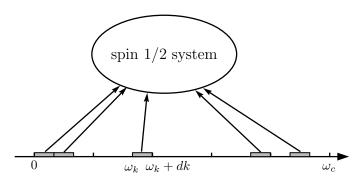


FIG.1: Illustration of how the phonon bath is divided into a series of dynam ically and statistically independent subsystem s in continuum lim it. Each subsystem represents a singlemode system for modes with frequencies lie in $(!_k;!_k + d!_k]$.

A s shown in R ef. 4, the phonon bath can be considered as a distribution of single m odes and the single m odes can be treated as dynam ically and statistically independent subsystem s. A n illustration of how the phonon bath with frequency lies in $(0;!_c]$ is divided in to a series of subsystem s, i.e., the single-mode system s, is shown in Fig.1. A coording to the in uence functional theory,⁴ the total in uence functional of the bath can be expressed as a product of that of each subsystem

$$F = \begin{array}{c} Y \\ F_{k}; \\ \end{array}$$
(3)

where F_k is the in uence functional of the kth mode. The validity of the above result is based on the assum ption that the correlation between di erent modes can be ignored even when the interaction between the TSS and phonon modes is considered. This im plies that the ground state of the whole system can be expressed as

$$j_{0}i = \frac{1}{2} \begin{bmatrix} X & Y \\ j_{k} & j_{k} & (0)i; & h_{k} & (0)j_{k^{0}} & (0)i = kk^{0}; \\ k & (4) \end{bmatrix}$$

where j i is the eigen-state of $^{2}_{z}$ and j $_{k}$ (0) i is the eigen-state of the kth mode when it interacts with the TSS individually. A coordingly, one can nd out the tunneling splitting

$$= _{0} = h_{0}j_{x}j_{0}i = \int_{k}^{1} d_{k}(0); \qquad (5)$$

where $d_k(0) = h_k^+(0)j_k(0)i$ is the dressing factor contributed by the kth m ode.

The above result can be generalized to the T \notin 0 case by assuming that all the subsystems are still statistically independent when the interactions with the TSS are considered. In the in uence functional theory, a trace over each phonon mode is made in Eq. (3).⁴ In the present case, the generalization can be done in two steps. Firstly, all the excited states of the whole system are suggested to have the same form as the ground state given in Eq. (4), that is, the nth excited state with eigenvalue E_n can be expressed as

$$j_{n}i = \frac{1}{\frac{p}{2}} X Y j_{k}(n)i; \qquad (6)$$

where $h_k(n) j_{k^0}(n^0) i = kk^0 nn^0$, then the tunneling splitting at T $\neq 0$ can be found by

$$T = {}_{0} = \frac{1}{Z} {}^{P} {}_{n} e {}^{E_{n}} h_{n} j_{x} j_{n} i$$
(7)
$$= \frac{1}{Z} {}^{P} {}_{n} e {}^{E_{n}} Q_{k} d_{k} (n);$$

where

$$Z = e^{E_{n}}; \quad d_{k}(n) = h_{k}(n)j_{k}(n)i: (8)$$

The assumption that each subsystem is still statistically independent means

$$Z = \begin{array}{c} Y \\ z_k; \end{array}$$
(9)

where $z_k = \frac{P}{n} e^{-e_n (k)}$ is the partition function of the kth m ode interacting with the TSS individually. Therefore, one can nd

$$T_{T} = {}_{0} = {}_{k}^{Y} D_{k} (T); D_{k} (T) = \frac{1}{z_{k}} {}_{n}^{X} e^{-e_{n} (k)} d_{k} (n):$$
(10)

The above analysis shows that, by Eqs. (5) and (10), the contribution of the phonon bath to the tunneling splitting is a product of the contribution from every single mode. This is the starting point of our calculation. In the next section, the validity of such a sim ple product assumption (i.e., Eqs. (5) and (10)) will be veried numerically in a sim ple way.

A lthough other analytical treatments, such as the variational calculation and ow equation method, are not based on the in uence functional theory, the expression of tunneling splitting found have exactly the same form s given in Eqs. (5) and (10). In fact, the dressing factor of a single mode can be expressed as the form of in uence functional given in R ef. 4,

$$D_{k}(T) = \exp f_{k}(T)g; \qquad (11)$$

where $_{k}$ (T) can be considered as the dressing phase of the kth mode. Since the solution should be determined by the spectral function only, a natural choice of the dressing phase is

$$_{k}$$
 (T) = $g_{k}^{2} f(!_{k};T);$ (12)

which is just the form found by other analytical treatments, including the perturbation calculation, the variational calculation, and the ow equation method in spite of their self-consistent form s.^{3,9,12,15,16} T his implies that the ideas of in uence functional theory has been tacitly adopted by analytical treatments generally. It should be noted that, in the present work, the dressing factor D $_k$ (T) is calculated numerically, and hence one can only get qualitative conclusion and no quantitative result can be found.

III. TEM PERATURE EFFECT ON QUANTUM TUNNELING

A coording to the above analysis, the in uence of the bath on quantum tunneling can be known by solving the follow ing single-m ode system

$$\hat{h} = -\frac{0}{2} \gamma_{x} + ! \hat{b}^{y} \hat{b} + \gamma_{z} (\hat{b}^{y} + \hat{b}); \qquad (13)$$

where =! is a dimensionless coupling parameter. The above H am iltonian is solved by numerical diagonalization using the basis j i fjnig, here jni is the eigenstate of $\hat{b}^{Y}\hat{b}$ and n = 0;1;2; . To nd out the dressing factor (T)in Eq. (10), we shall take the rst N eigenvalues feng and the corresponding eigenstates $f'_n g$ for calculation in practice, here N is determined by

$$(e_{N} e_{1}) L;$$
 (14)

and L is a xed number to control the calculation error. It is found that the result becomes N -independent when L 20. Since the sign of h' $_{n}$ j' $_{x}$ j' $_{n}$ i is not relevant for the calculation of the total tunneling splitting, we have

$$D_{k}(T)' \frac{1}{z} \sum_{n=1}^{X^{N}} e^{-e_{n}} j'_{n} j_{x} j_{n} i_{y}$$
 (15)

where z ' $P_{n=1}^{P} e^{-e_n}$. We have compared numerical result with other approach using a di erent basis,²³ and the result is the same within the calculation error. A detail discussion on numerical diagonalization of the single mode H am iltonian can be found in Ref. 24.

In the following, we shall present a simple veri cation of Eqs. (5) and (10) by numerical calculation. This is done in the following way. Firstly, the numerical solutions for two given modes with frequencies $!_1$ and $!_2$ and coupling parameters $_1=!_1$ and $_2=!_2$ are found separatively, and the tunneling splitting of the ground state

 $_{1;2}$ and the tem perature dependence of $_{1;2}$ (T) can be found by Eq. (15). Secondly, the num erical solution for a two-mode system with the same frequencies and coupling parameters are done in the same way, and the tunneling splitting of the ground state $_{1+2}$ and the tem perature dependence $_{1+2}$ (T) can be found. A coording to Eqs. (5) and (10), one should have

$$_{1+2} = _{1 2}$$
; and $_{1+2}$ (T) = $_{1}$ (T) $_{2}$ (T): (16)

Typical result for the ground state (i.e., the case of T = 0) is shown in Fig. 2. It is seen that the validity of the above equation depends on parameters $!_1 = !_2$, $!_{1;2}=_{0}$, and $=!_{1;2}$. However, one can nd that the above equation holds quite well within the calculation 0:1. The result for the case of errors when $=!_{1;2}$ T € 0 is shown in Fig. 3. One can see that, in this case, the validity of the above equation also depends on the tem perature region. The $_{1+2}(T) = _1(T) _2(T)$ holds for $=!_{1,2} < 0:1$ in the tem perature regions with $k_{\rm B} T = 0 < 0.1$. Since in a real therm odynamical system, the coupling parameter of each single mode should scale with 1=N and N $\ !$ 1 , one can conclude that Eqs. (5) and (10) hold in the low temperature region with $k_{\rm B} T = 0 < 0:1.$

The above analysis shows that num erical solutions to the single-mode system s can serve as the solid basis for understanding the e ect of the whole bath. As we have show n, tunneling splitting found by analytical treatments with various approximations have the form given in Eq. (11), this im plies that num erical solution of the singlemode system can be used as a touchstone to test qualitatively the analytical results. Let us not see the result of the ground state. Figure 4 shows the dependence of the tunneling splitting of the ground state on the coupling

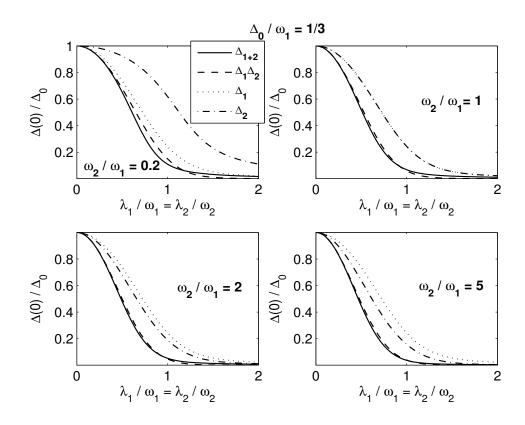


FIG.2: Num erical verication of the simple product assumption in the case of T = 0 and $_0 = !_1 = 1 = 3.$ The deviation between 1 + 2and 1 2 appears as the coupling strength increases but both 1+2 1 2 show sim and ilar =! 1;2-dependence. In the weak coupling regime with $=!_{1;2}$ 0:1, it is found that 1+2 = 1 2 holds well within calculation error.

param eter for various frequencies. For com parison, we also present the result by adiabatic approxim ation, i.e., a = 0 = h0 $\dot{0}$ i, where $\dot{0}$ i = expf (=!) $(\hat{b}^{y} + \hat{b})q\dot{0}$ i is the displaced-oscillator ground state. It shows that the num erical result agrees with the adiabatic approxim ation for $_0=!$ 0:1, but discrepancy becomes obvious when 1=3 and the lower the frequency, the larger the ₀=! deviation. The result shown in Fig. 4 provides a quantitative explanation for the fact that the usual D ebye-W aller reduction by adiabatic approximation on tunneling offen appears to be by too large.8 As one can see from Fig. 4, in the weak coupling regime with =!0:1, the low frequency modes with frequency $_0=!$ 5 have alm ost no e ect on the tunneling splitting, while the Debye-W aller factor tells that the low -frequency m odes lead to localization.^{8,15,17} As a matter of fact, one goal for analytical treatment is to nd an appropriate dressing factor better than the usual Debye-W aller factor. Considering the dressing phase given in Eq. (11), the result by the ow equation analysis at T = 0 is¹²

$$_{k}(T = 0) = 2\frac{g_{k}^{2}}{\frac{1}{2}k^{2}};$$
 (17)

where is the tunneling splitting of the whole system and was denoted as $_1$ in R ef. 12. Interestingly, this result is in agreement with the perturbation calculation up to the rst order approximation with is replaced with $_0$.³ A coording to the above result, the bath is demarcated by a frequency ! = (or ! = $_0$ in perturbation calculation), the modes with frequency larger than ! will suppress tunneling splitting, while the modes with frequency lower than ! will enhance tunneling splitting since the dressing phase changes its sign. However, our numerical calculation ind no evidence for the existence of ! . We indicate the phonon modes lowers tunneling splitting in the coupling regime 0 < (=!) 2:0 at T = 0. On the other hand, the variational calculation gives^{8,15,19}

$$_{k}(T = 0) = 2\frac{g_{k}^{2}}{(!_{k} +)^{2}}$$
: (18)

C om paring with the usual Debye-W aller factor, i.e., $_{\rm k} (T = 0) = 2g_{\rm k}^2 = !_{\rm k}^2$, the above result e ectively shifts the frequency origin from ! = 0 to ! = , viz, the contribution of the low frequency modes with frequency ! < is ignored, an ideas similar to adiabatic renorm alization.^{1,8} A s one can see in Fig. 4, such a treatment is reasonable since the low frequency modes have less e ect on tunneling splitting in the weak coupling regime. This explains the fact that the variational ground state is a good approximation to the true ground state in the weak coupling regimes.¹⁸ H ow ever, the variational calculation fails to trace the phonon-induced localization in the strong coupling regime.¹⁹

Now we turn to see the temperature e ect on tunneling splitting. Temperature dependence on the dressing factor for the single-mode system is calculated by Eq. (15) and some typical results are shown in Fig. 5. In the weak coupling regime, we have d_k (T)=dT < 0 for all the phonon modes. For a given coupling strength with

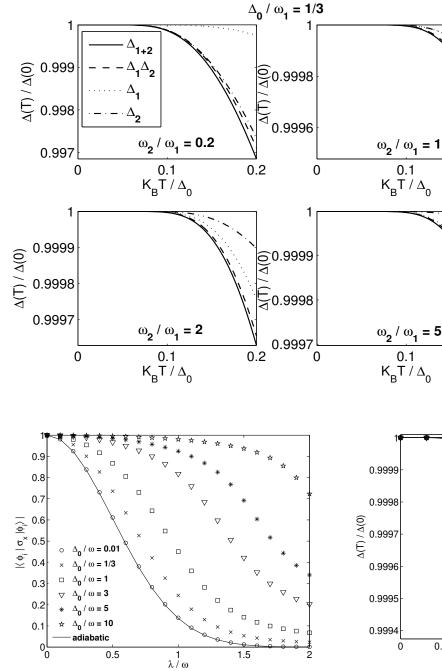
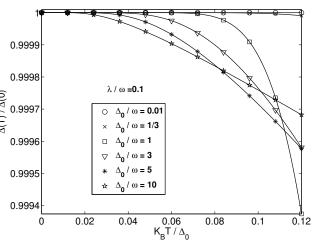


FIG. 4: Dependence of the tunneling splitting of the ground state on the coupling parameter (=!) for various frequencies. For comparison, the result by adiabatic approximation is shown in solid line. The numerical result agrees with the result by adiabatic approximation only when $_0$ =! 0:1, and the lower the frequency the larger the discrepancy.

FIG. 3: Num erical verication of the simple product assum ption in the case of T 🗧 0 with $=!_{1;2} = 0:1$ and $_{0}=!_{1}=1=3.$ The deviation between ₁₊₂ (T) 1 (T) 2 (T) and becom es obvious as tem perature increases but both 1+2 (T) and 1(T) 2(T) always show similar temperature dependence. In the low tem perature regions of $k_B T = 0$ 0:1, it is found that $_{1+2}$ (T) = $_{1}(T) _{2}(T)$ holds well in the weak coupling regim e with $=!_{1;2} < 0:1.$



0.2

0.2

FIG.5: Temperature dependence on the dressing factor for the single-mode system in the case of (=!) = 0:1 for various frequencies. We have d $_{\rm k}$ (T)=dT < 0 for all the phonon modes. In the low temperature region with $k_{\rm B}$ T = $_0$ 0:1, the phonon modes with frequency $_0$ =! < 0:1 show almost no observable temperature e ect.

(=!) 0:1, the lower the frequency (i.e., the larger $_0=!$), the lower temperature where tunneling splitting starts to decrease. This is easy to understand since the contribution of the excited states appears at a higher temperature for a larger frequency. In the low temperature for a larger frequency.

ture region with $k_B T = 0$ 0:1, the phonon m odes with frequency $_0=! < 0:1$ show alm ost no observable tem – perature e ect. By Eq. (10), this result shows that, in the weak coupling regimes, tunneling splitting decreases with increasing temperature in the low temperature region with $k_B T = _0 < 0:1$. It should be noted that, since

all the modes have the same temperature dependence, the result of whole bath according to Eq. (10) is qualitatively independent of the weight of di erent modes, namely, it holds for the sub-O hm ic, O hm ic, and super-O hm ic cases. O byiously, this conclusion is in con iction with some known results^{2,9,11,12,15} and explanations will be given below.

A coording to the variational calculation,^{9,15} tem perature enhancing mechanism comes from the result that the dressing factors for frequency modes with frequency $k_B T < ! < decrease with increasing temperature. We have searched for these enhancing modes in num erical calculation, how ever, no evidence for the existence of such enhancing modes can be found in the weak coupling regime. The searching work is done in the following way. We perform a variational calculation for a single-mode system given in Eq. (13) by the same way as done in Ref. 15, then a self-consistent equation for the tunneling splitting of the single-mode system can be found$

$$_{v}$$
 (T)= $_{0}$ = expf (=!)² f₁ (T;!)g; (19)

where

$$f_{1}(T;!) = \frac{\operatorname{coth}(!=2)}{f! + _{v}(T) \tanh[_{v}(T)=2] \operatorname{coth}(!=2)g^{2}};$$
(20)

from which the temperature dependence on tunneling splitting can be obtained num erically. It can be veri ed that, in the weak coupling regime (=!) 0:1, the variational ground state is a good approxim ation to the true ground state and the tem perature-enhancing modes do exist as predicted in multi-mode case,¹⁵ that is, we have d $_{v}$ (T)=dT > 0 when $k_{B}T < ! < _{v}$. Som e typical results are shown in Fig. 6, where one can see that, for the high frequency modes with $_0=!$ 1, the tem perature dependence is qualitatively the same for both the variational calculation and num erical calculation that tunneling splitting decreases with increasing temperature. However, in the low frequency region with $_0=! > 1$, the result by variational calculation shows opposite tem perature dependence to num erical result. This result indicates that the enhancing modes could be an artifact of the variational calculation in the case of T \in 0. It should also be noted that another related prediction, the re-entrance phenom ena $^{15}_{\prime}$ has been shown to be im possible in a real system .¹⁷

In the ow equation analysis, the enhancement of tunneling splitting by temperature comes from the existence of a frequency boundary ! = . As one can see from Eq. (17), those modes with frequency ! < ! = always enhance the tunneling splitting, while in the low temperature region with $k_{\rm B} \, T < _0$, the main contribution of the whole bath comes from the modes with frequency 0 < ! <, this leads to the enhancement of tunneling splitting by temperature as shown in Ref. 12. However, as we have shown, there is no evidence for the existence of ! , hence the enhancing mechanism in this case does not exist. We believe that, in the case

of T = 0, the enhancement of the low frequency modes by Eq. (17) can compensate for the over-estimation of the usual D ebye-W aller reduction of the high frequency modes, which leads to a good nal result. In the case of T \notin 0, how ever, the fake enhancing mechanism can lead to a wrong temperature dependence in the low temperature regions.

In the above analysis, tem perature enhancing mechanism s in the weak coupling regime by both the variational calculation and ow equation analysis have been ruled out. Now we turn to see what happens in the strong coupling regime. In this case, it is worth noting that the analysis in the strong coupling regime may not be as precisely as that in the weak coupling regime. This is because, in the strong coupling regime, the assum ption of simple product (e.g., Eqs. (5) and (10)) does not hold exactly. However, our num erical result shows that, in the whole coupling range we studied, $_{1+2}$ (T) always shows similar tem perature dependence as $_1$ (T) $_2$ (T), and furtherm ore, to the rst order approximation (i.e., by om itting the correlation between di erent modes), the e ect of the whole bath can be considered as a weightedintegration over di erent modes, hence the tem perature e ect in the strong coupling regime can be approximately traced in the same way as that in the weak coupling regime. In the following, it will be shown that the tem perature enhancing mechanism appears in the strong coupling regime.

According to Eq. (15), if the tunneling splittings of the rst several excited states are larger than that of the ground state, the resulted $_{k}$ (T) will increase with tem perature, otherwise k (T) will decreases with increasing tem perature. In other words, one can see the tem perature dependence by examining the spectrum of tunneling splitting. In the weak coupling regime and for all the frequency ranges we studied, $j_1 n j_x j_n i j$ decreases with increasing n for n < 5, leading to a decreasing tunneling splitting with tem perature; how ever, as the coupling param eter (=!) increases to som e critical value, which is frequency-dependent, $j_n j_x j_n$ ij turns to increase with n and, of course, the tem perature dependence reverses. Typical results are shown in Fig. 7, where one can see the variation of the spectrum of tunneling splitting and the reversed tem perature dependence as the coupling strength exceeds som e critical value. Since the reversed tem perature dependence in the strong coupling regim e is found for all the frequency range we studied, one can conclude that tunneling splitting increases with tem perature in the spin-boson m odel provided that the coupling to the bath is strong enough, con m ing the results having been found before.^{5,7}. Such an evolution of tem perature dependence with coupling to the bath is in agreem ent with physics analysis of the sm all polaron theory. A coording to the small polaron theory,²² the contribution to the tunneling has two parts: the diagonal and non-diagonal contribution. The diagonal contribution decreases with increasing tem perature and can only survive in the weak coupling regime. On the other hand, the non-diagonal

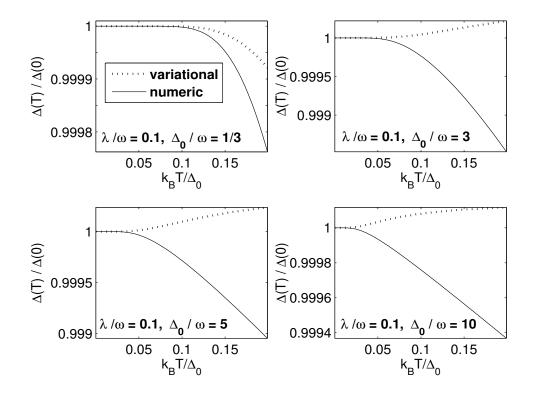


FIG. 6: Temperature dependence of tunneling splitting in single-mode case by the variational calculation (shown as dot-line) and num erical calculation (show n as solid line). For high frequency with $_{0} = !$ 1, tem perature dependence is qualitatively the sam e for both cases that tunneling splitting decreases with increasing tem perature. However, in the low frequency region with $_0=! > 1$, tem perature dependence becom es opposite for both cases, show inq that the enhancing mode is an artifact of the variational calculation.

contribution increases with the tem perature and only becom es im portant when the coupling strength is not too low. In the weak coupling regime and low temperature region, them ain contribution to the tunneling is the diagonalpart, which decreases with increasing temperature. In the strong coupling regime, the diagonal contribution is suppressed and non-diagonal part m akes the m ain contribution to the tunneling, hence tunneling splitting will increase with tem perature. In the medium coupling range, a coherent-incoherent transition can happen when tem perature increases as shown in Ref. 24, where one can also nd a detail analytical analysis on tem perature dependence of tunneling splitting for single-mode system by using the small polaron theory. The result shown in Fig. 7 provides an alternative explanation for the results found in Refs. 5 and 7.

IV. CONCLUSION AND DISCUSSION

In the previous sections, the tem perature e ect on tunneling splitting of the TSS is studied by a theory originated from the in uence functional theory. It is shown that the e ect of the whole bath can be expressed as a simple product of every single mode, then the singlemode system is solved by num erical diagonalization, from which the e ect of the whole bath can be found. In the weak coupling regime, all the phonon modes have the same e ect on tunneling splitting of the TSS, i.e., coupling to any phonon modes suppresses the tunneling splitting, and the suppressing e ect increases with tem -

perature. The result indicates that tunneling splitting will decrease with increasing temperature for the sub-0 hm ic, 0 hm ic, and super-0 hm ic cases. Tem perature enhancing mechanisms by both variational calculation and the ow equation analysis have been ruled out by num erical analysis. The reversed tem perature e ect on tunneling splitting in the strong coupling regime is also explained. Our analysis shows that the tem perature effect in the spin-boson model can be understood based on the small polaron theory. The present work can help to resolve the discrepancy between various treatments. However, in the present stage, it is not totally clear about the conclusion found in Refs.2 and 11. Here we just want to em phasize two points. First of all, the tem perature effect on quantum tunneling in the spin-boson model is hard to deal with since the usual Debye-W aller factor tends to zero even at T = 0 for both the 0 hm ic and sub-0 hm ic case. This im plies that, the diagonal contribution to tunneling dies out by the sm all polaron theory and hence calculations done along this line is in possible to include the diagonal contribution. As we known, tem perature dependence on the diagonal contribution is opposite to that of the non-diagonal contribution. A ccordingly, it is possible to get a correct tem perature dependence only when the calculation is made by a better approximation than the small polaron theory. Unfortunately most analytical calculations are done in similar way to the sm all polaron theory. By comparing the main result (see Eq. (9) in Ref. 11 and Eq. (3.36) in Ref. 1), it is seen that the result found in Ref. 11 is sim ilar to that found along the line of sm all polaron theory.¹ This seem s

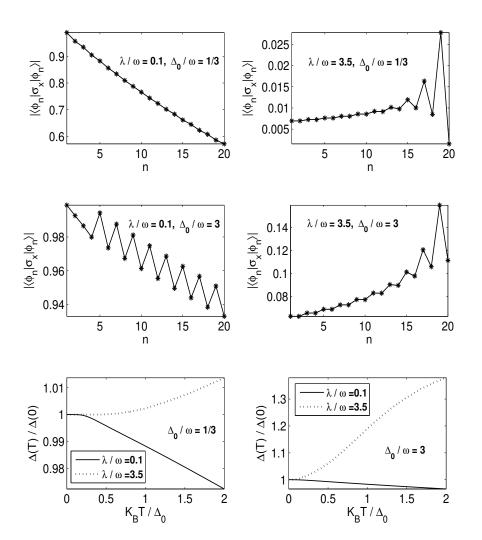


FIG. 7: Spectrum of tunneling splitting for two typical frequencies of 0 = !1=3 (up) and $_{0} = !$ 3 (medium) in the weak (left) and strong (right) coupling regime (the line is guidence for the eyes). In weak coupling regime, $\mathfrak{h}_n \mathfrak{f}_x \mathfrak{f}_n$ ij decreases with n, while in the strong coupling regime, the dependence reverses. The resulted tem perature dependence on tunneling splitting is shown in the lowest part, where one can see the tem perature dependence reverses in the strong coupling regime.

to suggest that the diagonal contribution m ight be om itted in the calculation of R ef. 11. The second point is the di erence between the TSS system and the double-well system . In a double-well system, there are excited states inside each well and the tunneling splitting increases exponentially with the excited state.^{25,26} The temperature dependence on tunneling splitting can be known w ithout know ing the bath e ect on tunneling splitting of each level. A sthe temperature increases, the occupation probability of the excited states increases, which m akes the tunneling splitting increases with temperature.^{25,26} On the other hand, for a spin 1/2 system, there is not excited

state for each direction. The tem perature dependence on quantum tunneling depends on the spectrum of tunneling splitting when coupling to the bath. Unfortunately, even the bath e ect on quantum tunneling in ground state is not exactly known in the spin-boson model. Some discussion on tem perature e ect given in Ref. 2 is for the double-well system, but not for the spin-boson model. A cknow ledgm ents

This work was supported by a grant from the Natural Science Foundation of China under G rant No. 10575045.

- Author to whom correspondence should be addressed; tzhidech@jnu.edu.cn
- Fisher, A.Garg, and W.Zwerger, Rev.Mod.Phys.59, 1 (1987) and references there in.
- ¹ A.J. Leggett, S.Chakravarty, A.T.Dorsey, M.P.A.
- ² U.W eiss, Quantum Dissipative Systems, (W orld Scientic,

Singapore 1999).

- ³ S. Takagi, M acroscopic Q uantum Tunneling, (C am bridge U niversity P ress, C am bridge, 2002).
- ⁴ R.P.Feynm an and F.L.Vemon, Jr., Annals of Physics 281, 547 (2000) reprinted from Annals of Physics 24, 118 (1963).
- ⁵ A.J.Bray and M.A.Moore, Phys. Rev. Lett. 49, 1546 (1982).
- ⁶ J.P.Sethna, Phys.Rev.B 24, 698 (1982).
- ⁷ B.DeRaedt and H.DeRaedt, Phys.Rev.Lett. 50, 1926 (1983).
- ⁸ W .Zwerger, Z.Phys.B 53, 53 (1983).
- ⁹ R. Silbey and R. A. Harris, J. Chem. Phys. 80, 2615 (1984).
- ¹⁰ S. Chakravarty and S. Kivelson, Phys. Rev. B 32, 76 (1985).
- ¹¹ M .Sassettiand U.W eiss, Phys.Rev.Lett.65, 2262 (1990).
- ¹² S.K.Kehrein and A.Mielke, Phys. Lett. A 219, 313 (1996).
- ¹³ R.Bulla, N.H.Tong, and M.Vojta, Phys. Rev. Lett. 91,

170601 (2003).

- ¹⁴ R.Bulla, H.-J.Læ, N.-H.Tong, and M.Voja, Phys. Rev. B 71, 045122 (2005).
- ¹⁵ A.Chin and M.Turlakov, Phys. Rev. B 73, 075311 (2006).
- ¹⁶ Z.Lu and H.Zheng, Phys. Rev. B 75, 054302 (2007).
- ¹⁷ H.W ong and Z.-D.Chen, Phys. Rev. B 76, 077301 (2007).
- ¹⁸ H.W ong and Z.-D.Chen, Phys. Rev. B 77, 174305 (2008).
- ¹⁹ Z.-D. Chen and H.W ong, Phys. Rev. B 78,064308 (2008).
- ²⁰ Y.Makhlin, G.Schon, and A.Shnim an, Rev.M od.Phys. 73, 357 (2001).
- ²¹ H.B.Shore and L.M.Sander, Phys. Rev. B 7, 4537 (1973).
- ²² G.D.Mahan, Many-Particle Physics, (Plenum Press, New York 1990).
- ²³ E.K. Irish, J. Gea-Banacloche, I. Martin, and K.C. Schwab, Phys. Rev. B 72, 195410 (2005).
- ²⁴ Y.H.Huang, H.W ong, and Z.D.Chen, arX iv 0807.3475.
- ²⁵ I.A eck, Phys. Rev. Lett. 46 388 (1981).
- ²⁶ E.M. Chudnovsky, Phys. Rev. A 46 8011 (1992).