Theoretical study of them agnetism in the incommensurate phase of TiOCl

D M .M astrogiuseppe , M E . Torio, C J.G azza, A O . D obry

Facultad de Ciencias Exactas Ingenier a y Agrim ensura, U niversidad Nacional de Rosario and Instituto de F sica Rosario, B v. 27 de Febrero 210 bis., 2000 Rosario, Argentina

Abstract

Going beyond a recently proposed m icroscopic model [1] for the incommensurate transition in the spin-Peierls TDX (X = Cl, Br) compounds, in the present work we start by studying the therm odynamics of the model with XY spins and adiabatic phonons. We nd that the system enters in an incommensurate phase by a rst order transition at a low temperature T_{cl} . At a higher temperature T_{c2} a continuous transition to a uniform phase is found. Furtherm ore, we study the magnetism in the incommensurate phase by D ensity M atrix R enormalization G roup (DMRG) calculations on a 1D H eisenberg model where the exchange is modulated by the incommensurate atom is position pattern. When the wave vector q of the modulation is near , we nd localm agnetized zones (LMZ) in which spins abandon their singlets as a result of the dom ain walls induced by the modulated distortion. When q m oves far away enough from , the LMZ disappear and the system develops incommensurate magnetic correlations induced by the structure. W e discuss the relevance of this result regarding previous and future experiments in T io C 1.

Keywords: Spin-Peierls; T iO C l; D M R G PAC S: 75.10 Pq; 75.40 M g; 64.70 R h

1. Introduction

The interest on spin-Peierls system s [2] has been renewed with the recent discovery of a dimerization in the TiOX (X = Cl,Br) compounds fam ily. In them, the magnetically active Ti ions connected by O ones are arranged in a bilayer structure. Ti ion positions on a layer are shifted with respect to the other neighboring layer, forming something like an anisotropic triangular structure. Initially postulated for a resonating valence bond state [3], TiOCl turned out to be mainly a one-dimensional magnetic system [4] with the Tid_{xy} orbitals pointing towards each other in the crystallographic b direction [5]. The high temperature magnetic susceptibility is well described by the Bonner-Fisher curve, indicating a nearest neighborm agnetic exchange J 660K [5]. The peculiar ingredient in the T iO C l phase diagram is the appearance of an incommensurate intermediate phase between the high temperature uniform phase and the low T dimerized phase [5,6] commonly found in a regular spin-P eierls system. The transition temperatures were experimentally found to be $T_{c1} = 66K$ and $T_{c2} = 92K$. In Ref. [6] a very large energy gap of about 430K in the low temperature phase and a pseudo spin gap below 135K have been also reported.

The origin of the interm ediate phase rem ains controversial and not well understood yet. The shifted positions of a T i ion in a chain between the two neighboring chains, make it plausible to entail that some type of competition between the in-chain and out-of-chain interactions could be the origin of the incom mensurate

Corresponding author.Tel:+ 54-341-4853200 ext.127; fax: + 54-341-480-8584.

E-m ailaddress: m astrogiuseppe@ i r-conicet.gov.ar

phase.

Som e of us recently proposed a m icroscopic m echanism for the incom m ensurate phase [1], where the antiferrom agnetic Tichains are immersed in the phonon bath of the bilayer structure. By using the C ross-F isher theory [7], it was shown that the geom etrically frustrated character of the lattice is responsible for the structural instability, leading the chains to an incom m ensurate phase without an applied m agnetic eld.For T iO C 1, our results showed consistency with the tem perature dependence of the phonon frequencies and the value of the incom m ensuration vector at the transition tem perature. M oreover, we found that the dynam ical structure factor shows a progressive softening of an incom m ensurate phonon near the zone boundary as the tem perature decreases, along with a broadening of the peak. These features are in agreem ent with the experim ental inelastic X -ray m easurem ents [8].

The purpose of this work is double. As a rst step we present the phase diagram as a function of the tem perature of the model proposed in Ref. [1]. On the other hand, we theoretically analyze the evolution of the magnetism inside the incom mensurate phase by solving a one-dimensional Heisenberg model with a distortion-dependent exchange, using an incom mensurate wave as the modulation of the Tipositions. This study is perform ed using Density Matrix Renorm alization Group (DMRG) calculations.

2. Them odel and its phase diagram

The model proposed in R ef. [1] contains the relevant m agnetic interaction, the phonons and the spin-phonon coupling. It includes the T iatom s on the bilayer structure which interact by harm onic forces. For sim plicity, we consider ionic m ovem ents only in the direction of the m agnetic chains. A s the m easured m agnetic susceptibility of T iO C liswell reproduced by a 1D H eisenberg m odel, the assumption that the T iatom s are m agnetically coupled only along the b direction was taken into account. M oreover, as a direct exchange seem s to be the dom inant T i-T i interaction, it is reasonable to consider that J will be m odulated by the m ovem ent of nearest neighbor T i ions in the chain direction. O ur spin-phonon H am iltonian reads:

$$H = H_{ph} + H_{sph};$$
(1)

$$H_{ph} = \sum_{i,j} \frac{P_{ij}^{2}}{2m} + \sum_{i,j} f \frac{K_{in}}{2} (u_{i,j} - u_{i+1,j})^{2} + \frac{K_{inter}}{2} [(u_{i,j} - u_{i,j+1})^{2} + (u_{i,j} - u_{i+1,j-1})^{2}]g;$$

$$H_{sph} = \sum_{i,j} J_{ij} S_{ij} - \xi_{+1,j};$$
(2)

where $u_{i_{j_j}}$ is the displacement of the atom iof the chain j along the direction b of the magnetic chains and the $P_{i_{j_j}}$ are their respective momenta. $S_{i_{j_j}}$ are spin $\frac{1}{2}$ operators with exchange constant $J_{i_{j_j}} = J [l + (u_{i_{j_j}} u_{i_{j+1,j_j}})]$ along the b-axis of a non-deformed underlying lattice. K in and K inter are the harm onic force constants.

The H am iltonian (1) contains variables of di erent dimensionality:whereas the spins are one-dimensional, phonons are two-dimensional. A nexact solution to this modelat nite temperature is a form idable task, therefore we make two approximations to obtain the phase diagram. We consider only the XY coupling in the spin-spin interaction and phonons are treated in the adiabatic approximation. Spin variables are converted to spinless firm ions by means of the Jordan-W igner transformation. The resulting pseudoferm ion-phonon model is solved in a nite system by diagonalizing the one-electron problem in the background of a deformed lattice (let us call each eigenvalue ; = 1;:::;N_s, where N_s is the the number of sites in each chain).

Now we consider deform ations of the form :

$$u_{i;j} = u_0 \cos(q R_{i;j} = 4);$$
 (3)

where the wave vector q = (0;q) is constrained to the chain direction and R $_{i,j}$ is the position vector in the two-dimensional B ravais lattice. We have chosen the =4 phase to have a continuous energy at q =. The total free energy per site is:

$$f = \frac{u_0^2 M !^2 (q)}{2} - \frac{T}{N_s} \sum_{r=1}^{N_s} \ln (1 + e^{-T}); \qquad (4)$$

where T is the tem perature in units of J and $!^{2}(q) = \frac{4}{M} \left[K_{in} \sin^{2}(\frac{q_{y}}{2}) + K_{inter}(1 - \cos(\frac{q_{x}}{2})\cos(\frac{q_{y}}{2})) \right]$ is the dispersion relation of the two-dimensional phonons.

W e havem inim ized f with respect to u_0 and q at different tem peratures. The results are shown in Fig.1. At low tem peratures a dimerized phase is found. This is the usual result for an isolated spin-Peierls chain. At the rst transition tem perature $T_{\rm c1}$, u_0 jumps discontinuously and qm oves away from . This is a structural incommensurate phase which arises as a competition between the tendency to the dimerization of each chain and the frustration in the elastic interchain coupling. The value of q remains constant up to a second tem perature $T_{\rm c2}$ where u_0 vanishes and the system becomes uniform . The sequence of the two transitions and the

rst order character of the rst transition [8,9] experim entally found in T iD C l can therefore be accounted by ourm odel. How ever the precise thing of the param – eters is a quite com plex task which would need the inclusion of the z-com ponent of the spin interaction and the non adiabatic e ects of the phonons [10].

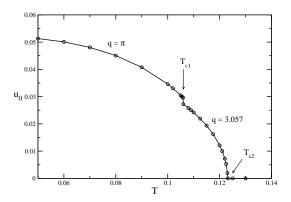


Fig. 1. Phase diagram in the plane u_0 ;T of the model 1 as discussed in the text.Parameters are = 3 and $\frac{K_{inter}}{K_{in}}$ = 1:8. We identify each phase with the value of the wave vector of the pattern that m inim ize the free energy.

3. M agnetic structure in the incom m ensurate phase

The feature that m akes the compound under study di erent from an usual spin-Peierls system is the appearance of an incommensurate phase without an applied magnetic eld. It is therefore quite important to characterize the magnetism in this phase. As no magnetic interchain interaction was included in the model (1), we will consider a one-dimensional Heisenberg model as given by (2) with deformation xed by (3). The model will be solved by DMRG. We will focus on the local magnetization and spin-spin correlation functions.

A sa reference state to discuss the results, we take the dim erized phase because the structural deform ation (3) with q near can be thought as a sm ooth m odulation of the dimer pattern. In a dimerized phase the spins are paired in singlets and the local magnetization is zero. There is a gap in the spectrum and the magnetic correlation declines exponentially. W hen the pattern (3) is included with $q_1 = (1 \frac{21}{N_s})$ to have an integer num ber of wavelengths in the chain, the dim erization phase changes its sign 21 tim es as we travel along the chain from one extrem e to the other (see the gray line of Fig. 2). W hen 1 is sm all enough, the situation has som e sim ilarities with the dom ain walls (or solitons) appearing in the presence of a high magnetic eld in regular spin-Peierls system s [11]. W e expect that for each zero of (3) free LM Z should appear. This is in fact the situation we found in Fig. 2a, b and c where the m ean value $\langle S_i^z \rangle$ is show n.W e see the appearance of LM Z in all the zeros of the deform ation except in the rst, which is greatly a ected by the proxim ity to the

edge. These LM Z are seen as clouds of polarized spins emerging from the singlet background. M oreover, they are uncorrelated among them because their distances are longer than the correlation length of the dimerized

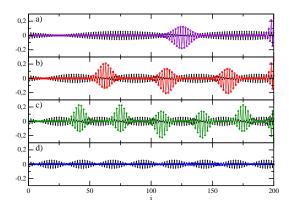


Fig.2.DMRG results for a lattice of N $_{\rm S}$ = 200.We show in black the atom ic positions for di erent q = (1 $\frac{21}{N_{\rm S}}$), with l = 1;2;3;4 from top to bottom, and u_0 = 0:053.Superim – posed, we plot the < S_i^{\rm Z} > to show the appearance of the LMZ.

state. They are random ly orientated. We expect that the magnetic susceptibility will be a ected by these LM Z. It should increase compared to the dimerized phase. This feature has been experimentally observed in TiO C1 [8].

W hen q_1 m oves further away from , the zeros of (3) fall within a distance of the order of the correlation length and the LM Z disappear as seen in Fig.2d. The e ect of the structural incom m ensuration on the m agnetism is more subtle and a careful analysis of the m agnetic correlation function is necessary.

In Fig. 3 we show the spin-spin correlation function C (ji j j) $j S_i S_i > \langle S_i \rangle \langle S_j \rangle$ j and its Fourier transform (the static magnetic structure factor S (q)). For the three q where the LM Z appear, the correlation decreases exponentially to zero. M oreover, it falls a bit faster the farther q is from . This seem s to be a nite size e ect because them odulation interferes with the decrease of the spin correlation of the dim erized zones when a zero appears. So we expect that in the therm odynam ic lim it the dim erized region will be large enough for the correlation to decrease as in the dim erized phase.

A more dramatic change in the behavior of C (ji jj) is found for q_4 where the LMZ do not appear. In this case the correlation decreases more slow ly than in the previous cases. For comparison we show the result of a uniform H eisenberg m odel (UHM) where the quasi-long range antiferrom agnetic order is expected. Note that C (ji jj) for q_4 approaches the one of the UHM, a quite di erent behavior than that of q_1 , q_2 and q_3 . W ew illundertake a careful analysis of this long distance behavior for di erent modulations in a forthcom ing paper.

M ore in portantly, there is a m odulation of the long distance behavior with half the wavelength of that which has the imposed structure. The magnetic structure can no longer be interpreted in terms of a weak

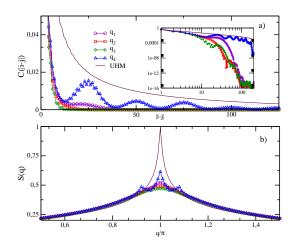


Fig.3. (a) DMRG results for the spin-spin correlation functions C (ji j j) for deform ations with the q_1 as given in Fig.2.W e also show the correlation of a UHM for comparison. In the inset we show a log-log plot of C (ji j j). (b) Fourier transforms of the correlation functions of (a).

perturbation of the dimerized state. Instead, the m agnetism becomes incommensurate as a response to the modulated exchange. In some sense, the situation is the dual to the one recently studied in some multiferroic materials [12]. There, an helical magnetic structure induces a lattice distortion which nally produces the ferroelectricity, whereas in our case the lattice distortion is the driving force which produces an incom mensuration of the magnetic state.

These features are even m ore apparent in the structure factor S (q) shown in Fig. 3b. For q_1 , q_2 and q_3 there is a single maximum at $q_{max} = w$ hose intensity decreases as q m oves away from . This m axim um is rounded as in a pure dim erized chain [13]. It can be tby the law $\frac{1}{(q-)^2+-2}$ (corresponding ted near q = to a free m assive boson propagator [14]) with 3:3. This asserts our previous statem ent that imposing distortions with wavector q_1 near enough to , the long range m agnetic correlation behaves as in a dim erized chain, decreasing exponentially with a correlation lenght of the order of $\ .$ For $q = q_4$ the behavior changes qualitatively. Two additional maxim a appear at one side and the other of the highest peak at , corresponding to the long distance magnetic modulation found in C (ji j). M oreover, the peak at the center is not longer rounded but it behaves sim ilarly to the UHM. This signals a tendency towards a quasi-long range incommensurate magnetic correlation of the system . Let us make a brief discussion about the application of these results to T iO C L A s m easured from X-ray experiments [8,9], the modulation wave vector is q 3.05 at T_{c2} and it moves slightly to when decreasing the tem perature tow ards T_{c1} where it jumps discontinuously to . So we expect a change of the m agnetic behavior inside the incom mensurate phase from a structure with LM Z to another without LM Z but with an incom mensurate correlation function. This should be checked in future magnetic experiments.

In summary we have found that a system with one-dimensional antiferrom agnetic chains coupled to two-dimensional phonons in an anisotropic triangular lattice accounts for the appearance of the incommensurate phase in TiOCL. The magnetism in this intermediate state includes uncorrelated LMZ near the dimerized phase, and incommensurate correlations with no LMZ towards the uniform phase. In the last case, them odulation found in the correlation function is related to the modulation of the imposed distortion by a factor of two in their wavelengths.

This work was supported by ANPCyT (PICT 1647), A rgentina.

R eferences

- [1] D.Mastrogiuseppe and A.Dobry, arX iv:0810.3018v1.
- [2] J.W. Bray et al., Extended linear chain com pounds, edited by J.S.M iller, P lenun, New York 1983, Vol3, pp 353-415.
- [3] R.Beynon and J.W ilson, J.Phys.: Condens. M atter 5, 1983 (1993).
- [4] M. Shaz et al, Phys. Rev. B. 71, 100405 (R) (2005).
- [5] A. Seidel, C. A. Marianetti, F. C. Chou, G. Ceder, P. A. Lee, Phys. Rev. B 67, 020405 (R) (2003).
- [6] T.Im ai and F.C.Chou, arX iv:cond-m at/0301425v1.
- [7] M.C.Cross and D.S.Fisher, Phys.Rev.B 19, 402 (1979).
- [8] E.T.Abeletal, Phys.Rev.B.76, 214304 (2007).
- [9] A.Krimmeletal, Phys.Rev.B.73, 172413 (2006).
- [10] A.O.Dobry, D.C.Cabra, and G.L.Rossini, Phys.Rev. B 75,045122 (2007).
- [11] A.E.Feiguin, J.A.Riera, A.Dobry, and H.A.Ceccatto, Phys. Rev. B 56, 14607 (1997). Note that in the case studied in this reference, states with nite magnetization where considered whereas in the present case no magnetic eld is applied and the LM Z add up to give a zero total S_z state.
- [12] I.A. Sergienko and E.D agotto, Phys. Rev. B 73, 094434 (2006).
- [13] R. Chitra et al., Phys. Rev B 52, 6581 (1995).
- [14] S.R.W hite and I.A eck, Phys. Rev. B 54, 9862 (1996).