Kingshuk Majum dar¹

¹D epartm ent of Physics, G rand Valley State University, Allendale, M I 49401 (D ated: February 21, 2024)

W e use the von N eum ann entropy to study the single and m any-particle on-site localizations of stationary states for an anisotropic H eisenberg spin $\frac{1}{2}$ chain. W ith a constructed bounded sequence of on-site energies for single and m any-particle system s we demonstrate that the von N eum ann entropy approaches zero indicating strong on-site localizations for all states. On the contrary, random on-site energy sequence does not lead to strong on-site con nem ent of all states. Our num erical results indicate that the von N eum ann entropy provides a new insight to analyze on-site localizations for these system s.

PACS num bers: 03.67 Lx, 72.15 Rn, 75.10 Pq, 73.23.-b

I. IN TRODUCTION

Following the seminal work of P.W. Anderson in 1958^{1,2}, disorder induced localization became an active area of research in condensed matter physics.^{3,4} Current interest in quantum computation and quantum inform ation processing has further revived the importance of studying localization of quantum bits or qubits. In many proposed experimental realizations of a quantum com puter such as ion traps⁶, nuclearm agnetic resonance system $s^{7,8}$, optical lattices 9,10 , quantum dot s^{11} , a key com m on feature is the presence of qubit-qubit interaction, which is needed to perform two-qubit logical operations. The couplings of the qubits with the external environment lead to a nite lifetime to the excited state of a given qubit. In order to perform a computation an ideal quantum computer must be isolated from the outside environm ent and at the same time its qubits have to be accessible to perform quantum gate operations. The mapr challenge in realizing such a quantum computer is to obtain a delicate balance between the time for which the system remains quantum mechanically coherent, which is the decoherence tim e and the tim e it takes to perform quantum gate operations.

The interactions between qubits can not be completely turned o in a realistic quantum computer. However, it can be controlled so that measurements can be performed on individual qubits. Recent theoretical works in this direction on many-particle systems have shown a way to achieve this.^{12,13,14} W ith appropriately tuning the on-site energy levels for the qubits it has been show n that delocalization can be suppressed, which results in strong on-site con nement of all stationary states in the system. In this case the elective localization length is much smaller than the inter-site distance instead of an exponential decay of the wave-function over many sites.

Recently there has been a trem endous e ort to understand the properties of quantum entanglement, which is one of the most intriguing features of quantum theory.¹⁵ It plays a key role in many of the applications of quantum information processing.^{5,16} Q uantum entanglement measured by the von Neumann entropy has

been extensively studied in various condensed matter systems in recent years.¹⁷ It has been found that the von N eum ann entropy can be used to identify quantum phase transitions in ferm ionic system $s^{18,19,20,21,22}$ and localization-delocalization transitions in interacting electron system $s^{23,24}$.

In this paper we have explored the possibility of using the von Neum ann entropy as a measure for identifying strong on-site localization for single and many-particle system s of qubits. Von Neum ann entropy approach provides a new insight into localization, which is complementary to other approaches that have been used before especially the inverse participation ratio (IPR).^{12,13,14} We have considered localization for system swith constructed on-site energies and random on-site energies. For a nite system with constructed on-site energy sequence for qubits we show evidence for strong on-site localizations of all states using the von Neum ann entropy. For the same system with random on-site energy sequence we nd that it does not lead to strong on-site localization.

II. M ODEL

Q ubits being two level system s can be modeled as spin- $\frac{1}{2}$ chains in a one-dimensional lattice in presence of an elective magnetic eld along the z direction. The excitation energy of a qubit will then be the Zeem an energy of a spin and the qubit-qubit interaction will be represented by the exchange spin coupling. The Ham iltonian of the anisotropic spin- $\frac{1}{2}$ chain in an elective magnetic eld is

$$H = H_{0} + H_{1};$$

$$H_{0} = \frac{X^{L}}{\binom{0}{n+1}} ({}_{0} + {}_{n})S_{n}^{z} + \frac{1}{2} \frac{X^{1}}{\binom{1}{n+1}} J_{nn+1}^{z}S_{n}^{z}S_{n+1}^{z};$$

$$H_{1} = \frac{1}{2} \frac{X^{1}}{\binom{1}{n+1}} J_{nn+1} S_{n}^{x}S_{n+1}^{x} + S_{n}^{y}S_{n+1}^{y} : (1)$$

Here $J_{nn+1}^{x} = J_{nn+1}^{y}$ and J_{nn+1}^{z} are the exchange couplings between nearest neighbor sites n; n + 1. L is the

number of sites and the parameter $_n$ corresponds to the Zeem an splitting of spin n due to the static magnetic eld in the z direction. We have considered J_{nn+1}^x and J_{nn+1}^y to be equal to J so that the qubit interaction terms do not oscillate at qubit transition frequencies. Using Jordon-W igner transform ation²⁵ the H am iltonian for the X X Z spin-chain (Eq.1) can be mapped onto a system of spin-less interacting ferm ions.²⁶ The resulting H am iltonian, expressed in terms of the ferm ion creation and annihilation operators (a_n^y and a_n) is

 $H = H_0 + H_1;$

where

$$H_{0} = \frac{X^{L}}{n a_{n}^{Y} a_{n} + J} \frac{X^{1}}{a_{n}^{Y} a_{n+1}^{Y} a_{n+1} a_{n};}$$

$$H_{1} = \frac{1}{2} J_{n=1}^{\frac{K}{X} 1} a_{n}^{Y} a_{n+1} + a_{n+1}^{Y} a_{n}; \qquad (2)$$

Here, $J = J_{nn+1}^{xx}$ (J > 0) is the ferm ion hopping integral, $J = J_{nn+1}^{zz}$ is the interaction energy of ferm ions on neighboring sites, and on-site ferm ion energies $_n$ represent the on-site Zeem an energies of the spins (or the excitation energies of the qubits). The dimensionless parameter (> 0) characterizes the anisotropy of the spin-spin interaction. For the on-site ferm ion energies $_n$ we have used the bounded one-parameter sequence¹² with n 1

$$n_{n} = \frac{1}{2}h (1)^{n} \sum_{k=2}^{X^{+1}} (1)^{int(n=k)} \sum_{k=1}^{x} (3)$$

where h is the inter-subband distance that signi cantly exceeds the hopping integral J and (0 < 1) is a one-dimensional parameter. int(n=k) represents the integer part. This constructed energy sequence detunes the on-site energies n from others. For = 0, n splits into two major subbands at h=2 for even and odd values of n. For small values of , the two major subbands have width h and are separated by h.W ith increase in the subbands start overlapping and nally the separation between the subbands disappears.

To com pare our results with some other on-site energy sequence we have considered a simple random sequence of on-site energies

$$n = W r_n :$$
 (4)

W is the band-width and r_n are n independent random numbers uniform ly distributed in the interval [0;1].

For our model of spin-less interacting ferm ions there are two possible local states at each site, jli and jDi corresponding to the n-th site being occupied by a single ferm ion and the site being empty. The local density m atrix at site n in eigenstate j is

$$j_{n}^{j} = j_{n}^{j} f'(\mathbf{j}) ih_{0} \mathbf{j}_{n} + (1 j_{n}^{j} f')(\mathbf{j}) ih_{0} \mathbf{j}_{n}$$
(5)

The wave-function for the N-particle eigenstate is given by, $j_N^j i = {P \atop k=1}^{P} {}_k^{j} jji$. In Eq.5, ${}_n^j$ is the amplitude of an energy eigenstate j at site n. The local von N eum ann entropy, S_n^j is de ned as⁵

$$S_{n}^{j} = j_{n}^{j} j \log_{2} j_{n}^{j} j^{2} (1 j_{n}^{j} j^{2}) \log_{2} (1 j_{n}^{j} j^{2}): (6)$$

The spectrum averaged von N eum ann entropy, $hS\ i$ is the entropy averaged over all the eigenstates M $\,$ and total num ber of sites N $\,$

$$hSi = \frac{1}{M N} \sum_{n=1}^{M'} \sum_{j=1}^{M'} S_n^j :$$
 (7)

For m any-particle system with L sites and N particles, the number of energy eigenstates is M = L + N + (L N)!.

O ne of the basic properties of the von N eum ann entropy is sub-additivity. For two distinct quantum system s A and B the joint entropy for the two system s satisfy the inequality: S(A;B) = S(A) + S(B). The equality holds if and only if system s A and B are uncorrelated⁵, which is the case with di erent realizations of random on-site energies. Thus for the random on-site energy sequence (Eq. 4) we have averaged the entropies hS i over all the di erent random con gurations.

There are two special cases where Eq. 7 has simple analytical expressions. For an extended state j, $_{n}^{j} = 1 = \frac{N}{N}$ for all n. Then it follows that the averaged entropy is a constant equal to

$$hSi = \frac{1}{M N} \log_2 \frac{1}{N} + \frac{N 1}{M N} \log_2 1 \frac{1}{N} : \quad (8)$$

For a localized state $\int_{n}^{j} = \int_{nm} (m \text{ is a given site}), hSi = 0$. So the norm alized hSi varies between 0 (for localized states) and 1 (for extended states).

A nother quantitative m easure that is widely used to characterize localization is the inverse participation ratio, I_j for eigenstate j which is de ned as

$$I_{j} = \int_{n}^{j} \int_{n}^{j} \frac{1}{2} :$$
 (9)

For our calculations we have used the inverse participation ratio averaged over all eigenstates M

$$hIPRi = \frac{1}{M} X^{M} I_{j}:$$
 (10)

For fully localized states $I_j = 1$. $I_j = 1$ is an indicator of strong on-site localization of the j-th state of the system . For extended states $I_j >> 1$, with no upper bound.

III. NUMERICAL RESULTS

A. Single Particle Localization

We consider a single-particle system with L = 100and L = 300 sites. For the on-site energies we use the constructed energy sequence in Eq.3 with the following parameters for the inter sub-band distance h and hopping integral J : J = 1=30; h = 20J. With h much greater than J the on-site energies are separated in two sub-bands for even and odd n. Next by choosing a dimensionless parameter of the order of J=h we further split each sub-band into two separate bands to detune the next nearest neighbors. We then construct the H am iltonian in Eq. 2 and diagonalize it to obtain the energy eigenstates. Interaction energy is equal to zero for the single-particle case. With these eigenstates we num erically calculate the spectrum averaged entropy hS i and the averaged inverse participation ratio hIP R i.

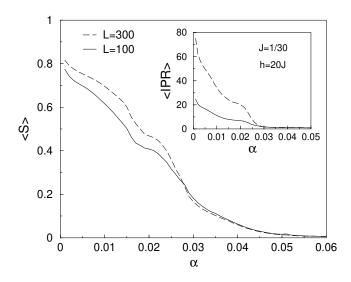


FIG.1: Single-particle spectrum averaged von N eum ann entropy hSi (norm alized by the constant in Eq.8) is plotted for L = 100 and L = 300 sites as a function of a dimensionless parameter . The constructed energy sequence (Eq.3) is used for the on-site energies. The hopping integral J = 1=30 and the inter subband distance h = 20J is used for this plot. In the inset the average inverse participation ratio, hIP R i is plotted. B oth hIP R i and hSi decrease with increase in . Strong on-site localization hSi! 0 or hIP R i! 1 occurs at 0:1 for both L = 100 and L = 300 sites chain.

In Fig.1 we plothSiasa function of for both L = 100and L = 300 site chains. In the inset we show the results for the hIPRi. For ! 0 the energy sequence in Eq. 3 reduces to $n = (1)^n h=2$. Hence, the stationary states form two bands of widths $J^2=h$ (for h >> J) centered at h=2 for even and odd $n \cdot W$ ith increase in , the bands at h=2 further split into m ore and m ore subbands. This results in the monotonic decrease of both the entropy and the hIPR i. The spatial decay of singleparticle stationary states has been studied in detail in Ref.¹² where it has been shown that strong on-site connem ent of the stationary states occur as exceeds a certain threshold value th = J=2h. Our num erical results are in good agreem ent with the theoretical estim ate. W e nd hSi! 0 and hIPRi! 1 for 0:1 dem onstrating strong on-site localization for all states.

Fig. 2 shows that the maxim alvon Neumann entropy S_{max} and maximal IPR exhibit sharp resonant peaks (shown for L = 300 and L = 296 sites). Maximalentropy for each is obtained from a set of averaged entropies for all the eigenstates, S_{max} m ax_ihSi_i. M axim al IPR is obtained similarly, IPR_{max} max_iI_i. The narrow peaks are seen for S_{max} close to zero (IPR_{max} close to one), which dem onstrate that very few on-sites states are hybridized with each other. The resonant peak 0:1 is due to hopping-induced shift of energy near $(J=2)^2$ =h. For the chain with L = 296 sites levels of the sharp peak for 0:1 is greatly reduced in size. In this case the shift in energy is $J^2=2h$. The di erence of $_{n}$ for L = 300 and L = 296 sites is h^{-3} for << 1.

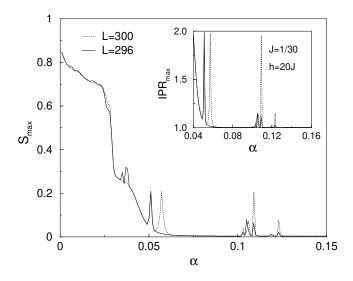


FIG.2: M axim al single-particle von N eum ann entropy, $S_{m ax}$ (M axim al IPR in the inset) is plotted as function of for L = 300 and L = 296 sites. Eq.3 has been used for the energy sequence. Both $S_{m ax}$ and IPR_{m ax} sharply decrease with increase in showing strong on-site single particle localization. The narrow peak for L = 300 sites chain close to 0:1 is due to the boundary e ect. This sharp peak greatly reduces in size for L = 296 sites chain.

The rationale for choosing the di erent param eters in the model is shown in Fig. 3, where we have plotted the von Neum ann entropy as a function of and J=h for the single-particle system with L = 100 sites. The entropy decreases sharply with increase in and h=J reaching a minimum value hSi = 0:0031 for = 0:166 and h=J = 22. So for small and h=J 20 most of the states are locally con ned on sites.

In Fig. 4 we have plotted the norm alized probability distribution P (S) and P (I) (in the inset) for the random on-site energy sequence (Eq. 4). The probability distributions (histogram plots) are obtained by averaging the entropy and inverse participation ratio over 2000 random on-site energy con gurations. Sharp peak close to S ! 0 or I ! 1 dem onstrate that m any of the states are localized. However, the distributions are broad and resonances are seen indicating strong hybridization be-

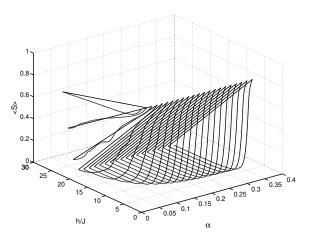


FIG. 3: Three dimensional plot of the single particle von N eum ann entropy, hSi as a function of a and h=J for L = 100 sites and for the energy sequence. The entropy sharply decreases with increase in and h=J. The minimum hSi= 0:0031 occurs for = 0:166 and h=J = 22.

tween neighboring sites, which means all the states are not con ned.

The entropy and the IPR for the constructed energy æquence di er signi cantly from the random on-site energy æquence. For the constructed æquence we nd strong on-site localization of all states whereas with the random æquence the con nem ent is not so strong.

B. M any Particle Localization

In this section we investigate the on-site localization of all states for a many-particle system with L = 12sites and N = 6 particles where no two particles can occupy the same site. Here we have a total number of $12 \models 6!6! = 924$ ways of putting six particles in twelve sites. We construct the Ham iltonian in occupation number basis states and then diagonalize the 924 924 Ham iltonian matrix to obtain the energy eigenstates.

In Fig. 5 we have plotted the entropy (and IPR in the inset) as a function of the dimensionless parameter for the on-site energy sequence in Eq. 3. The entropy and the IPR have been averaged over all the 924 eigenstates. Three di erent values of the interaction parameter = 0;0:5, and 1 are chosen for the plots. = 0 corresponds to only X X type coupling between the nearest neighbor spins { this case is similar to the single-particle case. The decrease in hSi with increase in is seen for all three values of . Fig. 6 shows the decrease in the maxim al entropy and maxim al IPR (in the inset) with increase in

for = 0 and 1.

Localization of many-particle system di er from singleparticle system due to the interaction term J in the Ham iltonian. Fig. 5 shows that the entropy (and \mathbb{PR})

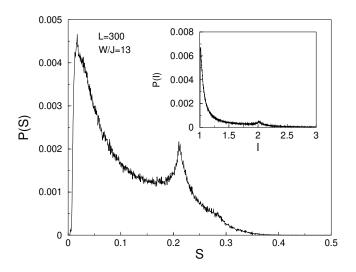


FIG.4: Normalized single-particle probability distribution of the spectrum averaged von Neumann entropy, P(S) is plotted for L = 300 sites with random energy æquence (Eq.4) of bandwidth W = 13J. The entropy has been averaged over an ensemble of 2000 random on-site energy con gurations. In the inset the probability distribution for the inverse participation ratio, P(I) is shown. The sharp peak at S 0 (and I 1 in the inset) is the indication of localization. How ever, the distributions are broad indicating strong hybridization between m any sites. Multiple resonances occur due to these hybridization one of which we nd for S 0.2 or I 2.

decreases with increase in .For >> J=h, the energy bands at h=2 split into subbands. Such splitting lowers the value of hS i and $\mathbb{P}\,\mathbb{R}$ for non-zero .

For non-zero , m any particle resonances are seen in Fig. 5 and Fig. 6 for sm all values of , indicating some stationary states are no longer on-site localized. Strong on-site localization of the states require that the energies of the distant sites m ust be tuned away from each other. This happens for large values of , where we nd hS i approaches zero as ! 0:1 dem onstrating strong on-site localization of all states.

Similar to the single-particle case, we have calculated the three-dimensional plot of entropy as a function of and h=J. We nd that the von Neumann entropy decreases with increase in and h=J. The minimum value of hSi = 0.0061 occurs for 0.23 and h=J 22.

F ig.7 shows the norm alized probability distribution for the von N eum ann entropy, P (S) (norm alized probability distribution for the inverse participation ratio, P (I) in the inset) for the random on-site energy sequence. As before both the entropy and the IPR have been averaged over 2000 random on-site energy con gurations. Peak at S 0 shows localization ofm any of the states but not all. The distribution is broad and m any particle resonances are seen (as an example the smaller peak at S 0.2), which m eans that m any on-site states are strongly hybridized as the stationary wave-functions spread over m any sites. This is in contrast to the case with constructed energy sequence where m ost of the states are

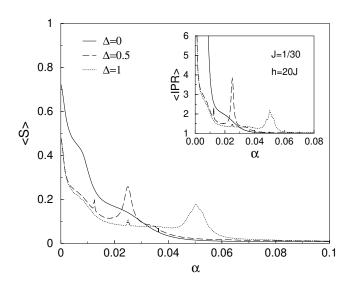


FIG. 5: Spectrum averaged von Neum ann entropy for a system with N = 6 particles in L = 12 sites and with constructed energy sequence plotted against . Three values of the interaction parameter = 0;05;1 are used for the plots. In the inset averaged IPR is plotted. Strong on-site localization hSi! 0 or hIPRi! 1 occurs for close to 0.1 for all three values of . For 6 0 isolated peaks at various values of is due to hybridization of resonating on-site m any-particle states.

strongly con ned for > 0:1.

IV. CONCLUSIONS

In this paper we have explored the use of von Neum ann entropy to characterize strong on-site localization for interacting qubits. For a successful realization of a quantum computer strong on-site localization of all states is a necessity. We have considered both single and m any-particle system s with a carefully constructed sequence of on-site energies. With our num erical results we have dem onstrated that von Neum ann entropy approaches zero for such system s with certain values of the param eters in the m odel, thus indicating strong on-site localization of all states. For com parison we have studied single and m any-particle system s w ith random on-site energies where we nd hybridization between m any sites. All the sites for the random case are not con ned which results in a wide probability distribution of the entropy with multiple resonance peaks.

In conclusion, we have found that the von Neumann entropy provides a system atic approach to the problem and is thus an e ective tool to study localizationdelocalization transitions in these many particle interacting system s.

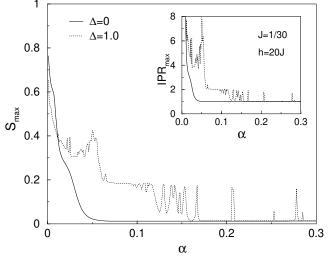


FIG.6: Plot of maxim alm any-particle von N eum ann entropy (maxim al IPR in the inset) for N = 6 particles in L = 12 sites. Two values of the interaction parameter = 0;1 are used. Both S_{max} and IPR_{max} sharply decrease with increase in showing strong on-site single particle localization. However, sharp isolated peaks are seen for = 1:0, which indicates that some of the stationary states are not localized on-site. These states are strongly hybridized with other resonating on-site m any-particle states.

V. ACKNOW LEDGMENTS

The author gratefully acknow ledges helpful discussions with M .I.D ykm an. This work was supported by a grant from the Research C orporation.

E lectronic address: m a jum dak@ gvsu.edu

- ¹ P.W .Anderson, Phys. Rev. 109, 1492 (1958).
- ² P.W. Anderson, Proc. Natn. Acad. Sci. USA. 69, 1097 (1972).
- ³ D.C.Licciardello and E.N.Econom ou, Phys.Rev.B 11, 3697 (1975).
- ⁴ P.A. Lee and T.V. Ram akrishnan, Rev. M od. Phys. 57, 287 (1985).
- ⁵ M.A.Nielson and I.L.Chuang, Quantum Computation and Quantum Information (Cambridge University Press, Cambridge, England, 2000), 1st ed.
- ⁶ J.I.C irac and P.Zoller, Phys.Rev.Lett. 74, 4091 (1995).
- ⁷ N.A.Gershenfeld and I.L.Chuang, Science 275, 350 (1997).
- ⁸ T.D.Ladd, J.R.Goldman, F.Yam aguchi, and Y.Yamamoto, Phys.Rev.Lett. 89, 017901 (2002).
- ⁹ G.K.Brennen, C.M.Caves, P.S.Jessen, and I.H. Deutsch, Phys.Rev.Lett. 82, 1060 (1999).
- ¹⁰ D. Jaksch, H. J. Briegel, J. I. Cirac, C. W. Gardiner, and P. Zoller, Phys. Rev. Lett. 82, 1975 (1999).
- ¹¹ D. Loss and D. P. D. V incenzo, Phys. Rev. A 57, 120 (1998).

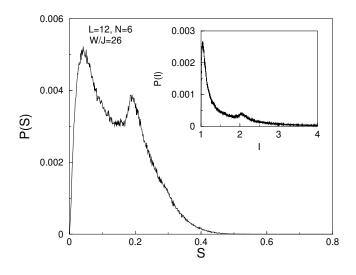


FIG. 7: Normalized probability distribution of the von Neumann entropy, P (S) is plotted for N = 6 particles in L = 12 sites with random energy sequence. Band-width is chosen to be W = 26J. The entropy has been averaged over an ensemble of 2000 random on-site energy con gurations. In the inset the probability distribution for the inverse participation ratio, P (I) is shown. The sharp peak at S 0 (and I 1 in the inset) is the indication of localization. How ever, the distributions are broad indicating strong hybridization between m any sites. Peaks at S = 0.2 or I = 2 occur due to hybridization between m any particle states.

- ¹² L.F. Santos, M. I. Dykman, M. Shapiro, and F.M. Izrailev, Phys. Rev. A 71, 012317 (2005).
- ¹³ M. I. Dykman, L. F. Santos, M. Shapiro, and F. M. Izrailev, Quant. Info. and Computation 5, 335 (2005).
- ¹⁴ M. I. Dykman, L.F. Santos, and M. Shapiro, J. Opt. B: Quantum Semiclass. Opt. 7, S363 (2005).
- ¹⁵ A.Einstein, B.Podolsky, and N.Rosen, Phys. Rev. 47, 777 (1935).
- ¹⁶ C.H.Bennett and D.P.Devincenzo, Nature (London) 404,247 (2000).
- ¹⁷ L.Am ico, R.Fazio, A.O sterloh, and V.Vedral, quantph/0703044.
- ¹⁸ P.Zanardi, Phys. Rev. A 65, 042101 (2002).
- ¹⁹ D.Larsson and H.Johannesson, Phys. Rev. A 73, 042320 (2006).
- ²⁰ A.O sterloh, L.Am ico, G.Falci, and R.Fazio, Nature 416, 608 (2002).
- 21 A .K opp, X .Jia, and S.Chakravarty, cond-m at/0604152.
- ²² S.J.Gu, S.S.Deng, Y.Q.Li, and H.Q.Lin, Phys. Rev. Lett. 93, 086402 (2004).
- ²³ L.Gong and P.Tong, Phys.Rev.B 76, 085121 (2007).
- ²⁴ L.Gong and P.Tong, Phys. Rev. E 74, 056103 (2006).
- ²⁵ P.Jordan and E.W igner, Z.Phys. 47, 631 (1928).
- ²⁶ E.Fradkin, Field Theories OfCondensed Matter Systems (Addison W esley Publishing Company, Redwood City, CA, 1991), 1st ed.