N eelorder in the H ubbard m odel within spin-charge rotating reference fram e approach: crossover from weak to strong coupling

T.A.Zaleski and T.K.Kopec Institute for Low Temperature and Structure Research, Polish Academy of Sciences, POB 1410, 50-950 W roclaw 2, Poland (D ated: February 21, 2024)

The antiferrom agnetic phase of two-dim ensional (2D) and three-dim ensional (3D) Hubbard m odel with nearest neighbors hopping is studied on a bipartite cubic lattice by means of the quantum SU (2) U (1) rotor approach that yields a fully self-consistent treatm ent of the antiferrom agnetic state that respects the sym metry properties the model and satisfy the Merm in-Wagner theorem . The collective variables for charge and spin are isolated in the form of the space-time uctuating U (1) phase eld and rotating spin quantization axis governed by the SU (2) symmetry, respectively. As a result interacting electrons appear as a composite objects consisting of bare ferm ions with attached U (1) and SU (2) gauge elds. An elective action consisting of a spin-charge rotor and a ferm ionic elds is derived as a function of the Coulom b repulsion U and hopping param eter t. At zero tem perature, our theory describes the evolution from a Slater (U t) to a M ott-H eisenberg (U t) antiferrom agnet. The results for zero-tem perature sublatice m agnetization (2D) and nite tem perature (3D) phase diagram of the antiferrom agnetic Hubbard model as a function of the crossover param eter U = t are presented and the role of the spin Berry phase in the interaction driven crossover is analyzed.

I. IN TRODUCTION

E ective low energy theories are frequently employed in essentially all elds of physics. In the realm of strongly correlated electrons, spin only Ham iltonians, are exam ples of e ective low energy theories that apply in the lim it of strong interactions. Due to the num erical expense in solving these models for large lattices, it is im perative to look form ethods which relay on advanced analytical approaches. A key question in this context concerns the emergence of low energy scales, much smaller than the bare Coulomb interactions between the electrons, which govern the existence and the competition of di erent phases. This can be studied by considering prototypical lattice m odels of strongly correlated electrons. In the strong coupling lim it, the t J H am iltonian, derived from the large U Hubbard model, is often used to describe the low lying excitations. At half-lling, it directly reduces to the quantum antiferrom agnetic H eisenberg model. However, for nite U as in the the Hubbard model, the quantum -m echanical objects are not local spins since one has still m obile electrons and one expects that calculation of the ground-state phase diagram as a function of the density and interaction strength is m ore di cult than for the H eisenberg m odel. In the weak coupling lim it (U t), a Ferm i surface instability gives rise to a spin-density-wave ground state as described by Slater,³ where the antiferrom agnetic (AF) long-range order produces a gap in the quasiparticle excitation spectrum. In the strong-coupling regime (U t), ferm ions are e ected by the strong Coulomb repulsion causing the M ott{H ubbard localization.4 The created localm agnetic moments subsequently order at low temperature and give rise to a M ott-H eisenberg antiferrom agnet. It is wellknown that even for smallbut nite interactions the

Hartree-Fock (HF) Neel tem perature is proportional to U, which is unrealistically high since U is a large energy scale, of the order of electron volts. This wrong prediction had to be expected since correlations are absent in the HF approach. The requirem ent of self-consistency by incorporating spin and charge uctuations, while maintaining the essential spin-rotation sym m etry, sum m arizes the challenging nature of magnetic ordering in strongly correlated system s. A variety of theoretical methods are available for the study of strongly correlated system s. In weak or strong coupling perturbative treatments usually are used.⁵ On the other hand num erical { very e ective in low dimensional models { are limited to nite systems, which requires an extrapolation to the therm odynam ic lim it that is often problem atic. As a result the num erical approach does not provide in general a unifying picture, which only analytical approaches can give.

The objective of the present paper is to quantitatively investigate correlation e ects in a antiferromagnetic state of the Hubbard model within a spinrotationally-symmetric scheme that is fully compatible with the Mermin-Wagner theorem .⁶ To this end, we describe a theoretical approach which provides a uni ed view of two (2D) and three (3D) dimensionalmodel at half-lled Hubbard model for any value of the Coulom b repulsion U, which is able to handle the evolution from the Slater to the M ott-H eisenberg antiferrom agnet that captures correctly both the spin and charge degrees of freedom . W e address the above questions by im plem enting the charge-U (1) and spin-SU (2) rotationally invariant handling of the Hubbard model. By recognizing spin and charge sym m etries we explicitly factorize the charge and spin contribution to the original electron operator in terms of the corresponding gauge elds that leads to a composite particle, which is the union of an electron

with U (1) and SU (2) gauge potentials. In this scheme e the charge and spin excitations emerge in terms of a U (1) phase and variable spin quantization axis: the effective eld theory for the strongly correlated problem is thus chracterized by the U (2)=U (1) SU (2) group, where the gauge potential in U (1) describes the evolution of a particle scalar characteristic, which is naturally associated with an electric charge, while the gauge potential in SU (2) describes the nontrivial dynam ics associated with the evolution of the vector internal characteristic of a particle such as spin.

The outline of the paper is as follows: In Secs. II we introduce the model and, in Sec.III-V, we develop the analytical background needed for the calculations. In Section VI we nd a closed set of self-consistent equations for the antiferrom agnetic gap and order parameter, while the num erical evaluation of self-consistent equations is presented in Secs. VII, where the phase diagram s considering the param agnetic the antiferrom agnetic phase for the Hubbard model and in di erent dimensionality are calculated.

II. THE MODEL

Our starting point is the purely ferm ionic Hubbard Ham iltonian H $H_t + H_u$:

$$H = t \begin{bmatrix} X \\ [c^{V}(r)c(r^{0}) + hc:] + U \end{bmatrix} = u \begin{bmatrix} X \\ n_{*}(r)n_{\#}(r):(1) \end{bmatrix}$$

Here, hr;r⁰i runs over the nearest-neighbor (n n.) sites, t is the hopping am plitude, U stands for the C oulom b repulsion, while the operator c^{y} (r) creates an electron with spin = ";# at the lattice site r, where n (r) = c^{y} (r)c (r). U sually, working in the grand canonical ensemble a term is added to H in Eq. (1) to control the average number of electrons, H ! H ____r n (r) with

being the chem ical potential and n (r) = n_{*} (r) + $n_{\#}$ (r) the ferm ionic number operator.

A. Grassm an action

The functional integral representation of models for correlated electrons allows us to implement e ciently the method of treatment. It is customary to introduce G rassmann elds, c (r) depending on the \imaginary time" 0 1 EKT, (with T being the temperature) that satisfy the anti{periodic condition c (r) = c (r + R), to write the path integral for the statistical

sum $Z = [D cD c]e^{S [c;c]}$ with the ferm ionic action

$$S[c;c] = S_B[c;c] + d H[c;c]$$
 (2)

that contains the ferm ionic Berry term :

$$S_{B}[c;c] = \begin{cases} X & Z \\ d & c (r) (d c (r); \end{cases}$$
(3)

which will play an important role in our considerations.

It is custom any to introduce auxiliary elds for the spin and charge uctuations via a Hubbard-Stratonovitch (HS) transform ation to decouple the interaction term in the Hubbard Ham iltonian. However, such a procedure usually leads to a loss of the spin rotational invariance. For strongly correlated system in order to properly account for the nature of elementary excitation it is crucial to construct a form ulation of the theory which naturally preserves the existing symmetry present in the Hubbard Ham iltonian. For this purpose the density {density product in Eq. (1) we write, following Ref. 8, in a spinrotational invariant way:

$$H_{U} = U \prod_{r} \frac{1}{4}n^{2}(r) [(r) S(r^{2})]; \quad (4)$$

where $S^{a}(r) = \frac{1}{2}^{P} \circ c^{y}(r)^{a} \circ c \circ (r)$ denotes the vector spin operator (a = x;y;z) with ^a being the Pauli matrices. The unit vector

$$(r) = [\sin \# (r) \cos' (r); \sin \# (r) \sin' (r); \\ \cos \# (r)]$$
(5)

written in terms of polar angles labels varying in spacetime spin quantization axis. In order to maintain spin rotational invariance, one should consider the spinquantization axis to be a priori arbitrary and integrate over all possible directions of $(r \)$ in the partition function. The reason for choosing the decomposition in Eq. (4) is that it allows to recover the Hartree-Fock solution at the saddle point level within the functional integral form alism. By decoupling spin and charge density terms in Eq. (4) using auxiliary elds $%(r \)$ and iV $(r \)$, respectively we write down the partition function in the form

$$Z \qquad Z \qquad Z \qquad Z$$
$$Z = \begin{bmatrix} D \end{bmatrix} \begin{bmatrix} D & V & D & S \end{bmatrix} \begin{bmatrix} D & C & D & C \end{bmatrix}$$
$$e^{S \begin{bmatrix} V & V^{S} & C & C \end{bmatrix}}; \qquad (6)$$

where $[D] = \frac{Q}{r_k} \frac{\sin \# (r_k) d\# (r_k) d'(r_k)}{4}$ is the spinangular integration m easure. The elective action reads:

$$S[;V;\%;c;c] = \begin{cases} X & Z \\ r & 0 \end{cases} d \quad \frac{\%^{2}(r)}{U} + \frac{V^{2}(r)}{U} \\ + iV(r)n(r) + 2\%(r) \quad (r) \quad S(r)] \\ + S_{B}[c;c] + d H_{t}[c;c]: \qquad (7) \end{cases}$$

W e devise a system atic way of decom posing the uctuating elds contained in the action in Eq. (7) that enables us to obtain a low energy e ective theory. In the follow – ing introduce bosonic elds describing charge and spin uctuations, and the uctuating spin-quantization axis.

We observe now that the Hubbard Ham iltonian has a local U (1) gauge symmetry, when expressed in terms of the underlying electron variables. This points out a possibility of an emergent U(1) dynamical gauge eld as a uctuating complex eld attached to ferm ionic variables, which is dynam ically generated, by interacting ferm ions. In the modern language it is called a ferm ion-ux com posite. Technically, the appearance of the U(1) eld is based on the Hubbard-Stratonovich decoupling of the four-ferm ion interaction { a typical way to \bosonize" a ferm ionic system in higher-dimensional problem s. The essence of the method is to eliminate a mixed ferm ion-boson term in the resulting action by a gauge transform ation.⁹ The U (1) form ulation begins by rew riting the electron as the product of a charge-neutral ferm ionic spinon and a charge-carrying U (1) rotor, which is constrained to lie on the unit circle in the complex plane. To this end, we write the uctuating \im aginary chem icalpotential" iV (r) as a sum of a static $V_0\left(r\right)$ and periodic function V (r) = $V_0(r) + \tilde{V}(r)$ using Fourier series

$$\nabla$$
 (r) = $\frac{1}{n} \sum_{n=1}^{X} [\nabla (r!_n) e^{i!_n} + cc:]$ (8)

with $!_n = 2$ n = (n = 0; 1; 2) being the (Bose) M atsubara frequencies. Now, we introduce the U (1) phase eld (r) via the Faraday (type relation

$$-(r) \quad \frac{@(r)}{@} = e^{i(r)} \frac{1}{i@} e^{i(r)} = \nabla (r): \quad (9)$$

Furtherm ore, by perform ing the local gauge transform ation to the new ferm ionic variables f(r):

$$\begin{array}{ccc} c & (r &) \\ c & (r &) \end{array} = \begin{array}{ccc} z & (r &) & 0 & f & (r &) \\ 0 & z & (r &) & f & (r &) \end{array}$$
(10)

where the unimodular parameter $\dot{r}(r)^2 = 1$ satises $z(r) = e^{i(r)}$, we remove the imaginary term $\stackrel{R}{i}_0 d \nabla (r) n(r)$ for all the Fourier modes of the V (r) ed, except for the zero frequency. A coordingly, the integration measure over the group manifold becomes

Since the hom otopy group $\ _1$ [U (1)] form s a set of integers, discrete con gurations of (r) matter, for which

(r) (r0) = 2 m (r), where m (r) = 0; 1; 2;:::. Here, m 2 Z labels equivalence classes of hom otopically connected paths. Thus the paths can be divided into topologically distinct classes, characterized by a winding number de ned as the net number of times the world line wraps around the system in the $\mbox{in aginary time"}$ direction.¹⁰

B. Rotating SU (2) spin reference fram e

Subsequent SU (2) transformation from f (r) to h (r) operators,

$$\begin{array}{c} f_{1}(\mathbf{r}) & {}^{T} \\ f_{2}(\mathbf{r}) & {}^{T} \end{array} = R(\mathbf{r}) & \begin{array}{c} h_{1}(\mathbf{r}) \\ h_{2}(\mathbf{r}) \end{array}$$
(12)

takes away the rotational dependence on (r) in the spin sector. This parametrization makes clear that the SU (2) matrix rotor is identical to the more familiar O (4) rotor, a quantum particle constrained to the 3-sphere

$$R (r) = \begin{cases} e^{\frac{1}{2}(r'+)} \cos \frac{\#}{2} & e^{\frac{1}{2}(r')} \sin \frac{\#}{2} \\ e^{\frac{1}{2}(r')} \sin \frac{\#}{2} & e^{\frac{1}{2}(r'+)} \cos \frac{\#}{2} \end{cases} (13)$$

with the Euler angular variables ' (r); # (r) and (r), respectively. The link between SO (3) and SU (2) rotations is established by m eans of the H opfm ap^{11}

$$R(r)^{z}R^{y}(r) = ^{(r)}$$
 (14)

that is based on the enlargement from two-sphere S_2 to the three-sphere S_3 SU (2). Here, the extra variable

(r) represents the U (1) gauge freedom of the theory as a consequence of S_2 ! S_3 m apping. One can sum marize E qs (10) and (12) by the single joint gauge transform ation exhibiting electron operator factorization

$$c (r) = \bigcup_{0}^{X} U \circ (r) h \circ (r); \qquad (15)$$

where

$$U(r) = z(r)R(r)$$
 (16)

is a U (2) matrix which rotates the spin-charge quantization axis at site r and time . Eq. (5) re ects the composite nature of the interacting electron form ed from bosonic spinorial and charge degrees of freedom given by R $_{\circ}$ (r) and z (r), respectively as well as remaining ferm ionic part h (r). In the new variables the action in Eq. (7) assumes the form

$$Z$$

$$S ; ;%;h;h = S_B [h;h] + d H ; [;h;h]$$

$$X Z$$

$$+ S_0 [] + 2 d A (r) h (r) (17)$$

where
$$S_{h}(r) = \frac{1}{2} P^{r}$$
 h (r)^ h (r). Furthermore,

$$S_{0}[] = \frac{X}{r} \frac{d}{0} - \frac{d}{0} \frac{-2(r)}{U} + \frac{1}{2}\frac{d}{U} - (r)$$
(18)

stands for the kinetic and Berry term of the U (1) phase eld in the charge sector. The SU (2) gauge transform ation in Eq. (12) and the ferm ionic Berry term in Eq. (2) generate SU (2) potentials given by

$$R^{y}(r)@R(r) = R^{y} \cdot \frac{@}{@'} + \# \frac{@}{@\#} + \frac{@}{@} R$$

= ^ A(r); (19)

where

$$A^{x}(\mathbf{r}) = \frac{i}{2} \#(\mathbf{r}) \sin(\mathbf{r})$$

$$\frac{i}{2}'(\mathbf{r}) \sin(\mathbf{r}) \cos(\mathbf{r})$$

$$A^{y}(\mathbf{r}) = \frac{i}{2} \#(\mathbf{r}) \cos(\mathbf{r})$$

$$+ \frac{i}{2}'(\mathbf{r}) \sin(\mathbf{r}) \sin(\mathbf{r})$$

$$A^{z}(\mathbf{r}) = \frac{i}{2}'(\mathbf{r}) \cos\#(\mathbf{r}) + \frac{i}{2}(\mathbf{r}) \qquad (20)$$

are the explicit expression for the vector potential in terms of the Euler angles.

C . Integration over V_0 and %

We observe that the spatial and tem poral uctuations of the elds $V_0(r)$ and r (r) will be energetically penalized, since they are gapped and decouple from the angular and phase variables. Therefore, in order to make further progress we subject the functional to a saddle point HF analysis: the expectation value of the static (zero frequency) part of the uctuating electrochem ical potential $V_0(r)$ we calculate by the saddle point m ethod to give

$$V_0(r) = i \frac{U}{2}n i$$
 (21)

where $n = {r \atop r}$ hh (r)h (r)i and the saddle point with respect to gives

$$(\mathbf{r}) = (\mathbf{1}^{\mathtt{N}})_{\mathrm{c}}$$

 $_{\mathrm{c}} = \mathrm{U}\,\mathrm{hS}^{\mathrm{z}}(\mathbf{r})\,\mathrm{i}$ (22)

with $_{\rm c}$ setting the magnitude for the M ott-charge gap. The choice delineated in Eq. (22) corresponds to the saddle point of the antiferom agnetic (with staggering $_{\rm c}$) type. N ote, that the notion \antiferom agnetic" here does not m ean an actual long{range ordering – for this the angular spin-quantization variables have to be ordered as well. The ferm ionic sector, in turn, is governed by the e ective H am iltonian

$$H_{r} = {}^{X} (r_{r}) h_{r} (r_{r}) h_{r} (r_{r}) h_{\#} (r_{r}) h_{\#} (r_{r}) h_{\#} (r_{r})]$$

$$X_{r} X^{r}$$

$$t_{r} U^{y} (r_{r}) U (r^{0}_{r}) h_{r} (r_{r}) h_{r} (r^{0}_{r})$$

$$h_{r} r^{r^{0}_{1}} X$$

$$h_{r} (r_{r}) h_{r} (r_{r}); \qquad (23)$$

where = nU=2 is the chem ical potential with a Hartree shift originating from the saddle-point value of the static variable V_0 .

$\ensuremath{\text{IV}}$. SP IN –A N G U LA R A C T IO N

Since we are interested in the magnetic properties of the system a natural step is to obtain the elective action that involves the spin-directional degrees of freedom , which important uctuations correspond to rotations. This can be done by integrating out ferm ions:

$$Z = \begin{bmatrix} D & D \end{bmatrix} D h D h e^{S['; ;#;h;h]}$$

$$Z = \begin{bmatrix} D & B \end{bmatrix} e^{S[']}; \quad (24)$$

where

$$S[] = \ln [D \ D \ h D \ h]e^{S['; ; \#;h;h]}$$
 (25)

generates the cumulant expansions for the low energy action in the form S $[\]=$ S_B $[\]+$ S_J $[\].$

Ζ

A. Topological theta term

In general, in addition to the usual exchange term, the action describing antiferrom agnetic spin systems is expected to have a topological Berry phase term

$$S_{B}[] = 2 d A (r) k S(r^{0})i;$$
 (26)
 $rr^{0} r^{0}$

where

$$hS_{h}^{z}(\mathbf{r}) = \frac{1}{2}(n_{*} n_{\#}) = \frac{c}{U};$$
 (27)

which results from the saddle point value in Eq. (22). In terms of angular variables, the Berry term becomes

$$S_{B}[] = \frac{X}{i} d ['_{r}(r) \cos \# (r) + (r)]: (28)$$

If we work in Dirac \north pole" gauge $(r) = \frac{1}{P} \frac{r}{R}$ one recovers the familiar form § [] = $\frac{1}{P} \frac{r}{R}$ of '_(r) [1 $\cos \# (r)$]. Here, the integral of the rst term in Eq. (28) has a simple geometrical interpretation as it is equal to a solid angle swept by a unit vector (#;') during its motion. The extra phase factor coming from the Berry phase, requires some little extra care, since it will induce quantum mechanical phase interference between con gurations. In regard to the nonperturbative e ects, we realized the presence of an additional parameter with the topological angle or so-called theta term

$$=\frac{c}{U}$$
 (29)

that is related to the M ott gap. In the large-U limit one has $_{\rm c}$! U=2, so that ! $\frac{1}{2}$ relevant for the half-integer spin. However, for arbitrary U the theta term will be di erent from that value, which, as we show will be instrum ental for destruction of the antiferom agnetic order away from the spin-localized U ! 1 limit.

B. AF exchange

Now we proceed with the calculation of the exchange term in the spin-angular action. We concentrate on the

second order cumulant term in the hopping element t containing four ferm ion operators:

where h:::i denotes averaging over U (1) phase elds and and ferm ions. The averaging in the charge sector is perform ed with the use of the U (1) phase action in Eq. (18) to give

$$\begin{array}{rcl} & \text{hz} (\mathbf{r}_{1} \) z (\mathbf{r}_{1}^{0} \) z (\mathbf{r}_{2}^{0} \) z (\mathbf{r}_{2}^{0} \) \mathbf{i} \\ & \prime & (\mathbf{r}_{1} ; \mathbf{r}_{1}^{0} \ \mathbf{r}_{2} ; \mathbf{r}_{2}^{0} + \mathbf{r}_{1} ; \mathbf{r}_{2}^{0} \ \mathbf{r}_{1}^{0} ; \mathbf{r}_{2} \) \\ & & \text{exp} \quad \frac{\mathbf{U}}{2} \ \mathbf{j} \quad \mathbf{0} \mathbf{j} \quad \frac{(\ 0)^{2}}{2} \quad : \quad (31) \end{array}$$

Furtherm ore, with the help of the gradient expansion

$$R (r^{0}) = R (r) + (^{0}) @R (r) + O [(^{0} - \hat{j}]] h (r^{0}) = h (r) + (^{0}) @h (r) + O [(^{0} - \hat{j}]] (32)$$

we write the relevant part of the action in the form

$$S_{J}[] = \frac{t^{2}}{2} \int_{0}^{2} d d^{0} \exp \frac{U}{2} j \int_{0}^{0} j$$

$$X X = \frac{1}{2} \int_{0}^{2} R^{y}(r) R(r^{0}) \int_{0}^{0} R^{y}(r^{0}) R(r) \int_{0}^{0} r^{0} r^$$

$$Ih (r) h_{\circ}(r) ihh_{\circ}(r^{\circ}) h (r^{\circ}) i: \qquad (33)$$

In the low temperature $\lim\,i\!t$ (on the energy scale given by U), by making use of the form ula

$$\lim_{\substack{i=0\\j \in 0}} d^{0}e^{\frac{j}{2}\frac{0}{2}\frac{1}{2}} = \frac{2}{U} \frac{2e^{\frac{U}{2}}}{U}$$
(34)

and with the aid of the ferm ionic occupation numbers

hh
$$\circ$$
 (r⁰)h (r⁰)i = (1 n) \circ
hh (r)h \circ (r⁰)i = n \circ (35)

we arrive at

$$S_{J}[] = \frac{t^{2}}{U} \begin{bmatrix} Z & X & X \\ d & R^{y}(r) R(r^{0}) \end{bmatrix}$$
$$R^{y}(r^{0})R(r) = R^{y}(r^{0})R(r) + (n - 1)n; \quad (36)$$

F inally, making use of the follow ing composition form ula for the SU (2) matrices

$$R^{y}(\mathbf{r})R(\mathbf{r}^{0}) R(\mathbf{r}^{0})R(\mathbf{r})$$

$$= \frac{1}{2}[\mathbf{I} (\mathbf{r}) ^{0}(\mathbf{r})](\mathbf{I})$$

$$+ \frac{1}{2}[\mathbf{I} + (\mathbf{r}) ^{0}(\mathbf{r})]$$
(37)

we obtain the desired part of the spin action

$$S_{J}[] = \frac{J}{4} X^{Z} d [(r) ^{0}(r) + n(n 2)]$$
(38)

with the AF-exchange coe cient

$$J(_{c}) = \frac{4t^{2}}{U}(n_{*} - n_{\#})^{2} - \frac{4t^{2}}{U} - \frac{2_{c}}{U}^{2} : (39)$$

The factor $t^2=U$ comes from integration over U (1) charge degrees of freedom (see, Eqs. (31), (34)), whereas the occupation numbers result from integration over ferm ionic variables (see, Eq. 27). From the Eq. (39) it is evident that for U ! 1 one has J (_c) $\frac{4t^2}{U}$ since $\frac{2}{U}c$! 1 in this limit. In general the AF-exchange parameter persists as long as the charge gap _c exists. How ever, J (_c) diminishes rapidly in the U=t ! 0 weak coupling limit, see Fig. 1.

V. FERM ION IC SECTOR

Now we evaluate the elective interaction between fermions by integrating out by means of cumulant expansion the gauge degrees of freedom. To this end we write the partition function as $\frac{7}{2}$

$$Z = \begin{bmatrix} D & D \end{bmatrix} \quad DhDh \in {}^{S['; ;\#;h;h]}$$

$$Z = \begin{bmatrix} D & D & DhDh \in {}^{S[h;h]}; \\ DhDh \in {}^{S[h;h]}; \qquad (40)$$

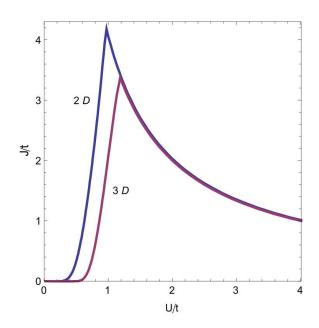


FIG.1: (Coloronline) The antiferom agnetic exchange parameter J as a function of the Coulomb interaction U in two and three dimensions. The fermionic occupation number is xed by n = 1.

where

$$S[h;h] = \ln [D D]e^{S['; ;#;h;h]}$$
 (41)

generates cum ulant expansion for the e ective ferm ionic action. Since, both U (1) and SU (2) gauge elds couple to the hopping element t, in the lowest order of cum ulant expansion we reveal the hopping renorm alization t! tg,

$$g = g_{c}g_{s} =$$

$$g_{c} = hz (r) z (r^{0}) i$$

$$g_{s} = h R^{y} (r) R (r^{0}) _{,,i}$$

$$= h R^{y} (r) R (r^{0}) _{,i}$$
(42)

where the coe cients g_c and g_s contribute to the band renorm alization in a way, which is sim ilar to the action of the Gutzwiller factors,¹² and have to be calculated self consistently, according to the Eq. (42) that involve charge and spin-angular correlation functions. How ever, as long as there is no ordering in the charge sector, hz (r) z (r⁰) i = 0 and g = 0 resulting in renorm alized hopping t = 0. Thus, we have to rest on the second order of the cum ulant expansion, in which one obtains a contribution to the e ective action in the form

$$S^{(2)}[h;h] = \frac{2t^2}{U} \int_{0}^{Z} d F^{Y}(r r^{0})F(r r^{0}) (43)$$

with the bond operators

$$F(r r^{0}) = \frac{h_{*}(r)h_{*}(r^{0}) + h_{\#}(r)h_{\#}(r^{0})}{\frac{p}{2}}$$
(44)

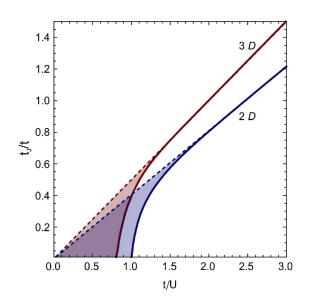


FIG.2: (Color online) The e ective hopping parameter $t_J = t$ (see, Eq. (49)) related to the AF-exchange as a function of t=U at n = 1 for two and three dimensional Hubbard model at n = 1.

Since the S⁽²⁾ [h;h] is quartic in the ferm ionic variables, we resort to the Hubbard-Stratonovich decoupling with the help of the com plex variables de ned on the links of the lattice

$$e^{S^{(2)}[h;h]} = \mathbb{D}^{2} e^{hrr^{0}_{10}} ;$$
(45)

where D 2 = $\frac{Q}{hrr^{0}i}$ d 2 (r $\frac{A}{r}$) and d \hat{d} = dRe dIm . Saddle point with respect to gives

$$= \frac{J}{2}hF (r r^{0})i = \frac{J}{2}\frac{X}{2}hh (r)h (r^{0})i: (46)$$

D enoting

$$v = {}^{X} hh (r)h (r^{0})i;$$
 (47)

which plays the role of the kinetic energy param eter for ferm ions we obtain

$$S^{(2)}[h;h] = \frac{Jv^2}{4} + t_J \sum_{hrr^0 i}^{X} [h (r)h (r^0) + hc:];$$
 (48)

where

$$t_{\rm J} = \frac{1}{4} J v \tag{49}$$

is the e ective hopping parameter that involves the antiferrom agnetic exchange parameter J. The interaction dependence of this quantity is depicted in Fig. 2. Sum – marizing the results we obtain for the ferm ionic action

$$S[h;h] = S_B[h;h] + d H[h;h];$$
 (50)

with the e ective Ham iltonian

$$H [h;h] = \begin{cases} X \\ (1)^{r} \\ (t_{g} \\ t_{e}) \end{cases} h (r) h_{r} (r) h_{\#} (r) h_{\#} (r)] \\ \begin{cases} r \\ (t_{g} \\ t_{e}) \end{cases} h (r) h (r^{0}) \\ X \\ h (r) h (r) : \end{cases}$$
(51)

The result of the gauge transform ations is that we have m anaged to cast the strongly correlated problem into a system of mutually non-interacting ferm ions, submerged in the bath of strongly uctuating U (1) and SU (2) eds, whose dynam ics is governed by the energy scale set by the C oulom b interaction U coupled to ferm ions via hopping term and with the Zeem an-type contribution with the massive ed % (r) related to the M ott gap $_{\rm c}$. To calculate the latter one has to introduce two inequivalent sublattices, let say A and B and write the H am iltonian in term s of two sublattice operators in the reduced B rillouin zone (RBZ). The ferm ionic propagator then reads

$$G(k!_{n}) = \frac{c \quad i_{n} \quad k}{(i_{n} \quad k \quad)(i_{n} + k +) \quad \frac{2}{c}}; \quad (52)$$

where n = (2n+1)=, n = 1; 2;:::are the ferm ionic M atsubara frequencies. The self-consistency equations for the M ott gap, the kinetic energy bond parameter and ferm ionic occupation number are given by

$$c = \frac{1}{N} \frac{X}{K} \frac{0}{G} \frac{1}{\#} (k_{n})$$

$$v = \frac{1}{N} \frac{X}{K} \frac{0}{(k)G} (k_{n})$$

$$n = 1 \frac{1}{N} \frac{X}{K} \frac{0}{G} (k_{n});$$
(53)

where the sum s with prime index denote the sum mations over wave vectors inside the the RBZ and $(k) = (\cos k_x + \cos k_y)=2$. By performing the sum mations over M atsubara frequencies one obtains explicitly with the use of the fermionic distribution $n_F(x) = 1 = (e^{-x} + 1)$:

$$1 = \frac{U}{2N} \frac{X}{k} \frac{n_{\rm F} (E_{\rm k}) - p_{\rm F}(E_{\rm k})}{E_{\rm k}}$$
(54)

for the gap param eter,

$$v = \frac{1}{2N} \frac{X}{k} \quad (k) \frac{n_{\rm F} (E_{\rm k}) p_{\rm F} (E_{\rm k})}{E_{\rm k}}; \quad (55)$$

the ferm ion kinetic energy param eter,

$$n = \frac{1}{N} \sum_{k}^{K} [n_{F} (E_{k}) + n_{F} (E_{k})]$$
(56)

and the occupation number, respectively. At half-lling, solutions of the Eq. (54) for the gap $_{\rm c}$ are stabilized for any arbitrarily sm all U, how every computing of the free energy one can nd that no stable antiferrom agnetic solutions away from n = 1 exists.¹³ Solutions of the self-consistency equation for the gap $_{\rm c}$ leading to densities away from half-lling correspond to maxima instead of m inim a in the free energy. If a certain occupation near the half-lling is enforced, the system will experience a phase separation in a half-lled antiferrom agnetic and a non-half-lled param agnetic region.

VI. CP¹ FORM ULATION

Since the fermionic eld can be systematically integrated out, the main practical di culty comes from the dynamics of spin-directional uctuations. To proceed with the spin-bosonic action we resort to the CP^1 representation (see, e.g. Ref.14). In the CP^1 representation, the SU (2) rotation matrix is expressed in terms of two Schwinger bosons,

$$R (r) = \frac{1}{2} (r) \frac{1}{2} (r) (r)$$
(57)

with the constraint $j_1(r_1)^2 + j_2(r_1)^2 = 1$. The unim odular constraint can be resolved by using the Euler angles param etrization

$${}_{1}(\mathbf{r}) = e^{\frac{i}{2}[r(\mathbf{r}) + (\mathbf{r})]} \cos \frac{\#(\mathbf{r})}{2}$$

$${}_{2}(\mathbf{r}) = e^{\frac{i}{2}[r(\mathbf{r}) - (\mathbf{r})]} \sin \frac{\#(\mathbf{r})}{2} ; \qquad (58)$$

which make link between the $_1$ (r), $_2$ (r) elds and (r) variables. By de nition

$$S(r) = \frac{1}{2}^{X}$$
 $(r)^{n}$ $(r) \frac{1}{2}$ (r) (59)

are the \bosonic" spins in the complex-projective (CP^1) form ulation, while the action, see Eq. (38) becomes

$$S_{J}[] ! J d S (r) S(r^{0}) \frac{1}{4} : (60)$$

Consequently, the complete spin-bosonic action S [;] = S [;] + S [;] reads

$$S[;] = \begin{pmatrix} X & Z \\ 2 & (1)^{r} & d & (r) - (r) \end{pmatrix}$$
$$S_{J}[;] = \begin{pmatrix} X & Z \\ X & Z \\ J & dA(rr^{0})A(rr^{1}); (61) \end{pmatrix}$$
$$hrr^{0}i^{0}$$

where $=\frac{c}{U}$ is the \theta angle" parameter in the Berry-phase term, while the AF-exchange term S_J [;]

we write with the help of the valence-bond operators A (r r^0) for which the following relations hold

S (r) S(r⁰) = A (r r⁰)A (r r⁰) +
$$\frac{1}{4}$$

A (r r⁰) = $\frac{(r r) + (r^{0})}{\frac{1}{2}}$ + (r) + (r⁰). (62)

A. HS decoupling

In order to achieve a consistent representation of the underlying antiferrom agnetic structure, it is unavoidable to explicitly split the degrees of freedom according to their location on sublattice A or B. Since the lattice is bipartite allowing one to make the unitary transform ation

for sites on one sublattice, so that

A (r r⁰) ! A⁰(r r⁰) =
$$\frac{X^2}{\frac{p}{2}} \frac{(r)(r^0)}{p}$$
; (64)

B iquadratic (four-variable) term s in the Lagrangian cannot be readily integrated in the path integral. Introducing a complex variable for each bond that depends on \imaginary time"Q (r r^{0}) we decouple the four-variable term sA⁰(r r^{0})A⁰(r r^{0}) using the form ula

$$Z \qquad P R \\ d \left(\frac{2}{3} \mathcal{D} \mathcal{J} + Q + Q \right) \\ e^{S_{\mathcal{J}}[\mathcal{J}]} = D^2 Q e^{\operatorname{hrr}^{0} \mathcal{D}_{\mathcal{I}}}$$
(65)

where $D^2Q = \frac{Q}{hrr^{0}i} d^2Q$ (r r⁰) and $d^2Q = dR eQ dIm Q$. To handle the unim odularity condition one introduces Lagrange multipliers (r) at each time and site. Then with the help of the D irac-delta functional

$$j (r)^{2}j 1 = \frac{D}{2i} e^{r \cdot 0}$$
(66)

the variables $_1$ (r), $_2$ (r) are now unconstrained bosonic elds. Thus, the local constraints are reintroduced into the theory through the dynam ical uctuations of the auxiliary eld

$$Z = \begin{bmatrix} P & R \\ d & \frac{2 jQ j^2}{J} \end{bmatrix}_{rr^0 + H_Q} [;]$$

$$Z = \begin{bmatrix} D^2 Q D^2 & D \end{bmatrix} e^{hrr^0 j_0} \qquad ;$$
(67)

where

$$H_{Q}[;] = X^{Z} d Q + Q + : (68)$$

Furtherm ore, one then perform s a saddle-point approximation over the Q and elds

$$Q_{sp}(r r^{0}) = \frac{J}{2} \frac{X^{2}}{h}(r)(r^{0})i$$
$$= \frac{J}{\frac{P}{2}}h^{0}(r r^{0})i$$
$$\frac{1}{2} = \frac{1}{2} \frac{X^{2}}{h}(r)(r)(r)i$$
(69)

by assuming the uniform solution Q_{sp} (r r⁰) Q we obtain for the Ham iltonian in the spin-bosonic sector

$$H_{Q}[;] = \frac{1}{N} \frac{X X^{2}}{k!_{n} = 1} [k;!_{n}; (k;!_{n})]$$
$$\frac{\hat{G}^{1}(k;!_{n})}{2} (k;!_{n}) (k;!_{n}) (70)$$

with

$$\hat{G}^{1}(k;!_{n}) = \begin{array}{c} 2i !_{n} + z_{k}Q \\ z_{k}Q & 2i !_{n} + \end{array} ; (71)$$

Subsequently, performing the sum s over M atsubara frequencies one obtains

$$Q = \frac{J(c_{c})}{N} \frac{X}{k} \frac{1}{2} \frac{z_{k}^{2}Q}{2!_{k}} \operatorname{coth} \frac{!_{k}}{4}$$

$$1 = \frac{1}{2} + \frac{1}{N} \frac{X}{k} \frac{1}{2!_{k}} \operatorname{coth} \frac{!_{k}}{4} ; \quad (72)$$

where $!_k = \frac{p_{-2}}{(z_k Q)^2}$ and z is the lattice coordination number.

VII. AF LONG-RANGE ORDER PARAMETER

A characteristic property of strongly correlated system s is the existence of local m om ents. W eak-coupling theories usually fail to properly describe these local moments. When electron correlation e ects become stronger, in general, spin uctuations have to be considered seriously. The HF transition temperature bears a physical meaning as a temperature below which the am plitude c of the AF order parameter takes a wellde ned value. This is also interpreted as the appearance of local m om ents. H ow ever, a nonzero value of $_{\rm c}$ does not im ply the existence of AF long { range order. For this the angular degrees of freedom (r) have also to be ordered, whose low -lying excitations are in the form of spin waves. In the CP^1 representation (where the Neel eld is represented by two Schwinger bosons) Bose-Einstein condensation of the Schwinger bosons at zero tem perature signals the appearance of AF long-range order. The

AF order parameter in terms of the original ferm ion operators is de ned as

$$m_{AF} = {\begin{array}{*{20}c} X \\ M_{AF} \end{array}} (1)^{r} hS^{r} (r) i =$$

= ${\begin{array}{*{20}c} X^{r} \\ M_{r} \end{array}} (1)^{r} h (r) i hS(r) i:$ (73)

Owing the fact that hS_h^a (r) i = (1) $c_{a;z}$ we obtain

$$m_{AF} = {}_{c} {}^{X} {}^{h z} (r) i$$

$$= {}_{c} {}^{r} {}^{h *} (r) * (r) i {}^{h} (r) * (r) i (r)$$

Furtherm ore, the order parameter for the ${\rm CP}^1$ \boson condensate" is

h
$$(k!_n)i = h_r (k!_n)i$$

= $\frac{N}{2}m_{0\ 0;!_n}$ "; $(_{k;0} + _{k;Q}): (75)$

This yields a macroscopic contribution (i.e., order one) to the staggered magnetization and represents a macroscopic contribution to the CP^1 bosons density, of the = "bosons at the mode with $k = 0;!_n = 0$ thus giving

$$m_{AF} = \frac{c}{UN} \sum_{k;!_{n}}^{X} h_{*}(k!_{n}) * (k!_{n})i$$

$$h_{\#}(k!_{n}) * (k!_{n})i = \frac{c}{U} m_{0}^{2}: \quad (76)$$

F inally, the fraction of condensed Schwinger bosons is given by

$$m_0^2 = 1 + \frac{1}{2_s} - \frac{1}{N_k} \frac{X}{2_s} \frac{1}{!_k} \operatorname{coth} - \frac{!_k}{4_s}$$
; (77)

which represents the extension of the saddle point equation for the Lagrange multiplier to the region of the ordered state.

A. d = 2 H ubbard m odel

In two dimensions, we expect no long-range AF order at nite temperatures due to M erm in and W agner's theorem. This could be veried by explicitly performing two-dimensional momentum summations in Eqs. (72) with the help of density of states for the two-dimensional square lattice $_{2d}() = [d^2k = (2)^3 [$ (k)], where (k) = $_0 (\cos k_x + \cos k_y)$ with

$${}_{2d}() = \frac{1}{2} \underbrace{1 \quad \frac{j j}{2_0}}_{K^4 \quad 1 \quad \frac{j j}{2_0} \quad 3} \underbrace{1 \quad \frac{j j}{2_0}}_{K^5 \quad (78)}$$

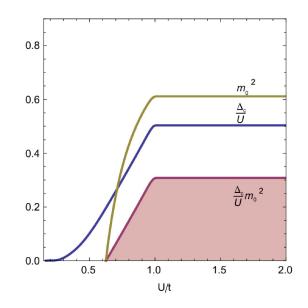


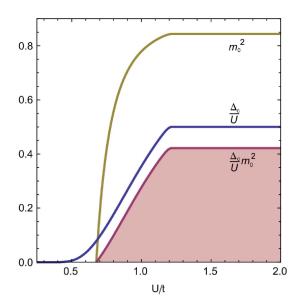
FIG.3: (Color online) The M ott gap $_{\rm c}$, fraction of condensed Schwinger bosons m $_0^2$ and AF order parameter m $_{\rm AF}$ for the half-lled Hubbard two-dimensional model at zero tem perature.

As a result, there is no antiferrom agnetic order at nite tem perature in two-dimensional Hubbard model. Taking the zero temperature $\lim it in Eq.$ (72) and xing the ferm ionic occupation number at n = 1, in the lim it U=t ! 1 we nd the order parameter value, $m_{AF} = 0.308$ in the ground state (in agreement with the calculations from the Ref. 15) that is less than the classical value S = 1=2. M onte C arlo calculation on 2D Hubbard model¹⁶ gave $m_{AF} = 0:4$ This e ect is due to the quantum zero-point motion, which has its origin in the noncom mutability of the H am iltonian and the staggered m agnetization. In the opposite weak coupling lim it, U=t ! 0, the gap _c persists at arbitrary sm all value of U=t, however the true order parameter m_{AF} , which involves also the density of condensed Schwinger bosons vanishes at U=t 0:621 (see, Fig. 3). The destruction of the AF order is due to the Berry phase term

whose coe cient, cf. Eq. (29) di ers from the localized spin value S = 1=2 while entering the weak coupling lim it. In particular, for U=t! 0, that is in the weak coupling lim it, goes to zero along with the charge gap _c (see, Eq. (29)) and the self consistency Eqs. (72) predict vanishing of the long-range AF order.

B. d = 3 H ubbard m odel

In three dimensions, for a system with an ordered ground state, thermally excited states reduce the spin correlations at nite temperatures. When the temperature is much higher than the typical coupling energy scale J, we expect the spins to be uncorrelated at large distances and the magnetization $m_{\rm AF}$ to van-



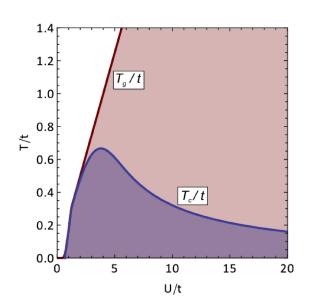


FIG. 4: (Color online) Same as in Fig. 2 but for threedimensionalHubbardmodel.

ish in the absence of an ordering eld. This requires a phase transition at some temperature $T_{\rm c}$ between the ordered and disordered phases. As in the previous case we employ the density of states for the cubic lattice $_{\rm 3d}() = [d^3k = (2)^3 \ [(k)], \ where \ (k) = _0 (\cos k_x + \cos k_y + \cos k_z):$

$${}_{3d}() = \frac{1}{3} \frac{\sum_{a_{2}}^{a_{2}} dx \qquad 1 \qquad \frac{j j}{3 \qquad 0} }{\prod_{a_{1}}^{a_{1}} \frac{1}{2 \qquad 0} + \frac{x}{2}}$$

$${}_{K} \qquad 1 \qquad \frac{1}{2 \qquad 0} + \frac{x}{2} \qquad (79)$$

with $a_1 = m ax(1; 2, \overline{\sigma}), a_2 = m in(1; 2, -\alpha_0)$.

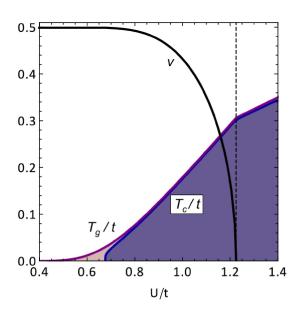
The interaction dependence of the AF magnetic moment is depicted in Fig. 4. In the U ! 1 localized 0:422, ie less the mean eld value $_{c}=U = 1=2$, however bigger than in the case of the 2D Hubbard model. Finally, Fig. 5 displays the calculated antiferrom agnetic phase diagram as a function of temperature and interaction strength. At weak coupling our theory clearly describes a Slater antiferrom agnet with an exponentially sm allAF gap.AsU increases, the Slater antiferrom agnet progressively evolves into a M ott-H eisenberg antiferrom agnet with an AF gap of order U . In the weak interaction lim it there is a destruction of the AF order at U=t=0:676 (see Fig. 6), due to the topological Berry phase term whose coe cient, cf. Eq. (29) deviates from the from the localized spin value S = 1=2 in the weak coupling lim it U=t. The AF critical tem perature has a maximum at U=t 3:78. It is worthwhile to compare our results with the previous work on the subject. Num ericalm ethods such as dynam ical cluster approximation $(DCA)^{17,18}$ give U=t 7:5, whereas

FIG.5: (Color online) The tem perature-interaction phase diagram for the three dimensional Hubbard model at half lling. Depicted is the tem perature T_g for the vanishing of the gap parameter $_c$ as well as the true critical tem perature T_c at which the log-range AF order ceases to exist, signalled by vanishing of $m_{\rm AF}$.

dynamical mean-eld theory approximation (DMFA)¹⁹ predicts U =t 10. The methods based on a perturbation theory with respect to the interaction strength^{20,21} are unable to reproduce the maximum in the AF criticaltem perature as a function of U=t. The signi cantly higher values of U = t resulting from DCA and DFMA have to be explained by the restricted ability of these m ethods while handling spatial uctuations. Regarding the value of maximum of the critical temperature T_c=t 0:667 found here, it agrees with the result of M onte C arlo sim ulations by Scalettar et $al^{22} T_c = t$ 0:72 and by H irsch²³ who obtained T_c W =18t, where W = 12t is the bandwidth for the 3D Hubbard model, i.e. $T_c=t$ 0:666.

VIII. CONCLUSIONS

In conclusion, we have investigated the ground state properties of the two-dimensional half-led one band Hubbard model in the strong large-U to intermediate coupling limit i.e., away from the strict Heisenberg limit and antiferrom agnetic phase diagram of the three dimensional Hubbard model using SU (2) U (1) rotating reference frame description. Our focus on systems in the strong to intermediate coupling regime, wasmotivated by the fact that weaker interactions are leading to increased electron mobility, which in turn should reduce the stability of magnetic phases. Calculations with the Ham iltonian for interacting electrons were reduced to calculation of functional integrals with a phase-angular action. C ollective bosonic elds are introduced by means of a



H ubbard-Stratonovich decoupling of the H ubbard interaction and subsequent gauge transform ation. Our im plem entation for the H ubbard m odel is consistent with the spin rotation symmetry and simultaneously is able to reproduce the H artree-Fock result. One important technical aspect arising in the construction of elective theories is that electron-de ned operators in the bare high-energy theory are transformed into the composite particles subsequently employed in calculations within the elective low energy theory. The inclusion of the quantum and spatial uctuations has been shown to have a dram atic elect on transition temperatures and phase diagram. W elevel also compared the outcom e of our calculations to a num ber of methods that were employed by other authors.

A cknow ledgm ents

FIG.6: (Coloronline) D etails of the phase diagram from Fig. 5 in the weak-coupling regime. D epicted is also the interaction dependence of the kinetic parameter v that enters the e ective, J-induced hopping parameter t_J . N ote the vanishing of the true AF order for U=t 0:676 and persistence of the gap $_{\rm c}$ for arbitrary value of U=t.

- One of us (T K K) acknowledges the support by the M inistry of E ducation and Science (M EN) under G rant No. 1P 03B 103 30 in the years 2006-2008. T A Z. wants to thank the Foundation for Polish Science for support within G rants for Scholars" fram ework (12/06).
- ¹ K.A.Chao, J.Spalek and A.M.Oles, J.Phys.C:Solid Stete Phys. 10, L271 (1977).
- ² J.Hubbard, Proc.R.Soc.London, Ser.A 276, 238 (1963);
 M.C.Gutzwiller, Phys. Rev. Lett. 10, 159 (1963); J. Kanam ori, Prog. Theor. Phys. 30, 275 (1963).
- ³ J.C.Slater, Phys. Rev. 82, 538 (1951).
- ⁴ N.F.M ott, M etal-Insulator Transitions (Taylor & Francis, London, 1990).
- ⁵ See, for instance, M. Im ada, A. Fujim ori, and Y. Tokura, Rev. M od. Phys. 70, 1039 (1998); V. Y. Irkhin, A. M. Entelis, J. Phys: Condens. M atter 1, 4111 (1989).
- ⁶ N.D.Merm in and H.W agner, Phys. Rev. Lett. 17, 1133 (1966).
- ⁷ M .V .Berry, Proc.R .Soc.London, Ser.A 392, 451 (1984).
- ⁸ H.J.Schulz, Phys. Rev. Lett. 65, 2462 (1990).
- ⁹ T.K.Kopec, Phys.Rev.B 72, 132503 (2005).
- ¹⁰ L.S.Schulman, Techniques and Applications of Path Integration (W iley, New York, 1981).
- ¹¹ F.W ilczek, Fractional Statistics and Anyon Superconductivity (W orld Scienti c, Singapore, 1990).
- ¹² M.C.Gutzwiller, Phys. Rev. Lett. 10, 159 (1963).

- ¹³ R. Gersch, J. Reiss, and C. Honerkamp New Journal of Physics 8, 320 (2006).
- ¹⁴ A. Auerbach, Interacting Electrons and Quantum Magnetism (Springer-Verlag, New York, 1994).
- ¹⁵ J.-Y. P. Delannoy, M. J. P. Gingras, P. C. W. Holdsworth, and A.-M. S. Trem blay, Phys. Rev. B 72, 115114 (2005)
- ¹⁶ J.E.Hirsch, Phys.Rev.B 31, 4403 (1985).
- ¹⁷ P.R.C.Kent, M. Jarrell, T.A.Maier, and Th.Pruschke, Phys.Rev.B 72,060411 (R) (2005).
- ¹⁸ T. Maier, M. Jarrell, T. Pruschke, M. H. Hettler, Rev. M od. Phys 77, 1027 (2005)
- ¹⁹ R. Staudt, M. D zierzawa, and A. M uram atsu, Eur. Phys. J. B 17, 411 (2000).
- ²⁰ P.G.J. van Dongen, Phys. Rev. Lett. 67, 757 (1991).
- ²¹ A.N. Tahvildar-Zadeh, J.K. Freericks, and M. Jarrell, Phys.Rev.B 55, 942 (1997).
- ²² R.T.Scalettar, D.J.Scalapino, R.L.Sugar, and D.Touseaint, Phys. Rev. B 39, 4711 (1989).
- ²³ J.E.Hirsch, Phys. Rev. B 35, 1851 (1987).