A ntiferrom agnetism in two-dim ensional quasicrystals

Anuradha Jagannathan and Attila Szallas

Laboratoire de Physique des Solides, CNRS-UMR 8502, Universite Paris-Sud, 91405 Orsay, France

(Dated: April 2, 2024)

Q uasiperiodic structures possess long range positional order, but are freed of constraints in posed by translational invariance. For spins interacting via H eisenberg couplings, one m ay expect therefore to nd novel m agnetic con gurations in such structures. We have studied m agnetic properties for simple two dimensional m odels, as a rst step towards understanding experimentally studied m agnetic quasicrystals such as the Zn-M g-R (rare earth) com pounds. We analyse properties of the antiferrom agnetic ground state and m agnon excitation m odes for bipartite tilings such as the octagonal and Penrose tilings. In the absence of frustration, one has an inhom ogeneous N eel-ordered ground state, with local quantum uctuations of the local staggered m agnetic order parameter. We study the spin wave spectrum and wavefunctions of such antiferrom agnets within the linear spin wave approximation. Some results for spin-spin correlations in these systems are discussed.

PACS num bers: 71.23 Ft, 75.10 Jm , 75.10.-b

R ecent experim ental investigations of rare-earth based m agnetic quasicrystals raise the question of what types of magnetic order are expected to exist in such structures. The Zn-Mg-R series (R: rare-earth) are an exam ple of localized spins in a quasiperiodic geometry, where evidence has been found [1] for magnetic correlations at low tem peratures resulting from predom inantly antiferrom agnetic interactions between spins. We therefore consider the issue of nding novel quantum magnetic states in this type of system at low tem peratures. This question will be addressed here for the simplest theoretical situation, in which there is a spin on every vertex of a perfect quasiperiodic tiling. Study of the experim entally relevant e ects of diluting the system and of disorder, which are nontrivial, are reserved for subsequent studies [2]. We describe the structure of the ground state and the spectrum of excitations for antiferrom agnetically coupled Heisenberg S = 1=2 spins for this simplest case. At zero tem perature, despite the fact that therm al uctuations are frozen out, the spins do not order perfectly, due to quantum uctuations. We consider the case of $S = \frac{1}{2}$, the case of greatest theoretical interest, as quantum e ects are expected to be strongest.

We consider spins located on vertices of twodimensional tilings: the octagonal tiling formed from squares and 45 mhom buses, and the Penrose tiling formed from thick (72) and thin (36) mhom buses. The eight-fold symmetric octagonal tiling is a somewhat sim pler structure compared to the Penrose tiling (ve-fold symmetric), in terms of the local environments present. The latter is more closely related to the three dimensional icosahedral tiling relevant in the description of a large number of quasicrystalline alloys. In both cases, at T = 0, since there is no frustration in the model, one expects a Neel ordered ground state, with equal and oppositely directed sublattice magnetizations. We have studied the antiferrom agnetic ground state and excitations of the quasiperiodic Heisenberg models using linear spin wave (LSW) theory. When possible, the LSW results will be compared with Quantum Monte Carlo (QMC) data that have been obtained for our models. The calculations involve a num erical diagonalization of H am iltonians for periodic approximants of di erent sizes, with a nite size scaling analysis for an extrapolation to the in nite quasiperiodic tiling. The approximants of the octagonal tiling were obtained using the method described in [3], while the approximants of the Penrose tiling were obtained by a generalization of the method described for the 36 site Taylor approximant in [4].

M odel of the quasiperiodic antiferrom agnet

W e consider the nearest-neighbor antiferrom agnetic $spin - \frac{1}{2}$ H eisenberg m odel, H = J $_{hi;ji}$ S $_i$ S w here hi; ji are pairs of sites linked by an edge. The antiferrom agnetic coupling J > 0 is the the same for all bonds. This m odel is bipartite, in that sites belong to one of two sublattices A and B, with a spin on sublattice A coupled to spins lying on sublattice B and vice-versa. This property ensures that there is no frustration, i.e., if one considers classical spin variables, the ground state is one for which allbonds are \satis ed" { with all the A-sublattice spins pointing in one direction and B-sublattice spins pointing in the opposite direction. The site-dependent staggered magnetization is de ned by $m_{si} = h_i S_i^z i = S$ m si, where i takes the values + 1 and 1 on the A and B sublattices respectively. The correction term m_{si} arises due to quantum uctuations. The global average of m_{si} over all sites i is denoted m s. A ssum ing that quantum uctuations are sm all, one can replace the exact H am iltonian by a linearized form . This LSW Ham iltonian is then diagonalized using a generalized Bogoliubov transform ation (as described in [5]), and the complete set of eigenvalues and eigenvectors are obtained. The localm agnetizations, ground state energy and m agnon m odes are thus num erically determ ined.

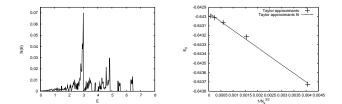


FIG.1: (left) Density of states for Taylor 6 approximant (N = 11556 sites) as a function of energy (expressed in units of J). (right) Scaling of the ground state energy per site E₀=N with system size.




FIG.2: (left) R eal space distribution of staggered m agnetizations on a Penrose approxim ant (colorscale: sm allest(red) to largest(blue)). (right) Staggered m agnetizations projected onto the second window in perpendicular space (sam e color coding)

The m agnon spectrum . G round state energy $% \left[{{\left[{{{\left[{{{\left[{{{c_{{\rm{m}}}}} \right]}} \right]_{\rm{max}}}}} \right]_{\rm{max}}} \right]_{\rm{max}}} \right]_{\rm{max}}} = \left[{{\left[{{{\left[{{{{\rm{m}}} \right]_{\rm{max}}} \right]_{\rm{max}}} \right]_{\rm{max}}} \right]_{\rm{max}}} \right]_{\rm{max}}} = \left[{{\left[{{{\left[{{{{\rm{m}}} \right]_{\rm{max}}} \right]_{\rm{max}}} \right]_{\rm{max}}} \right]_{\rm{max}}} \right]_{\rm{max}}} = \left[{{\left[{{{\left[{{{{\rm{m}}} \right]_{\rm{max}}} \right]_{\rm{max}}} \right]_{\rm{max}}} \right]_{\rm{max}}} \right]_{\rm{max}}} = \left[{{\left[{{{{\rm{m}}} \right]_{\rm{max}}} \right]_{\rm{max}}} \right]_{\rm{max}}} \right]_{\rm{max}}} = \left[{{\left[{{{\left[{{{{\rm{m}}} \right]_{\rm{max}}} \right]_{\rm{max}}} \right]_{\rm{max}}}} \right]_{\rm{max}}} \right]_{\rm{max}}} = \left[{{\left[{{{\left[{{{\rm{m}}} \right]_{\rm{max}}} \right]_{\rm{max}}} \right]_{\rm{max}}}} \right]_{\rm{max}}} \right]_{\rm{max}}} = \left[{{\left[{{{\left[{{{\rm{m}}} \right]_{\rm{max}}} \right]_{\rm{max}}} \right]_{\rm{max}}} \right]_{\rm{max}}} \right]_{\rm{max}}} = \left[{{\left[{{{\rm{m}}} \right]_{\rm{max}}} \right]_{\rm{max}}} \right]_{\rm{max}}} = \left[{{{\rm{m}}} \right]_{\rm{max}}} \right]_{\rm{max}} = \left[{{{\rm{m}}} \right]_{\rm{max}}} = \left[{{{\rm{m}}} \right]_{\rm{max}}} = \left[{{{\rm{m}}} \right]_{\rm{max}}} \right]_{\rm{max}} = \left[{{{\rm{m}}} \right]_{\rm{max}}} = \left[{{{\rm{m}}} \right]_{\rm{max}} = \left[{{{\rm{m}}} \right]_{\rm{max}}} = \left[{{{\rm{m}}} \right]_{\rm{max}} = \left[{{{\rm{m}}} \right]_{\rm{max}}} = \left$

The density of states is plotted as a function of the energy (expressed in units of J) in Fig.(1) (left) for the case of a Penrose tiling approximant. The main features are: a continuous low energy part, a peak corresponding to degenerate $\bop-like$ " states at E = 3J, and high energy bands corresponding to states centered around high coordination num ber sites. The integrated density of states is well-tted by a quadratic energy dependence, showing that there is a linear dispersion of the magnon modes in this region of the spectrum. The e ective spin wave velocity on the Penrose tiling is c = 1.08J, and in the octagonal tiling, our estim ated value is c_{octa} 1:3J.For com parison, in the square lattice, $c_{sq} = 2J$ 1:41J on the square lattice (for edge length a = 1 and S = 1=2). The Penrose tiling spin wave velocity is smaller than in the octagonal tiling, which is in turn smaller than the value on the square lattice, re ecting the hierarchy in the areal density of sites. The ground state energy per site is found by extrapolating nite size results as shown in Fig.(1) (right) (the t to the N $^{3=2}$ dependence is expected from LSW theory) and has the value $E_0 = N = 0.643 (0)$ in units of J. This is close to the values found in the octagonal tiling and the square lattice (two cases where analytical calculations are possible), despite spatially di erent ground states, prim arily because the average number of nearest neighbors is the same in all three cases.

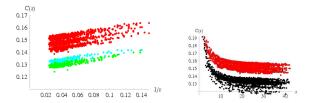


FIG.3: (left) Staggered correlation function versus distance from a xed central z = 3 site calculated for Taylor ⁵ approximant. (right) The same staggered correlation function versus inverse distance, showing several parallel linear trends (each color represents a di erent z-fam ily)

W avefunctions. Spatial distribution of the m agnetization at $\mathrm{T}=\mathrm{0}$

Wavefunctions are extended and show multifractal scaling at low energies. O ne-dim ensional states are found at the degenerate energy E = 3J, while the narrower energy bands at the top of the spectrum correspond to wavefunctions localized on high coordination sites. From these wavefunctions, one can compute the order param eter in the ground state and study spatial variations. Fig.(2) (left) represents how local magnetizations vary in space on a portion of the Penrose tiling. The color of the circles around each vertex varies from red (sm all m agnetization) to blue (high magnetization). We nd that the distribution of magnetizations can be explained qualitatively in terms of a simple local cluster approximation { the Heisenberg star approximation (see Jagannathan et alin [5]). The symmetries hidden in this complex ground state are best shown by representing it in a perpendicular space projection. Fig.(2) (right) shows the magnetizations of subset of sites that project into one of the four pentagon windows in perpendicular space to illustrate this point. One can see the grouping of colors according to the environm ent. Note: in this representation, the closer two sites are, the farther the distance out to which their environm ents are identical.

Correlation function. Structure factor. One can de ne, for a given spin in the tiling S_0 , the staggered spin-spin correlation function C (r) = $h_0 rS_0S_ri$. As in periodic systems, this function turns out to decay with the inverse of distance r = jrj but it also depends on the type of sites involved. This is shown in the left-hand side gure in Figs. (3), which shows all the spin-spin correlations of a xed three-fold site placed at the origin in a Taylor ⁵ approximant. The gure shows two groups of sites { more highly correlated ones (corresponding to the red upper branch) and less correlated ones (the black lowerbranch). The correlations are grouped in fam ilies, each of which decays as the inverse distance from the central site. This is seen more clearly in the right-hand gure, where C(r) is plotted against 1=r. Each color corresponds to a site of di erent coordination number (for example, green points correspond to z = 4). The quasiperiodic character of the antiferrom agnetic ground state is also seen in the static structure factor S (g). Our computations show the apparition of magnetic peaks corresponding to half-integer indices [5] as expected on general theoretical grounds.

C on clusions. The studies show a rich structure of the magnetic ground state and correlations in 2D quasiperiodic antiferrom agnets. C om parison of the average staggered magnetization in the octagonal tiling and in the Penrose tiling shows that the form er has larger quantum

uctuations compared to the latter. Spin-spin correlations have a rich structure, with som e features of power law decay in common with 2D periodic systems. Interesting questions remain for future investigation, as to quantum coherence and entanglement in such systems, and the e ects of perturbations, including phason disorder. tal: An inelastic neutron scattering study, Phys.Rev.B 73 054417 (2006)

- [2] A. Szallas, A. Jagannathan and S. W essel, D isordering a quasiperiodic antiferrom agnet (unpublished); A. Szallas,
 A. Jagannathan, Phason D isorder E ects in the Penrose T iling Antiferrom agnet (unpublished)
- [3] M. Duneau, R. Mosseri and C D guey, A pproximants of quasiperiodic structures generated by the in ation mapping, J. Phys. A 22 4549 (1989)
- [4] M. D uneau and M. A udier, A pproxim ant phases of quasicrystals, in Lectures on Q uasicrystals Eds. F H ippert and D. G ratias, Les Editions de Physique (Les U lis 1994)
- [5] S.W essel, A. Jagannathan and S.Haas, Quantum antiferrom agnetism in quasicrystals, Phys.Rev.Lett.90, 177205 (2003); S.W essel and I.M ilat, Quantum uctuations and excitations, Phys.Rev.B 71, 104427 (2005); A. Jagannathan, A. Szallas, S.W essel and M. Duneau, Penrose quantum antiferrom agnet, Phys.Rev.B 75 212407 (2007); A. Szallas and A. Jagannathan, Spin waves and localm agnetizations on the Penrose tiling, Phys.Rev.B 77, 104427 (2008)

^[1] T J. Sato, H. Takakura, A P. Tsai and K. Shibata, M agnetic excitations in the Zn-M g-Tb icosahedral quasicrys-