# M agnetism, coherent m any-particle dynam ics, and relaxation with ultracold bosons in optical superlattices

T.Barthel, C.Kasztelan, I.P.McCulloch, and U.Schollwock  $^3$ 

<sup>1</sup>Institute for Theoretical Physics C, RW TH Aachen University, 52056 Aachen, Germany

<sup>2</sup> School of Physical Sciences, The University of Queensland, Brisbane, QLD 4072, Australia

<sup>3</sup>Physics Department and Arnold Sommerfeld Center for Theoretical Physics,

Ludwig-Maxim ilians-Universitat Munchen, 80333 Munchen, Germany

(D ated: Septem ber 30, 2008)

We study how well magnetic models can be implemented with ultracold bosonic atoms of two di erent hyper ne states in an optical superlattice. The system is captured by a two-species Bose-Hubbard model, but realizes in a certain parameter regime actually the physics of a spin-1/2 Heisenberg m agnet, describing the second order hopping processes. Tuning of the superlattice allows for controlling the e ect of fast rst order processes versus the slower second order ones. Using the density-matrix renormalization-group method, we provide the evolution of typical experimentally available observables. The validity of the description via the Heisenberg model, depending on the param eters of the Hubbard model, is studied num erically and analytically. The analysis is also motivated by recent experiments [S.Folling et al., Nature 448, 1029 (2007); S.Trotzky et al., Sience 319, 295 (2008)] where coherent two-particle dynamics with ultracold bosonic atoms in isolated double wells were realized. We provide theoretical background for the next step, the observation of coherent m any-particle dynam ics after coupling the double wells. Contrary to the case of isolated double wells, relaxation of local observables can be observed. The tunability between the Bose-Hubbard model and the Heisenberg model in this setup could be used to study experimentally the di erences in equilibration processes for nonintegrable and Bethe ansatz integrable m odels. W e show that the relaxation in the Heisenberg m odel is connected to a phase averaging e ect, which is in contrast to the typical scattering driven them alization in nonintegrable models. We discuss the preparation of magnetic groundstates by adiabatic tuning of the superlattice parameters.

PACS num bers: 37.10 Jk, 75.10 Jm, 05.70 Ln, 02.30 lk,

#### I. IN TRODUCTION

One of the most exciting recent events in physics has been the increasing overlap between two previously disjoint elds, quantum optics and condensed matter physics. This has become possible due to the enormous progress in cooling dilute bosonic and also ferm ionic gases down to temperatures where respectively Bose-E instein condensation and Ferm i degeneracy (temperatures well below the Ferm i energy) are reached.

A very attractive feature of this new class of experim ents is that they provide the arguably cleanest realization of the (bosonic) Hubbard model [1], which with nearest-neighbor hopping and onsite interaction is the minim alm odel of strong correlation physics [2].

Here, we describe and analyze numerically a particular setup with ultracold bosons of two species in an optical superlattice, described by a Bose-Hubbard model. In the lim it of strong onsite interactions, the system can be described by the spin-1/2 H eisenberg antiferro- or ferrom agnet, depending on the parameters of the superlattice. The motivation is fourfold:

(i) In the vein of Feynman's idea to simulate quantum systems by other quantum systems [3], it would be a great achievem ent to implement models of magnets like the Heisenberg model with ultracold atoms in optical lattices. In condensed matter systems, collective magnetism arises from the Coulomb interaction and the particle statistics which cause (super)exchange processes [4]

10]. In particular, exchange interactions resulting from second order hopping processes in the Ferm iHubbard m odel dom inate its behavior in the lim it of strong onsite interaction and are captured by an elective spin m odel, namely the Heisenberg antiferrom agnet [10{12].

W hile collective magnetism has been widely studied in solids over the decades, several experimental restrictions apply quite generally: It is generally far from clear to what extent the typical simplied models are quantitatively realistic, and how to obtain the interaction parameters. External control of these parameters is very di cult. Moreover, quantum magnetism becomes particularly interesting in low dimensions. In reale ectively low-dimensional solids it is how ever hard to control or assert the e ect of the weaker interactions in the second and/or third dimension. Last but not least, solids give us only access to the linear response regime as sampled e.g. by neutron scattering. Questions of out-of-equilibrium many-body dynamics are essentially inaccessible.

Experiments with ultracold atoms in optical lattices constitute clean and well-tunable manifestations of the Bose- or Ferm i-Hubbard model [1, 13]. To implement magnetic systems, the most straight forward approach would hence be to use a gas of ultracold ferm ions. However, cooling of ferm ionic gases to the quantum regime is a considerably harder task due to the lack of swave scattering among identical ferm ions [14{18]. Hence it is desirable to develop an alternative route via gases of ultracold bosons. Our investigations follow this idea [19{ 23]. A lthough we focus here on one dimension, analogous setups in higher dimensions [24] could be used to investigate a plethora of frustrated spin systems that are hard to access analytically and numerically.

(ii) The superlattice structure chosen in our setup (in analogy to the recent experim ents [25, 26]) allows in contrast to [20, 21] for the tuning of the e ective spin-spin interaction by changing an alternating scalar potential; Fig 1.W ith the hopping strength t and the onsite interaction U of the Hubbard model, the coupling in the corresponding e ective spin model is then  $4t^2U = (U^2)$ <sup>2</sup>). This allows on the one hand to switch for the e ective m odel between the Heisenberg ferro-and antiferrom agnet. On the other hand one m ight hope to increase for a xed onsite interaction U the e ective coupling, by choos-U. In this case, the relevant physics would ing become visible at correspondingly higher temperatures. However, the validity of the e ective model breaks down in the vicinity of U. So one has to balance the validity of the H eisenberg description and the tem peratures needed to observe the quantum e ects. To this purpose, the parameter can be easily varied and used to tune to the Heisenberg regime in controlled fashion.

(iii) In recent experim ents [25, 26] by the B loch group, the same optical superlattice as the one discussed here was used. But its parameters were chosen such that the superlattice decomposed actually into isolated double wells. The experiments analyzed dynamics in these double wells and contrasted in particular rst order (hopping) processes (Heisenberg regime). The next step would be to observe coherent many-particle dynamics after coupling the double wells. We analyze such a situation by the time-dependent density matrix renorm alization group method (DMRG) [27, 28]. We focus on the coherent evolution of an initial Neel state and the di erences between the Heisenberg and the Hubbard regimes and present the experimentally available observables.

(iv) Besides testing the coherence in the experiments, the setup allows to address questions of non-equilibrium m any-particle system s, which is in general di cult for all present analytical and num erical m ethods. C ontrary to the setup of isolated double wells, one observes for the m any-particle dynam ics in our setup a relaxation of local quantities. This is an indicator for convergence of subsystem s with nite real-space extent to a steady state. Recently, the mechanism of how such a relaxation may occur was clari ed for (free) integrable system s in [29]. Corresponding examples can also be found in [30{33]. For a few nonintegrable system s the question was analyzed num erically in [34{36] and analytically e.g. in [37, 38]. In general one expects that in nonintegrable models, therm alization occurs (due to scattering processes), and that in integrable models, relaxation (to a nontherm al steady state) occurs via phase averaging e ects [29]. This is dem onstrated here analytically for the Heisenberg model. Our setup could be used to study experim entally such relaxation processes { in particular, the qualitative di erences

between nonintegrable systems, here the Bose-Hubbard model, and Bethe ansatz integrable models [39, 40], here the Heisenberg model.

We also ll a certain gap of current literature on such topics (see e.g. [20{22]) by emphasizing that the Heisenberg spins of the e ective model, obtained by the Schrie er-W ol transform ation (in Appendix A) [41], should not be identied directly with the two boson species. A spin up of the e ective model corresponds rather to a particle of species 1 dressed by hole-doubleoccupancy uctuations. The analogy holds only for sm all ). The consequences for experim entally availt= (U able observables are surprisingly strong. Recently in [23] a setup of coupled double wells (= 0, but alternating)hopping t f  $t^0$  in Fig. 1) was analyzed num erically { in particular, the possibilities to generate entangled pairs of particles were studied. A gain, a perfect m apping to a spin model was assumed from the outset. The validity of this mapping is one central topic of our article.

The paper is organized as follows. Section II describes the experimental setup and how it can be described by a Bose-Hubbard model. Restricting to half lling, Section III and Appendix A derive by a Schrie er-Wol transformation for the limit of large onsite interactions an e ective model which is the Heisenberg antiferro-or ferrom agnet. In Section IV, we investigate by tim e-dependent density-m atrix renorm alization-group (DMRG) the evolution of typical observables like m aqnetization, m om entum -space and real-space correlators, where the rst two are also available experimentally. The focus is on contrasting the di erences between the full Hubbard dynam ics and the corresponding e ective spin model, and also the di erences to the case of isolated double wells [25, 26]. We observe indications for (local) relaxation to steady states. This is discussed in Section V where we also explain how the relaxation for the Heisenberg model is connected to a phase averaging effect. Section VI addresses in more detail the question why and under what circum stances the e ective model is a valid description for the full Hubbard Ham iltonian, especially for the dynam ics. In Section V II we argue that the groundstate of the Heisenberg antiferrom agnet could be prepared by tuning an alternating hopping parameter of the superlattice adiabatically. Section V III gives a short conclusion.

### II. SETUP AND MODEL

In the following, we present a setup of ultracold bosonic atom s in a one-dimensional optical superlattice that reduces in certain parameter regimes, where rst order hopping processes are suppressed, to the Heisenberg ferroor antiferrom agnet. The use of bosons is motivated by the fact that experimentally, access to the low energy quantum physics is at the moment still much harder for ferm ionic system s. In analogy to the ferm ionic case, for which the antiferrom agnetic Heisenberg model describes

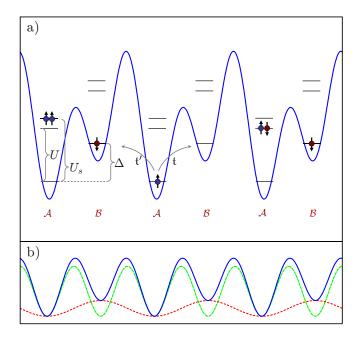


FIG.1: a) Tight-binding system parameters for our system of ultracold bosons of two species (", #) in a one-dimensional optical superlattice (1). b) If the phase shift between the two laser potentials (dashed lines) is zero, the minim a of the full potential (solid line) are equidistant, the W annier wave functions for each site are rejection symmetric, and hopping parameters t and  $t^0$  are hence equal.

the e ective low -energy physics of the ferm ionic Hubbard model, we choose to have two species 2 f"; #g of bosons in the lattice { two hyper ne states of a bosonic atom . At half lling (N sites,  $N_{*} = N_{\#} = N = 2$ ), the elective low energy model is, as we will see later, the ferrom agnetic Heisenberg model. To allow for tuning the e ect of rst order processes and to switch between a ferrom agnetic and antiferrom agnetic regime, we employ an alternating onsite potential i and call the two sublattices A and B. The potential m in in a dier by a value > 0. Such superlattices can be generated by the superposition of two laser frequencies of ratio 1:2, see Ref. [25, 26, 42] and Fig. 1. Further, the tight-binding approximation with restriction to the rst B loch band (one W annier function per site) is assumed. Then the system is described by the two-species Bose-Hubbard Ham iltonian

In particular, we choose

The superlattice potential is of the form

V

$$f(x) = V_0 \sin^2 (kx) + V_1 \sin^2 (kx=2+)$$
: (3)

The am plitude  $V_1$  of the second potential can be used to tune ; for our purposes,  $V_1 = V_0$ . In (1) it was assumed that hopping from a site i to its neighbors i 1 occurs with equal am plitude t. In principle, the hopping depends exponentially on the distance between the potential m inim a [1, 43]. Only if we choose the phase di erence to vanish as in Fig. 1b, the positions of the potential m inim a will be equidistant for all  $V_1$ , and the W annier wave functions for all sites are re ection symm etric. In this case, the hopping will hence be of equal strength for all bonds, i.e.  $t = t^0$  in Fig. 1. This situation is considered in the follow ing.

For the actual analysis of dynamics in Section IV, we will choose equal inter- and intra-species interaction,  $U = U_s$ . This is at the moment the standard situation for the corresponding experiments. With  $U = U_s$ , the elective H eisenberg models, describing the second order physics, will turn out to be isotropic. The onsite potential and interaction U can be calculated in harmonic approximation of the lattice potential around its minima. For = 0 in p(3), the corresponding oscillator frequencies are  $\sim ! = 2 \frac{C_r}{E_r} (V_0 - V_1 = 4) - 2 \frac{C_r}{E_r} V_0 (1 - \frac{1}{8} \frac{V_1}{V_0})$ , where  $E_r - \frac{2^2 K^2}{2m}$  is the recoil energy of the laser potential with the shorter wave length. For the dependence of the onsite potential on the lattice parameters follow s

$$= V_{1} - \frac{\tilde{c}}{2} (!_{+} !_{+}) V_{1} - 1 - \frac{1}{4} - \frac{V_{1}}{V_{0}} : (4)$$

In order to achieve an electively one-dimensional lattice, V (x) is superimposed with two transversal laser beam potentials of a (higher) amplitude  $V_2$ . W ithin the harm onic approximation, and with the s-wave scattering length  $a_s$ , the resulting onsite interactions for two neighboring sites are [43]

$$U = \frac{E_{\rm s}}{-a_{\rm s}k} \frac{(V_0 - V_1 = 4)V_2^2}{E_{\rm r}^3} = E_{\rm r}$$
(5)

They are in principle not identical. Irrespective of this, the e ective spin m odel derived in Section III would be isotropic and translation invariant. As we will see in the following for a set of realistic experimental parameters, we have for the case  $V_1 = 0$  () = 0) that  $V_0 = E_r$  and  $V_0 = U$ . The onsite potentials considered in our numericals in ulations of the H ubbard m odel (1) are from the interval 2 [0;4U]. According to (4),  $V_1$  will for nonzero hence obey  $V_0 = V_1$  and we can thus use  $U_+ = U = U$  in good approximation.

For the tight-binding approximation to hold, we need that energiest, U, and are wellbelow ~!  $2 \frac{E_r V_0}{E_r V_0}$ , the energy scale for vibrations of an atom in one minimum of the laser potential. W ith the hopping t =  $\frac{P^4}{P^4} = V_0 V_2^2 = E_r^{3-1=4} e^{-2 \frac{P^4}{V_0 = E_r}} E_r$  [13, 43], we have for example with = 2 = k = 800nm, Rubidium atoms (ie.

 $a_sk = 0.01$ ),  $V_0 = 8.7E_r$  and  $V_2 = 30E_r$  (cm p.e.g. to [25]) that  $= 0.06E_r$ , U = 8 t and  $\sim !_0 = 100t$ . So as long as is also well below 100t, the tight-binding approximation for (1) using the lowest B loch band is valid. This will be the case in the rest of the paper.

#### III. EFFECTIVE MODEL

To go to a regim e where the physics of the two-species Bose-Hubbard model (1) reduces to that of a Heisenberg magnet, we choose half lling

$$N_{\#} = N_{\#} = N = 2;$$
 (6)

(N is the total number of lattice sites) and assume the large-U limit

In this lim it, occupation of a single site by m ore than one boson is energetically unfavorable and will occur only in short lived interm ediate states. This means that single (rst order) hopping processes are suppressed. Besides some hybridization e ects, exactly one boson sits on each lattice site and can be identied with an elective spin on that site (up and down orientations corresponding each to one of the boson species). The second order hopping processes as depicted in Fig.2 lead then to nearest neighbor spin-spin interactions.

W e will show below, how the e ective H am iltonian can be derived by a Schrie er-W ol transform ation. W hile this is a well-known procedure, there is an interesting twist to the interpretation of the result. For the mom ent let us work with the naive identi cation of spins up and down of the e ective model with the two boson species of the full model (1). W e want to derive an e ective H am iltonian describing the physics of the Hubbard H am iltonian (1) in the subspace H  $_1$  of singly-occupied sites.

The elective Hamiltonian can be deduced from the following simple recipe: W ith exactly one spin per site, the onsite interaction is inelective. Hopping processes occur only in second order, leading to a spin-spin interaction

$$\hat{H}_{e} = J_{iji}^{X} (\hat{S}_{i}^{x} \hat{S}_{j}^{x} + \hat{S}_{i}^{y} \hat{S}_{j}^{y}) + (J \quad J_{s})^{X} \hat{S}_{i}^{z} \hat{S}_{j}^{z}: (9)$$

The corresponding coupling strengths J and  $J_s$  are obtained by dividing for each possible second order process (Fig.2) the product of the transition matrix elements t t for the hopping to a neighboring site and back by the energy di erence U (U<sub>s</sub>) to the intermediate state, and adding all such terms that contribute to the same e ective spin-spin interaction (see also [26]).

$$J = \frac{2t^2}{U+} + \frac{2t^2}{U} = \frac{4t^2U}{U^2-2}; \quad J_s = 2\frac{4t^2U_s}{U_s^2-2}; \quad (10)$$

The elective H am iltonian (9) is the XXZ model. From now on we specialize to  $U = U_s$ , i.e. J = J and have hence the isotropic H eisenberg ferrom agnet for < U(J > 0) and the isotropic antiferrom agnet for > U(J < 0). Note that the elective H eisenberg H am iltonian would also be isotropic and translation invariant if the onsite interaction U would be dilerent for even and odd sites. If the hopping would be alternating (t for  $t^0$ ), we would obtain the dimerized H eisenberg m odel.

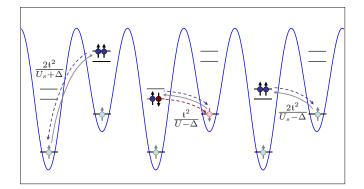


FIG. 2: Some second order hopping processes (superexchange) contributing to the e ective spin m odel (9) when rst order hopping processes in the full H ubbard m odel (1) are suppressed. The gure displays possible initial states (light color) with one particle per site and interm ediate states (dark color) with doubly occupied and empty sites.

A common mathematical approach for the deduction of such e ective models is the Schrie er-W ol transformation [41]. We are interested in the physics of the subspace H<sub>1</sub> with exactly one particle per site. The Hubbard Ham iltonian couples this subspace in rst order of the hopping t to the rest of the Hilbert space (states with doubly occupied and empty sites). The Schrie er-W ol transformation,

$$\hat{H}_{e}^{\text{full}} \coloneqq e^{i\hat{S}}\hat{H}e^{i\hat{S}}; \quad H_{1}^{\text{orig}} \coloneqq e^{i\hat{S}}H_{1}; \quad (11)$$

is a unitary transform ation with generator  $\hat{S}$  chosen such that the transform ed H am iltonian  $\hat{H}_{e}^{fill}$  does not contain term s anym ore that couple H $_1$  to the rest of the H ilbert space, or at least only in some higher order of t. In Appendix A, a generator

$$\hat{S} = O \quad \frac{t}{U} \tag{12}$$

is derived, such that e ective Ham iltonian is

$$\hat{\mathbf{H}}_{e} = \hat{\mathbf{H}}_{e}^{\text{full}} \hat{\mathbf{j}}_{i_{1}} = \int_{\text{hiji}}^{X} \hat{S}_{i} \hat{S}_{j} + O(\mathbf{t}^{4}): \quad (13)$$

The fulle ective H am iltonian  $\hat{H}_{e}^{\text{full}}$  (A16) still contains a term  $i[\hat{S};\hat{H}_{t}^{0}]$  representing the remaining coupling of the subspace H<sub>1</sub> to the rest of the H ilbert space which is of order t<sup>2</sup>.

The method is based on the smallness of  $\hat{S}$ . A coording to (12), it hence breaks down when U jj. The e ective Ham iltonian (13) is only valid for jJ j t. Only in this regime, the rst order hopping processes leading out of H<sub>1</sub> are suppressed. See the discussion in Section V I.

O fien spin up (down) states of the e ective model are then identied with a boson of species " (species #) on the corresponding sites. However, with respect to the original model, Eq. (1), it is not H<sub>1</sub> itself that is weakly coupled to the rest of the H ilbert space and evolves according to the H eisenberg H am iltonian but the subspace H<sub>1</sub><sup>orig</sup> de ned in Eq. (11). A spin up in the e ective model corresponds rather to a boson of species " with a cloud of hole-double-occupancy uctuations a  $_{i}$ ! e<sup>iS</sup> a  $_{i}$ e<sup>iS</sup>; see also Fig. 3. The experimental consequences are surprisingly strong, as we will in the next section.

# IV. TIME-EVOLUTION FROM THE NEEL STATE

In the follow ing, num erical results for the evolution of the system where the initial state is the N cel state

are presented. This parallels recent experimental investigations [25, 26] of the evolution of corresponding states j"#i in isolated double wells.

To compare the e ect of rst and second order processes, the evolution was done twice for each set of param eters (t = 1, U = 8, various ; see Section II), once with the corresponding H eisenberg m odel (in the subspace H<sub>1</sub>) and once with the full H ubbard H am iltonian (in the full H ilbert space), where the initial state (14) was in fact chosen as the tensor product of alternatingly having one boson of species " or # on each site. The two di erent time scales of rst and second order processes become clearly visible. The qualitative di erences to the isolated double well situation (as analyzed in [25, 26]) and resulting interesting questions for experimental investigations are discussed.

# A. Errors through experim ental lim itations in state preparation and m easurem ent

We shortly want to discuss how well the dynamics of the magnetic model, the Heisenberg model, can be implemented experimentally by those of the two-species Bose-Hubbard model. In the literature on magnetism via ultracold two-species atom gases in optical lattices [20, 21, 23], spins up and down of the magnetic system are usually identied directly with atoms of species " and # of the ultracold gas. In this vein, evolution of the Neel state (14) with the Heisenberg Hamiltonian would be translated into evolution of the state j "#"#"# :::i with the Hubbard H am iltonian. This is actually correct only to zeroth order in  $\hat{S}$ .

We want to implement the evolution of a state ji2 H<sub>1</sub>, (8), under the elective Hamiltonian  $\hat{H}_{e}$  =  $e^{i\hat{s}}\hat{H}e^{-i\hat{s}}\hat{t}$ , by the evolution of a state  $ji = e^{-i\hat{s}}ji2$  $H_1^{\text{orig}}$ , (11), under the Bose-Hubbard Hamiltonian  $\hat{H}$ . The state j i is j i, superimposed with states where starting from ji, pairs of doubly occupied sites and empty sites were created (e.g. Eq. (18) and Fig. 3 below). This can also be interpreted as constructing the Neel state with e ective spins, each corresponding to a boson accompanied by a cloud of hole-double-occupancy uctuations a  $i! e^{i\hat{S}} a_i e^{i\hat{S}}$ . The decisive point is now that it seems not possible to prepare such states from  $H_1^{\text{orig}}$  (and has to our know ledge never been done), but only some specic states from H1. Hence, instead of starting the experim ent from the initial state j i, one is forced to neglect the Schrie er-W ol transform ation and start from the state j i { in our example the Neel state. For observables that do not change the num ber of doubly occupied sites, this results in an error of 0 ( $\hat{S}^2$ ).

If we had determ ined the exact Schrie erW ol transform ation e  $i^{S}$  (i.e.  $\hat{S}$  exact to all orders in t) and could actually in plem ent it e.g. by time evolution in the experim ent, all measurements would be exact. One could prepare the state j i, apply the Schrie erW ol transformation by time evolution to obtain j i, evolve with the Hubbard Ham iltonian for some time t, apply the inverse Schrie erW ol transformation and measure our observable  $\hat{O}$ . This would yield the exact equality

h je 
$$\hat{H}_{eff}t=i^{-}$$
  $\hat{O}$   $\hat{H}_{eff}t=i^{-}$  j i  
= h je  $\hat{S}$  e  $\hat{H}_{t=i^{-}}$  e  $\hat{S}$   $\hat{O}$   $\hat{S}$  e  $\hat{H}_{t=i^{-}}$  e  $\hat{S}$  j i; (15)

where  $\hat{H}_e$  would now of course be a generalization of the H eisenberg m odel with longer ranged interactions.

In the Appendix A 1,  $\hat{S}$  is determined to rst order in  $\frac{t}{U}$ , (A15), and correspondingly  $\hat{H_e}$  to rst order in the e ective coupling J, (A 21). Using this approxim ation of  $\hat{S}$  instead of the exact one, the remaining errors in the observables are of order  $\hat{S}^4$ , i.e.  $O((\frac{t}{t})^4)$ . (It is not O  $(\hat{S}^2)$ , because the operator  $\hat{S}$ , given in Eq. (A 14), changes the num ber of double occupancies by one and the typical observables  $\hat{O}$  we are interested in do not.) How ever, failing to implement the Schrie er-Wol transformation completely, i.e. measuring h je  ${}^{\hat{H} t=i^{-}} \hat{O} e^{\hat{H} t=i^{-}}$ ji instead of (15), leads to errors of order  $\hat{S}^2$ . This will be demonstrated in an example (Section IV D, Figs. 7 and 8). In addition to the error from neglecting or truncating the Schrie er-W ol transform ation, there is the error from truncating the e ective Ham iltonian (A 21). This accumulates with time and is in principle of order  $J^2t_r$ but m ay also just result in a sort of rescaling of the time axis. Also the local observables considered relax relatively quickly, making this second source of error less im portant.

In the remainder of the article, the initial state (14), evolved with the Heisenberg Ham iltonian (13) will be called (t). If it is evolved with the Hubbard Ham iltonian (1), it will be called  $\sim$  (t).

$$j(t)i \coloneqq e^{\hat{H}_{eff}t=i}ji$$
 and  $j(t)i \coloneqq e^{\hat{H}_{t}t=i}ji$ ; (16)

and concerning observables we have explained that

$$\hat{\text{ho}}_{i_{\sim}} = \hat{\text{ho}}_{i} + O(\hat{\text{s}}^{2}):$$
 (17)

To illustrate the considerations above, let us shortly regard the case of an isolated double well (two sites). Ham iltonian and  $\hat{S}$  read (cf. Appendix A)

$$\begin{split} \hat{H} &= \hat{H_{t}} + \hat{H_{0}} \\ \hat{H_{0}} &= (U + )\hat{D};"\#ih0;"\#j+ (U )j"\#;0ih"\#;0j \\ \hat{H_{t}} &= t\hat{D};"\#ih";\#j+ j"\#;0ih\#;"j+ h\infty: \\ \hat{S} &= \frac{it}{U} j"\#;0ih\#;"j+ h";\#j \\ \frac{it}{U+}\hat{D};"\#ih\#;"j+ h";\#j + h\infty:: \end{split}$$

W ith this, the e ective H am iltonian and the transform ed initial state are

$$\hat{H}_{e} = \frac{4t^{2}U}{U^{2}-2}\hat{S}_{1} \quad \hat{S}_{2} + O(\hat{S}^{4})$$

$$e^{i\hat{S}}j";\#i= (1 \quad \hat{S})j";\#i+ O(\hat{S}^{2})$$

$$\prime j";\#i+ \frac{t}{U}j"\#;0i \quad \frac{t}{U+}D;"\#i: (18)$$

So a m agnetic state with one particle per site corresponds in the experimentally realized Hubbard model to the magnetic state plus an admixture of states with doubly occupied and empty sites, Fig. 3. The original Ham iltonian generates with  $\hat{H_t}$  doubly occupied sites to rst order in t. Conversely, in the (full) elective model, such terms are at least of order  $t^2$  (in the two site case here, actually of order  $t^4$ ).

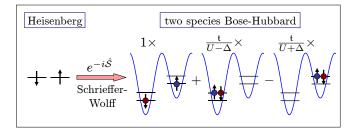


FIG. 3: Spin up (down) states of the elective magnetic model are not to be identied directly with a boson of species " (species #) in the experimentally realized Bose-Hubbard model. A spin up in the elective model corresponds rather to a boson of species " with a cloud of hole-double-occupancy uctuations a  $_{i}$ ! e<sup>is</sup> a ie<sup>is</sup>. In the vicinity of = U, the correspondence breaks down.

# B. Sym m etry between the ferrom agnetic and the antiferrom agnetic cases

The N eel state j i, (14), and the e ective H am iltonian (13) are both real in the  $fS_i^zg_i$ -eigenbasis  $B := fj i = j_1_2$ ::ig (real coe cients and matrix elements). Typical observables  $\hat{O}$  of interest like  $\hat{S}_i^z$  for the magnetization or  $\hat{S}_i^z\hat{S}_j^z$  and  $\hat{S}_i^+\hat{S}_j^++\hat{S}_i^+\hat{S}_i^-$  for correlators are real in that basis and selfad pint. It follows that the corresponding expectation values  $h\hat{O}i_{-(t)}$  are identical for the Heisenberg ferrom agnet (J = 1) and antiferrom agnet (J = 1): Let  $o_i \circ := h_i \hat{\mathcal{D}}_j \hat{}^{0}i_i$ ,  $:= h_j i$ , and  $u_{(a)fm}; ; \circ (t) := h_j \hat{\mathcal{J}}_{(a)fm}$  (t)  $j^{-0}i$  for the time evolution operator of the (anti)ferrom agnetic Heisenberg m odel. Then

$$\begin{array}{rcl} \text{R3h } j \mathcal{Y}_{\text{fm}}^{Y}(\textbf{t}) \, \hat{O} & \underbrace{\text{U}}_{\text{fm}}(\textbf{t}) \, \textbf{j} \, \textbf{i} = & \overset{\text{Y}}{\text{u}} \underbrace{\text{V}}_{\text{fm}}^{Y}(\textbf{t}) & o & \underset{\text{fm}}{\text{fm}}(\textbf{t}\textbf{t}) \\ & = & \overset{\text{Y}}{\text{u}} \underbrace{\text{V}}_{\text{fm}}^{Y}(\textbf{t}) & o & \underset{\text{fm}}{\text{fm}}(\textbf{t}\textbf{t}) \\ & = & h & \underbrace{\text{V}}_{\text{o}}^{Y}(\textbf{t}) & \hat{O} & \underbrace{\text{U}}_{\text{fm}}(\textbf{t}) \, \textbf{j} \, \textbf{i} \textbf{i} \end{array}$$
 (19)

The evolution of the corresponding observable under the full H ubbard H am iltonian hO  $i_{(t)}$  w ill obey this sym –

metry to zeroth order in S. Typically, the resulting curve will coincide well with the corresponding Heisenberg curve. The sm aller  $J^2$  $^{2}$  j is chosen, the worse the e ective m odel will capture the actual dynam ics and the stronger deviations from the corresponding Heisenberg results will be. The specic form of the deviations, how ever, will depend on the choice of U, , and t. In particular they show no symmetry when switching between the antiferrom agnetic and the ferrom agnetic regim es ( ? U). To illustrate this further, several plots contain the two curves = 0 and =20 which have according to (10) the same e ective spin spin interaction strength J, except for the opposite sign (FM, AFM, respectively).

#### C. Num ericalm ethod and param eters

For the num erical simulation, a K rylov subspace variant [44, 45] of the time-dependent DM RG algorithm was used [27, 28, 46]. For the H ubbard m odel, the site basis was restricted to a maximum of two particles for each species. Insensitivity of observables to the chosen maximum number of bosons per site was a rm ed. We chose lattice sizes of L = 33 for the B ose-H ubbard m odel and L = 65 sites for the H eisenberg m odel. O dd num bers are useful here to have rejection symmetric states.

As a matter of fact, boundary e ects are much less problem atic here than in groundstate calculations, as the initial state is a product state and correlations between sites are generated inside a causal cone (the analogon of a light cone; see Section IV E, in particular Figs. 10 and 12). So as long as measurements are done in the middle of the system, outside of the causal cones starting from the boundary sites, results are except for exponentially sm all contributions identical to those of an in nite system (therm odynam ic lim it).

In the tim e evolution, the absolute di erence per physical tim e unit between exactly evolved state and the state evolved via DM RG jj  $_{dt}^{\text{exact}}$   $_{dt}^{\text{DM RG}}$  jj-dtN was bounded from above by " = 10<sup>4</sup> to " = 10<sup>6</sup> and the time step chosen appropriately between dt = 0:1 and 0:01. The errors were determ ined in a rigorous fashion, by calculating the exact value of jjk + 1i H kij, where ki are the K rylov vectors. For all calculated observables, convergence in the error bound and dt was checked. The resulting number of basis states, used to represent the tim e-evolved state, was . 3000.

### D. Site m agnetization

Figures 4{6 show the evolution of the site m agnetization  $m_x = h \hat{S}_x^z i$  in the Heisenberg model and the corresponding quantity  $m_x = hn_{\pi x}$   $n_{\#x}i_{\sim}=2 (= h\hat{S}_x^2 i + 0 (\hat{S}^2))$ according to Section IV A) for the full Hubbard Ham iltonian. For the latter, times were rescaled by the coupling constant J, (10), of the corresponding e ective spin model. Site x was chosen to be in the middle of the system in order to avoid nite size e ects (cf. Section IV C). For the Heisenberg model (in the therm odynam ic lim it), the site m agnetization obeys for sym m etry reasons  $m_{x+1} =$  $m_x$ . Analogously, due to invariance under translations by an even num ber of sites and particle num ber conservation, one has for the H ubbard m odel (again in the therm odynam ic lim it) hn  $_x + n_{x+1}i_{z} = 18_t$ and hence  $m_{x+1} =$  $m_x$ , and  $hn_{x+1} + n_{x+1}i_{z} =$  $hn_{x} + n_{xi}$  for all times. As discussed in Sec-2 tion IV C, deviations of our num erical results from the therm odynam ic lim it are negligible, although the sim ulations are carried out with nite lattice sizes.

The larger  $jJ^2$  <sup>2</sup>j is (for xed t = 1), the better the curves for the full Hubbard Ham iltonian coincide with those of the Heisenberg model. This is consistent with Sec. III as the perturbative derivation of the electric model becomes exact in this limit. Note that the deviations between the measurements stem from two contributions here: (a) failure of preparing the correct  $H_1^{orig}$  state, i.e. applying the Schrie er-W ol transformation at t = 0, (b) failure of measuring  $\hat{S}_x^z$  instead of e  $\frac{i\hat{S}}{S_x^z}e^{i\hat{S}} = \hat{S}_x^z$  is;  $\hat{S}_x^z$ ]+ O ( $\hat{S}^2$ ). The weight of those errors which are of order  $\hat{S}^2$  vanishes only far away from j j= U.

For the H eisenberg m odel, we observe relaxation of the site m agnetization from 1=2 to 0. The oscillations of this observable occur on the time scale 1=J. The relaxation is possible due to the continuous spectrum of the H eisenberg m odel (in the therm odynam ic lim it). Here, the convergence to a steady state is connected to a phase averaging e ect, as is typical for integrable system s. A n-alytically this can be seen in a time-dependent mean

eld approach; see Section V B, Fig. 18. For large  $J^2$ <sup>2</sup> jthe Hubbard dynam ics clearly follow the curves obtained with the Heisenberg model (second order processes); Fig. 4 and 5.0 n the shorter tim escale 1=t = 1 (J=t in the rescaled plots), corresponding to st order processes, sm all oscillations around the Heisenberg curves are visible. Their am plitude decreases with increasing JU  $^2$ <sup>2</sup> j. The perturbative treatment of the system, leading to the isotropic Heisenberg model, breaks down for jj U. In this case, the two boson species cannot be interpreted as spin up or down states anym ore and one has an appreciable am ount of double occupancies in the system as demonstrated in Fig. 6.

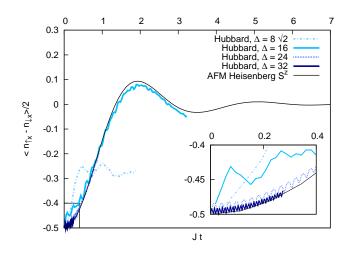


FIG.4: Evolution of the magnetization on a particular site x, starting from the N eel state and evolving with respect to the full H ubbard H am iltonian with U = 8 and > U, and the isotropic H eisenberg antiferrom agnet, respectively. The rst order processes occur on the time scale t = 1 (here 1=J due to the rescaling of the time axis, where time is given in units of the elective coupling J) and their am plitude decreases quickly with increasing  $\frac{1}{2}$ <sup>2</sup> j.

Finally, we want to compare those results to the dynam ics for isolated double wells as addressed experimentally in [25, 26]. Fig. 7 shows for this case the dynam ics of the site magnetization again for the Hubbard model at various > U and the corresponding antiferrom agnetic Heisenberg model. The decisive di erence is that no equilibration is possible in this case. This is due to the fact that the Ham iltonian has only a few discrete eigenvalues here, as opposed to a gapless continuous spectrum for the lattice systems in the therm odynam ic lim it. In the two-site Heisenberg model we have only two states in the basis of the S<sup>z</sup> = 0 H ilbert space. The two eigenstates have energy di erence J. The magnetization curve for the Heisenberg curve is hence just a cosine with frequency J and constant am plitude 1. The dynam ics of the

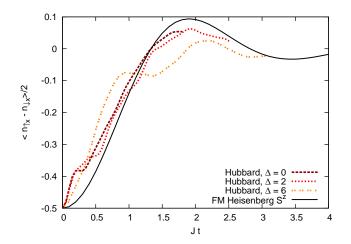


FIG. 5: Evolution of the magnetization on a particular site x, starting from the Neel state and evolving with respect to the full H ubbard H am iltonian with U = 8 and  $\ <$  U , and the isotropic Heisenberg ferrom agnet, respectively. The st order processes occur on the time scale t = 1. Here the contributions of the rst order processes cannot be made arbitrarily small as we are  $\lim ited by \int U^2$  $^{2}$  j U  $^{2}$  . The H eisenberg curve here is identical to the one of the antiferrom agnet in Fig. 4 due to symmetry, see Section IV B. The e ective, coupling J has the same modulus for = 0 and 2U. namely  $jJ j = 4t^2 = U$ , but opposite sign. The two curves show quite di erent behavior. There is no particular symmetry except the one for the second order physics as discussed in Section IV B.

corresponding two-site Hubbard model is determined by three (discrete) incommensurate frequencies. The magnetization is hence not completely periodic, but due to the relation to Heisenberg model, a frequency J is still dominating. No sign of relaxation is visible.

A sm entioned above, the di erences between Hubbard and Heisenberg dynamics stem from the fact that the two Schrie er-W ol transformations in (IV A) have been neglected. Fig. 7 shows in the lower panel the site magnetization for the case where both error sources (a) and (b) have been corrected. A lthough this should be hard to implement experimentally, it is unproblematic for our numerical analysis. We apply the Schrie er-W ol transformation (A14), correct up to O ( $\frac{t}{U}$ ), to the initial state before the Hubbard time evolution and its inverse before the measurement. As discussed in Section IV A, the remaining deviations from the Heisenberg curve are then only of order S<sup>4</sup>; Figs. 7 and 8.

# E. Correlation functions

The correlation functions in Figs.9{12 support on the one hand the results already obtained from the magnetization dynamics in Section IV D. On the other hand one also sees here explicitly that correlations spread out inside a causal cone (analogon of a light cone) de ned

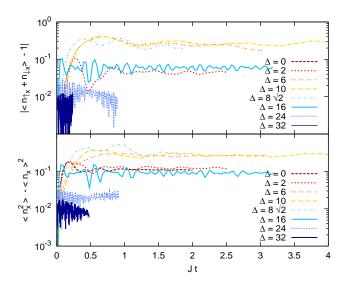


FIG.6: Evolution of the occupation number  $hn_{\ast x} + n_{\sharp x} i = 1$  (upper panel) and its variance  $hn_x^2 i = hn_x i^2$  (lower panel) on a particular site x, starting from the N eel state and evolving with respect to the full Hubbard H am iltonian with U = 8 and several . The two quantities should be exactly zero, if the analogy to the spin m odel was exact. The analogy breaks when  $jU^2 = 2j$  goes to zero. In the special case = 0, the system is (additionally to the invariance under translations by two sites) invariant under translation by one site plus interchange of particle species. Hence  $hn_{\ast x} + n_{\sharp x} i = 18_t$  for = 0.

by the maximum group velocity. The latter coincides for large  $J^2$  <sup>2</sup> jw ith the maximum group velocity 2J of the H eisenberg m odel. One also notes here that equilibration to a steady state occurs rst for small subsystems. This issue will be discussed in Section V.

# F. M om entum distribution and correlators

Experimental access to onsite magnetization or, correspondingly, the particle number dierence (spin imbalance") has already been demonstrated [25, 26]. However there is no direct access to the real-space correlators. As it turns out, the standard experimental observable for experiments with ultracold atoms, the momentum distribution  $h_k i = h_{"k} + n_{\#k} i$ , is to zeroth order in  $\hat{S}$  constant in time. It measures to this order simply the particle density which is in the limit of Heisenberg dynamics U very close to one.

$$n_{k} = \frac{1}{N} \frac{X}{i} + \frac{1}{N} \frac{X}{i^{i_{j}}} e^{ik} (r r_{j}) a^{y}{}_{i_{j}} a_{j}$$
(20)

It followswith (17)

$$hn_k i_{\sim} = hn_k i + O(\hat{S}^2) = 1 + O(\hat{S}^2)$$
: (21)

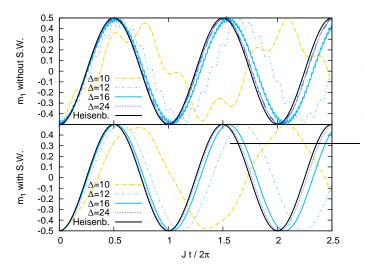


FIG. 7: Evolution of the magnetization  $(\hat{m}_1 := (n_{*1} n_{\#1})=2)$  on one site of an isolated double well, starting from the Neel state and evolving with respect to the full two-site Hubbard Hamiltonian with U = 8 and = 10;16;24;32, and the isotropic Heisenberg antiferrom agnet, respectively. Contrary to the case of an in nite lattice, the magnetization does not relax here. The upper panel shows  $h\hat{\pi}_{11}$ .  $h \neq \hat{H}^{t=i^{-}}\hat{\pi}_{1}e^{i\hat{f}t=i^{-}}ji$ . In the lower panel shows  $h \neq \hat{I}^{t=i^{-}}e^{-i\hat{f}}\hat{\pi}_{1}e^{i\hat{f}t=i^{-}}e^{-i\hat{f}}ji$ , i.e. there the Schrie er-W ol transformation was accounted for ( $\hat{S}$  correct to 0 ( $\frac{t}{U}$ )). As discussed in Section IV A, the stretching in the curves w.r.t. time results from terms of order  $J^2$  in the e ective Hamiltonian. They originate from fourth-order hopping processes.

Hence one needs to go beyond the measurement of the momentum distribution. By analysis of shot-noise of absorption images taken by time-of- ight measurements, one obtains momentum -space particle density correlation functions [47, 48]. Experimentally available are  $\ln_k n_{k^0}i$  and  $\ln_k n_{k^0}i = 0$   $\ln_k n_{k^0}i$  and hence also

In  $k n k^{\circ}i$ . In the following, we will again use the approximation  $h\hat{O}i_{\sim} = h\hat{O}i + O(\hat{S}^2)' h\hat{O}i$ .

$$\ln_{k} n_{0k} = \frac{1}{N^{2}} \sum_{ij,nm}^{K} e^{ik (r_{j})} e^{ik^{0} (r_{i} - r_{n})}$$

$$ha^{Y}_{i} a_{j} a^{Y}_{0m} a_{0n} i_{n}$$
(22)

Those give information about long-range spin correlations.

$$ha_{\mathbf{n}_{i}a_{\mathbf{n}_{j}}a_{\mathbf{n}_{m}}a_{\mathbf{n}_{n}}i_{\mathbf{n}_{n}}'' h_{ij m n}n_{\mathbf{n}_{i}n_{\mathbf{m}_{m}}} + (1 _{ij})_{in jm} a_{\mathbf{n}_{i}a_{\mathbf{n}_{j}}a_{\mathbf{n}_{j}}a_{\mathbf{n}_{j}}a_{\mathbf{n}_{i}}i = h_{ij m n} (\frac{1}{2} + \hat{S}_{i}^{z}) (\frac{1}{2} + \hat{S}_{m}^{z}) + (1 _{ij})_{in jm} (\frac{1}{2} + \hat{S}_{i}^{z}) (\frac{3}{2} + \hat{S}_{j}^{z})i$$

$$(23)$$

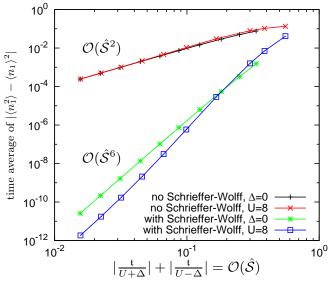


FIG.8: T in e average of the particle num ber variance on one site of an isolated double well  $(n_1 \quad n_{*1} + n_{*1})$ , evolving with respect to the full two-site H ubbard H am iltonian with several  $(J = 4t^2 U = (U^2))$ <sup>2</sup>)). The variance should be U and exactly zero, if the analogy to the spin m odel was exact as we would have exactly one particle per site then. As discussed in Section IV A, the error is of O  $(\hat{S}^2)$ , if the Schrie er-W ol transform ation is neglected completely, (17), and of  $(\hat{S}^4)$ , if its rst order approximation (A14) is used. In the special case of the isolated double well, the second order term s in  $\hat{s}$  vanish (because  $\hat{H}_{t}^{0}$  0 here, see (A 6)). Hence, we actually observe O  $(\hat{S}^6)$  instead of O  $(\hat{S}^4)$ . The quantity on the x-axis quanti es  $O(\hat{S})$ . For each curve, either or U was kept constant and the other parameter varied. Com pare also to Figs. 4 and 6.

for the observable hn<sub>"k</sub>n<sub>"k</sub>oi and

$$P \qquad ha^{y}{}_{i}a_{j}a^{y}{}_{p}ma_{n}i_{n}$$

$$' h_{ijmn} n_{i}n_{m}$$

$$+ (1 \qquad i_{j})_{injm} a^{y}{}_{i}a_{j}a^{y}{}_{j}a_{i}i$$

$$= h_{ijmn}(\frac{1}{2} \qquad \hat{S}_{i}^{z}\hat{S}_{m}^{z})$$

$$+ (1 \qquad i_{j})_{injm} 2(\hat{S}_{i}^{x}\hat{S}_{m}^{x} + \hat{S}_{i}^{y}\hat{S}_{m}^{y})i \qquad (24)$$

for the observable  $\ln_k n_{k^0}$ i. This also re ects the fact that to zeroth order of  $\hat{S}$ , there are no double occupancies with respect to the original basis. How ever, there is an adm ixture of them, contributing in second order of  $\hat{S}$ ,  $\ln_{"i}n_{\#i}i_{\sim} = 0$  ( $\hat{S}^2$ ). Inserting (23) and (24) to (22) yields

(26)

and X

hn kn k°i~  

$$\frac{1}{2} \frac{1}{N} + 2h\hat{S}_{k}^{x}\hat{S}_{k}^{x} + \hat{S}_{k}^{y}\hat{S}_{k}^{y}$$
 i

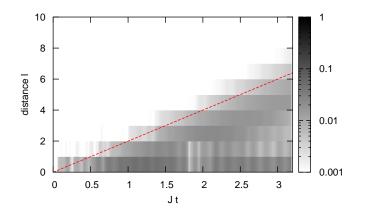


FIG. 9: Evolution of the analogon  $\frac{1}{4}h(n_{*x} \quad n_{\#x})(n_{*x+}, n_{\#x+})i_{*} \quad \frac{1}{4}hn_{*x} \quad n_{\#x}i_{*}hn_{*x+}, n_{\#x+}i_{*}$  of the magnetization-magnetization function, starting from the Neel state and evolving with respect to the full Hubbard Ham iltonian with U = 8 and = 16. The plot shows the absolute value of the correlator in logarithm ic scaling. The line denotes the maximum group velocity 2J of the Heisenberg model.

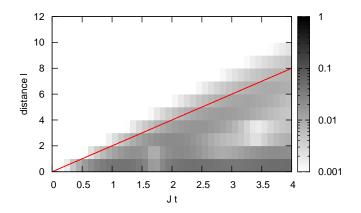


FIG.10: Evolution of the magnetization-magnetization correlation function  $hS_x^2 S_{x+}^2$ , i  $hS_x^2$  i  $hS_{x+}^2$ , i, starting from the N eel state and evolving with respect to the isotropic H eisenberg antiferrom agnet. The plot shows the absolute value of the correlator in logarithm ic scaling. The line denotes the maximum group velocity 2J of the H eisenberg model.

where k k  $k^0$ ,  $\hat{S}_q = \frac{1}{N}^P_i e^{iq} \hat{Y}_i$ ,  $\hat{S} = \frac{1}{N}^P_i \hat{S}_i$ , and  $\hat{S}^z j$  (t) i = 0 were used.

A numerical comparison of the evolution of the momentum space spin-spin (density-density) correlator for the Heisenberg and the Hubbard models is given in Figs. 13-15. To achieve such a good agreement, two corrections were necessary that are described in more detail in Appendix B. First of all one needs to correct for nite size e ects. Secondly, single particle G reen's functions  $h_i^y a_j i$  enter which are trivial when evolving with the Heisenberg model ( $h_i^y a_j i = _{ij} n_{*i}(t)$ ), but have contributions of O (S<sup>2</sup>), when evolving with the Hubbard Ham iltonian. In the comparison of both evolutions, they can hence be understood as a major carrier of distur-

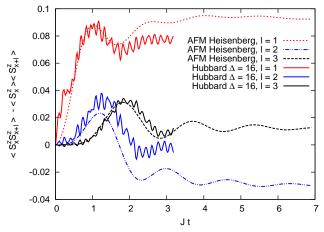


FIG. 11: Evolution of short range magnetizationmagnetization correlation function (distances = 1;2;3), starting from the N eel state and evolving with respect to the full H ubbard H am iltonian with U = 8 and = 16 and the isotropic H eisenberg antiferrom agnet, respectively. W ith increasing time, deviations between H eisenberg and H ubbard dynamics become more pronounced than for the magnetization in Fig. 4. H ow ever, in both cases tendency tow ard equilibration to a steady state is visible.

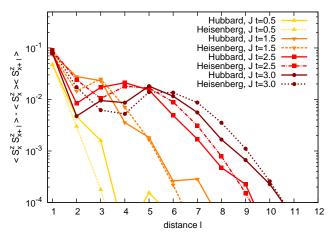


FIG. 12: Evolution of the magnetization-magnetization correlation function, starting from the Neel state and evolving with respect to the full Hubbard Ham iltonian with U = 8 and = 16 and the isotropic Heisenberg antiferrom agnet, respectively. See also Fig. 11.

bance, re ecting rst order processes in the Hubbard m odel. To achieve com parability it would be desirable to rem ove contributions from  $h_i^y a_j i$  com pletely. This would be possible for our num erical analysis. In a corresponding experiment how ever, the quantities are not available. Hence we con ned ourselves to rem oving only the contributions from nearest neighbor correlators  $h_i^y a_{i-1}^i$ . As Figures 13-15 dem onstrate that this is already su cient and Fig.16 that it is necessary. The experimental observation of the nearest-neighbor correlators is within reach

[49].

The specic form of the momentum -space correlation function can be understood with the causal cone behavior of the corresponding real-space correlators discussed in Section IV E. At the beginning of time evolution, correlations for small distances build up (e.g. due to the spin ip terms  $\hat{S}_i^+ \hat{S}_{i-1}$  in the Heisenberg model). This corresponds in the momentum space representation to correlations for large k. As the correlations spread out in real-space, correlations for smaller momenta k build up.

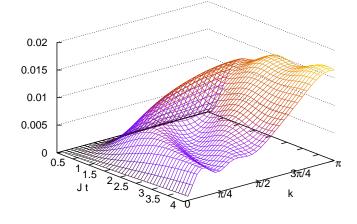


FIG. 13: Evolution of the m om entum -space spin-spin correlator  $h\hat{S}^{z}_{\ k}\hat{S}^{z}_{\ k}$  i for the H eisenberg antiferrom agnet. The correlator corresponds according to Eq. (25) to the densitydensity correlator in the H ubbard m odel and is available in experim ents with ultracold atoms [47]. The initial state (14) is uncorrelated. C orrelations build up on the time scale 1=J. F inite-size e ects have been corrected (see text).

## V. RELAXATION TO STEADY STATES

#### A. General features

C ontrary to the setup of isolated double wells, one observes for the many-particle dynamics in our setup a relaxation for local quantities. This may be seen as an indicator for convergence of the states of subsystem s with nite real-space extent to a steady state. Recently, the mechanism of how such a relaxation may occur was clari ed for (free) integrable system s [29]. Corresponding examples can also be found in [30{33]. The setup considered in this paper could be used to study experim entally such relaxation processes { in particular, the differences for the nonintegrable Bose-Hubbard model and the Bethe ansatz integrable Heisenberg model. Experim ental investigations would be very useful here, as the fast entanglem ent grow th during tim e evolution, Fig. 17, prohibits num erical access to long tim es and for Bethe ansatz integrable system s, analytical results are also relatively limited for such purposes.

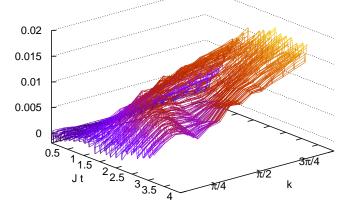


FIG.14: Evolution of the momentum space density-density correlator  $\frac{1}{N_k} \sum_k hn_{*k+k} n_{*k}i_{*}$  (m inus the trivial parts on the right hand side of Eq. (25)) in the Hubbard model with U = 8 and = 16. Except for quick oscillations on the time scale t = 1=t, the result rejects the evolution of the corresponding spin-spin correlator in the Heisenberg model, Fig.13. Finite-size e ects have been corrected and rst order hopping contributions entering through the nearest neighbor correlator hajaji- were removed (see text).

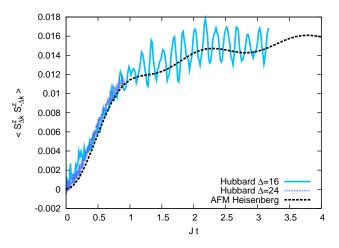
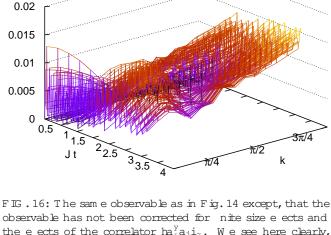


FIG.15: Evolution of the momentum space density-density correlator  $\frac{1}{N_k} \sum_k \ln_{"k+} n_{"k} i_{\sim}$  for  $k = (m \text{ inus the trivial parts on the right hand side of Eq.(25)) in the H ubbard m odel with U = 8 and = 16;24. The H ubbard results follow once m one the H eisenberg curves, except for some quick oscillations due to rst order hopping processes which die out for j jfar from U.$ 

Integrable m any-particle system s do not relax to the well known canonical, or \therm al", ensembles (a fact that was already observed experimentally e.g. in [51]). If they relax the steady state is due to the integrals of motion to a much more constrained ensemble [29, 30]. This could be detected experimentally by comparing the steady state correlation functions after time evolution to those obtained for the corresponding therm all ensemble. The temperature should be chosen such as to have the



observable has not been corrected for nite size e ects and the e ects of the correlator  $ha_i^y a_j i_a$ . We see here clearly, that those corrections of the raw data are important to achieve comparability to the corresponding H eisenberg result in Fig.13.

same energy in both states. For (free) integrable models, the relaxation occurs due to a phase averaging (\dephasing") e ect [29]. In Section V B, the relaxation in the Bethe ansatz integrable H eisenberg m odel is treated within a mean eld approximation. A lso in this case, relaxation is connected to a phase averaging e ect.

Nonintegrable system s are generally believed to relax to a therm all ensemble due to elective scattering processes. Recent num erical analysis of such system s [34{ 36] is not yet fully conclusive due to limitations on maximum observation times (density-matrix renormalizationgroup) or system size (exact diagonalization). A nalytical approaches are usually restricted to rather exotic models or limiting cases. See e.g. [37, 38] for investigations by dynamical mean-eld theory (DMFT).

In our setup, the nonintegrable two-species Bose-Hubbard model could be tuned so close to the Heisenberg regime (large  $jJ^2$  <sup>2</sup>) that them alization occurs very slow ly. One might hence observe rst a relaxation to a nontherm al (alm ost) steady state due to the integrable Heisenberg dynamics, which would then be followed by slower therm alization due to the remaining nonintegrable rst order processes of the full Bose-Hubbard Ham iltonian.

# B. Relaxation for the Heisenberg magnet in mean eld approximation

In this section, we investigate analytically the relaxation of the H eisenberg m agnet with the initial state being the N eel state (14). In particular we will derive that the (staggered) m agnetization decays as  $1=t^{3=2}$  due to a phase averaging e ect.

The model is Bethe ansatz integrable [39, 40]. How ever, it is in general not possible to solve the equations of

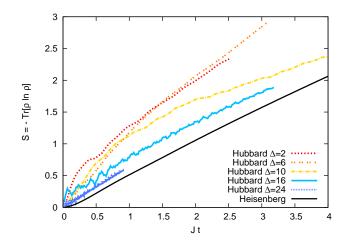


FIG. 17: For the initial state (14), evolution of the entanglement entropy with respect to a partition of the system into left and right half. The growth is roughly linear in time (com pare e.g. to [50]) resulting in an exponential increase in the computation time required for the simulation. The more im portant st order processes are, the faster the entanglem ent entropy increases. The tuning from the Heisenberg model  $(1)^2$ <sup>2</sup>j! 1), where no rst order processes occur, to the regime jj U = 8 can be understood as a smooth increase in the num ber of relevant degrees of freedom, resulting in a stronger entanglem ent growth. The entanglem ent entropies for the Heisenberg ferro- and antiferrom agnet are identical, because the corresponding density matrices are in the  $f\hat{S}_{i}^{z}g$ -eigenbasis simply related by complex conjugation; cf. Section IV B.

m otion for arbitrary initial states. W ith appreciable numerical e ort this has been achieved recently (only) for the initial state being the groundstate plus a one-particle excitation [52]. To investigate the dynam ics nevertheless, we hence employ a mean eld approximation for the  $\hat{S}_i^z \hat{S}_{i+1}^z$  term.

$$\hat{H} = {P \atop i} \frac{1}{2} (\hat{S}_{i}^{+} \hat{S}_{i+1} + \hat{S}_{i} \hat{S}_{i+1}^{+}) + \hat{S}_{i}^{z} \hat{S}_{i+1}^{z} ! {P \atop i} \frac{1}{2} (\hat{S}_{i}^{+} \hat{S}_{i+1} + \hat{S}_{i} \hat{S}_{i+1}^{+}) + \hat{S}_{i}^{z} \hat{S}_{i+1}^{z} ! (t) \hat{S}_{i}^{z}$$
(27)

where the order parameter is the staggered magnetization

$$\frac{1}{N} P_{x} (1)^{k} h \hat{S}_{x}^{z} i = \frac{1}{N} P_{x} (1)^{k} h n_{x} \frac{1}{2} i;$$
 (28)

A fler a Fourier and a Jordan-W igner transform ation [53, 54] with  $c_i \coloneqq (1\sum_{n=1}^{i-1} (\hat{s}_n^z + \frac{1}{2}) \hat{s}_i$  and  $\hat{s}_i^z = c_i^y c_i - \frac{1}{2}$ , the mean eld H am iltonian and the staggered m agnetization read with  $\mathbf{"}_k \coloneqq \cos k$ 

$$\hat{H}(t) = (\mathbf{v}_{k} c_{k}^{y} c_{k} 2 (t) c_{k+}^{y} c_{k}); \quad (29)$$

(t) = 
$$\frac{1}{N} = \frac{1}{\frac{1}{2} + \frac{x}{2}} = 2 < hc_k^y c_{k+}$$
 i: (30)

The initial state is the Neel state (14) and reads in the

ferm ionic operators for t = 0 with  $u_k(0) = v_k(0) = 1 = \frac{p}{2}$ 

$$j (t)i = (u_k (t)C_k^y + v_k (t)C_{k+}^y) ji: (31)$$

So each mode  $q_k$  is in the initial state only correlated with mode  $q_{k+}$ . As the mean eld H am iltonian (29) couples for every k also just those two modes, the state remains in the form (31) for all times. With  $i \sim (\theta_t q_k (t)) = [q_k; \hat{H}(t)]$  one obtains the equations of motion (~ = 1)

$$i \theta_t u_k(t) = "_k \mu(t) 2 (t) \kappa (32a)$$
  
 $i \theta_t v_k(t) = "_k \kappa (t) 2 (t) \mu(t);$  (32b)

a system of N coupled nonlinear di erential equations.

Those can be integrated numerically, yielding for the staggered magnetization (t) a damped oscillation decaying as  $1=t^{3=2}$ . Fig. 18 compares (t) from the mean eld analysis to the corresponding DMRG result (Fig. 4) and show s good qualitative agreement.

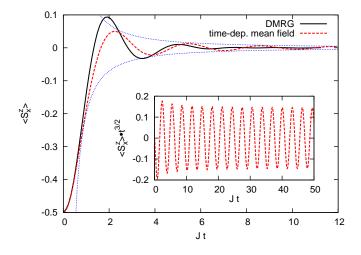


FIG.18: Evolution of the magnetization on a particular site x, starting from the N eel state and evolving with respect to the isotropic H eisenberg H am iltonian, once with D M RG and once in the mean eld approximation. The (staggered) magnetization shows a  $1=t^{3-2}$  decay (blue). In the mean eld approach one sees that local relaxation is connected to a phase averaging e ect as is typical for integrable models [29]; see text.

As demonstrated in [55], where the same equations of motion were obtained for the evolution of a system of spinless ferm ions, Eq. (32) is equivalent to the equations of motion of the classical H am iltonian

$$H_{S} = \sum_{k<}^{X} 2^{\mathbf{u}}_{k} S_{k}^{z} + \frac{2}{N} \sum_{k;k^{0}}^{X} (S_{k}^{x} S_{k^{0}}^{x} + S_{k}^{y} S_{k^{0}}^{y})$$
(33)

with the Anderson pseudospin variables  $S_k^+ = v_k u_k$ ,  $S_k^z = \frac{1}{2} (jv_k j^2 - j_k j^2)$  for  $\frac{1}{2} - k < \frac{1}{2}$  and  $S_{k+}^x = S_k^x$ ,  $S_{k+}^{y_{12}} = S_k^{y_{12}}$ , [55, 56]. This Ham iltonian occurred in the mean eld analysis of quenches in ferm ionic condensates; see e.g. [57[60]. From this, it is known that (33) and hence (32) are integrable [59] due to the N =2 integrals of m otion  $L_k^2$ ,

$$L_{k} = e_{z} + 2 \frac{X}{k_{e} k^{0}} \frac{S_{k^{0}}}{\mathbf{r}_{k}}; \quad e_{t} L_{k}^{2} = 0:$$
 (34)

O ne can now argue that the x and y components of the vectors  $L_k$  will vanish for large times, as done in [55]. From this one can determ ine the (nonthermal) steady state, by equating  $(L_k^z (t ! 1))^2$  with  $L_k^2 (t = 0)$ . The result is  $\lim_{t ! 1} S_k^z (t) = \frac{1}{2} \cos k$ . With  $S_k^z = \frac{1}{2} (jy_k j^2 - ju_k j^2)$  and  $jy_k j^2 + ju_k j^2 = 18_t$ , it follows that

$$\lim_{l \to 1} j_{\mu_k}(t) j = \frac{p}{1} \frac{p}{\cos k} = \frac{p}{2}; \quad (35)$$

$$\lim_{t! \ 1} \ y_k(t) = \frac{p}{1 + \cos k} = \frac{p}{2}$$
(36)

W ith the know ledge of the steady state, the  $1=t^{3=2}$  decay of the magnetization can now be derived.

t

To this purpose let us rst recall the general dephasing scenario for d-dimensional (free) integrable models. In [29] it was demonstrated that local observables G(t)(i.e. correlators) lead in general to expressions of the form

$$G(t) = G_0 + {}^{R} d^{d}k e^{i'(k)t} f(k);$$
(37)

where the am plitude f(k) is determined by the chosen observable, the initial state, and the eigenbasis of the H am iltonian. The phase function '(k) is determined by the spectrum of the H am iltonian. Now, the quantity G(t) relaxes to G<sub>0</sub> for large times if the phase function varies quickly enough in regions of the k space where the am – plitude f(k) is nonzero. W hether and how quickly an observable relaxes is in particular determined by contributions from points where '(k) is stationary or f(k) diverges. For the paradigm atic scenario of '(k) '\_0+ j\_k j', f(k) 1=k<sup>m</sup> near a stationary point  $k_0 = 0$ , the integral in (37) behaves as

$$e^{i'_{0}t} d^{d}k \frac{1}{j_{k}j^{m}} e^{ijkj^{t}} dq \frac{1}{q} e^{iqt}; \quad = \frac{m+d}{q} (38)$$

Hence the time-dependent contribution to G (t), for t ! 1, does not vanish if 1, vanishes as 1=t if 0 < < 1, and at least as 1=t if < 0, [75].

Now we come back to the staggered magnetization. Expressed in the variables u and v, it reads after going to the therm odynam ic lim it

$$(t) = dk < (u_k v_k) = dk < (e^{i' (k)t} f(k;t)): (39)$$

This is, except for the additional time dependence of the amplitude function f (k;t), an integral of the form (37). Presuming that vanishes for long times, it follows from the equations of motion (32) that for large t, the phases of  $u_k$  and  $v_k$  are roughly  $"_k$  t and hence '(k)  $"_k$   $"_{k+} = 2\cos k$ , which is stationary (with ' = 2) at k = 0; cf. Fig. 19. For nite times, the amplitudes of  $u_k$  and  $v_k$  are nite as  $ju_k j^2 = hn_k i$  and  $jy_k \hat{j}^2 = hn_{k+}$  i = 1  $hn_k$ i. Hence m = 0 for k = 0 which is also con m ed num erically in Fig. 19. The dephasing of the staggered m agnetization (39) is determined by the stationary point k = 0 of '. W ith d = 1, m = 0, and ' = 2 we have  $= \frac{m + \cdot d}{2} = \frac{1}{2}$ . The phase averaging accounts hence for a factor of  $1=t^1 = 1=t^{1=2}$  for the decay of the staggered m agnetization. Linearizing the equations of motion around the steady state we md that  $ju_0v_0j$  (f (k;t) around k = 0) decays as 1=t and further that only a vicinity jkj. 1=t of k = 0 is contributing to (the leading order of) the integral (39). Taking all this together, we infer the  $1=t^{3=2}$  decay of the staggered m agnetization.

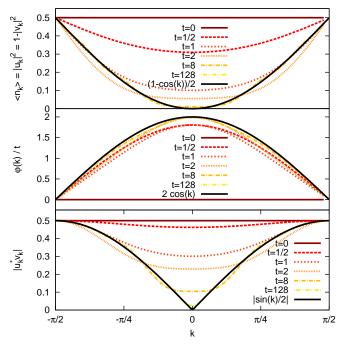


FIG.19: Evolution of the occupation number  $h_k i = 1$   $h_{k+}$  i, phase '(k) = arg( $u_k$  (t) $v_k$  (t)) arg( $u_{-2}$  (t) $v_{-2}$  (t)) of the wavefunction, and  $ju_k v_k$  j for each pair of modes  $c_k \rho c_{k+}$ . The initial state, the Neel state with  $u_k = v_k = 1 = 2$ , is evolved with the mean eld approximation of the isotropic H eisenberg H am iltonian (29). Except for the lowest panel, the curves for t = 128 coincide (within resolution of the plots) with the limiting curves for t ! 1 which are  $\frac{1 \cos k}{2}$ , 2 cosk, and jsin k  $\frac{1}{2}$ , respectively.

## VI. VALIDITY OF THE EFFECTIVE SPIN MODEL

O ne may be wondering why the restriction to the single-occupancy space  $H_1$ , (8), is justi ed (if the initial state of the system is in  $H_1$  and we evolve with the e ective H am iltonian), although the coupling to the rest of the H ilbert space has the same estrength as the coupling for dynam ics inside the subspace  $H_1$  and although parts of the rest of the H ilbert space overlap energetically with  $H_1$ . There could be considerable transition rates out of

the subspace with (predom inantly) one particle per site, rendering a description or comparison with dynamics of the elective model derived for that subspace useless. We will assess here that this is not the case (for the large-U lim it).

First of all, the num erical results of Section IV showed  $^{2}$ ; the Hubbard curves follow that for large  $U^2$ quite precisely the H eisenberg curves, indicating very little transitions to other subspaces. One can also give a som ew hat handw aving but rather suggestive argum ent. Wewill show in the following that transition matrix elem ents leading out of H $_1$  occur predom inantly to states with energy dierence U , and dim inish in the large-U lim it. Those yield therefore nite small transition am plitudes. In higher orders of the perturbation theory, there are also transitions to states with energy U ,which will lead to a sm all (controllable) transition rate out of H<sub>1</sub>.

In the full e ective H am iltonian (A16), we regard the term  $\hat{V} = i[\hat{S};\hat{H}_t^0]$  that generates or destroys double occupancies, i.e. generates transitions between subspace M<sup>n</sup> with n doubly occupied sites as a perturbation.

$$\hat{\mathbf{H}}_{e}^{\text{full}} = \hat{\mathbf{H}}_{e}^{0} + \hat{\mathbf{V}}$$
(40)

The subspaces M<sup>n</sup> separate (energetically) further into M<sup>n</sup><sub>m</sub> m with m doubly occupied and empty sites on sublattice A (n m doubly occupied and n empty sites on sublattice B); i.e. H<sub>1</sub> M<sup>0</sup><sub>0,0</sub>. Fig. 20 shows the m any-particle spectrum of the e ective H am iltonian  $\hat{H}_{e}^{0}$  for the subspaces M<sup>0</sup> and M<sup>1</sup> as obtained from exact diagonalization in the S<sup>z</sup> = 0 sector for N = 8 sites.

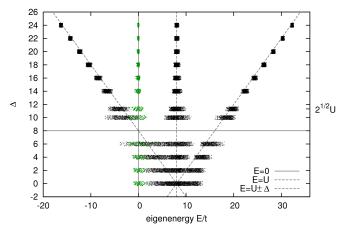


FIG.20: The many-particle spectrum of the e ective H am iltonian  $\hat{H_e^0}$  for the subspaces M  $_p^0$  (green) and M  $^1$  (black) with U = 8 and = 2;4;6;8;10; 2U;14;16;::: as obtained from exact diagonalization in the S  $^z$  = 0 sector for N = 8 sites (dim M  $^0$  = 70, dim M  $^1$  = 2800). Each dot corresponds to an eigenenergy. For the plot, sm all random num bers were added to the values to give a rough in pression of the density of states. The subspace M  $^1$  is separated energetically into M  $_{0;0}^1$  [ M  $_{0;1}^1$  around E = U and M  $_{1;1}^1$ , M  $_{1;0}^1$  around E = U .

The single (quasi-)particle excitations in these subspaces have energies of order O (J;t) { spinwaves and hopping of doubly occupied and empty sites. However, the subspaces overlap energetically (in the therm odynamic limit) as, in a qualitative picture, one can have

N quasi-particle excitations resulting in the width N jJj U of the spectrum for each subspace. Speci cally for M <sup>0</sup>, the lower and upper bounds on the spectrum are determ ined by the ground state energies of the ferrom agnetic and the antiferrom agnetic H eisenberg m odels. Those are in the therm odynam ic lim it E fm =  $\frac{1}{4}$ JN and

 $E_{afm} = (\ln 2 \quad \frac{1}{4})JN$ , [39, 61].

If we act on a state j i 2 M <sup>0</sup> of energy E with the operator  $\hat{V} = i[\hat{S};\hat{H}_{t}^{0}]$  (cf. Appendix A), rstly,  $\hat{S}$  generates a double occupancy and an empty site; j<sub>i</sub>; i+1i7 j<sub>i</sub> i+1;0i on two neighboring sites i and i+1. Secondly, a corresponding hopping term from  $\hat{H}_{t}^{0}$  acts on i (or i+1) and i 1 (or i+2) such that e.g. j<sub>i</sub> 1; i+1;0i 7 j<sub>i</sub> i+1;0i or j<sub>i</sub> i+1;0; i+2i7 j<sub>i</sub> i+1; i+2;0i. Hence both, the doubly occupied and the empty site are on the same sublattice A or B and the resulting state  $\hat{V}$  j i 2 M  $\frac{1}{0:0}$  [M  $\frac{1}{0:1}$  has energy E E + U; see Fig. 21.

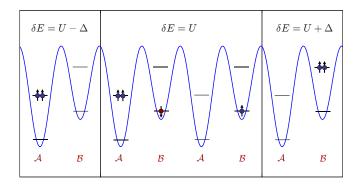


FIG.21: The subspace M<sup>1</sup>, with exactly one doubly occupied and one empty site separates energetically into three di erent subbands M<sup>1</sup><sub>1,1</sub>, M<sup>1</sup><sub>0,0</sub> [M<sup>1</sup><sub>0,1</sub>, and M<sup>1</sup><sub>1,0</sub>. The operator  $\hat{V} = i[\hat{S}; \hat{H}_{t}^{0}]$  m aps states from M<sup>0</sup> to states from M<sup>1</sup><sub>0,0</sub> [M<sup>1</sup><sub>0,1</sub> that di er in energy by U (see text).

Let us consider transitions from M<sup>0</sup> to M<sup>1</sup>. For any initial eigenstate jii 2 M<sup>0</sup> the transition amplitude, to a state jfi 2 M<sup>1</sup> is in the Born approximation given by

$$c_{f}(T) = -\frac{i^{Z}}{c_{t_{0}}}^{T} dth f \hat{y} jie^{i!_{fit}} = O(\frac{t^{2}}{U} - \frac{1}{U}):$$
 (41)

This estimate of a small (oscillating) transition amplitude follows from the consideration that nonvanishing transition elements exist only for states with energy di erences  $\sim !_{fi} = 0$  (U). We have pointed out that the subspaces M<sup>0</sup> and M<sup>1</sup> ultimately overlap energetically. However, states jfi and jii with comparable energy will have a vanishing transition matrix element: As argued above, the operator  $\hat{V}$  generates states from M<sup>1</sup> and causes a change of U in energy. Besides this it can create or destroy in a qualitative picture only a small number of quasi-particle excitations as it is a product of only four ladder operators. This will change the energy only by a small am ount of O (J;t). So ~!<sub>fi</sub> will indeed be of order O (U) for all nonvanishing transition am plitudes hf  $j\hat{\gamma}$  ji.

To illustrate this, Figs. 22 and 23 show the transition m atrix elements hf  $j\hat{J}$  jii between eigenstates of the e ective H am iltonian  $\hat{H}_e^0$  for the subspaces M  $^0$  and M  $^1$  as obtained from exact diagonalization in the S  $^z$  = 0 sector for N = 8 sites.

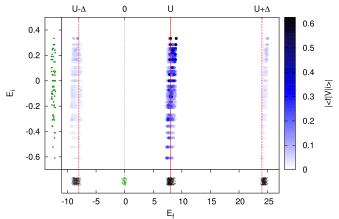


FIG. 22: Transition matrix elements hf  $j\hat{V}$  jii between eigenstates of the e ective H am iltonian  $\hat{H}_e^0$  for the subspaces M<sup>0</sup> and M<sup>1</sup> with U = 8 and = 16 as obtained from exact diagonalization in the S<sup>z</sup> = 0 sector for N = 8 sites. Each dot corresponds to a nonzero transition matrix element. The narrow panels to the left and bottom show the corresponding eigenenergies. Nonvanishing matrix elements exist only for states with energy di erence of O (U).

Sm allm atrix elements to states with energy di erence U remain. For unfortunate choice of U and one may hence encounter nonvanishing transitions to states in M <sup>n>0</sup> with ~!<sub>fi</sub> 0. Consider e.g. = 2U. In this case, two actions of the operator  $\hat{V}$  may end up in a state jfi with comparable energy (U + (U ) = 0) and hence to a (nite but sm all) transition rate out of M <sup>0</sup>. By appropriate choice of the ratio U = , one can achieve that the e ect occurs only in higher orders  $\hat{V}$ , resulting in a sm all transition rate. Further, the transition matrix elements itself can be made sm all by going to the large-U lim it (7).

# VII. PREPARATION OF THE ANTOFERROMAGNETIC GROUNDSTATE BY AD IABATIC EVOLUTION

In the Sections IV and V Iwe have given argum ents and gathered num erical support for the fact that transition rates from the single-occupancy subspace  $H_1^{orig}$ , (11), to the rest of the H ilbert space can be m ade sm all for time evolution with the H ubbard H am iltonian. If this can

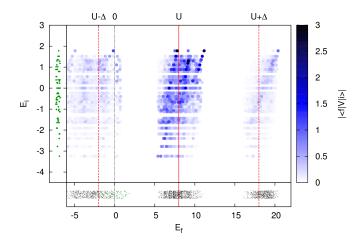


FIG. 23: Transition m atrix elements hf  $\oint 2$  jii between eigenstates of the e ective H am iltonian  $H_e^0$  for the subspaces M<sup>0</sup> and M<sup>1</sup> with U = 8 and = 10 as obtained from exact diagonalization in the S<sup>z</sup> = 0 sector for N = 8 sites. Still nonvanishing m atrix elements exist only for states with energy di erence of O (U). But as is closer to U here, the m atrix elements are larger in am plitude, (41), and the spectral subbands are broader due to a larger e ective coupling J.

also be realized experim entally for su ciently long times, it would be possible to prepare for example the ground state of the antiferrom agnetic H eisenberg m odel by adiabatically switching on the coupling  $t^0$  between initially isolated double wells, F ig. 1, i.e. switching from  $t^0 = 0$ to  $t^0 = t$ , while t is kept constant. As demonstrated in [25, 26] for the initial situation of isolated double wells, the groundstate of the single occupancy subspace (8) can be prepared experimentally.

For the adiabatic approximation [62, 63] to be applicable, the system needs to be gapped on the whole path in the space of system parameters except for the end point, where the gap has to close abruptly enough. As argued in Section V I, transitions to other subspaces with (quasiparticle) double occupancies can be neglected for a certain period of time T that can be made very large. So we only need to worry about transitions from the  $H_1^{orrig}$ groundstates to excited states inside the subspace, i.e. we need to derive conditions on the dependence of the corresponding energy gap on the hopping  $t^0$  between initially isolated double wells such that  $t^0 = t$  can be reached adiabatically in a nite amount of time < T.

The quantitative condition for adiabaticity is generally stated as

$$\frac{hE_{0}(t)\frac{dH}{dt}E_{n}(t)i}{E_{0}(t)E_{n}(t)} = 1 \quad 8_{t2\ [0;\ ];n\in 0}; \quad (42)$$

where  $E_n$  (t) i label the energy eigenstates and  $E_0$  (0) i is the initial state. Recently, substantial problem s were

pointed out [64, 65] and two more conditions added [66]

$$\int_{0}^{Z} dt \frac{d}{dt} \frac{hE_{0}(t) \frac{fdH}{fdt} E_{n}(t)i}{E_{0}(t) E_{n}(t)} \qquad 1; \qquad (43)$$

$$\overset{Z}{\underset{0}{\text{ dt}}} dt \frac{hE_{0}(t) \frac{dH}{dt} E_{n}(t)i}{E_{0}(t) E_{n}(t)} E_{n}(t) \frac{dH}{dt} E_{m}(t) \frac{dH}{dt} E_{m}(t) \frac{dH}{dt}$$
(44)

If we have one time-dependent system parameter p(t), namely the dimerization p = -, where

$$:= \frac{1}{1 + j^{0} = J^{j}} = \frac{1}{1 + j^{0} = J^{j}} = \frac{1}{1 + j^{0} = t^{2}_{J}};$$
(45)

and one part of the H am iltonian is linear in that param – eter (this is the case for the e ective H am iltonian and

! 0), the num erators of (42)-(44) are proportional to the sweeping speed v(t) := dp(t)=dt. The denom inator is the spectral gap  $E_g$ (t). Only points p() in parameter space where the gap vanishes are problem atic. If the gap vanishes as

$$E_{g}(t) / \dot{p}() p(t) j; > 0;$$
 (46)

v should (for t close to ) be reduced as cj tj A c- cording to (42),

$$1 \quad \frac{cj \quad tj}{E_g(t)} / \frac{j \quad tj}{j_0} \frac{tj}{ds \quad sj} / j \quad tj \quad (+1): (47)$$

Hence, only for < 1, i.e. for gaps that close abruptly enough, adiabaticity can be reached with  $\frac{1}{1}$ . The second condition, (43), is in this scenario ful lled automatically, the third, (44), im plies >  $\frac{1}{2}$  which is also true.

For  $J^0$  ' J, a situation which was exam ined intensively in the context of spin-Peierls systems, the model was not treated by Jordan-W igner transformation and subsequent bosonization [67]. The precise result for the excitation gap can be obtained by a mapping to the fourstate Potts model [68] or conformal eld theory [69] (see also [70]). The gap is given by

$$E_{g}() / \frac{2=3}{j \ln \frac{1}{2}=2} = 0 (2=3):$$
 (48)

That means we have a gap with = 2=3 < 1 and hence the gap can be closed in a nite amount of time with exponent = 2. This means that the dimerization has to be varied with speed v(t) = cj t<sup>2</sup>j, hence (t) =  $\frac{c}{2}$ j t<sup>3</sup>j. One needs thus the time  $= (2=c)^{1-3}$ . The smaller c is, the farther we are in the adiabatic regime but the longer we need for the preparation. An analysis of how small c is to be chosen to achieve a given accuracy of the prepared state could be carried out along the lines of R ef. [71].

Note that in [72], it was recently discussed within a mean-eld approach, how the antiferrom agnetic phase of the three-dimensional Ferm i-H ubbard model could be reached by adiabatic tuning of the lattice potential.

# VIII. CONCLUSION

We have studied a setup of two species of ultracold bosonic atom s in an optical superlattice, which realizes in a certain param eter regim e the Heisenberg ferro-and antiferrom agnet. The focus was in particular on time evolution of nonequilibrium states. Our num erical results and analytical considerations showed that the physics of Bose-Hubbard model in plem ented in the experim ent differs for certain parameter ranges considerably from the physics of the e ective H eisenberg m odels. N ote that this would also be true for alternative suggestions as in [19{ 23]. The spin states up and down can in general not be identi ed directly with a bosonic particle of one speci c species. The regime where the correspondence between the two models is good, in plies higher requirem ents on cooling and coherence (coherence time) in an experimental realization. The explicit form of the Schrie er-W ol transform ation was used to analyze the transition rates out of the magnetic subspace of the full Hilbert space.

In contrast to the accom plished experiments [25, 26] for isolated double-wells (led each with two particles), the setup of coupled double-wells discussed here allows for relaxation of the many-particle state. In the numerics we observed indications for (local) relaxation to steady states. For the H eisenberg model in a mean eld approximation, we explained how the relaxation is connected to a phase averaging e ect. This is typical for integrablem odels which have nontherm al steady states. Nonintegrable models are generally believed to therm alize due to e ective scattering e ects. Our setup can be tuned from the nonintegrable B ose-H ubbard model to the B ethe ansatz integrable H eisenberg model and could hence be used to study the di erences of the relaxation processes experimentally.

F inally we argued that the groundstate of the H eisenberg antiferrom agnet could be prepared by tuning an alternating hopping parameter of the superlattice adiabatically.

#### A cknow ledgm ents

We thank I. Bloch, H. Capellmann, A. Flesch, S. Folling, and A. Kolezhuk for discussions. This work was supported by the DFG.T.B. also acknow ledges nancial support by the Studienstiftung des Deutschen Volkes.

# APPENDIX A : DER IVATION OF THE EFFECTIVE MODEL BY SCHRIEFFER-WOLFF TRANSFORMATION

Here we derive the elective spin Ham iltonian (13) describing the physics of the two species Bose-Hubbard model (1) in the subspace  $H_1^{orig}$ , (11), where every site is occupied by exactly one quasi-particle. The spin-spin interaction is generated by second order hopping processes

of the particles. In the large-U limit, transitions from H $_1^{\rm orig}$  to bands with double-occupancies are energetically hindered. In particular, transitions from

$$H_1 = \text{spanf}_{n_1}; :::; n_N i; n_{*i} + n_{*i} = 1 8_i g$$
 (A1)

to the subspace with double-occupancies (and holes), H  $_{\rm 2}$ , can be treated perturbatively.

The Ham iltonian contains terms, linear in the hopping t, which couple H<sub>1</sub> to the subspace with doubleoccupancies. We are looking for a canonical transformation  $\hat{H}$  !  $\hat{H}_{e}^{full} \coloneqq e^{i\hat{S}}\hat{H}e^{-i\hat{S}}$  such that the singleoccupancy subspace H<sub>1</sub> of the resulting quasi-particles  $e^{i\hat{S}}a_{i}e^{-i\hat{S}}$  couples only in second order to double occupancies (H<sub>2</sub>).

The calculation can be done in analogy to the derivation of the K ondo lattice model [73] from the periodic Anderson model [12, 41, 74] or the t{J model [11] from the ferm ionic Hubbard model [2] and is modiled only by the asymmetry term  $_i$  and the nite intra-species repulsion (double occupancies j""i and j##i).

Let us rewrite the H am iltonian (1), restricted to the subspace H  $_1$  [H  $_2$ , in the form

$$\hat{H} = \hat{H}_0 + \hat{H}_t^0 + \hat{H}_t^+ + \hat{H}_t$$
; (A2)

$$\hat{H}_0 = \hat{H}_0 + \hat{H}_0$$
 (A.3)

$$\hat{H} = in; i$$
 (A 4)

$$\hat{H}_{U} = U \sum_{i=1}^{N} n_{i}n_{\#i} + \frac{U_{s}}{2} \sum_{i=1}^{N} n_{i}(n_{i} = 1)$$
(A5)

$$\hat{H}_{t}^{0} = t \begin{pmatrix} X \\ ij \end{pmatrix} (\hat{T}_{ij}^{0;} + \hat{T}_{ji}^{0;}); 2 \text{ fl}; 2g \quad (A 6)$$

$$\hat{H}_{t} = t (\hat{T}_{ij} + \hat{T}_{ji}); \qquad (A7)$$

where hiji runs over nearest neighbors (one index from each sublattice), H<sub>t</sub> increases/decreases the number of doubly occupied sites and H<sub>t</sub><sup>0</sup> leaves it unchanged; Fig.24.

$$\hat{\Gamma}_{ij}^{0;1} = n_{i;1} a_{i}^{Y} a_{j n_{j};1};$$
 (A8)

$$\hat{T}_{ij}^{0;2} = n_{i;2} a_{i}^{y} a_{j} n_{j;2}; \qquad (A9)$$

$$\hat{T}_{ij}^{+} = n_{i} a_{j}^{Y} a_{j} n_{i} a_{j}^{T}$$
 (A 10)

$$\hat{T}_{ij} = n_{i} a^{y} a_{j} n_{j} c^{2};$$
 (A 11)

where denotes the K ronecker delta and in its argum ent,  $n_i \quad n_{\pi i} + n_{\# i}$  denote the particle number operators. For the operators  $\hat{T}_{ij}$ , we further distinguish between those which change the number of (a) inter-species and (b) intra-species double occupancies, see Fig. 24.

$$\hat{T}_{ij} = \hat{T}_{ij}^{a} + \hat{T}_{ij}^{b}$$
: (A 12)

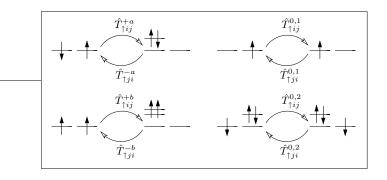


FIG.24: Illustration of the hopping term s (A 8)-(A 11).  $\hat{T}^{i}$  increases/decreases the num ber of doubly occupied sites and  $\hat{T}^{0i}$  leaves it unchanged.

## 1. Schrie er-W ol transform ation

The H am iltonian contains term  $s\hat{H}_{t}$ , linear in the hopping t, which couple H<sub>1</sub> to the double-occupancy subspace. We are boking for a canonical transformation  $\hat{H}$  !  $\hat{H}_{e}^{\text{full}} = e^{i\hat{S}}\hat{H}e^{-i\hat{S}}$  such that the single-occupancy subspace H<sub>1</sub> of the resulting quasi-particles  $e^{i\hat{S}}a_{i}e^{-i\hat{S}}$  couples only in second order to double occupancies (H<sub>2</sub>).

$$\begin{split} \hat{H}_{e}^{\text{full}} &= e^{i\hat{S}}\hat{H}e^{-i\hat{S}} \\ &= \hat{H} + i\hat{S};\hat{H}] + \frac{i^{2}}{2}\hat{S};\hat{S};\hat{H}] + 0 (\hat{S}^{3}\hat{H}) \\ &= \hat{H}_{0} + \hat{H}_{t}^{0} + \hat{H}_{t}^{+} + \hat{H}_{t} + i\hat{S};\hat{H}] + \frac{i^{2}}{2}\hat{S};\hat{S};\hat{H}] + :: \end{split}$$

In the set commutator, the contribution  $[\hat{S};\hat{H}_0]$  dom in nates and we therefore look for a generator  $\hat{S}$  such that

$$i[\hat{S};\hat{H}_{0}] = \hat{H}_{t}^{+} + \hat{H}_{t}$$
 ): (A13)

From this equation follows with  $\hat{H}_0 = O(U; U_s; )$  and  $\hat{H}_t = O(t)$  that  $\hat{S} = O(\frac{t}{(U; U_s; )})$  and hence

$$\hat{H}_{e}^{\text{full}} = \hat{H}_{0} + \hat{H}_{t}^{0} + \hat{\iota}\hat{S}_{i}\hat{H}_{t} + \frac{\dot{\imath}^{2}}{2}\hat{S}_{i}\hat{S}_{i}\hat{S}_{i}\hat{H} ] + O(\frac{t^{3}}{(U;U_{s}; )^{2}}):$$

This yields for (A13) the solution

$$\hat{S} = i \frac{X}{_{jhiji}} \frac{t}{U + _{i} _{j}} \hat{T}^{+a}_{ij} + \frac{t}{U + _{j} _{i}} \hat{T}^{+a}_{ji} + \frac{t}{U_{s} + _{i} _{j}} \hat{T}^{+b}_{ji} + \frac{t}{U_{s} + _{j} _{i}} \hat{T}^{+b}_{ji} h \epsilon:$$
(A14)

W ith i from (2), we can now state more precisely

$$\hat{S} = O \quad \frac{t}{U}; \frac{t}{U_s}$$
 : (A15)

So the perturbative treatment will break down near the crossing point = U and for large hopping t.

2. E ective spin H am iltonian for half lling

The fulle ective Ham iltonian reads

$$\hat{H}_{e}^{\text{full}} = \hat{H}_{t}^{0} + \hat{H}_{U} + \hat{H}$$

$$+ \frac{i}{2} \hat{S}_{i} \hat{H}_{t}^{+} + \hat{H}_{t} ] + \hat{I} \hat{S}_{i} \hat{H}_{t}^{0} ] + O(t^{3}): \quad (A \, 16)$$

The commutator terms still couple H<sub>1</sub> with the rest of the Hilbert space (subspaces with di ering numbers of doubly occupied sites). However, this coupling is now not O (t), as in the original H am iltonian (A2), but of O (t<sup>2</sup>). This was achieved by the Schrie er-W ol transform ation  $\hat{S}$ , which replaces our original particles a <sub>i</sub>, by particles with a cloud of hole-double-occupancy uctuations a <sub>i</sub>! e<sup>iS</sup> a <sub>i</sub>e<sup>iS</sup>. In the single-occupancy subspace H<sub>1</sub> at half lling, (A1), (6),  $\hat{H}_{t}^{0}$ ,  $\hat{H}_{u}$ ,  $\hat{i}$ ,  $\hat{j}$ ;  $\hat{f}_{t}^{0}$ ] and the terms of third order in the hopping are all ine ective such that we are left with

$$\hat{H}_{e} := \hat{H}_{e}^{\text{fill}} \dot{J}_{1} = \frac{1}{2} \hat{S}; \hat{H}_{t}^{+} + \hat{H}_{t}^{-} \hat{J}_{1} + O(t^{4}): \quad (A 17)$$

The commutator consists of hopping terms via virtual double-occupancy states. They are of the form  $\hat{T}_{0ji}\hat{T}_{ij}^{\dagger}$  and can be rephrased as spin-spin interactions. W ith

$$\begin{array}{c} P \\ \hat{T}_{ji} \hat{T}_{ij}^{+a} \hat{I}_{ij} = (1 \quad 4 \hat{S}_{i}^{z} \hat{S}_{j}^{z}) = 2; \end{array}$$
 (A 18)

$$\hat{T}_{ji} \hat{T}_{ij} \hat{T}_{ij} \hat{J}_{i1} = 1 + 4 \hat{S}_{i}^{z} \hat{S}_{j}^{z}; \qquad (A \, 19)$$

$$\hat{T}_{ji}^{a}\hat{T}_{ij}^{+a}\hat{J}_{i} = \hat{S}_{i}^{+}\hat{S}_{j} + \hat{S}_{i}\hat{S}_{j}^{+}; \qquad (A 20)$$

the e ective H am iltonian (A 17) reads

$$\hat{H}_{e} = J_{iji}^{X} (\hat{S}_{i}^{x} \hat{S}_{j}^{x} + \hat{S}_{i}^{y} \hat{S}_{j}^{y})$$

$$+ (J J_{s})_{iji}^{X} \hat{S}_{i}^{z} \hat{S}_{j}^{z} + O(t^{4}); (A 21)$$

where (see also [26])

Ρ

$$J = \frac{4t^2U}{U^2 - 2}; \quad J_s = 2\frac{4t^2U_s}{U_s^2 - 2}; \quad (A 22)$$

This H am iltonian is, except for higher order e ects, the XXZ m odel. In the bulk of the article we specialize to  $U = U_s$ , i.e. J = J and have hence the isotropic H eisenberg ferrom agnet for  $\langle U (J \rangle 0)$  and the isotropic antiferrom agnet for  $\rangle U (J \langle 0 \rangle$ . As was already pointed out, the fulle ective H am iltonian (A 16) still contains a coupling to the subspace with one double-occupancy (of quasi-particles). The approximation m ade by neglecting it is discussed in Section V I. A peculiarity of our situation is that, due to half-lling of both particle species, we are restricted to the S<sup>z</sup> = 0 sector of the H eisenberg m odel.

O ne can go to higher orders in the perturbative treatm ent of the hopping, by adding higher order term s to the generator  $\hat{S}$  of the Schrie er-W ol transform ation. The next order term  $\hat{S}^{(2)}$  has to be chosen such that it elim innates the term  $i[\hat{S}^{(1)};\hat{H}_{t}^{0}]$  in (A 17). This would result in a further contribution to the elective spin H am iltonian, namely next nearest neighbor and four-spin interactions, generated by sequences of four virtual hopping events.

# APPENDIX B:POSTPROCESSING OF DENSITY-DENSITY CORRELATORS

# 1. E lim ination of nite-size e ects for the num erics

The num erics were done for a nite size system (cf. Section IV C). To correct for the resulting nite-size e ect is simple for the calculation of the spin-spin correlators in the H eisenberg m odel in the r.h.s. of (23) and (24). One can use

$$h\hat{S}_{i}\hat{S}_{j}i$$
 7  $h\hat{S}_{x,i}\hat{S}_{x,i+j}i$ ; (B1)

where  $x_i$  is some site in the middle of the system that is odd (even) for odd (even) i. This corresponds to the invariance of the system s under translations by multiples of two sites in the therm odynam ic lim it.

The momentum space density-density correlators, (25), in the Hubbard model are determined from the realspace four point correlators (23). To eliminate nite-size e ects of those, we note rst that due to the restriction of all correlations to a (causal) time-space cone, the four point correlators behave for large distances as (spin indices suppressed)

$$C_{ijn} \coloneqq ha_i^y a_j a_{n+j}^y a_n i$$

$$! ha_i^y a_j i ha_{n+j}^y a_n i$$

$$+ [ha_i^y a_n i ha_{n+j}^y a_j i + (a_{n+j} a_{n+j}) ha_n i]: (B2)$$

C on sequently, the quantity

$$C_{ijn}^{0} \coloneqq ha_{i}^{y}a_{j}a_{n+j}^{y}a_{n}i \qquad ha_{i}^{y}a_{j}iha_{n+j}^{y}a_{n}i$$

$$[ha_{i}^{y}a_{n}iha_{n+j}^{y}a_{j}i+(a_{in},a_{ij})ha_{i}i] (B3)$$

is localized; it has support only for j and n inside the causal cone centered at site i (cmp.to Section IV E). So the value of C  $_{\rm ijn}\,$  for the therm odynam ic lim it is approxim ated wellby

$$C_{ijn}^{00} \coloneqq C_{ijn}^{0} + g_{i;j}g_{n+j}_{i;n} + [g_{i;n}g_{n+j}_{i;j} + (i;n i;j)g_{i;i}]; (B 4)$$

where  $g_{i;j}$  is the (approximate) single particle G reen's function in the therm odynam ic lim it

$$g_{i,j} h_{x_i}^{\gamma} a_{x_i+j} i;$$
 (B5)

and for odd (even) i,  $x_{\rm i}$  is an odd (even) site in the middle of the system .

# 2. Reduction of e ects from rst order processes for num erics and experim ents

As disclosed by equation (B2) or (B4) the four point correlators entering the m om entum -space density-density correlator contain contributions from products of singleparticle correlatorshaia, i~. Those are trivial when evolving with the Heisenberg model:  $ha_{i}^{y}a_{j}i = ijn_{i}(t)$ , as there is exactly one particle per site. But according to (17), they have contributions of O  $(\hat{S}^2)$ , when evolving with the Hubbard Hamiltonian. In the comparison of observables evolved with both models, those correlators enter hence as a m a pr carrier of disturbance. To achieve com parability it would be desirable to rem ove contributions from  $ha_i^y a_i$  i completely. This would be possible for our num erical analysis. In a corresponding experim ent how ever, the quantities are not available. Hence we conned ourselves to removing only the contributions from nearest neighbor correlators  $ha_i^y a_{i-1}^j i$ . That means  $g_{i,j}$  in (B4) is set to zero for j = i 1. This was already su cient to dem onstrate the correspondence of the dynam ics if we are safely in the large-U lim it (7). An experimental procedure for the measurem ent of the nearest-neighbor correlator was suggested in [49]. Hence, the sam emanipulationsm ight be carried out for experim entally obtained m om entum -space density-density correlators.

- D. Jaksch, C. Bruder, J. I. Cirac, C. W. Gardiner, and P. Zoller, Phys. Rev. Lett. 81, 3108 (1998).
- [2] J. Hubbard, Proc. Roy. Soc. London Ser. A 276, 238 (1963).
- [3] R.P.Feynm an, Int.J.Theor.Phys.21, 467 (1982).
- [4] W .Heisenberg, Z.Phys. 39, 499 (1926).
- [5] P.A.M. Dirac, Proc. Roy. Soc., Ser. A 112, 661 (1926).
- [6] W .Heisenberg, Z.Phys. 49, 619 (1928).
- [7] P.A.M. Dirac, Proc. Roy. Soc., Ser. A 123, 714 (1929).
- [8] H.A.K ram ers, Physica 1, 182 (1934).

- [9] P.W .Anderson, Phys. Rev. 79, 350 (1950).
- [10] P.W. Anderson, Phys. Rev. 115, 2 (1959).
- [11] K.A.Chao, J.Spalek, and A.M. Oles, J.Phys.C: Solid State Phys. 10, L271 (1977).
- [12] P. Fazekas, Lecture Notes on Electron Correlation and Magnetism (World Scientic, Singapore, 1999).
- [13] I.B.bch, J.D.alibard, and W. Zwerger, Rev. Mod. Phys. 80, 885 (2008).
- [14] B.DeM arco and D.S.Jin, Science 285, 1703 (1999).
- [15] B.DeMarco, J.L.Bohn, J.P.Burke, M.Holland, and

D.S.Jin, Phys. Rev. Lett. 82, 4208 (1999).

- [16] K. M. O'Hara, S. L. Hemmer, M. E. Gehm, S. R. Granade, and J.E. Thomas, Science 298, 2179 (2002).
- [17] M. Kohl, H. Moritz, T. Stoferle, K. Gunter, and T. Esslinger, Phys. Rev. Lett. 94, 080403 (2005).
- [18] J.K.Chin, D.E.M iller, Y.Liu, C.Stan, W.Setiawan, C.Sanner, K.Xu, and W.Ketterle, Nature 443, 961 (2006).
- [19] A.B.Kuklov and B.V.Svistunov, Phys. Rev. Lett. 90, 100401 (2003).
- [20] L.-M. Duan, E. Dem ler, and M. D. Lukin, Phys. Rev. Lett. 91, 090402 (2003).
- [21] E.Alman, W.Hofstetter, E.Demler, and M.D.Lukin, New J.Phys. 5, 113 (2003).
- [22] J. J. G arc a-R ipoll, M. A. Martin-Delgado, and J. I. Cirac, Phys. Rev. Lett. 93, 250405 (2004).
- [23] P. Barm ettler, A. M. Rey, E. Dem ler, M. D. Lukin, I. Bloch, and V. Gritsev, Phys. Rev. A 78, 012330 (2008).
- [24] J. Sebby-Strabley, M. Anderlini, P. S. Jessen, and J.V. Porto, Phys. Rev. A 73, 033605 (2006).
- [25] S. Folling, S. Trotzky, P. Cheinet, M. Feld, R. Saers, A.W idera, T. Muller, and I. Bloch, Nature 448, 1029 (2007).
- [26] S. Trotzky, P. Cheinet, S. Folling, M. Feld, U. Schnorrberger, A. M. Rey, A. Polkovnikov, E. A. Dem ler, M. D. Lukin, and I. Bloch, Sience 319, 295 (2008).
- [27] A. Daley, C. Kollath, U. Schollwock, and G. Vidal, J. Stat.M ech.: Theor. Exp. P 04005 (2004).
- [28] S. R. W hite and A. E. Feiguin, Phys. Rev. Lett. 93, 076401 (2004).
- [29] T. Barthel and U. Schollwock, Phys. Rev. Lett. 100, 100601 (2008).
- [30] M. Rigol, V. Dunjko, V. Yurovsky, and M. Olshanii, Phys. Rev. Lett. 98, 050405 (2007).
- [31] M.A.Cazalilla, Phys. Rev. Lett. 97, 156403 (2006).
- [32] M. Cramer, C. M. Dawson, J. Eisert, and T. J. Osborne, Phys. Rev. Lett. 100, 030602 (2008).
- [33] D. M. Gangardt and M. Pustilnik, Phys. Rev. A 77, 041604 (R) (2008).
- [34] C.Kollath, A.M. Lauchli, and E.Alman, Phys. Rev. Lett. 98, 180601 (2007).
- [35] S.R.M anm ana, S.W essel, R.M. Noack, and A.Muramatsu, Phys. Rev. Lett. 98, 210405 (2007).
- [36] M. Cramer, A. Flesch, I. P. McCulloch, U. Schollwock, and J. Eisert, Phys. Rev. Lett. 101, 063001 (2008).
- [37] M .M oeckeland S.K ehrein, Phys. Rev. Lett. 100, 175702 (2008).
- [38] M. Eckstein and M. Kollar, Phys. Rev. Lett. 100, 120404 (2008).
- [39] H.A.Bethe, Z.Phys. 71, 205 (1931).
- [40] N.-C.H.Zachary, Quantum Many-Body Systems in One D imension (W orld Scienti c Publishing Company, Singapore, 1996).
- [41] J. R. Schrie er and P. A. W ol, Phys. Rev. 149, 491 (1966).
- [42] M. Anderlini, J. Sebby-Strabley, J. K ruse, J. V. Porto, and W. D. Phillips, J. Phys. B: At. M ol. Opt. Phys. 39, S199 (2006).
- [43] W .Zwerger, J.Opt.B:Quantum and Sem iclass.Opt.5,

S9 (2003).

- [44] T.Park and J.C.Light, J.Chem .Phys.85, 5870 (1986).
- [45] M.Hochbruck and C.Lubich, SIAM J.Numer.Anal34, 1911 (1997).
- [46] U.Schollwock, Rev.M od.Phys.77,259 (2005).
- [47] E.Altman, E.Demler, and M.D.Lukin, Phys. Rev. A 70, 013603 (2004).
- [48] S.Folling, F.Gerbier, A.W idera, O.M andel, T.Gericke, and I.Bloch, Nature 434, 481 (2005).
- [49] A. Flesch, M. Cramer, I. P. McCulloch, U. Schollwock, and J. Eisert, Phys. Rev. A 78, 033608 (2008).
- [50] P.Calabrese and J.Cardy, J.Stat.Mech.P04010 (2005).
- [51] T.K inoshita, T.W enger, and D.S.W eiss, Nature 440, 900 (2006).
- [52] J.-S.Caux and J.M.M aillet, Phys. Rev. Lett. 95, 077201 (2005).
- [53] P.Jordan and E.W igner, Z.Phys. 47, 631 (1928).
- [54] E.H.Lieb, T.Schultz, and D.M attis, Ann. Phys. 16, 407 (1961).
- [55] M. B. Hastings and L. S. Levitov, arX iv:0806.4283 (2008).
- [56] P.W .Anderson, Phys. Rev. 112, 1900 (1958).
- [57] G.L.W amerand A.J.Leggett, Phys. Rev. B 71, 134514 (2005).
- [58] M.H.Szymanska, B.D.Simons, and K.Burnett, Phys. Rev.Lett. 94, 170402 (2005).
- [59] E.A. Yuzbashyan, B.L.Altshuler, V.B.Kuznetsov, and V.Z.Enolskii, J.Phys.A:Math.Gen. 38, 7831 (2005).
- [60] E.A. Yuzbashyan, B.L.A ltshuler, V.B. Kuznetsov, and V.Z. Enolskii, Phys. Rev. B 72, 220503 (R) (2005).
- [61] D. M edeiros and G.G. Cabrera, Phys. Rev. B 43, 3703 (1991).
- [62] T.Kato, J.Phys.Soc.Jpn. 5, 435 (1950).
- [63] J.E.Avron, R. Seiler, and L.G.Ya e, Commun. M ath. Phys. 110, 33 (1987).
- [64] K.-P.Marzlin and B.C.Sanders, Phys. Rev. Lett. 97, 128903 (2006).
- [65] D.M. Tong, K. Singh, L.C. Kwek, and C.H.Oh, Phys. Rev. Lett. 95, 110407 (2005).
- [66] D.M. Tong, K. Singh, L.C. Kwek, and C.H.Oh, Phys. Rev.Lett. 98, 150402 (2007).
- [67] M. C. Cross and D. S. Fisher, Phys. Rev. B 19, 402 (1979).
- [68] J.L.Black and V.J.Em ery, Phys. Rev. B 23, 429 (1981).
- [69] I. A eck, D. Gepner, H. J. Schulz, and T. Ziman, J. Phys. A: M ath. Gen. 22, 511 (1989).
- [70] M.Kumar, S.Ramasesha, D.Sen, and Z.G.Soos, Phys. Rev. B 75, 052404 (2007).
- [71] S.Trebst, U.Schollwock, M. Troyer, and P.Zoller, Phys. Rev. Lett. 96, 250402 (2006).
- [72] A.Koetsier, R.A.Duine, I.Bloch, and H.T.C.Stoof, Phys. Rev. A 77, 023623 (2008).
- [73] J.Kondo, Prog. Theor. Phys. 32, 37 (1964).
- [74] P.W. Anderson, Phys. Rev. 124, 41 (1961).
- [75] For free systems, the (G aussian) state of any subsystem is fully characterized by its one-particle G reen's function. This was exploited in [29] to derive conditions on the relaxation of subsystem states, based on the relaxation of the G reen's function.