# Logarithm ic current uctuations in non-equilibrium quantum spin chains

T. Antal<sup>1</sup> P. L. K rapivsky $_{r}^{2,3}$  and A. Rakos<sup>4</sup>

<sup>1</sup>Program for Evolutionary Dynamics, Harvard University, Cambridge, MA 02138, USA

<sup>2</sup>Department of Physics, Boston University, Boston, MA 02215, USA

<sup>3</sup>Theoretical Division and Center for Nonlinear Studies,

Los A lam os National Laboratory, Los A lam os, New Mexico 87545, USA

<sup>4</sup>Research G roup for C ondensed M atter Physics of the H ungarian A cadem y of Sciences, H -1111 B udapest, H ungary

We study zero-tem perature quantum spin chains which are characterized by a non-vanishing current. For the X X model starting from the initial state j """### i we derive an exact expression for the variance of the total spin current. We show that asymptotically the variance exhibits an anomalously slow logarithm ic growth; we also extract the sub-leading constant term. We then argue that the logarithm ic grow th remains valid for the X X Z model in the critical region.

PACS num bers: 05.60.Gg, 75.10.Jm, 05.70.Ln

#### I. IN TRODUCTION

A distinguishing feature of non-equilibrium states is the presence of currents [1, 2, 3]. Fluctuations of currents often exhibit universal behavior [4] and shed light on the nature of non-equilibrium system s. Current uctuations in classical system s have been extensively investigated, see e.g. [4, 5, 6, 7, 8, 9, 10, 11, 12, 13, 14] and a review [15]. The total current grows linearly with time and current uctuations usually exhibit an algebraic grow th. Q uantum uctuations in general, and spin current uctuations in particular, are much less understood; even in the sim plest system s quantum uctuations often behave very di erently from standard statistical uctuations (see e.g. [16]).

In this paper we study current uctuations in quantum spin chains. How to impose currents in spin chains? Perhaps the simplest way is to start with a spin chain in the following inhom ogeneous product state

ј **"""###** і

This choice [17] allows one to avoid complications and arbitrariness of coupling the chain to spin reservoirs.

State (1) evolves according to the H eisenberg equations of m otion. The average m agnetization pro le has been computed for the simplest quantum chains, e.g. for the X X m odelwhere the perturbed region was found to grow ballistically [17]. Numerical works [18] suggest that the grow th is also ballistic for the X X Z chain in the critical region (described by H am iltonian (2) with j j < 1).

The main goal of this paper is to study the uctuations of spin current in quantum chains. A fler a brief description of the model in section II, in section III we present a simple derivation of the asymptotic properties of non-equilibrium states in free ferm ion systems with special initial conditions. In section IV we probe uctuations of the current speci cally in the X X spin chain. First we present a back-of-the-envelope calculation for the variance of the time integrated current; then we establish an exact result from which we extract the long time asymptotical behavior. We discuss the more generalX X Z chain in section V.A summary of our results and relation to other work is given in section VI.

# II. M O D E L

Most generally, we consider the quantum XXZ Heisenberg spin chain with Ham iltonian

$$H = \sum_{n}^{X} s_{n+1}^{x} + s_{n}^{y} s_{n+1}^{y} + s_{n}^{z} s_{n+1}^{z}$$
(2)

Here we set the coupling constants to unity in the x and y directions. The coupling constant in the z direction is called the anisotropy parameter. The z component of the totalm agnetization  $M^z = \prod_{n=1}^{1} s_n^z$  is a conserved quantity in this model, and our aim is to study the corresponding current. In the follow ing we shall focus on the time evolution of this spin chain starting from an inhom ogeneous initial state, whereby the left and right halves of the in nite chain are set to di erent quantum states and are joined at time zero. Such initial states provide a particularly convenient framework to study currents and their uctuations in quantum spin chains.

We mainly consider the special case of = 0, where them odel reduces to free ferm ions. In this system, known as the X X model, the time evolution can be written in a compact form, which enables us to perform exact calculations. In particular, it is possible to evaluate the scaling lim it of the magnetization prole and other physical quantities [17, 19]. Corrections to this scaling behavior were considered in [20, 21].

Interesting non-equilibrium behavior was found in disordered spin chains [2, 23] and chains at nite tem peratures [19, 24, 25]. An alternative method has been proposed to generate stationary currents in spin chains using a Lagrange multiplier [26, 27, 28, 29, 30]. Using this method uctuations of basic quantities have been studied in non-equilibrium steady states in [31].

The relaxation from a large class of initial conditions was considered in numerous studies starting from late sixties; see [32, 33, 34, 35] and [36] for a review of more recent work. Our focus, however, is on non-equilibrium states with a non-vanishing current.

### III. HYDRODYNAM IC DESCRIPTION

We begin by describing a simple method that allows one to obtain the long time asymptotic behavior of a free ferm ion system by employing a continuous hydrodynam ic description. This helps to avoid a lengthy exact calculation and yet the nal results are asymptotically exact. Speci cally, a justi cation of this approach for the X X m odel is given by exact results [17, 19], which yield the same asymptotical behavior as the hydrodynam ical description discussed below.

The Ham iltonian of the free ferm ion system can be written in the form

$$H = \begin{pmatrix} X \\ k \end{pmatrix}_{k}^{Y} k$$
(3)

where k = k and k are creation and annihilation operators of fermions with momentum k and (k) is the energy of an excitation with wave number k.

In the sim plest situation, the system is initially divided into two half in nite chains, each of them being in a hom ogeneous pure state. In this case, the elementary excitations can be considered initially hom ogeneously distributed in each half chains. At time zero, each mode starts moving with velocity  $v(k) = {}^{0}(k)$ . As the excitations are entirely independent, they do not interact and keep moving with their initial velocities. This argum ent suggests that whether an excitations is present at a space-time point (n;t) depends only on the ratio x = n=t. Moreover, keeping x xed, a nite neighborhood of site n becom es asym ptotically hom ogeneous fort ! 1 . This physical picture is not exact due to the nite lattice spacing. However, we believe that the above description becom es asym ptotically exact for any free ferm ion system in the scaling limit: n ! 1 ;t ! 1 ; n=t = const. (See [25] for a rigorous derivation of this scaling lim it for the XX model)

W hether an excitation is present at position n at time t can be decided by noting that for n > 0, the modes which are present were initially on the left side of the chain with v(k) > n=t and on the right side of the chain with v(k) < n=t. Sim ilar argument applies for n < 0.

Thism ethod can be extended to the general case when the two half-in nite chains are initially in mixed states, e.g., one can consider the situation when the two halfin nite chains are set to di erent tem peratures [25].

As an illustration, let us calculate the magnetization prole in the X X model with the simplest initial condition (1). The spectrum of the model is  $(k) = \cos(k)$ , that is,  $v(k) = \sin(k)$ . Initially, all the modes are led on the left, while the right side of the chain is in the vacuum state. At time t, around site n > 0, the modes with  $\sin(k) > n=t$  are led, that is, all the modes

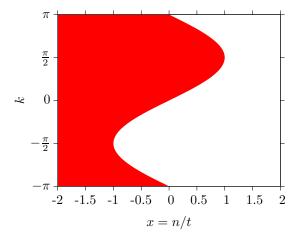


FIG.1: (Color online) Hydrodynam ic description for the X X chain started from the j """### i initial condition. We consider the scaling lim it where t! 1 and x = n=t= const. The shaded region shows the elementary excitations that are present in the scaling points indexed by x.

with  $k_0 < k < k_0$ , where  $k_0 = \arcsin(n=t)$ . Sim ilarly, for n < 0, only the modes with  $\sin(k) > n=t$  are lled, that is, the modes with < k < k, and  $k_0 < k < .$  For an illustration see Fig. 1. A seach mode carries a unit m agnetization, the average z m agnetization can be obtained by simply integrating through the

led modes m (x = n=t) = 1=2 + dk=2. This results in the well known pro lem (x = n=t) =  $\frac{1}{2} \arcsin(x)$  for 1 < x < 1, and the magnetization keeps its initial values outside this region. This limiting pro lew as obtained in [17] by exact calculation.

O ther applications are given in Appendix A.

## IV. FLUCTUATIONS OF THE CURRENT

The local magnetization current operator for a quantum spin chain can be obtained through a continuity equation for the local magnetization [27]. For the X X m odel this gives

$$j_n = s_n^y s_{n+1}^x - s_n^x s_{n+1}^y$$
 (4)

for the current between spin n and n + 1. (W e m easure time in units of ~). The time integrated current C<sub>0</sub>, i.e., the net transported m agnetization up to time t through the bond between spin 0 and spin 1, is a quantity which is less obvious to de ne for a quantum system in general. How ever, in the case of the setup (1), the integrated current C<sub>0</sub> can be expressed in a simple way

$$C_{0} = \int_{n-1}^{n} (s_{n}^{z} + 1=2);$$
 (5)

The average of the integrated current  $hC_0$  i through the central bond grows asymptotically as  ${}^{1}t$  [17]; alternatively, this can be seen from the hydrodynam ic picture described above.

The hydrodynam ic approach of Sec. III does not allow to probe uctuations. Therefore we must return to the m icroscopic description. Below we shall focus on the variance of the total current D (t)  $hC_0^2 i hC_0 i^2$ .

Let us de ne the left, right and totalm agnetization as follow s:

$$M_{L} = \begin{cases} X & X & X \\ s_{n}^{z}; & M_{R} = S_{n}^{z}; \\ n & 0 & n & 1 \\ M & = M_{L} + M_{R}: \end{cases}$$
(6)

The variance of the integrated current is equal to the variance of the left (right) m agnetization:

$$D (t) = hM_{R}^{2} i_{t} \quad hM_{R} i_{t}^{2} = hM_{L}^{2} i_{t} \quad hM_{L} i_{t}^{2}:$$
(7)

Since the totalm agnetization is conserved and the initial state is an M eigenstate, the uctuation of M remains zero for any time t

$$h(M_{\rm L} + M_{\rm R})^2 i_t \quad h_{\rm L} + M_{\rm R} i_t^2 = 0$$
: (8)

By exploiting this property we can rewrite (7) as

$$D (t) = hM_{L} i_{t}hM_{R} i_{t} \qquad hM_{L}M_{R} i_{t}$$
$$= (hs_{1}^{z}i_{t}hs_{m}^{z} i_{t} \qquad hs_{1}^{z}s_{m}^{z} i_{t}): (9)$$

Before presenting an exact calculation we provide a back-of-the-envelope derivation of our main result. The idea is to evaluate D (t) by substituting correlations in (9) with their stationary values in the local state which builds up at the origin fort ! 1 (see [17] and our Fig. 1). The reason is that the main contribution comes from those spins for which (1 m) is not too large, and fort 1 these \points" are located near the origin. This leads to

D (t) = 
$$\binom{x}{n^{2}(n)}$$
; (10)

where

$$s^{z}(n) = hs_{k}^{z}s_{k+n}^{z}i \quad hs_{k}^{z}ihs_{k+n}^{z}i$$
: (11)

In the (hom ogeneous)  $\mbox{maximal current" stationary}$  state of the X X model, the correlator <sup>z</sup> (n) takes the same form as in the ground state [27] where it is given by the well-known expression:

(

$$^{z}(n) = \begin{array}{c} \frac{1}{2n^{2}} & n = \text{ odd} \\ 0 & n = \text{ even} \end{array}$$
 (12)

This gives a logarithm ical divergence for D (t), which one can regularize by truncating the sum in (10). For a nite but large t the volume of the region around the origin, which can be described by this maximal current state, grows linearly with t. Hence we choose the upper limit in the sum in (10) to be proportional to t and obtain

D (t) 
$$X^{t}$$
  $n^{z}(n) = \frac{1}{2^{2}} \ln(t)$ : (13)

In this expression, the factor 1=2 appears since correlations between evenly spaced sites vanish.

This argument remains valid for a more general class of initial conditions, where on the left (right) half of the chain the ferm ions are lled up to the Ferm i energy  $_{\rm L}$  ( $_{\rm R}$ ). In this case, the asymptotic state | which builds up near the origin | includes ferm ions with momenta varying from  $k_{\rm R}$  to  $k_{\rm L}$ , where  $k_{\rm L}$  and  $k_{\rm R}$  are the Ferm i momenta corresponding to  $_{\rm L}$  and  $_{\rm R}$ . (For an illustration see Fig. 3; more details are given in Appendix A 1.) The correlation function  $^{\rm Z}$  (n) for these asymptotic states can easily be calculated [27]. One nds that in general it behaves as  $^{\rm Z}$  (n) =  $\frac{1}{2n^2} \sin^2$  (n'), where ' = ( $k_{\rm L} + k_{\rm R}$ )=2 [27]. As the ' dependence of the asymptotic form averages out we conclude that the result (13) is unchanged for this class of initial states.

The exact evaluation of D (t) is based on (9). Follow – ing the strategy of [17] we write  $s_i^z$  in terms of the local ferm ionic creation and annihilation operators  $c^v$ ; c as

$$s_n^z = c_n^y c_n - \frac{1}{2}$$
: (14)

In the H eisenberg picture, the time dependence of these operators, under the dynam ics of the X X  $\,$  chain, has a simple form

$$c_{n}(t) = i^{j n} J_{j n}(t) c_{j}; \qquad (15)$$

where  $J_n$  (t) are the Bessel functions. Inserting this into (9) one gets

$$D (t) = \begin{array}{cccc} X & X \\ 1 & i & + & + \\ & & & & 1 & 0 \\ & & & & & 1 & ; \\ & & & & J_{1}(t)J_{1}(t)J_{m}(t)J_{m}(t) \\ & & & & & hc^{y}c \ ihc^{y}c \ i & hc^{y}c \ c^{y}c \ i : (16) \end{array}$$

The expectation value in the above formula is taken in the initial state. One nds

$$hc^{y}c ihc^{y}c i \quad h^{y}c c^{y}c i = ($$
; ; if "; #
$$0 \quad \text{otherw ise}$$
(17)

for initial states which are product states of individual spins pointing either up or down (like (1)). Here, ", # are shorthand notations for ; with s = "; s = #. Using identities J<sub>k</sub>(t) = (1)<sup>k</sup> J<sub>k</sub>(t) and [46]

$$\begin{array}{ccc} X & & \\ & & J_{k+p} \mbox{ (t) } J_{k+q} \mbox{ (t) } = \mbox{ t } \frac{J_p \mbox{ (t) } J_{q+1} \mbox{ (t) } & \mbox{ J}_{p+1} \mbox{ (t) } J_q \mbox{ (t) } \\ & & & 2 \mbox{ (p } \mbox{ q) } \end{array}$$

for the sum s over l and m , one obtains

$$D(t) = \frac{t^2}{4} X \qquad J_1(t)J(t) J(t)J_1(t)^2$$
(18)

This expression for our initial condition (1) becomes

$$D(t) = \frac{t^2}{4} \frac{X}{1_{m}} \frac{J_{1}(t)J_{m}(t) + J_1(t)J_m(t)}{1+m}^2 : (19)$$

This is an exact expression for the variance of the current which is valid at any time t 0. From this form ula we have deduced the long time asymptotic behavior

D (t) = 
$$\frac{1}{2^2}$$
 (ln t + C) (20)

with constant C = 2:963510026:::. The leading term coincides with our heuristic argument (13). The derivation of (20) is relegated to appendix B.

We also evaluated expression (19) numerically and plotted it in Fig. 2 for t < 50. We observe a logarithmic increase in time. The numerical estimate for the constant, C 2:9633, is in a good agreement with the exact result.

In addition to this logarithm ic growth, one observes oscillations with decreasing amplitude. We found that the formula

D (t) = 
$$\frac{1}{2^2}$$
 lnt+ C  $\frac{\cos 2t}{t}$  (lnt+ C<sup>0</sup>); (21)

with  $C^0$  1:95 (and C given exactly in \$23)) gives a very good t to the numerical data even for relatively short times. Since the mean current is 1=, in average one ferm ion crosses the origin in time . Hence the cos2t oscillations can be interpreted as a consequence of the quantum nature of the magnetization: each passing ferm ion causes a bump in the uctuations. Sim ilar arguments were used to explain oscillations in the magnetization pro le in the same system [21].

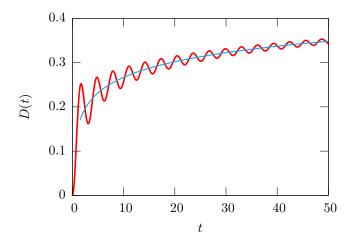


FIG. 2: (Color online) Shown is the variance D (t) vs. time t. Red curve is a result of the exact numerical evaluation of (19), blue curve shows the result (20) of our asymptotical analysis. On top of the logarithm ic growth we nd a subleading oscillating term . Eq. (21) gives a t, which is alm ost indistinguishable from the numerical data (red line).

# V. XXZ SPIN CHAIN

In a general X X Z chain (2), the coupling is nonzero in the z direction. There is no explicit solution for the tim e evolution in this general case. Due to the sym m etry in the X Y plane, how ever, the z component  $M_z$  of the total m agnetization is still conserved, hence the m agnetization current can be studied. It has been investigated num erically by G obert et. al. [18].

Our main interest lies in the so-called critical region < 1); we shall also discuss the isotropic ferro-( 1 < magnetic ( = 1) and anti-ferrom agnetic ( = 1) spin chains. The X X m odelbelongs to the critical region, and the behavior in the entire critical region is believed to be sim ilar to the behavior of the X X m odel. In particular, the magnetization pro le plausibly scales linearly with time: m (n;t) ! M (n=t) [18]. On the other hand, due to the existence of kink-like ground states [37, 38], the magnetization pro le is expected to becom e frozen when j j > 1 [18]. A lgebraic scaling m (n;t) ! M (n=t<sup>a</sup>) seem s to emerge for the X X X model (j j= 1) in the scaling regimen! 1,t! 1 with n=ta kept nite. Num erically the exponent is a = 0:6 0:1 [8], so the non-trivial part of the pro le is sub-ballistic.

For the X X spin chain, we have obtained the correct current uctuations in the leading order from the sim ple form ula (10) when the upper limit of the sum was chosen to grow linearly with time. The reason for this choice of upper limit is that the front and the whole pro le  $\mbox{m oves}$ " linearly with time, hence the cuto must behave similarly. We shall use (10) also for the X X Z chain. We shall assume that the upper bound moves linearly, namely as vt, in the critical region (1 < 1). The actual value of the 'velocity' v is unknown, but it does not a ect the leading order term anyway.

The next issue is whether one can use the equilibrium spin correlations  $^{z}$  (n) in the presence of current. For the X X chain we know [17, 27] that current does not a ect the z component of the correlations signi cantly (m ay introduce a m odulation), only the x and y components. Here we boldly assume the same for the X X Z m odel, at least for its large distance behavior. Thus we use the equilibrium correlations in (10). The asymptotic form ulae for  $^{z}$  (n) are [39, 40]

$$f(n) = \begin{cases} 8 & n^{2} & 0 < < 1 \\ [1 + (1^{n})](2^{2})^{-1}n^{-2} &= 0 \\ (1^{n}A n^{-4})^{2} & n^{2} & 1 < < 0 \end{cases} (22)$$

$$(1^{n}B n^{-1}P \ln n^{-2} &= 1$$

where we used the shorthand notation

=

$$=\frac{1}{4 \operatorname{arccos}()}$$
(23)

W e now insert (22) into equation (10). The amplitude A = A () has been guessed relatively recently (see [39]), yet we do not need this result. Indeed, the leading oscillating term in <sup>2</sup> (n) has the exponent a = 4 <sup>2</sup> varying

in the range 1 < a < 2 when the anisotropy parameter varies in the 1 < < 0 range. Because this leading term oscillates, we form pairs and nd that the oscillating term s in (10) yield the contribution

$$An^{a+1} A(n+1)^{a+1} / aAn^{a}$$
 (24)

that decays faster than n  $^1$ . Hence the oscillating term provides merely a constant contribution to the variance D (t) while the sub-leading n  $^2$  term results in the leading logarithm ically diverging contribution. Therefore

$$D(t) = lnt$$
 (25)

This prediction implies that the logarithm ic behavior of the variance is universal. The amplitude diverges at

= 1; analytically ! (4)  ${}^{1}$  [2(1)]  ${}^{1=2}$  as "1. This divergence is not very surprising since the isotropic H eisenberg ferrom agnet apparently exhibits a truly different behavior.

In the other extrem e # 1, the amplitude approaches the nite value (4<sup>2</sup>)<sup>1</sup>. How ever, as indicated by the last formula in (22), the oscillating asymptotic is B n<sup>1</sup> In n for the isotropic anti-ferrom agnet [41]. A calculation sim ilar to (24) gives n<sup>2</sup> In n after canceling the oscillations. This leads to the following quite surprising behavior:

$$D = \frac{dn}{n} \frac{p}{\ln n} (\ln t)^{3=2}$$
 (26)

Note that for the isotropic anti-ferrom agnet the m agnetization is non-trivial in the interval that grows slower than linearly with time. (The natural guess is the diusive t growth.) However, the upper limit in the integral in (26) would a ect only the pre-factor.

Thus our tentative predictions for the variance of the time integrated current are: (i) The enhanced logarithmic growth D  $(\ln t)^{3-2}$  for = 1; (ii) The universal logarithm ic behavior D (t) =  $\ln t$  with known pre-factor (23) in the critical region 1 < < 1.

#### VI. DISCUSSION

We have studied the uctuations of the time integrated m agnetization current in the quantum X X chain that evolves starting from an inhom ogeneous non-stationary initial state (1). We have derived an exact form ula (19) for the variance D (t) of the current. We have shown that the variance increases logarithm ically in the long time limit (20), which is consistent [42] with numerical evaluation of the exact form ula (see Fig. 2). In addition to this logarithm ic grow th, we have observed oscillations with decreasing amplitude. We have argued that this logarithm ic leading order behavior remains unchanged for a more general class of initial conditions (where the m agnetization on the two half-chains is not saturated).

These small logarithm ic uctuations relect the ideal conductor nature of the integrable X X quantum chain.

The current simply slides through the system ballistically with no disturbance, hence the tiny uctuations. Conversely, if an impurity is present at the origin, the variance grows linearly with time [43]. Similarly, in stochastic particle systems [4, 5, 6, 7, 8, 9] the noise { which is intrinsically present in these models { generates algebraic uctuations.

We have argued that current uctuations in the inhom ogeneous X X Z m odel are also logarithm ic (in the critical region). Our arguments are heuristic and a m ore rigorous derivation is a key challenge for future work. Intriguingly, uctuations seem m ore tractable than e.g. the average m agnetization pro le in the X X Z chain, which is com pletely unknown.

For free ferm ion systems, current uctuations were found to be asymptotically G aussian [43] and therefore the variance provides a complete characterization of the full current statistics. Moreover, according to [44] this indicates that the entanglement (between the left and right halves) is simply proportional to the variance of the current (with a factor  $3=2^{\circ}$ ). In order to check this relation we compared our results for D (t) to numerical results for the time dependent entanglement entropy (for the same model and initial condition) presented in Fig. 19 of [18], and we found a good agreement in the leading order.

Little is known about higher moments of current uctuations for interacting ferm ions. There is no reason to believe that they are G aussian and the full current statistics is very di cult to probe (both theoretically and experimentally) for interesting interacting ferm ion systems [45]. (Even for classical interacting particles, the derivation of the full counting statistics is usually a form idable challenge, see e.g. [6, 8, 9, 11, 12, 13, 14].) For the X X Z m odel, how ever, it could be possible to com pute higher order cum ulants by employing the heuristic approach which we have applied to com puting the variance.

### VII. ACKNOW LEDGMENTS

W e thank A lexander A banov, D eepak D har, V iktor E isler, Robert Juhasz, E duardo N ovais, P ierre Pujol, Zoltan Racz and G unter M. Schutz for illum inating discussions. W e also gratefully acknow ledge nancial support from N IH grant R 01G M 078986 (T.A.), the H ungarian Scienti c Research Fund O T K A PD -72607 (R.A.), and Je rey Epstein for support of the Program for Evolutionary D ynam ics at H arvard U niversity.

#### APPENDIX A:HYDRODYNAM IC DESCRIPTION:EXAMPLES

# 1. XX model

In section III we demonstrate how the hydrodynamic approach works for the X X model in the simplest case, i.e., when all the spinspoint up (down) on the left (right) side at t = 0. One can easily recover the exact results for a slightly more complicated initial state as well. Consider a product state composed of a ground state (in an appropriate external eld) with m  $_{\rm L}$  (m  $_{\rm R}$ ) m agnetization on the left (right) side of the chain. That is, the modes

 $k_{\rm L~(R~)} < k < k_{\rm L~(R~)}$  with  $k_{\rm L~(R~)} = (1{=}2$  + m $_{\rm L~(R~)})$  are led on the left (right) side. W ithout any restriction, in the following we assume that m $_{\rm L}$  > m $_{\rm R}$ .

There are two qualitatively di erent cases. (1) If the sign of m<sub>L</sub> and m<sub>R</sub> are equal the scaling pro le consists of three segments. Here we assume that m<sub>L</sub> > 0; m<sub>R</sub> > 0 but the case m<sub>L</sub> < 0; m<sub>R</sub> < 0 is entirely analogous. Applying the argument of section III here the magnetization pro le takes the following scaling form :

$$m (x) = \begin{cases} \frac{m_{L} + m_{R}}{2} & 0 < x < v_{L} \\ \frac{m_{R}}{2} + \frac{1}{4} & \frac{\arcsin(x)}{2}; v_{L} < x < v_{R} \\ m_{R} & v_{R} < x; \end{cases}$$
(A1)

with  $v_L$   $v(k_L) = cos(m_L)$  and  $v_R$   $v(k_R) = cos(m_R)$ . and m ( x) = m<sub>L</sub> + m<sub>R</sub> m (x).

(2) A qualitatively di erent case is when m  $_{\rm L}$  > 0 and m  $_{\rm R}$  < 0. The argument of section III leads to the follow – ing asymptotic pro le:

0

$$m(\mathbf{x}) = \begin{cases} 0 & \frac{m_{L} + m_{R}}{2} & 0 < \mathbf{x} < \mathbf{v}_{L} \\ \frac{m_{R}}{2} + \frac{1}{4} & \frac{\arcsin(\mathbf{x})}{2}; \mathbf{v}_{L} < \mathbf{x} < \mathbf{v}_{R} \\ \vdots & m_{R} + \frac{1}{2} & \frac{\operatorname{arcsin}(\mathbf{x})}{2}; \mathbf{v}_{R} < \mathbf{x} < 1 \\ m_{R} & \mathbf{v}_{R} < \mathbf{x}; \end{cases}$$
(A 2)

As an illustration see gure 3. Here we assumed  $v_L < v_R$ , as the opposite case is entirely similar. In all cases m (x) has the symmetry property m (x) =  $m_L + m_R m$  (x). We mention that the special case of  $m_R = m_L$  was considered in detail in [17, 25].

#### 2. D im erized X X m odel

In all the above example the speed of the front was one, but it is not necessary. Consider, as an example, the dim erized X X m odel [36]

$$H = J_{m} (s_{m}^{x} s_{m+1}^{x} + s_{m}^{y} s_{m+1}^{y})$$
 (A 3)

with  $J_m = 1$  for odd m, and  $J_m = < 1$  for even m. The spectrum of the model is

$$! (k) = \frac{1}{2}^{q} \frac{1}{1 + 2 + 2 \cos k}; \quad (A4)$$

where K is a sublattice wave number going from to

(an excitation with sublattice wave number K has momentum k = K=2). The two signs in (A 4) indicate two branches with k 2 ( =2; =2). For the simplest initial condition with  $m_L = m_R = 1=2$ , the fastest mode present on the left [at K = ( arccos )] has speed

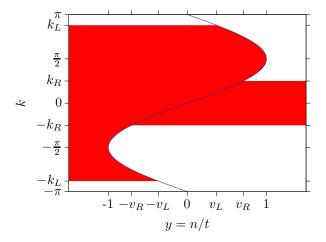


FIG.3: (C olor online) Hydrodynam ic description for the X X chain started from an initial condition where the left (right) side of the chain is in the ground-state with magnetization  $m_L$  ( $m_R$ ). We consider the scaling limit where t ! 1 and y = n = t = const. The shaded region shows the elementary excitations that are present in the scaling points indexed by Y.

. That is, the front still m oves ballisticly, but it can go arbitrarily slow ly. By inverting the function  $!^{0}(k) = x=2$ 

$$k_{1,2} = \arccos \frac{x^2 + \frac{p}{(1 - x^2)(x^2 - x^2)}}{(A 5)}$$

with  $0 < \ x < \$  , after som e elementary calculations, one obtains the magnetization pro leas well

$$m(x) = \frac{1}{2} + \frac{1}{2}(k_2 - k_1) = \frac{1}{2} \arcsin \frac{x}{2}$$
 (A 6)

Surprisingly, the dimerization only rescaled the asymptotic magnetization prole, and the result agrees with a hom ogeneous chain with coupling at each bond. That means that the weaker links behave as bottlenecks and they govern the dynamics of the chain. The average time-integrated current through the origin is t =, which was also found to be linear in time in [18]. The value of their current agrees with our result (see gure 4).

### APPENDIX B:LARGE TIME ASYMPTOTIC OF D (t)

Here we study the large time behavior of (19). As the summation in (19) goes to in nity, we use a general large t asymptotic form ula [46] of Bessel functions which is valid for all m < t:

$$J_{m}(t) = \frac{r}{\frac{2}{t}} \frac{c_{m}}{c_{m}} \frac{h}{(1 - c_{m})^{1-4}} + O(\frac{1}{t}) \frac{1}{t}; \quad (B1)$$

where

$$f() = \frac{p_{1}}{1} \frac{m_{2}}{2} \cos^{1} ; = \frac{m_{t}}{t};$$
 (B2)

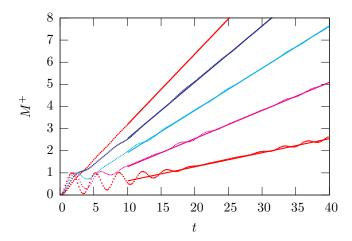


FIG. 4: (Color online) Shown is the average transferred totalm agnetization M<sup>+</sup> =  $h\sum_{n=0}^{\infty} (S_n^z + 1=2)i$  as a function of time started from the j """### i initial condition in the dimerized X X model. The data points show the result of a time-dependent DMRG calculation published in [18], solid lines indicate the prediction of the hydrodynam ic description. The coupling constants for the weak link are 1, 0.8, 0.6, 0.4, 0.2 (from above to below).

We will also use the scaled variable = l=t. For m > t the Bessel function  $J_m$  (t) becomes exponentially small thus we can safely neglect those terms in (19). Hence in the double sum we consider only the range ; 1.

Based on (B1) the asymptotic form of a Bessel function with a shifted index can be obtained by simply Taylor expanding f() in the argument of the cosine (the term coming from the expansion of the denominator is negligible), which gives

$$J_{m-1}(t) = \frac{r}{\frac{2}{t}} \frac{p}{(1-2)^{1-4}} + 0 \frac{1}{t} (B3)$$

where we introduce the shorthand notation

$$a = tf() -\frac{1}{4}; b = tf() -\frac{1}{4}:$$

Now using the asymptotic formulas (B1) and (B3) in (19) we obtain

$$J_{1 \ 1} (t) J_{m \ 1} (t) + J_{1} (t) J_{m} (t) = \frac{(2 = t)T}{(1 \ 2)^{1 = 4} (1 \ 2)^{1 = 4}};$$
(B 4)

where

$$T = (1 + \frac{p}{1 - 2} \cos a \cosh b + \frac{p}{1 - 2} \frac{p}{1 - 2} \sin a \sin b$$

$$p + \frac{p}{1 - 2} \cos a \sin b = \frac{p}{1 - 2} \sin a \cosh b = (B5)$$

From hereafter we om it noting the relative  $0 (1 = \frac{p}{t})$  corrections.

W hen ; 1, we can replace  $(1 \ ^2)^{1=4} \ (1 \ ^2)^{1=4}$  by one in (B4), and the expression for T sim plies to

$$T = \cos(a \quad b) = \cos[tf() \quad tf()]:$$

Using (B2) we expand f ( ) and f ( ) to give

tf() tf() = 
$$\frac{(1 m)}{2} + \frac{1^2 m^2}{2t} + to(4; 4)$$
:

When l;m <sup>p</sup>, we can keep only the rst leading term of this sum. In this lim it (B4) reads

$$J_{1 1}(t)J_{m 1}(t) + J_{1}(t)J_{m}(t) = \frac{2}{t}\cos \frac{(1 m)}{2}$$
 : (B6)

Now in (19) we write  $\begin{array}{c} P & P & P \\ \lim_{l \neq m} 1 = n & 2 & \lim_{l \neq m} n \end{array}$ , and divide the sum mation through n into four parts

$$X = \begin{bmatrix} t_X^{1=2} & t_X^{1=2+} & X \end{bmatrix} = \begin{bmatrix} t_X^{1=2+} & X \end{bmatrix} X \begin{bmatrix} t_X^{1} & X_1^{1} \\ t_X^{1} & t_X^{1} \end{bmatrix} = \begin{bmatrix} t_X^{1=2+} & t_X^{1} & t_X^{1} \end{bmatrix}$$

$$n = \begin{bmatrix} t_X^{1=2} & t_X^{1=2+} & t_X^{1} \end{bmatrix} = \begin{bmatrix} t_X^{1=2+} & t_X^{1} & t_X^{1} \end{bmatrix} = \begin{bmatrix} t_X^{1=2+} & t_X^{1} & t_X^{1} \end{bmatrix}$$

where [] denotes the integer part. The corresponding terms in (19) will be referred to as

$$D(t) = D_1(t) + D_2(t) + D_3(t) + D_4(t)$$
 (B8)

respectively. We choose the exponent in (B 7) in the range 0 < 1=2; later we shall take the  $! 0 \text{ lim it. Since } t^{1=2} t^{1=2} \text{ ast } ! 1$ , in D<sub>1</sub>(t) we can use the sim ple form ula (B 6), and immediately perform one summation. Thus the rst sum becomes

$$D_{1}(t) = \frac{2^{\left\lfloor \frac{1}{2} & 1 \right\rfloor}}{n \text{ even}} \frac{1}{n - 1}; \quad (B 9)$$

which in thet! 1 lim it is simply

$$D_{1}(t) = \frac{(1=2) \ln(t) + E + \ln(2)}{2^{2}}; \quad (B10)$$

where E = 0.5772 ::: is the Euler constant.

Now we consider the contribution from the region  $t^{1=2}$  n  $t^{=2}$  . Using  $\cos^2$  ( ) 1 we nd that

$$D_{2}(t) = \int_{n=[t^{1-2}]}^{[t^{1-2+1}]} \frac{1}{n-1} = \frac{2}{2} \ln(t)$$
 (B11)

for xed positive and larget. Hence one can see that for small the contribution from  $D_2$  (t) becomes negligible (as compared to  $D_1$  (t).

In D<sub>3</sub> (t) and D<sub>4</sub> (t) we can replace summation by integration, since  $t^{1-2+}$  ! 1 as t ! 1. We take the square of (B 5) and drop rapidly oscillating terms (like sin a cosa) while sin<sup>2</sup> and cos<sup>2</sup> are replaced by 1/2; this results in replacement of T<sup>2</sup> by (1 + )=2. Overall, we nd that

$$D_{3}(t) = \frac{1}{2^{2}} X^{[t]} \frac{1}{(n - 1)^{2}}$$

$$X = \frac{1}{(t)^{1-2}} X^{[t]} \frac{1}{(n - 1)^{2}}$$

$$X = \frac{1 + 1}{(1 - 2)(1 - 2)}$$
(B 12)

and

$$D_{4}(t) = \frac{1}{2^{2}} \sum_{n=[t]+1}^{X^{t}} \frac{1}{(n-1)^{2}}$$

$$X = \frac{1}{(1-1)^{2}} \frac{1}{(1-1)^$$

Note that there is only an exponentially small contribution from n > 2t term s.

Notice that the second sum in (B12-B13) can be replaced by

$$\frac{1}{n} \int_{0}^{Z_{1}} F(x) dx; \qquad (B14)$$

where we used the shorthand notation

F (;x) = 
$$p \frac{1 + {}^{2}x(1 - x)}{[1 - {}^{2}x^{2}][1 - {}^{2}(1 - x)^{2}]}$$
; (B15)

and introduced = n=t = + and x = =. For t! 1 the rst sum in (B12-B13) can also be replaced by an integral, which leads to

$$D_{3}(t) = \frac{1}{2^{2}} \int_{t}^{Z_{1}} \frac{d}{dt} \int_{0}^{Z_{1}} dx F(\textbf{x})$$
(B16)

It is useful to rew rite (B16) as

$$D_{3}(t) = \frac{1}{2^{2}} \int_{t^{-1-2}}^{z^{-1}} \frac{d}{dt} \int_{0}^{z^{-1}} dx \ [F(i;x) = 1] + \frac{(1-2) \ln t}{2^{2}}; \ (B17)$$

- [1] T.Ligget, Interacting particle systems (Springer-Verlag, New York, 1985).
- [2] B. Schm ittm ann and R. K. P. Zia, in Phase Transitions and CriticalPhenom ena, Vol. 17, edited by C. Dom b and J. Lebow itz (A cadem ic, New York, 1995).
- [3] G. M. Schutz, in Phase Transitions and Critical Phenom ena, Vol. 19, edited by C. Dom b and J. Lebow itz (A cadem ic, London, 2000).
- [4] M. Prahofer and H. Spohn, Phys. Rev. Lett. 84, 4882 (2000).
- [5] P.A. Ferrari and L.R.G. Fontes, Ann. Probab. 22, 820 (1994).
- [6] B.Derrida and J.L.Lebow itz, Phys. Rev. Lett. 80, 209 (1998).
- [7] J. L. Lebow itz and H. Spohn, J. Stat. Phys. 95, 333 (1999).
- [8] K.Johansson, Commun.Math.Phys.209,437 (2000).
- [9] T.Bodineau and B.Derrida, Phys. Rev. Lett. 92, 180601 (2004).
- [10] R. J. Harris, A. Rakos, G. M. Schutz, J. Stat. Mech. P 08003 (2005).

where the rst integral is convergent in the limit t ! 1; ! 0. Therefore the contribution gathered in the  $t^{1=2+}$  n t region is

$$D_{3}(t) = \frac{(1=2) \ln t + C_{3}}{2^{2}}$$
 (B18)

where

$$C_{3} = \int_{0}^{Z_{1}} \frac{d}{dx} [F(x)] = 0.34929294 \dots (B19)$$

By a similar argument the contribution (B13) from the t n = 2t region remains nite in the t! 1 limit:

$$D_4$$
 (t) =  $\frac{C_4}{2^2}$  (B 20)

with

$$C_{4} = \frac{\sum_{1}^{Z} d}{\sum_{1}^{1} dx F} (;x) = 1:34385423::: (B21)$$

C om bining the contributions (B10), (B11), (B18), and (B20) from the three regions of (B7), and taking now the ! 0 limit, we obtain

D (t) = 
$$\frac{1}{2^2}$$
 (ln t + C) (B 22)

where

$$C = E + \ln 2 + C_3 + C_4 = 2.963510026 ::: (B23)$$

- [11] T.Sasam oto, J.Phys.A 38, L549 (2005).
- [12] P.L.Ferrari and H.Spohn, Commun.M ath. Phys. 265, 1 (2006).
- [13] A. Rakos and G. M. Schutz, Markov Processes and Related Fields 12, 323 (2006).
- [14] S.Prolhac and K.M allick, J.Phys.A 41, 175002 (2008).
- [15] B.Derrida, J.Stat.Mech.P07023 (2007).
- [16] Y.Castin, in U ltra-cold Ferm iG ases, edited by M. Inguscio, W. Ketterle, and C. Salom on IO S Press, Am sterdam, 2007 Vol. 164 of Proceedings of the International School of Physics Enrico Ferm i, p. 289.
- [17] T. Antal, Z. Racz, A. Rakos, and G. M. Schutz, Phys. Rev. E 59, 4912 (1999).
- [18] D. Gobert, C. Kollath, U. Schollwock, and G. Schutz, Phys. Rev. E 71, 036102 (2005).
- [19] Y.Ogata, Phys. Rev. E 66, 016135 (2002).
- [20] D.Karevski, Eur. Phys. J.B 27, 147 (2002).
- [21] V. Hunyadi, Z. Racz, and L. Sasvari, Phys. Rev. E 69, 066103 (2004).
- [22] S.Abreit and D.Karevski, Eur. Phys. J.B 30, 77 (2002).
- [23] T. Platini and D. Karevski, Eur. Phys. J. B 48, 255

(2005).

- [24] T.Platini and D.Karevski, J.Phys.A 40, 1711 (2007).
- [25] Y.Ogata, Phys.Rev.E 66, 066123 (2002).
- [26] T. Antal, Z. Racz, and L. Sasvari, Phys. Rev. Lett. 78, 167, (1997).
- [27] T. Antal, Z. Racz, A. Rakos, and G. M. Schutz, Phys. Rev.E 57, 5184 (1998).
- [28] J.Cardy and P.Suranyi, Nuc. Phys. B 565, 487 (2000).
- [29] D.S.Kosov, J.Chem. Phys. 120, 7165 (2004).
- [30] Z.Racz, J.Stat.Phys.101,273 (2000).
- [31] V.Eisler, Z.Racz, and F.van W ijland, Phys. Rev. E 67, 056129 (2003).
- [32] T.Niemeijer, Physica 36, 377 (1967).
- [33] J.A.Tjon, Phys. Rev. B 2, 2411 (1970).
- [34] E.Barouch and M.D resden, Phys. Rev. Lett. 23, 114 (1969).
- [35] F. Iglbiand H. Rieger, Phys. Rev. Lett. 85, 3233 (2000).
- [36] G.O.Berim, S.I.Berim, and G.G.Cabrera, Phys. Rev. B 66, 094401 (2002).

- [37] F.C.Alcaraz, S.R.Salinas, and W.F.W reszinski, Phys. Rev.Lett. 75, 930 (1995).
- [38] T.Matsui, Lett.Math.Phys. 37, 397 (1996).
- [39] S.Lukyanov, Phys. Rev. B 59, 11163 (1999).
- [40] T.Giamarchi, Quantum physics in one dimension (New York, Oxford University Press, 2004).
- [41] I.A eck, J. Phys. A 31, 4573 (1998).
- [42] The long tim e asymptotics of current uctuations for the free ferm ion case were also considered in Ref. [43]. For the second cum ulant, a logarithm ic growth was found with prefactor twice larger than in Eq. (20).
- [43] K.Schonhammer, Phys.Rev.B 75, 205329 (2007).
- [44] I.K lich and L.Levitov, Quantum noise as an entanglement meter, arX iv:0804.1377 (2008).
- [45] Ya. M. Blanter and M. Buttiker, Phys. Rep. 336, 1 (2000).
- [46] I.S.G radshteyn and I.M.Ryzhik, Table of Integrals, Series, and P roducts, 7<sup>nd</sup> ed. (E lsevier, Am sterdam, 2007).