M agnetoplasm ons in layered graphene structures

O leg L. Berm an, 1 Godfrey Gum bs², and Yurii E. Lozovik, 3

¹Physics Department, New York City College of Technology of the City University of New York, 300 Jay Street, Brooklyn, NY 11201

² Departm ent of Physics and A stronom y, H unter College of the City University of New York,

695 Park Avenue, New York, NY 10021

³ Institute of Spectroscopy, Russian Academ y of Sciences, 142190 Troitsk, Moscow Region, Russia

(Dated: February 20, 2024)

We calculate the dispersion equations for magnetoplasm ons in a single layer, a pair of parallel layers, a graphite bilayer and a superlattice of graphene layers in a perpendicular magnetic eld. We demonstrate the feasibility of a drift-induced instability of magnetoplasm ons The magnetoplasm on instability in a superlattice is enhanced compared to a single graphene layer. The energies of the unstable magnetoplasm ons could be in the terahertz (THz) part of the electrom agnetic spectrum. The enhanced instability makes superlattice graphene a potential source of THz radiation.

PACS num bers: 71.35 Ji, 71.35 Lk, 71.35 -y

I. IN TRODUCTION

Recent advances in fabrication techniques have m ade it possible to produce graphene, which is a two-dimensional (2D) honeycom b lattice of carbon atom s form ing the basic planar structure in graphite [1]. G raphene has stim ulated considerable theoretical interest as a sem i-m etal whose electron e ective mass may be described by an unusual massless D irac-ferm ion band structure. Several novel many-body e ects in graphene have been investigated [2, 3]. The theory of W eiss oscillations in the m agnetoplasm on spectrum of D irac electrons in graphene has been developed in Ref. [4]. The magnetoplasm on excitations in graphene for lling factors < 6 has been calculated in Ref. [5]. In recent experiments, the integer quantum Halle ect (IQHE) has been reported [6]. Quantum Hall ferrom agnetism in graphene has been investigated from a theoretical point of view [7]. G raphene has a number of interesting properties as a result of its unusual band structure which is linear near two inequivalent points (K and K 0) in the Brillouin zone. In the presence of a magnetic eld, the graphene structure shifts both the Shubnikovde H aas oscillations [8] as well as the step pattern of the IQHE [9]. Both these e ects have recently been reported experim entally [6]. The spectrum of plasm on excitations in a single graphene layer em bedded in a material with e ective dielectric constant "b in the absence of an external magnetic eld, has been calculated in [10]. In this paper, we show that features, such as charge density oscillations, arise when a magnetic eld is applied.

This paper is organized as follows. In Sec. II, we analyze the magnetoplasm on spectrum for a single graphene layer. The collective charge density excitations in a strong magnetic eld for a graphite bilayer and a bilayer graphene are calculated in Secs. III and IV, respectively. The enhancement of the magnetoplasm on instability in an in nite periodic graphene superlattice is investigated in Sec. V. In these calculations, we assume that there is no tunneling between the graphene layers form ing the su-

perlattice. The results of our num erical calculations are presented in for each structure investigated. A brief discussion of plasm on instabilities in graphene is presented in Sec.VI.

II. A SINGLE GRAPHENE LAYER

Let us rst consider electrons in a single graphene layer in the xy-plane in a perpendicular magnetic eld B parallel to the positive z axis. Here, we neglect the Zeem an splitting and assume valley energy degeneracy, describing the eigenstates by two pseudo spins [9, 11]. We have an elective 2 2 matrix Ham iltonian $\hat{H}_{(0)}$ whose diagonal elements are zero and whose o -diagonal elements are x i_{Y}^{o} where a = $i \cdot r + eA$, e is the electron charge, A is the vector potential, $v_{F} = 3at=(2^{-})$ is the Ferm i velocity with a = 2:566A denoting the lattice constant, and t 2:71 eV is the overlap integral between nearest-neighbor carbon atom s [9].

Choosing A = (0; Bx; 0), the eigenfunctions of $\hat{H}_{(0)}$ are labeled by = $fk_v;n;s(n)g$, where n = 0;1;2; is the Landau level index, k_v is the electron wave vector in the y-direction, and s(n), which is de ned by s(n) = 0 for n = 0 and s(n) =1 for n > 0,labels the conduction (+1) and valence (1 and 0) band, respectively. The eigenfunction (r) is given by a spinor (x;y) with components given by [9] ~=eB, and L_y is a normalization length. We have $C_n = 1$ for n = 0, $C_n = 1 = \frac{1}{2}$ for n > 0 and n(x) = 0 $(2^{n}n!^{p}-l_{H})^{1=2}e^{(x=l_{H})^{2}=2}H_{n}$ (x=l_{H}), where H_{n} (x) is a Hermite polynomial. The _neigenenergies are given by = $s(n)_n = s(n)(\sim v_F = l_H)^2$ 2n, for which successive levels are not equally separated.

The dynam ic dielectric function in RPA [13] is given by "(q; !) = 1 V_c (q) (q; !), where q is the in-plane wave vector, V_c (q) = 2 $e^2 = ("_s q)$ is the 2D C oulom b interaction

$$= \frac{g_{s}g_{v}}{2 \frac{l_{H}^{2}}{l_{H}^{2}}} \frac{\chi^{d} \chi^{d} \chi}{n = 0 n^{0} = 0 s(n); s^{0}(n^{0})} \frac{f_{s(n)n} f_{s^{0}(n^{0})n^{0}}}{r! + s(n)n s^{0}(n^{0})n^{0}}$$

$$F_{s(n)s^{0}(n^{0})}(n; n^{0}; q); \qquad (1)$$

where $f_{s(n)n}$ is the Ferm i-Dirac function, $F_{ss^0}(n;n^0)$ arises from the overlap of eigenstates and is given by

$$F_{ss^{0}}(n;n^{0};q) = C_{n_{1}}^{2}C_{n_{2}}^{2} - \frac{q^{2}I_{H}^{2}}{2} - \frac{1}{j(n_{1} - n_{2})!j^{2}}$$

$$s_{1}(n_{1})s_{2}(n_{2}) - \frac{(n_{1} - 1)!}{(n_{2} - 1)!} + \frac{n_{1}!}{n_{2}!} : (2)$$

The magnetoplasm on dispersion relation for a single graphene layer was obtained by seeking the solutions of "(q;!) = 0. The highest valence band is full and all others empty at T = 0 K. Transitions to the lowest ve Landau levels in the conduction and valence bands were the only single-particle excitations included in our calculations. Fig. 1 (a) is the solution of the dispersion equation for a single layer of graphene when the imaginary part of the plasm on frequency is zero. In this case, the plasm ons are self-sustaining oscillations except when they enter the particle-hole m ode region where they undergo a loss due to Landau dam ping. In Fig. 1 (b), we plot the solutions of the dispersion when the frequency is complex for which the real part that is linear in q and exists only where the magnetoplasm on in Fig. 1 (a) has negative group velocity. The real and im aginary parts of the frequency are denoted by $!_{\,R}\,$ and $!_{\,I}$ > 0, respectively. The loss corresponds to nite in aginary part of frequency. This instability after excitation is due to a transfer of energy back from a magnetoplasm on to an electric current which excites it, thereby making this collective mode unstable (see Fig 1 (b)). Thus, we have a non-zero in aginary part of the frequency for a single graphene layer in a magnetic eld. The non-zero im aginary part for collective excitations for a 2D electron gas (2DEG) in sem iconductors has been established, out only for several layers of sem iconductor [17, 18, 19, 20]. See also [17, 18, 19, 20].)

The negative group velocity for $q_{\rm H} > 1$ is caused by the magnetic eld 21]. We used the same parameters are employed in calculating Fig.1, but we sum med over a larger number of Landau levels in the conduction and valence bands. Qualitatively, the results are the same. The main di erences are that the number of single-particle excitation lines which are allowed is increased and the frequency of the highest mode which is, of course, affected by the number of Landau levels included in the sum. However, the lower branches of collective modes do not change signi cantly. Therefore, including in the calculations the ve lowest Landau levels in the conduction and valence bands is justi ed.

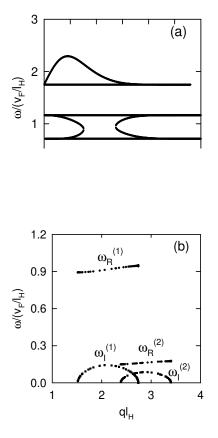


FIG.1: M agnetoplasm on excitation energy as a function of wave vector, in units of $l_{\rm H}^{-1}$, in a single graphene layer. (a) R eal frequency solution. (b) The real and in aginary parts of the frequency satisfying the dispersion equation.

III. A GRAPHITE BILAYER

W hile the electron e ective mass in a graphene single layer is zero, a graphite bilayer consisting of a pair of parallel graphite layers with inter-planar separation c=2implies nite electron mass. The electron spectrum a graphite bilayer in a magnetic eld is very much di erent from the case of a single graphene layer. This is caused by interlayer hopping. Here, c=a = 2.802 with a = 2.566Adenoting the lattice constant [22]. The nearest-neighbor tight-binding approximation yields a gapless state with parabolic bands touching at the K and K⁰ points instead of conical bands [23, 24]. A graphite bilayer can be treated as a gapless sem iconductor. The eigenfunction

(r) of an electron in a graphite bilayer in a perpendicularm agnetic eld is given for low -lying energy excitations by [24]

^(b)
$$(x;y) = \frac{\sum_{n}^{(b)} e^{ik_{y}y}}{L_{y}} e^{ik_{y}y} \frac{n(x + l_{H}^{2} k_{y})}{s(n)Q_{n-n-2}(x + l_{H}^{2} k_{y})}$$
; (3)

where = $fk_y;n;s(n)g, C_n^{(b)} = 1$ when n = 0 or n = 1and $C_n^{(b)} = 1 = 2$ when n = 2. Also, $Q_n = 0$ when n = 0 or n = 1 and $Q_n = 1$ when n = 2 and n(x) is de ned above. The corresponding eigenenergy is ${}^{(b)} = s(n)_n^{(b)} = s(n)^{(c)} \cdot \frac{p}{n(n-1)}$, where $!_c = eB = m$ with $m = {}_1 = (2v^2)$, ${}_1 = 0.39$ eV and v = 8 10^{fm} =s [24] (compare to the electron spectrum in magnetic eld in a single graphene layer presented above).

Following the procedure described above, it can be seen that for the RPA dielectric function "^(b) (q;!) for a graphite bilayer, we must replace the polarization by ^(b) (q;!) instead of (q;!). This is obtained from Eq. (1) by means of the eigenspectrum $\binom{(b)}{n;s(n)}$ instead of n;s(n). In this case, the form factor $F_{ss^0}(n;n^0;q)$ is replaced by

$$F_{ss^{0}}^{(b)}(n;n^{0};q) = A C_{n}^{(b)}C_{n^{0}}^{(b)} \overset{2}{} dx \exp[iq_{x}x]$$

$$\begin{array}{c} & & & \\ & & & \\ n(x) & & & \\ n(x) & & & \\ n^{0}(x + \frac{1^{2}}{H}q_{y}) \overset{2}{Z}_{1} \end{array}$$

$$+ s(n)s^{0}(n^{0})Q_{n}Q_{n^{0}} \quad dx \exp[iq_{x}x]_{n-2}(x)$$

$$\begin{array}{c} & & & \\ & & & \\ n^{0} & & 2(x + \frac{1^{2}}{H}q_{y}) \overset{2}{} \end{array}$$

$$(4)$$

The eigenfunction of bilayer Bernal graphene presented in Eq. (3) was obtained in Ref. [24] by taking into account the interlayer Coulomb interactions whose dom inant contributions are included. These are due to nearest-neighbor intralayer hopping (see Fig. 1 in Ref. 24). The interlayer C oulom b interactions are included in Eq. (4) since they are contained in the wavefunctions of Eq. (3), entering into the overlap integral Eq. (4). In Fig. 2, we present the dispersion relation. The four straight lines correspond to the single-electron transitions between di erent Landau levels. Three curved lines are the undam ped magnetoplasm on excitations. For a range of wave vectors the group velocity is negative due to the magnetic eld, a result similar to those in a single graphene layer. The transfer of energy between collective excitations and electrons appears only when the charged particle velocity has the sam e value as the phase velocity of the collective mode.

IV. A BILAYER GRAPHENE

For bilayer graphene with layer separation, D and no interlayer hoping, we have the dispersion equation [10, 15, 30, 31]

$$\sinh^{2} (qD) = 2V_{c} (q) = {}_{11} (q; !) = \frac{"_{1}}{"_{b}} = \coth (qD)$$
$$2V_{c} (q) = {}_{22} (q; !) = \frac{"_{2}}{"_{b}} = \coth (qD) = 1; \quad (5)$$

where $_{jj}(q; !)$ is the polarization function of the charge carriers on the rst j = 1 or the second j = 2 graphene layer de ned by Eq. (1). We observe that in the limit

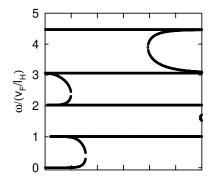


FIG.2:1 bilayer at

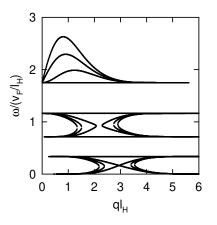


FIG. 3: Magnetoplasm on dispersion relation for bilayer graphene at T = 0 K with separation D = $l_{\rm H}$. Only the highest Landau level in the valence is occupied and completely full.

qD 1, Eq. (5) reduces to the dispersion equation for magnetoplasmons in a single graphene layer. If $_{11}$ (q;!) = $_{22}$ (q;!) = (q;!), and " $_{1}$ = " $_{2}$ = " $_{b}$, then we get from Eq. (5):

$$(2V_{c}(q) (q;!) 1) 1 e^{2qD} 1 + e^{2qD}$$

= $2e^{qD}$: (6)

The dispersion relation form agnetoplasm ons in bilayer graphene is presented in Fig. 3. These results show that each originally degeneratem agnetoplasm on mode in each layer of an isolated single graphene layer is shifted from their value by the interlayer C oulom b interaction. For a range of wave vectors the group velocity is negative due to the magnetic eld, analogous to the magnetoplasm on modes in a single graphene layer. A region of instability also exists for bilayer graphene.

ohite

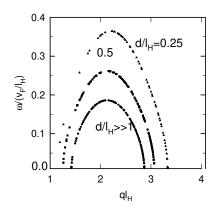


FIG.4: The imaginary part of the magnetop lasm on energy in a single graphene layer compared to the results for an in nite superlattice of graphene layers at = 1, $k_z l_H = 0.1$, for superlattice period $d = 0.25 l_H$, $d = 0.5 l_H$, and $d l_H$.

V. AN INFINITE PERIODIC GRAPHENE SUPERLATTICE

Let us consider an in nite periodic graphene superlattice consisting of 2D layers parallel to the xy-plane and located at z = ld where l = 0; 1; 2;; is the period. The layers are embedded in a medium with background dielectric constant "b. The dispersion equation may be calculated in RPA in the same way described in Refs. [14, 32]. It may be shown that the dispersion relation for magnetoplasmons in a superlattice is obtained by solving 1 $V_{c}(q) (q;!) S (q;k_{z}) = 0,$ where (q;!) is the polarization function for a single graphene layer de ned by Eqs. (1)-(2). A lso, S (q; k_z) is the structure factor determ ining the phase coherence of the collective excitations in di erent layers given by $S(q;k_z) = \sinh(qd) = (\cosh(qd))$ $\cos(k,d)$. Note that the periodicity ensures that S $(q; k_z)$ is independent of the layer index 1. A lso, the e ective-m ass m odel is em ployed to represent the low-frequency electron band structure of the layered graphene. At sm all separations, the low energy bands may be modi ed by the interlayer atom ic interactions. In this case, the Landau levels m ay be dispersive in the k_z wave vector.

W e have solved the m agnetoplasm on dispersion equation in the complex frequency plane. W e present only the in aginary part of the solution for various values of d=l_H in Fig. 4 for $k_z \; l_H \; = \; 0.1$.

The results of our numerical calculations for an in nite graphene superlattice show that there are magnetoplasmon modes and modes independent of the wave vector corresponding to single-particle transitions between Landau levels. Due to a magnetic eld, the group velocity is negative, as seen over a given range of wave vectors. This is analogous to the magnetoplasmons in a single graphene layer. Energy transfer from a charged particle to the collective modes occurs only when the charged particle's velocity has the sam e value as the phase velocity of the collective mode. The most energetic collective mode increases for small wave vectors ql_{H} < 1 and is Landau dam ped for large wave vectors. It is shown in Fig. 4, that the imaginary part of the collective mode frequencies responsible for the magnetoplasm on instability is appreciably enhanced in an in nite superlattice of graphene layers com pared to the single layer. Both the real and im aginary parts of m agnetoplasm on frequencies are much larger in a graphene superlattice than in a single graphene layer due to the superposition of the collective modes corresponding to oscillations from di erent layers occurring in-phase. The amplication of the collective mode frequencies increases when $a=l_{H}$ decreases. A coording to Fig. 4, it is clearly shown that the ampli cation of magnetoplasm ons is increased as $a=l_{H}$ is reduced. W hen $a=l_{H} = 0.25$ the magnetoplasm on frequencies are about twice as large compare to these at $a=l_{H}$! 1 . For $a=l_{H} = 0.5$, these corresponding frequencies are larger by a factor of 1:5 relative to the result when $a=l_{H} ! 1$.

W hile the 2D energy band is not suitable for describing the low-frequency electronic properties of bulk graphite [33], the calculated magnetoplasm on frequencies obtained from our superlattice model are valid. This is the case because the separation between neighboring graphene layers in the superlattice is much larger than in 1 and \mathbb{R} graphite. In a graphene superlattice, the distance between graphene layers can be su ciently large, e.g., as assumed in Fig. 4 d = $0.25 \lg$, d = $0.5 \lg$, ord = \lg (e.g., $l_{\rm H}$ = 66A at B = 15T), which is large compared to the distance between carbon layers in bulk graphite which is c=2, where c=a = 2:802 with a = 2:566A denoting the lattice constant. The signi cance of this enhanced magnetoplasm on instability in superlattices of graphene for device applications may lie in possibly utilizing the energy of the ampli ed plasm a modes for electrom agnetic radiation in the THz regime, leading to a potential new source of radiation based on superlattices of graphene layers. For example, with an applied magnetic eld B = 10T, corresponding to lling factor = 1, the magnetoplasm on frequency is about 3:6TH z. M oreover, the advantage of such sources of THz radiation is the fact that the frequencies corresponding to magnetoplasm on instability leading to THz electrom agnetic radiation decrease when applied magnetic eld increases and the parameter a=1decreases which results in the possibilities of controlling the THz radiation frequencies by changing the applied magnetic eld.

VI. DISCUSSION

We emphasize the appearance of a magnetoplasm on instability in a single graphene layer even without the application of an in-plane current driving the charge carriers. This instability corresponds to the nite im aginary part in the frequency of the collective excitations in Fig. 1. There is a plasm on instability in a bilayer sem iconductor without an-in-plane current appears only in a very sm all region (com pared to the Ferm iw ave vector) of the wave vector [34]. This di erence in the spectrum of collective excitations in graphene structures com pared to layered sem iconductors is caused by the screening properties of the dielectric function in graphene [10, 35] and

2D sem iconductors [21].

A cknow ledgm ents: This work is supported by contract # FA 9453-07-C -0207 of A FRL.

- K.S.Novoælov et al., Science 306, 666 (2004); Y.Zhang et al., Phys. Rev. Lett. 94, 176803 (2005).
- [2] Kenneth W .-K .Shung, Phys. Rev. B 34, 979 (1986).
- [3] S.DasSama, E.H.Hwang, and W.-K.Tse, Phys.Rev. B 75, 121406 (R) (2007).
- [4] M .Tahirand K .Sabeeh, Phys. Rev. B 76, 195416 (2007).
- [5] Yu. A. Bychkov, and G. Martinez, Phys. Rev. B 77, 125417 (2008).
- [6] K.S.Novoselov et al., Nature (London) 438, 197 (2005);
 Y.B.Zhang et al., Nature (London) 438, 201 (2005);
 Y. Zhang et al., Phys. Rev. Lett. 96, 136806 (2006).
- [7] K.Nom ura and A.H.M acD onald, Phys. Rev. Lett. 96, 256602 (2006).
- [8] G.P.M ikitik and Yu.V. Sharlai, Phys. Rev. Lett. 82, 2147 (1999).
- [9] Y. Zheng and T. Ando, Phys. Rev. B 65, 245420 (2002).
- [10] E.H.Hwang and S.D as Sam a, Phys. Rev. B 75, 205418 (2007).
- [11] C. Toke, P.E. Lammert, V.H.Crespi, and J.K. Jain, Phys. Rev. B 74, 235417 (2006).
- [12] A. Iyengar, J. W ang, H. A. Fertig, and L. Brey, Phys. Rev. B 75, 125430 (2007).
- [13] D. Pines, Elementary Excitations in Solids (Benjamin, New York, 1963).
- [14] S.Das Samma and J.J.Quinn, Phys. Rev. B 25, 7603 (1982).
- [15] A. Eguiluz, T. K. Lee, J. J. Quinn, and K. W. Chiu, Phys. Rev. B 11, 4989 (1975).
- [16] B.N.J.Persson, Solid State Commun. 52, 811 (1984).
- [17] P. Bakshi, J. Cen, and K. Kempa, J. Appl. Phys. 64, 2243 (1988).
- [18] J.Cen, K.Kem pa, and P.Bakshi, Phys. Rev. B 38, 10051

(1988).

- [19] K.Kempa, P.Bakshi, J.Cen, and H.Xie, Phys. Rev.B 43, 9273 (1991).
- [20] K.Kem pa, J.Cen, and P.Bakshi, Phys. Rev. B 39, 2852 (1989).
- [21] K.W. Chiu and J.J.Quinn, Phys. Rev. B 9, 4724 (1974).
- [22] S.B.Trickey, F.M uller-P lathe, G.H.F.D iercksen, and J.C.Boettger, Phys. Rev. B 45, 4460 (1992).
- [23] K.S.Novoselov et al., Nature Physics (London) 2, 177 (2006).
- [24] E.M cC ann and V.I.Falko, Phys. Rev. Lett. 96, 086805 (2006).
- [25] O.L.Bern an, Yu.E.Lozovik and G.Gum bs, Phys.Rev. B 77, 155433 (2008).
- [26] D.W. Snoke, Science 298, 1368 (2002).
- [27] L. V. Butov, J. Phys.: Condens. Matter 16, R1577 (2004).
- [28] V.B.T in offeev and A.V.G orbunov, J.Appl.Phys.101, 081708 (2007).
- [29] J.P.E isenstein and A.H.M acD onald, Nature 432, 691 (2004).
- [30] S.D as Samma and A.M adhukar, Phys. Rev. B 23, 805 (1981).
- [31] G.R.A zin and Godfrey Gumbs.Phys.Rev.B 54, 2049 (1996).
- [32] S.DasSamma, Phys. Rev. B 28, 2240 (1983).
- [33] J.-C. Charlier, X. Gonze, and J.-P. M ichenaud, Phys. Rev. B 43, 4579 (1991).
- [34] A. Balassis and G. Gumbs, unpublished.
- [35] T.Ando, J.Phys. Soc. Jpn. 75, 074716 (2006).