Semiclassical analysis of edge state energies in the integer quantum Hall effect

Yshai Avishai¹⁻⁴ and Gilles Montambaux⁴

¹Department of Physics and Ilse Katz Center for Nanotechnology,

²RTRA – Triangle de la Physique, Les Algorithmes, 91190 Saint-Aubin, France

³Institut de Physique Théorique, CNRS URA-2306,

CEA Saclay, 91191 Gif-sur-Yvette Cedex, France and

⁴Laboratoire de Physique des Solides, CNRS UMR-8502 Université Paris Sud, 91405 Orsay Cedex, France

(Dated: june 18, 2008)

Analysis of edge-state energies in the integer quantum Hall effect is carried out within the semiclassical approximation. When the system is wide so that each edge can be considered separately, this problem is equivalent to that of a one dimensional harmonic oscillator centered at $x = x_c$ and an infinite wall at x = 0, and appears in numerous physical contexts. The eigenvalues $E_n(x_c)$ for a given quantum number n are solutions of the equation $S(E, x_c) = \pi[n + \gamma(E, x_c)]$ where S is the WKB action and $0 < \gamma < 1$ encodes all the information on the connection procedure at the turning points. A careful implication of the WKB connection formulae results in an excellent approximation to the exact energy eigenvalues. The dependence of $\gamma[E_n(x_c), x_c] \equiv \gamma_n(x_c)$ on x_c is analyzed between its two extreme values $\frac{1}{2}$ as $x_c \to -\infty$ far inside the sample and $\frac{3}{4}$ as $x_c \to \infty$ far outside the sample. The edge-state energies $E_n(x_c)$ obey an almost exact scaling law of the form $E_n(x_c) = 4[n + \gamma_n(x_c)]f(\frac{x_c}{\sqrt{4n+3}})$ and the scaling function f(y) is explicitly elucidated.

PACS numbers: 73.43.Cd, 03.65.Sq

I. INTRODUCTION AND STATEMENT OF THE PROBLEM

The concept of edge states is central for elucidating the physics of quantum Hall and spin quantum Hall systems^{1,2,3,4}. It is illustrated by considering an electron (mass *m* and charge -e) restricted in two dimensions to a stripe $-\infty < y < \infty$, $-L_x \leq x \leq 0$, and acted upon by a perpendicular magnetic field $\mathbf{B} = B\hat{\mathbf{z}} =$ $\nabla \times \mathbf{A}$. At strong enough magnetic field it is reasonable to assume $L_x \gg l$, (where $l \equiv \sqrt{\frac{\hbar c}{eB}}$ is the magnetic length), and consider a system with a single edge at x = 0, where the electron is confined on the half plane $-\infty < y < \infty$, $-\infty < x \leq 0$. Within the Landau gauge $\mathbf{A} = (0, -Bx)$, the Schrödinger equation and the corresponding boundary conditions read

$$\frac{1}{2m}[p_x^2 + (p_y + \frac{e}{c}Bx)^2]\Psi(x,y) = E\Psi(x,y), \quad (1a)$$

$$\Psi(0, y) = \Psi(-\infty, y) = 0.$$
 (1b)

Translation invariance along y enables the replacement $p_y \to k$ and turns equation (1a) into that of a one dimensional oscillator centered at $X_c \equiv kl^2$ with hard wall boundary condition at x = 0. Using l as unit of length, and $\hbar \omega_c / 2 \equiv \hbar^2 / 2ml^2$ as unit of energy, the corresponding eigenvalue problem then reads $(-\infty < x \le 0)$:

$$\left[-\frac{d^2}{dx^2} + (x_c - x)^2\right]\psi(x) = E\psi(x), \qquad (2a)$$

$$\psi(0) = \psi(-\infty) = 0, \tag{2b}$$

where all quantities are dimensionless and $-\infty < x_c = X_c/l = kl < \infty$ is the (dimensionless) center of the oscillator, which is considered as a continuous parameter. In

the absence of edge, the eigenvalues are simply the Landau energies $E_n = 2n + 1$, independent of x_c . The presence of edge changes this infinite degeneracy and turns the energies to be dependent on x_c . When $|x_c|$ is small, the oscillator center is close to the edge within a magnetic length so that the corresponding eigenfunctions are localized near the edge of the system at x = 0 and hence they are referred to as *edge states*.

The challenge of calculating the eigenstates $\psi_n(x; x_c)$ and the eigenvalues $E_n(x_c)$ is referred to as (partially) restricted harmonic oscillator problem, and dates back several decades ago⁵. Since confined quantum mechanical systems are ubiquitous, it arises in numerous contexts in physics and chemistry, much beyond the specific edge-state scenario of the quantum Hall effect mentioned above. Formally, the eigenvalue problem (2a,2b) possesses an exact solution in terms of Kummer functions⁶, but this solution is hardly useful, as these functions are rather complicated.

The present work focuses on the eigenvalues $E_n(x_c)$ of the Schrödinger equation (2a), analyzing their dependence on x_c and the energy quantum number n. It has two main objectives. The first one is to examine the semiclassical approach for estimating the eigenvalues $E_n(x_c)$. The idea of employing the WKB approximation for the study of confined systems has a long history. Probably, the discussion most relevant for the present study is a four decade old work by Vawter⁷, but see also references^{8,9,10,11,12,13,14}. Here the WKB method is augmented and adapted to the special problem at hand. The main subtleties resulting from the fact that there are three regions in (x_c, E) space (where the WKB connection formulae assume different forms) are clarified, and the crossover between these regions is treated with special

Ben Gurion University, Beer Sheva 84105, Israel

 $\mathbf{2}$

care. The energy eigenvalues are found from an expression $S(E, x_c) = \pi [n + \gamma(E, x_c)]$ relating the WKB action $S(E, x_c)$ at energy E with a function $\gamma(E, x_c)$ which encodes all the physics behind the connection formulae. The main achievement of this part is an elucidation of $\gamma(E, x_c)$ for the entire range E > 0, $-\infty < x_c < \infty$ and a subsequent evaluation of the eigenvalues $E_n(x_c)$ which appear to be in excellent agreement with the exact ones. As a byproduct, the source of disagreement (as noticed in Ref.⁷) between the WKB solutions and the exact energies occurring when the right turning point is close to the edge, is remedied.

Our second goal is to examine whether a scaling relation of the form $E_n/L_n^{\alpha} = f(x_c/L_n^{\alpha/2})$, exists within a wide domain of energies E_n and oscillator center parameter x_c . Here L_n is a linear function of the energy quantum number $n = 0, 1, 2, \ldots$ which serves as a length scale in energy space, while α is a scaling exponent. Our main result in this context is that there is indeed an approximate scaling law (albeit with small correction), which takes the form

$$\frac{E_n(x_c)}{4n+3} = f(\frac{x_c}{\sqrt{4n+3}})[1 - \frac{3 - 4\gamma_n(x_c)}{4n+3}].$$
 (3)

The function f(y) is a solution of a simple implicit equation, (the scaling variable $y \equiv x_c/\sqrt{4n+3}$ should not be confused with the y coordinate of the particle). The scaling relation (3) of edge state energies is supported by numerical results based on exact diagonalization.

The rest of the paper is structured as follows: In section II the principles of the WKB method as employed here are recalled in terms of the WKB action and the function $\gamma(E, x_c)$. It becomes evident that the magnitude and sign of x_c as well as those of the right turning point crucially determine the way of constructing the connection formula. The relevant algorithm is worked out and and the WKB approximated energies $E_n(x_c)$ are obtained and compared with the exact ones in section III. Finally, in section IV the scaling hypothesis is tested and a scaling relation for $E_n(x_c)$ is suggested.

II. SEMICLASSICAL QUANTIZATION

This section briefly introduces and discusses the basic ingredients of semiclassical action and the function $\gamma(E, x_c)$ which are necessary for the subsequent implementation of the WKB analysis. For notational convenience the harmonic term $(x - x_c)^2$ with the hard-wall condition at x = 0 are combined into a single potential,

$$v(x) = \begin{array}{cc} (x - x_c)^2, & x < 0\\ \infty, & x > 0 \end{array}$$
(4)

In the WKB method applied for a bound-state problems, the energy E is higher than the potential energy v(x)between the two classical turning points $x_1 < x_2$ beyond which the solution is classically forbidden. A glance at figure 1 indicates that the turning points are,

$$x_1 = x_c - \sqrt{E}, \quad x_2 = \min(x_c + \sqrt{E}, 0), \qquad (5)$$

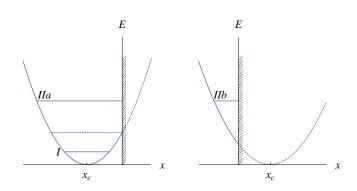


FIG. 1: Harmonic oscillator potential $(x - x_c)^2$ and a confining wall (edge) at x = 0. Several regions in (E, x_c) parameter space have to be considered. For $x_c < 0$, the low energy region (I) is defined by $E < x_c^2$, and the high energy region (IIa) is determined by $E > x_c^2$. For $x_c > 0$, there is only a high energy region IIb for which $E > x_c^2$. The crossover region is marked by the horizontal dashed line in the left panel.

The following definitions and notations will be used below in discussing some general features,

$$k(x) = \sqrt{E - v(x)} > 0, \quad (x_1 \le x \le x_2),$$
 (6a)

$$\mathcal{S}(x, x') \equiv \int_{x} k(t)dt, \quad (x_1 \le x \le x' \le x_2 \le 0)(6b)$$
$$\mathcal{S}(F, x_1) = \mathcal{S}(x_1, x_2) \tag{6c}$$

$$\mathcal{S}(E, x_c) = \mathcal{S}(x_1, x_2). \tag{6c}$$

The dependence of the WKB action $S(E, x_c)$ on energy enters through that of the turning points as in equation (5). This action should satisfy a certain relation resulting from the WKB connection formulae at the turning points $x_1 < x_2$. In most cases, the structure of this relation involves the action $S(E, x_c)$ as an argument of a trigonometric function, and its decoding can then be casted in the general form,

$$S(E, x_c) = \pi [n + \gamma(E, x_c)].$$
⁽⁷⁾

It should be emphasized that equation (7) is not an identity, but, rather, an implicit equation for finding the eigenvalues $E_n(x_c)$. The function $0 \leq \gamma(E, x_c) < 1$ should be calculated independently and encodes the details of the connection formulae. Arriving at this equation (equivalently knowing $\gamma(E, x_c)$ explicitly) is the central part of the WKB method (the computation of the action $S(E, x_c)$ is straightforward in most cases). Once this task is achieved, the solutions $E_n(x_c)$ of this implicit equation are the required eigenvalues within the WKB approximation. Inserting the solutions into equation (7) implies the *identity*

$$S(E_n(x_c), x_c) = \pi [n + \gamma(E_n(x_c), x_c)], \qquad (8)$$

which defines $\gamma(E_n(x_c), x_c) \equiv \gamma_n(x_c)$ self consistently as function of the discrete energy quantum number n and the continuous variable x_c .

The easier part of the WKB procedure is calculation of the action itself, which in the present problem of confined harmonic oscillator becomes elementary. It depends on the appropriate region in (E, x_c) parameter space, as depicted on figure 1. In the low energy region, I the positions of the turning points are $x_1 = x_c - \sqrt{E}$ and $x_2 = x_c + \sqrt{E}$ and the action S is given by

$$S = \int_{x_c - \sqrt{E}}^{x_c + \sqrt{E}} \sqrt{E - (x - x_c)^2} dx = \frac{1}{2} \pi E.$$
 (9)

In both high energy region IIa, IIb, the turning points are located at $x_1 = x_c - \sqrt{E}$ and $x_2 = 0$. The action is now dependent on x_c and it is given by

$$S = \int_{x_c - \sqrt{E}}^{0} \sqrt{E - (x - x_c)^2} dx$$

= $\frac{\pi E}{4} - \frac{E}{2} \arcsin \frac{x_c}{\sqrt{E}} - \frac{x_c}{2} \sqrt{E - x_c^2}.$ (10)

The action has a dimension of energy and can be written as

$$S(E, x_c) = \frac{\pi E}{2} s(x_c/\sqrt{E}), \qquad (11)$$

where the dimensionless function

$$s(t) = \frac{1}{2} - \frac{1}{\pi} \arcsin t - \frac{t}{\pi} \sqrt{1 - t^2}$$
(12)

has the following expansions

$$t \simeq \pm 1$$
 $s(t) = \frac{1 \mp 1}{2} \pm \frac{4\sqrt{2}}{3\pi} (1 - |t|)^{3/2}$ (13a)

$$t \simeq 0$$
 $s(t) = \frac{1}{2} - \frac{2t}{\pi}$. (13b)

The dependence of the action $S(E, x_c) = \frac{\pi E}{2}s(t)$ on $t = x_c/\sqrt{E}$ is displayed in figure (2).

The less trivial task which will occupy us in the next subsection is to calculate the function $\gamma(E, x_c)$. When the potential is smooth and the wall is far from the right turning point x_2 , γ is determined by the standard WKB procedure such that the solutions for $x < x_1$ and $x > x_2$ (the classically forbidden regions) contain only decaying exponents. Each turning point x_i then contributes a term $\frac{\beta_i}{4}$ where β_i is an *integer* (also referred to as the Maslov index for the pertinent turning point), and $\gamma = \frac{1}{4}(\beta_1 + \beta_2)$. This is the situation appropriate in the lower part of region I in figure 1 where $\beta_1 = \beta_2 = 1$, implying $\gamma = \frac{1}{2}$. The definition can be extended to the situation when a turning point occurs at the wall. Although there is no solution to match on the right of the turning point, the condition $\psi(0) = 0$ replaces the connection formula and

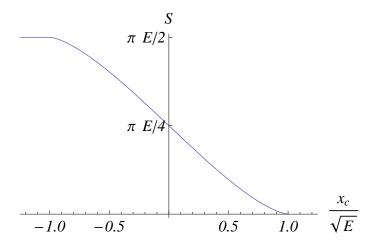


FIG. 2: The action $S(E, x_c) = \frac{\pi E}{2}s(t)$ as a function of $t = x_c/\sqrt{E}$ (with *E* fixed). It varies between $\pi E/2$ for t = -1 ($x_c \leq -\sqrt{E}$) and 0 for t = 1 ($x_c \geq 0$). For $t = x_c = 0$, it is equal to $\pi E/4$.

implies $\beta_{\text{wall}} = 2$. This is the situation relevant for the higher part of region *IIa* and for region *IIb* in figure 1, implying $\gamma = \frac{3}{4}$. As will be stressed below, the situation is different in the crossover region (around the horizontal dashed line in figure 1). Since $\gamma(E, x_c)$ is expected to vary smoothly between $\frac{1}{2}$ and $\frac{3}{4}$, it cannot be written in terms of an integer β_2 . If one insists on the same parametrization $\gamma = \frac{1}{4}(\beta_1 + \beta_2)$, this implies that β_2 is a non-integer Maslov index¹⁵. An attempt to use $\gamma = \frac{1}{2}$ for $E \leq x_c^2$ and $\gamma = \frac{3}{4}$ for $E \geq x_c^2$ is too naïve and leads to an artificial discontinuity at $E = x_c^2$ since

$$S(E = x_c^2 + 0, x_c) = \frac{\pi E}{2} = \pi (n + \frac{3}{4})$$

 $\longrightarrow E_n(x_c) = 2n + \frac{3}{2},$ (14a)
 $S(E = x_c^2 - 0, x_c) = \frac{\pi E}{2} = \pi (n + \frac{3}{4})$

$$\longrightarrow E_n(x_c) = 2n + 1. \tag{14b}$$

This artificial discontinuity is displayed in figure 3 below. As will be explicitly demonstrated in the next section, the correct picture is indeed different: for fixed n, $\gamma_n(x_c)$ is a monotonic and smooth function of x_c which tends very quickly to $\frac{1}{2}$ at negative x_c and to $\frac{3}{4}$ at $x_c \ge 0$.

III. WKB EVALUATION OF EIGENVALUES

A proper analysis of the crossover regions within the WKB formalism should then remedy the discontinuity problem by a proper treatment of the medium energy region $E \simeq x_c^2$. This is carried below by approaching the cross over region from below $(E \ll x_c^2 \to E \approx x_c^2)$ and from above $(E \gg x_c^2 \to E \approx x_c^2)$. The case $x_c \approx 0$ where the oscillator center is very close to the wall requires some special treatment at low energy where the linear approximation for the potential near the turning point is not

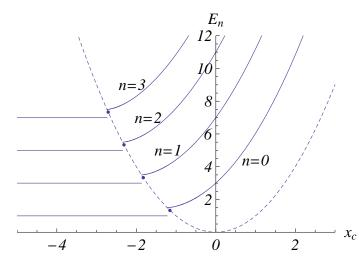


FIG. 3: Energy eigenvalues $E_n(x_c)$ obtained within the semiclassical approximation (7), where $S(E, x_c)$ is given in equations (9,10) while $\gamma = \frac{1}{2}$ for $E < x_c^2$ and $\gamma = \frac{3}{4}$ for $E > x_c^2$. The (artificial) discontinuity occurring along the dashed line $E = x_c^2$ results from an improper treatment of the connection formula in the crossover region.

valid. After this task is completed, the eigenvalues calculated by the WKB approach are compared with the exact ones, and the agreement is virtually perfect.

A. Approaching $E \approx x_c^2$ from below

When $E \leq x_c^2$ (region I in figure (1)), the turning points and the WKB action are

$$x_{1,2} = x_c \pm \sqrt{E},\tag{15a}$$

$$S(E) = \frac{1}{2}\pi E.$$
 (15b)

For $E \ll x_c^2$ the eigenvalues are expected to approach the energies 2n + 1 of the unrestricted harmonic oscillator. The question is how they are modified when Eapproaches x_c^2 from below. For energies close to x_c^2 the turning point x_2 is rather close to the wall at x = 0, and this must be taken into account. Practically, it means that the wave function in the classically forbidden region $x_2 < x < 0$ must include also an exponentially increasing contribution (beside the exponentially decreasing one), since vanishing of the wave function at the wall x = 0can be achieved only by a proper combination of the two waves. Therefore, a modification of the standard WKB connection procedure is required near x_2 in order to take into account the effect of the wall behind the turning point. On the other hand, the connecting procedure at the left turning point is standard. Recall that to the left of the point x_1 there is a single wave, that decays as $x \to -\infty$. This means that within the linear approximation for the potential near the turning points, only the first Airy function Ai is used near x_1 . The connecting

procedure around x_1 implies that the WKB approximation for the wave function for $x_1 \le x \le x_2 \le 0$ is

$$\psi(x) = \frac{C}{\sqrt{k(x)}} \sin[S(x_1, x) + \frac{\pi}{4}] \\ = \frac{C}{\sqrt{k(x)}} \sin[S - S(x, x_2) + \frac{\pi}{4}], \quad (16)$$

where C is a constant. The modification near the second turning point x_2 which is close to the wall assumes that in the small region $x_2 < x < 0$ the potential is approximated by a linear expansion near x_2 :

$$v(x) \approx E + 2\sqrt{E(x - x_2)}.$$
 (17)

In terms of the variable

$$z = z(x) \equiv (4E)^{\frac{1}{6}}(x - x_2),$$
 (18)

and within the approximation (17), the Schrödinger equation at the vicinity of x_2 reads

$$\frac{d^2\psi(z)}{dz^2} - z\psi(z) = 0.$$
 (19)

Unlike the analysis near x_1 , here the combination of *both* Airy functions is required in order to construct the solution around x_2 , that is,

$$\psi(z) = \alpha \operatorname{Ai}(z) + \beta \operatorname{Bi}(z).$$
(20)

When this combination is examined at z < 0 (that is, $x < x_2$) and the asymptotic form of the Airy functions is used, it is found that the wave function at $x < x_2$ is,

$$\psi(x) = \alpha \sin[\mathcal{S}(x, x_2) + \frac{\pi}{4}] + \beta \cos[\mathcal{S}(x, x_2) + \frac{\pi}{4}]$$

Since this is the same function as that found in (16) we can compare the two and obtain a constraint on the coefficients C, α, β . To this end, denote $\zeta \equiv S(x, x_2) + \frac{\pi}{4}$, and open the sine and cosine functions, to get

$$\sin\zeta(C\sin S + \alpha) + \cos\zeta(C\cos S + \beta) = 0.$$
(22)

This holds for every ζ , in the appropriate interval, hence each term in the bracket should vanish separately. This yields a couple of equations for the three coefficients C, α, β . The wave function (20) should vanish at the wall x = 0, that is $(z_0 \equiv z(x = 0))$:

$$\psi(z_0) = 0, \tag{23a}$$

$$z_0 = -(4E)^{\frac{1}{6}} x_2 = -(4E)^{\frac{1}{6}} (x_c + \sqrt{E}) > 0, (23b)$$

implying that

$$\beta = -\frac{\operatorname{Ai}(z_0)}{\operatorname{Bi}(z_0)}\alpha.$$
(24)

Employing the statement after equation (21) this leaves us with two homogeneous equations for C and α :

$$C\sin S + \alpha = 0, \tag{25a}$$

$$C\cos S - \frac{\operatorname{Ai}(z_0)}{\operatorname{Bi}(z_0)}\alpha = 0, \qquad (25b)$$

$$\cos S + \frac{\operatorname{Ai}(z_0)}{\operatorname{Bi}(z_0)} \sin S = 0.$$
(26)

The implicit dependence on the energy E enters through the dependence of S and z_0 on energy, equations (15b) and (23b) respectively. Equation (26) is recast in the WKB format as

$$S = \frac{\pi E}{2} = \pi [n + \gamma(E, x_c)] \tag{27}$$

where $0 < \gamma < 1$ is explicitly given by

$$\gamma(E, x_c) = 1 - \frac{1}{\pi} \arctan \frac{\operatorname{Bi}(z_0)}{\operatorname{Ai}(z_0)}, \qquad (28)$$

with z_0 defined in (23b). The function $\gamma(E, x_c)$ is plotted as function of the energy E for several values of x_c in figure 4. The eigenvalues $E_n(x_c)$ are the intersection of the

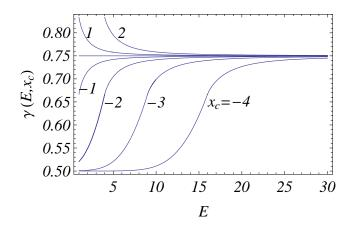


FIG. 4: The function $\gamma(E, x_c)$ defined in equation (28) is plotted versus E for different values of $x_c = -4, -3, -2, -1, 0, 1, 2$.

curves $\gamma(E, x_c)$ (as function of E with x_c as a parameter) with the straight lines $\frac{1}{\pi}S(E, x_c) - n$. In the two limiting cases $E \ll x_c^2$ and $E \approx x_c^2$ these solutions can be easily evaluated. When $E \ll x_c^2$, the value of z_0 is large. Then

$$\frac{\text{Ai}(z_0)}{\text{Bi}(z_0)} \approx \frac{1}{2} e^{-\frac{4}{3}z_0^{\frac{3}{2}}} \approx 0,$$
(29)

and equation (28) leads to the familiar result of the harmonic oscillator problem with $\gamma = 1/2$ and $E_n = 2n + 1$. On the other hand, when the energy is very close to (but still lower than) x_c^2 then z_0 is very small, and hence,

$$\frac{\operatorname{Ai}(z_0)}{\operatorname{Bi}(z_0)} \approx \frac{\operatorname{Ai}(0)}{\operatorname{Bi}(0)} = \frac{1}{\sqrt{3}},\tag{30}$$

so that $\gamma = 2/3$ and

$$E_n = 2n + \frac{4}{3}.$$
 (31)

This value $\gamma = \frac{2}{3}$ is intermediate between the "high" and "low" energy values $\frac{3}{4}$ and $\frac{1}{2}$. For n = 0 this gives the energy $\frac{4}{3}$ instead of $\frac{3}{2}$ and 1. The exact value is indeed $\frac{4}{3}$. The disagreement between the "high energy" prediction $\frac{3}{2}$ and the exact value $\frac{4}{3}$ has been noticed for n = 0 in table II of Ref.⁷ where it is dubbed as a WKB error. Our results show, however, that the WKB formalism as applied here is virtually exact.

B. Approaching $E \approx x_c^2$ from above

Consider now region (II) in figure 1, where $E \ge x_c^2$. In order to treat this "high energy" region the linear expansion of v(x), eq. (17) is now replaced by

$$v(x) \approx x_c^2 - 2x_c x,\tag{32}$$

so that the wave function satisfies the Schrödinger equation and the hard wall boundary conditions at x = 0,

$$\psi'' - (x_c^2 - E - 2xx_c)\psi = 0.$$
(33a)
$$\psi(0) = 0.$$
(33b)

whose solution has the form

$$\psi(x) = \alpha \operatorname{Ai}\left[\frac{x_c^2 - E - 2xx_c}{|2x_c|^{2/3}}\right] + \beta \operatorname{Bi}\left[\frac{x_c^2 - E - 2xx_c}{|2x_c|^{2/3}}\right] (34)$$

The hard wall condition at x = 0 implies

$$\frac{\beta}{\alpha} = -\frac{\operatorname{Ai}\left[\frac{x_c^2 - E}{|2x_c|^{2/3}}\right]}{\operatorname{Bi}\left[\frac{x_c^2 - E}{|2x_c|^{2/3}}\right]} \equiv -\frac{\operatorname{Ai}(-W)}{\operatorname{Bi}(-W)},\tag{35}$$

where

$$W = \frac{E - x_c^2}{|2x_c|^{2/3}} > 0.$$
(37)

(36)

At large distance x < 0, the asymptotic form of the Airy functions for negative arguments can be used to yield

$$\psi(x) \propto \alpha \sin\left[\frac{x_c^2 - E - 2xx_c}{|2x_c|^{2/3}} + \frac{\pi}{4}\right] + \beta \cos\left[\frac{x_c^2 - E - 2xx_c}{|2x_c|^{2/3}} + \frac{\pi}{4}\right].$$
 (38)

and the action for the linearized potential v(x) is

$$S(x,0) = \int_{x}^{0} \sqrt{E - x_{c}^{2} + 2xx_{c}} dx$$

= $\frac{(E - x_{c}^{2})^{3/2}}{3x_{c}} - \frac{(E - x_{c}^{2} + 2xx_{c})^{3/2}}{3x_{c}}$. (39)

Therefore the wavefunction has the form

$$\psi(x) \propto \alpha \sin\left[-\epsilon \mathcal{S}(x,0) + \delta + \frac{\pi}{4}\right] + \beta \cos\left[-\epsilon \mathcal{S}(x,0) + \delta + \frac{\pi}{4}\right], \quad (40)$$

with

$$\epsilon = \operatorname{sign}(x_c), \tag{41a}$$

$$\delta = \frac{(E - x_c^2)^{3/2}}{3|x_c|} = \frac{2}{3}W^{3/2}.$$
 (41b)

On the other hand, following the procedure leading to equation (16) the wave function resulting from the connecting formula at $x = x_1$ is $(x_1 \le x \le 0)$

$$\psi(x) = \frac{C}{\sqrt{k(x)}} \sin[S - \mathcal{S}(x, 0) + \frac{\pi}{4}]$$
$$= \frac{C}{\sqrt{k(x)}} \cos[\mathcal{S}(x, 0) + \frac{\pi}{4} - S]. \quad (42)$$

It is now allowed to compare the two expressions (40) and (42) for the same wave function. These two expressions should be equal for any value of the variable S(x, 0). Equating the coefficients of $\sin S(x, 0)$ and $\cos S(x, 0)$ to 0 (each one separately), and employing the relation (35) then result in the following two equations for C and α :

$$-\alpha\epsilon\cos(\delta + \frac{\pi}{4}) + \beta\epsilon\sin(\delta + \frac{\pi}{4}) = -C\cos(S + \frac{\pi}{4}),$$

$$\alpha\sin(\delta + \frac{\pi}{4}) + \beta\cos(\delta + \frac{\pi}{4}) = C\sin(S + \frac{\pi}{4})(43a)$$

leading to

$$\tan(S + \frac{\pi}{4}) = \epsilon \cot(\delta_0 - \delta + \frac{\pi}{4}) \tag{44}$$

with

$$\tan \delta_0 = \frac{\alpha}{\beta} = -\frac{\operatorname{Bi}(-W)}{\operatorname{Ai}(-W)}.$$
(45)

Finally, the energy levels $E(x_c)$ are given by the action (10) and

$$\tan(S + \frac{\pi}{4}) = -\epsilon \cot\left(\arctan\frac{\operatorname{Bi}[-W]}{\operatorname{Ai}[-W]} + \frac{2}{3}W^{3/2} + \frac{\pi}{4}\right)$$
(46)

or, equivalently, by the central expression,

$$S(E, x_c) = \pi[n + \gamma(E, x_c)]$$
(47)

where $0 < \gamma(E, x_c) < 1$ is given explicitly by (compare with equation (28) applicable for the case $E \leq x_c^2$),

$$\gamma(E, x_c) = \frac{3}{4} -\frac{\epsilon}{\pi} \arctan\cot\left(\arctan\frac{\mathrm{Bi}}{\mathrm{Ai}} + \frac{2}{3}W^{\frac{3}{2}} + \frac{\pi}{4}\right) \quad (48)$$

This function, calculated here for $x_c > -\sqrt{E}$ is shown on figure (4). It has simple values in the following special cases :

$$x_c = -\sqrt{E}, \quad W = 0, \quad \gamma(E, x_c) = 2/3, \quad E_n = 2n + \frac{4}{3},$$
(49a)

$$x_c = 0, \quad W = \infty, \quad \gamma(E, x_c) = 3/4, \quad E_n = 4n + 3.$$
(49b)

C. Perturbation expansion for small $|x_c|$

Near $x_c = 0$ and at low energy the linear approximation is not justified because at $x_c = 0$ the linear term vanishes. It is then necessary to modify the semiclassical formalism for evaluating $E_n(x_c)$ and $\gamma_n(x_c)$ near $x_c = 0$. Here a simple perturbative expansion for small x_c is used. The unperturbed hamiltonian is,

$$H_0 = p^2 + x^2 \tag{50}$$

The solutions $\psi_n(x)$ with $\psi(0) = 0$ are the antisymmetric eigenfunctions of the free harmonic oscillator (with energy $E_n = 4n + 3$),

$$\psi_n(x) = \frac{e^{-x^2/2}H_{2n+1}(x)}{\sqrt{\pi 2^{2n}(2n+1)!}}.$$
(51)

where H_n are the Hermite polynomyals. The perturbation term for small x_c is $-2xx_c$, and the first order correction then yields the perturbed energies,

$$E_n(x_c) \approx 4n + 3 - 2x_c \int_{-\infty}^0 x \psi_n^2(x) dx$$

= $(4n+3) + \frac{4x_c}{\sqrt{\pi}} \prod_{1}^n \left(1 + \frac{1}{2p}\right)$ (52)

The value of $\gamma_c(x_c)$ near $x_c = 0$ can therefore be obtained from the quantization condition eq. (8). Expanding the action $S(E, x_c)$ near $x_c = 0$ to first order in x_c reads $S(E, x_c) = \pi E/4 - \sqrt{Ex_c}$, which implies,

$$\gamma_n(x_c) = \frac{3}{4} + \beta_n x_c. \tag{53}$$

The coefficients β_n are given by,

$$\beta_n = \frac{1}{\sqrt{\pi}} \prod_{1}^{n} \left(1 + \frac{1}{2p} \right) - \frac{\sqrt{4n+3}}{\pi}$$

$$\beta_0 = 0.01286$$

$$\beta_1 = 0.00416$$

$$\beta_2 = 0.00214$$

$$\beta_3 = 0.00135$$
(54)

In the limit $n \to \infty$, the product tends to $\sqrt{\frac{4n+3}{\pi}}$, so that $\beta_{\infty} = 0$. Equation (53) shows that at low energy and for x_c very close to 0 (when the linear approximation to the potential fails), $\gamma_n(x_c)$ shoots up slightly above $\frac{3}{4}$. Since β_n is small, the deviation $\beta_n x_c$ is virtually negligible.

D. Comparing WKB results with the exact ones

The central result of the foregoing discussion can now be presented. Once the function $\gamma(E, x_c)$ is known, the spectrum $E_n(x_c)$ is entirely determined by the implicit equation (7). This is calculated and displayed as solid lines in figure (5). The exact eigenvalues are marked by dots on the same figure. The fit is indeed perfect.

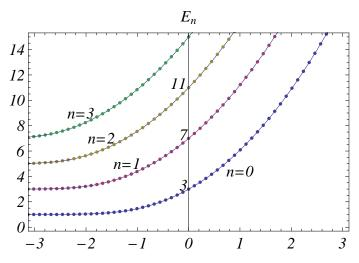


FIG. 5: The solid lines display the energy levels $E_n(x_c)$ calculated in the WKB approximation as function of the continuous parameter x_c . The exact eigenvalues (obtained by numerical diagonalization) are represented by the full circles.

IV. INSPECTING SCALING BEHAVIOR

After substantiating the efficiency of the WKB method for the confined harmonic oscillator problem (summarized in figure 5), and elucidating the functional form of $\gamma(E, x_c)$ (see equations (28,48)) let us return to the question of scaling posed in the Introduction. It should be stressed that the notion of scaling here simply means that some functions of x_c and n can be represented as functions of a certain combination of these two variables. It has nothing to do with thermodynamics, of course, although the variable n is, in some sense, analogous to the notion of length scale.

A. Scaling of $\gamma_n(x_c)$

Before discussing the scaling of the energies themselves it is useful to check a possible scaling behavior of $\gamma_n(x_c)$. To obtain this function explicitly the eigenvalues $E_n(x_c)$

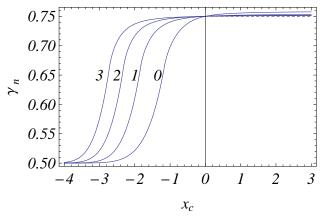


FIG. 6: The function $\gamma_n(x_c)$ as function of x_c for n = 0, 1, 2, 3. Its calculation is explained at the beginning of this subsection.

are calculated as explained in the previous section, and then substituted instead of E in the function $\gamma(E, x_c)$ defined in equations (28,48)) leading to the desired function $\gamma_n(x_c) = \gamma[E_n(x_c), x_c]$. It is displayed as function of x_c for several values of n in figure (6). Looking at figure 6 one is tempted to search for a "scaling relation" in the sense that $\gamma_n(x_c)$ depends on a certain combination $X(n, x_c)$ of x_c and n. Such combination can then be used as a scaling variable where all the curves collapse on a single one. Based on our previous analysis it is established that $\gamma_n(x_c)$ and the spectrum $E_n(x_c)$ is very well fitted (within 2 %) by the function

$$\gamma_n(x_c) = 1$$

$$- \frac{1}{\pi} \arctan \frac{\text{Bi}[-2^{1/3}(2n + \frac{4}{3})^{1/6}(x_c + \sqrt{2n + \frac{4}{3}})]}{\text{Ai}[-2^{1/3}(2n + \frac{4}{3})^{1/6}(x_c + \sqrt{2n + \frac{4}{3}})]}$$

for $x_c < -\sqrt{2n + \frac{4}{3}}$, and by the function

$$\gamma_n(x_c) = 1 - \frac{1}{\pi} \arctan \left(\arctan \frac{\text{Bi}[-W_n]}{\text{Ai}[-W_n]} + \frac{2}{3} W_n^{3/2} \right),$$

with $W_n(x_c) = 2n + \frac{4}{3} - x_c^2 |2x_c|^{2/3},$ (56)

for
$$-\sqrt{2n+\frac{4}{3}} < x_c < 0$$
 and by $\gamma_n(x_c) = 3/4$ for $x_c < 0$.

Strictly speaking then, there is no single combination of n and x_c that enters both expressions. Practically, however, when the variable $X = (2n + \frac{4}{3})^{1/6}(x_c +$ $\sqrt{2n+\frac{4}{3}}$ is used, the collapse of all curves is very good as can be seen in figure 7 where $\gamma_n(x_c) = \gamma(X)$, is plotted against X.

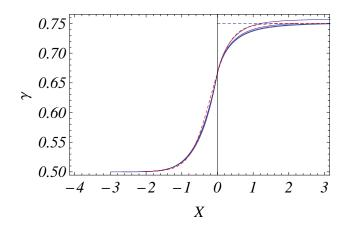


FIG. 7: The functions $\gamma_n(x_c)$ are plotted as a function of the scaling variable $X = (2n + \frac{4}{3})^{1/6}(x_c + \sqrt{2n + \frac{4}{3}})$. The dashed line is the function $\gamma(X)$ defined by equation (57).

Moreover, $\gamma(X)$ is very accurately fitted by the function

$$\gamma(X) = \frac{3}{4} - \frac{1}{42} \frac{1}{2\exp AX + 1}$$
(57)

where $A \simeq 3.5$, represented by the dashed line in figure 7. The energies $E_n(x_c)$ are then calculable (within 2 % accuracy) through the solution of the standard WKB implicit equation,

$$S(E_n, x_c) = \pi[n + \gamma(X)] \tag{58}$$

with $\gamma(X)$ as given by the approximate formula (57).

B. Scaling of edge state energies $E_n(x_c)$

Turning now to the possible scaling of edge state energies, consider the identity (8) and suppose, for the moment that $\gamma_n(x_c)$ is a constant. After dividing both sides by $2\pi(n + \gamma)$ and defining the scaling variables

$$y = x_c/2\sqrt{n+\gamma},\tag{59a}$$

$$u = E/4(n+\gamma), \tag{59b}$$

the identity (8) takes the form

$$\frac{1-u}{2} + \frac{u}{\pi} \arcsin\frac{y}{\sqrt{u}} + \frac{y}{\pi}\sqrt{u-y^2} = 0.$$
 (60)

Equation (60) then implicitly defines the functional relation

$$u = \frac{E_n}{4(n+\gamma)} = f(y) = f(\frac{x_c}{2\sqrt{n+\gamma}}), \qquad (61)$$

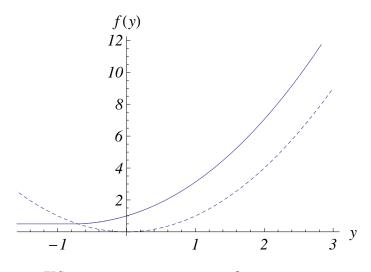


FIG. 8: Universal function f(y) and y^2 (dashed line).

between u and y. The function f(y) is shown in figure 8 below. From the expansions (13b) of the function s(t), it is easy to deduce that the function f(y), shown on figure (8), has the following limits

$$y \le -1/\sqrt{2} \quad f(y) = \frac{1}{2},$$

$$0 > y \ge -1/\sqrt{2} \quad f(y) = \frac{1}{2} + \frac{4 \ 2^{1/4}}{3\pi} (\frac{1}{\sqrt{2}} + y)^{3/2},$$
$$y \simeq 0 \quad f(y) = 1 + \frac{4y}{\pi},$$
$$y \to \infty \quad f(y) = y^2 + \frac{1}{2} \left(\frac{3\pi}{\sqrt{2}}\right)^{2/3} y^{4/3}. \tag{62}$$

However, the relation (60) is of little use, because γ is not known in advance and its evaluation is part of the problem. A more practical approach would then be to fix an appropriate constant value γ_0 and take account of the small variation of $\frac{1}{2} \leq \gamma \leq \frac{3}{4}$ by some correction. From the edge-state point of view, the region $x_c > -1$ for which $\gamma \approx \frac{3}{4} \equiv \gamma_0$ is the most relevant one. Therefore, the "length scale" is fixed as $L_n = 4(n+\gamma_0) = 4n+3$ and expand equation (61) to first order around γ_0 . To save notations u and y are now defined with $\gamma = \gamma_0 = 3/4$. The result is

$$\frac{E_n}{4n+3} = u = f(y) \left\{ 1 - \frac{3-4\gamma}{4n+3} \left[1 - \frac{yf'(y)}{2f(y)} \right] \right\} (63)$$

Strictly speaking, the problem mentioned in connection with equation (60) still remains, but this time it is casted in a form showing that exact scaling is expected to work for large n as $L_n = 4n + 3 \rightarrow \infty$. The second term in the square brackets can be neglected because for large $y \ \gamma = 3/4$ and the correction disappears, whereas for small $y, f(y) \rightarrow 1/2$ so its derivative vanishes. It is then reasonable to suggest the following relation

$$\frac{E_n(x_c)}{4[n+\gamma_n(x_c)]} = f(y),$$
(64)

where, employing the expression (57) for $\gamma_n(x_c)$,

$$4[n + \gamma_n(x_c)] = 4n + 3 - \frac{1}{2e^{AX_n(x_c)} + 1},$$
 (65)
with $X_n(x_c) = (2n + \frac{4}{3})^{1/6} \left[x_c + (2n + \frac{4}{3})^{\frac{1}{2}} \right],$

with $A \simeq 3.5$. To test the scaling relation, the exact eigenvalues $E_n(x_c)$ for $n = 0, 1, \ldots 13$ were calculated via numerical diagonalization resulting in 14 curves each contains 100 points x_c (we have already shown that these energies can also be calculated within the WKB formalism developed here). The 1400 numbers appearing on

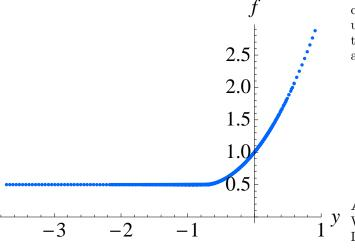


FIG. 9: Test of the scaling relation (64). The numbers $E_n(x_c)$ are obtained numerically by exact diagonalization and the function $\gamma(x_c)$ is approximated employing equation (65). The numbers appearing on the LHS of equation (64) are then displayed as function of the scaling variable $y = \frac{x_c}{\sqrt{4n+3}}$, thus generating a smooth curve representing the scaling function f(y) given by eqs. (60,61). It results from the collapse of 14 curves $E_n(x_c)$ with $n = 0, 1, \ldots 13$, each contains 100 points x_c .

the LHS of equation (64) are thus computed and displayed against the scaling variable y in figure 9 below. The smooth curve gives the scaling function f(y) and for $y > -\frac{1}{\sqrt{2}}$ it coincides with the curve of figure 8. The collapse of 14 curves on a single one is remarkable. The upshot is that equation (64) with f(y) analyzed in equations (62) and $\gamma(x_c)$ parametrized as in equation (57) is an excellent approximation for $E_n(x_c)$.

Acknowledgment

We would like to thank Jean Marc Luck and Benoit Dougot for invaluable help and suggestions.

- ¹ B. I. Halperin, Phys. Rev. **B** (1982).
- ² A. H. Macdonald and P. Streda, Phys. Rev. **B29**, 1616 (1984).
- ³ M. Büttiker, Phys. Rev. **B** (1988).
- ⁴ C. Kane and E. J. Mele, Phys. Rev. Lett. (2005).
- ⁵ H. E. Montgomery Jr, G. Campoy and N. Aquino, arXiv:0803.4029 (Refs. 17-39 therein), (2008).
- ⁶ M. Abramowitz and Irene A. Stegun, Hanbook of Mathematical Functions, National Bureau of Standards, Applied Mathematic Series (1964). See Chapter 19, Parabolic Cylinder Functions.
- ⁷ R. Vawter, Phys. Rev. **174**, 749 (1968).
- ⁸ D. S. Krähmer, W. P. Schleich and V. P. Yakovlev, J. Phys. A: Math. Gen. **31**, 4493 (1998).

- ⁹ A. Sinha and R. Ryochudhury, Int. Jour. of Quantum Chemistry, **73**, Issue 6, 497 (1999).
- ¹⁰ U. Larsen, J. Phys. A: Math. Gen. **16**, 2137 (1983).
- ¹¹ G. A. Arteca, S. A. Maluendes, F. M. Fernandez, E. A. Castro, Int. Jour. of Quantum Chemistry, **24**, Issue 2, 497 (1983).
- ¹² A. Isihara and K. Ebina, J. Phys. C: Solid State Physics, 21, L1079 (1988).
- ¹³ G. Campoy, N. Aquino and V. D. Granados, J. Phys. A: Math. Gen. **35**, 4903 (2002).
- ¹⁴ A. K. Ghatak, I. C. Goyal, R. Jindal and Y. P. Varshni, Can. J. Phys. **76**(5), 351 (1998).
- ¹⁵ H. Friedrich and J. Trost, Phys. Rev. **A54**, 1136 (1996).